





2007-08 Preview **Ouick Facts**



GENERAL INFORMATION

Table of Contents, Quick Facts
2007-08 Schedule
2007-08 Roster
2007-08 Outlook

PLAYER PROFILES

Quentin Thomas
Surry Wood
Mike Copeland
Bobby Frasor
Marcus Ginyard
Danny Green
Tyler Hansbrough
Marc Campbell
Wayne Ellington
Ty Lawson
Alex Stepheson
Deon Thompson
Will Graves 41

COACHING STAFF PROFILES

Roy Williams
Joe Holladay50
Steve Robinson
Jerod Haase
C.B. McGrath
Marc Davis, Jonas Sahratian, Wayne Walden,
Eric Hoots
Support Staff

CAROLINA BASKETRALL TRADITION

CANCEINA DAGNETBALL TRADITION
Five National Championships 56-57
2005 National Championship 58-59
16 Final Fours
This is Carolina
Unforgettable Atmosphere 64-65
Why Carolina?
Roy Williams
Tar Heels in the Pros74-77
Michael Jordan
National Exposure
Carolina in the Community 80
Unmatched Facilities
Late Night with Roy Williams 82

2006-07 SEASON REVIEW

2006-07 Review Notes	. 83-85
Departed Player Bios	85
2006-07 Statistics & Results	86
2006-07 Game-by-Game Team Statistics	87
2006-07 Highs and Lows	88

HISTORY

Carolina Basketball Fast Facts	89-90
Carolina Basketball History	91-98
Dean Smith	. 99-101
Bill Guthridge & Frank McGuire	102
NCAA Tournament History	103-104
NCAA Tournament Results	105-107
NCAA Tournament Records	108-109
1957 NCAA Championship	110
1982 NCAA Championship	111
1993 NCAA Championship	112
2005 NCAA Championship	113
Final Four History	. 114-117
ACC Tournament History	. 118-121
Fantastic Finishes	122-125
Smith Center Jerseys	126-135
Tar Heels in the NBA	136-138
NBA Award Winners	139-140
Tar Heels in the NBA Draft	141-142
All-Time Pro Roster	143-145
Tar Heel Hall of Famers	146

RECORD BOOK

NECOND BOOK	
Team Records	147-148
Scoring Records	149-150
Field Goal Records	
Three-Point Field Goal Records	152
Free Throw Records	153
Rebounding Records	154
Assist Records	155
Steal Records	156
Blocked Shot Records	157
Miscellaneous Records	158
Opponent Records	159
Yearly Statistical Leaders	160-161
Bests vs. the ACC	162
30 Points, 15 Rebounds, 10 Assists	163-166
Annual Team Statistics	
UNC Team Awards	169-170
Honor Roll	171-174
ACC Honor Roll	175
Winning & Losing Streaks	176
Year-by-Year Records	177-178
Scores Since 1953-54	179-188
Series History vs. 2007-08 Opponents	189-195
Associated Press Poll History	
All-Time Tar Heel Lettermen	
Career Stats for 1,000-Point Scorers	200
•	

THE UNIVERSITY OF NORTH CAROLINA

University Profile
Rams Club
Dean E. Smith Center
Smith Center Records

MISCELLANEOUS

2007-08 Opponent Information	. 207
Media Information	. 208
The Tar Heel Sports Network	. 208



The official 2007-08 University of North Carolina men's basketball media guide is published by the UNC Athletic Communications office. Additional copies of the media guide may be purchased by sending a check for \$25 to: UNC Athletic Communications, P.O. Box 3760, Chapel Hill, N.C.,

Edited & Designed by: Matt Bowers Written by: Steve Kirschner

 $\textbf{Editorial Assistance:} \ \ \mathsf{Joe} \ \mathsf{Amati} \ (\mathsf{NBA} \ \mathsf{Photos}),$ Danielle Appelman, Lee Becker, Rick Brewer, JoAnne Cannell, Livis Freeman, Chris Gallo, Dana Gelin, Dale Herman, John Martin, Jeff McLerran, Preston Puckett, Blake Rahn, T. Kermit Roberts, Kathryn Roth, Michael Wintrob

Photography: Player, coach and staff head shots by Jeffrey Camarati. Action photos as noted. Photos of NBA players are courtesy of NBA Entertainment unless otherwise noted.

Covers: Designed by Dana Gelin

Cover Photos: FRONT: Bob Donnan (Hansbrough reacts); Grant Halverson (Hansbrough dunk); Peyton Williams (Thomas dribbling): Robert Crawford (Thomas defends); *INSIDE FRONT*: Jeffrey Camarati (Ellington, Green, Lawson), Brian Fleming (Frasor, Ginyard); *INSIDE BACK*: NBA Entertainment; BACK: J.D. Lyon Jr.

"Carolina Basketball Tradition" section: Designed by John Martin

Printing: Phillips Brothers Printers, Springfield, III.

CAROLINA BASKETBALL 2007-08 QUICK FACTS

GENERAL INFORMATION				
Location	Chapel Hill, N.C.			
Founded	1789			
Enrollment	27,700			
Nickname	Tar Heels			
School Colors	Carolina Blue & White			
Conference	Atlantic Coast			
Chancellor	Dr. James Moeser			
Athletic Director	Dick Baddour			
Arena	Dean E. Smith Center (21,750)			
2006-07 Record	31-7 (NCAA Regional Finalist)			
2006-07 ACC Record	11-5 (Tied 1st place;			
	Tournament champions)			

COACHING STAFF

Head Coach Record at Carolina	Roy Williams
Record at Carolina	106-30, four seasons

Record Overall (seasons) 524-131 (19 seasons) **Assistant Coaches**

Joe Holladay, Steve Robinson, Jerod Haase Director of Basketball Operations C.B. McGrath Strength & Conditioning Coordinator

Jonas Sahratian

Head Athletic Trainer & Physical Therapist Marc Davis Video Assistant Eric Hoots

STARTERS RETURNING (3)

No.	Player	Ht.	Wt.	CI.	Pos.
22	Wayne Ellington	6-4	200	So.	G
50	Tyler Hansbrough	6-9	250	Jr.	F
5	Ty Lawson	5-11	195	So.	G

OTHER LETTERWINNERS RETURNING (8)

					- (-)
No.	Player	Ht.	Wt.	CI.	Pos.
40	Mike Copeland	6-7	235	Jr.	F
4	Bobby Frasor	6-3	208	Jr.	G
1	Marcus Ginyard	6-5	218	Jr.	G/F
14	Danny Green	6-6	210	Jr.	G/F
32	Alex Stepheson	6-9	235	So.	F
11	Quentin Thomas	6-3	190	Sr.	G
21	Deon Thompson	6-8	240	So.	F
24	Surry Wood	6-5	210	Sr.	F

NEWCOMERS (2)

No.	Player	Ht.	Wt.	Cl. Pos.
2	Marc Campbell	5-11	165	r-So. G
13	Will Graves	6-6	245	r-Fr. G/F







2007-08 Preview 2007-08 Schedule







Day	Date	Opponent/Event	Site	Time	TV/Internet
Fri. Sat.	Oct. 12	Late Night with Roy Williams	Chapel Hill	7 p.m. TBA	TarHeelBlue.com
	Nov. 3	Shaw (exhibition)	Chapel Hill		TarHeelBlue.com
Fri.	Nov. 9	Lenoir-Rhyne (exhibition)	Chapel Hill	7:30 p.m.	TarHeelBlue.com
Wed.	Nov. 14	at Davidson (Charlotte Bobcats Arena)	Charlotte, N.C.	7 p.m.	ESPN
		s Vegas Invitational			
Sun.	Nov. 18	Iona	Chapel Hill	6 p.m.	ESPNU
Tue.	Nov. 20	South Carolina State	Chapel Hill	7:30 p.m.	
Fri.	Nov. 23	vs. Old Dominion (Orleans Arena)	Las Vegas, Nev.	11:55 p.m.	ESPNU
Sat.	Nov. 24	vs. BYU or Louisville (Orleans Arena)	Las Vegas, Nev.	TBA	ESPN
Big Ter	n/ACC Cha	llenge			
Wed.	Nov. 28	at Ohio State (Schottenstein Center)	Columbus, Ohio	9 p.m.	ESPN
Sat.	Dec. 1	at Kentucky (Rupp Arena)	Lexington, Ky.	2 p.m.	ESPN2
Tue.	Dec. 4	at Penn (Palestra)	Philadelphia, Pa.	7 p.m.	ESPN2
Sun.	Dec. 16	at Rutgers (Louis Brown Athletic Center)	Piscataway, N.J.	8 p.m.	ESPN
Wed.	Dec. 19	Nicholls State	Chapel Hill	9 p.m.	ESPNU
Sat.	Dec. 22	UC Santa Barbara	Chapel Hill	1 p.m.	FSNS
Thu.	Dec. 27	Nevada	Chapel Hill	7 p.m.	ESPN2
Sun.	Dec. 30	Valparaiso	Chapel Hill	7:30 p.m.	FSN
Wed.	Jan. 2	Kent State	Chapel Hill	8 p.m.	ESPN
Sun.	Jan. 6	at Clemson (Littlejohn Coliseum)	Clemson, S.C.	7:30 p.m.	FSN
Wed.	Jan. 9	UNC Asheville	Chapel Hill	7 p.m.	ESPNU
Sat.	Jan. 12	NC State	Chapel Hill	Noon	ESPN
Wed.	Jan. 16	at Georgia Tech (Alexander Memorial Coliseum)		9 p.m.	ESPN
Sat.	Jan. 19	Maryland	Chapel Hill	3:30 p.m.	ABC
Wed.	Jan. 23	at Miami (BankUnited Center)	Coral Gables, Fla.	9 p.m.	Raycom/LF
Thu.	Jan. 31	Boston College	Chapel Hill	7 p.m.	ESPN or ESPN2
Sun.	Feb. 3	at Florida State (Donald Tucker Civic Center)	Tallahassee, Fla.	2 p.m.	FSN
Wed.	Feb. 5	Duke			RLF/ESPN
	Feb. 0	Clemson	Chapel Hill	9 p.m.	FSN
Sun.	Feb. 10 Feb. 12	at Virginia (John Paul Jones Arena)	Chapel Hill	6:30 p.m.	
Tue. Sat.			Charlottesville, Va.	8 p.m.	Raycom/LF CBS
	Feb. 16	Virginia Tech	Chapel Hill	1 p.m.	
Wed.	Feb. 20	at NC State (RBC Center)	Raleigh, N.C.	7 p.m.	ESPN
Sun.	Feb. 24	Wake Forest	Chapel Hill	6:30 p.m.	FSN
Sat.	March 1	at Boston College (Conte Forum)	Chestnut Hill, Mass.	3:30 p.m.	ABC
Tue.	March 4	Florida State	Chapel Hill	8 p.m.	Raycom/LF
Sat.	March 8	at Duke (Cameron Indoor Stadium)	Durham, N.C.	9 p.m.	ESPN

2008 Atlantic Coast Conference Tournament, Charlotte Bobcats Arena, Charlotte, N.C.

2000 A	uanilic Goas	si connerence rournament
Thu.	March 13	#8 seed vs. #9 seed
		#5 seed vs. #12 seed
		#7 seed vs. #10 seed
		#6 seed vs. #11 seed
Fri.	March 14	#1 seed vs. 8/9 winner
		#4 seed vs. 5/12 winner
		#2 seed vs. 7/10 winner
		#3 seed vs. 6/11 winner
Sat.	March 15	Semifinals
Sun.	March 16	Championship



Raycom/LF Noon Raycom/LF 2:30 p.m. 7 p.m. ESPN2 9:30 p.m. Raycom/LF RLF/ESPN2 Noon RLF/ESPN2 2:30 p.m. 7 p.m. RLF/ESPN2 RLF/ESPN2 9:30 p.m. 1:30 & 4 p.m. RLF/ESPN **RLF/ESPN** 1 p.m.

2008 NCAA Tournament Sites

First & Second Rounds: March 20 & 22– Washington, D.C.; Omaha, Neb.; Denver, Colo.; Anaheim, Calif.; March 21 & 23– Birmingham, Ala.; Little Rock, Ark.; Raleigh, N.C.; Tampa, Fla. Regionals: March 27 & 29– Charlotte, N.C.; Phoenix, Ariz.; March 28 & 30– Detroit, Mich.; Houston, Texas

Final Four: April 5 & 7- San Antonio, Texas



LF- Lincoln-Financial; FSN- Fox Sports Net; FSNS- Fox Sports South



The University of North Carolina and Nike extended their agreement for eight more years beginning in July 2002. The agreement provides each varsity team with shoes, apparel, equipment bags and other products. It also provides \$100,000 annually to the Chancellor's Academic Enhancement Fund for undergraduate teaching and \$100,000 annually to the athletic department to reward Olympic sport programs and coaches for academic and athletic excellence.

The Tar Heel men's basketball team wears the Jumpman line, named after UNC's Michael Jordan.













NUMERICAL

No.	Player	Yr.	Pos.	Ht.	Wt.	Hometown	High School
1	Marcus Ginyard**	Jr.	G/F	6-5	218	Alexandria, Va.	Bishop O'Connell
2	Marc Campbell	r-So.	G	5-11	165	Raleigh, N.C.	Ravenscroft
4	Bobby Frasor**	Jr.	G	6-3	208	Blue Island, III.	Brother Rice
5	Ty Lawson*	So.	G	5-11	195	Clinton, Md.	Oak Hill Academy (Va.)
11	Quentin Thomas***	Sr.	G	6-3	190	Oakland, Calif.	Oakland Technical Senior
13	Will Graves	r-Fr.	G/F	6-6	245	Greensboro, N.C.	Dudley
14	Danny Green**	Jr.	G/F	6-6	210	North Babylon, N.Y.	St. Mary's
21	Deon Thompson*	So.	F	6-8	240	Torrance, Calif.	Torrance
22	Wayne Ellington*	So.	G	6-4	200	Wynnewood, Pa.	The Episcopal Academy
24	Surry Wood**	Sr.	F	6-5	210	Raleigh, N.C.	Cary Academy
32	Alex Stepheson*	So.	F	6-9	235	Los Angeles, Calif.	Harvard-Westlake
40	Mike Copeland**	Jr.	F	6-7	235	Winston-Salem, N.C.	R.J. Reynolds
50	Tyler Hansbrough**	Jr.	F	6-9	250	Poplar Bluff, Mo.	Poplar Bluff
					ALPI	HABETICAL	
No.	Player	Yr.	Pos.	Ht.	Wt.	Hometown	High School
2	Marc Campbell	r-So.	G	5-11	165	Raleigh, N.C.	Ravenscroft
40	Mike Copeland**	Jr.	F	6-7	235	Winston-Salem, N.C.	R.J. Reynolds

Winston-Salem, N.C. Mike Copeland 22 Wayne Ellington* 200 G So. Wynnewood, Pa. Bobby Frasor** 208 Blue Island, III. Jr. G 6-3 Marcus Ginyard** Jr. G/F 218 Alexandria, Va. 13 Will Graves r-Fr. G/F 6-6 Greensboro, N.C. 245 Danny Green** G/F 6-6 210 North Babylon, N.Y. 14 Jr. 50 Tyler Hansbrough** Poplar Bluff, Mo. Jr. F 6-9 250 5 Ty Lawson* G 5-11 195 Clinton, Md. So. Los Angeles, Calif. 32 Alex Stepheson* So. F 6-9 235 Quentin Thomas*** Oakland, Calif. 11 G 6-3 190 Sr. 21 Deon Thompson* So. F 6-8 240 Torrance, Calif. Surry Wood** 24 Sr. F 6-5 210 Raleigh, N.C.

R.J. Reynolds The Episcopal Academy **Brother Rice** Bishop O'Connell Dudley St. Mary's Poplar Bluff Oak Hill Academy (Va.) Harvard-Westlake Oakland Technical Senior Torrance

Cary Academy

(* denotes letters won)

Head Coach: Roy Williams (20th year, 5th at Carolina)

Assistant Coaches: Joe Holladay, Steve Robinson, Jerod Haase

Director of Basketball Operations: C.B. McGrath Strength & Conditioning Coordinator: Jonas Sahratian Head Athletic Trainer & Physical Therapist: Marc Davis

Video Coordinator: Eric Hoots

Managers: Preston Puckett (head manager), Molly Brenner, Bobby Cooper, Brandon Rhodes, Ryan Riedel, Sean Stout





2007-08 Preview 2007-08 Outlook







Carolina returns three starters, led by Tyler Hans**brough**, a two-time All-America and a leading candidate for National Player of the Year honors, and 10 other letterwinners from last year's squad that went 31-7, won the Atlantic Coast Conference regular season and Tournament titles and came within an overtime loss to Big East champion Georgetown of a berth in the Final Four.

Head coach Roy Williams, who was inducted in September into the Naismith Basketball Hall of Fame, directs an experienced squad that should be among the favorites in the conference and national races.

"If you look back at last year - the seniors graduated, we won 31 games, the ACC regular season and Tournament and reached the Final 8," says Williams. "Over the last six years, our teams at Kansas and Carolina have won more games than anyone else. We graduate our players, we have guys who are successful and reach their dreams with the NBA, and we've won games. But losing that last game leaves a bad taste during the offseason and the guys who are returning this year have reminded themselves of that feeling each day and are determined to do something about that.'

The Tar Heels lose three prominent players from a year ago, including seniors Reyshawn Terry and Wes Miller and freshman Brandan Wright, the No. 8 pick in the first round of the 2007 NBA Draft.

"We have to replace three guys who at times could change the game defensively," says Williams. "Wes always graded out really well over the course of two years, Reyshawn was at times our best defender and Brandan could erase a lot of mistakes and block shots. You don't lose a guy who is the eighth pick in the NBA draft and not lose something. And it's tough to lose a guy like Revshawn who at times could play like the best defender I have ever coached.

'The other guys will be able to replace the points, but who is going to step forward and make the plays defensively that those kids made? Offensively, Wes was able to stretch the floor with threes, Brandan shot 65 percent and did a great job passing the basketball and Reyshawn took over games like NC State in


the ACC Tournament final and Michigan State. Yes, we have a lot of guys back, but our losses are real, they're not just paper losses. Those three were extremely important to us."

No player in the country has been more important or more valuable to his team the last two years than Hansbrough, a 6-9, 250-pound junior from Poplar Bluff, Mo. Two years ago he became the first freshman in ACC history to earn first-team All-America honors and last season he became just the fifth Tar Heel sophomore to earn consensus first-team All-America honors.

Hansbrough has averaged 18.6 points and 7.9 rebounds and is on pace to rewrite the Carolina record book. He was a unanimous first-team All-ACC selection for the second year in a row, joining Lennie Rosenbluth, Billy Cunningham and Michael Jordan as the only Tar Heels ever to achieve that distinction.

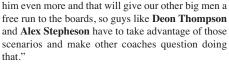
Hansbrough has 16 career double-doubles, scored in double figures 63 times in 69 games, scored 20 or more points 30 times and attempted double-digit free throws on 23 occasions. He's converted 429 free throws, better than six a game, and is already ninth in UNC history in free throws made.

"The big fella's had two phenomenal years," says Williams. "Tyler is the most focused player



I've ever been around. He has a chance to be the leading scorer and rebounder in Carolina history. I'm expecting a fantastic junior year with the same kind of numbers he's put up before if not better. He has big expectations, but he handles it really well. I don't think he pressures himself or puts himself in a position where he's afraid to make a mistake. He has tremendous dreams and work ethic and he just goes, goes, and goes.

"Tyler has really gotten better defensively. We need him to continue to improve his assist-error ratio. Without Brandan, some coaches may double-team



Hansbrough is one of five returning players who have spent time in the Tar Heel starting lineup at some point in the last two years. Sophomore guards Wayne Ellington and Ty Lawson were regulars in the first five last year and juniors Bobby Frasor and Marcus **Ginvard** made a combined 45 starts in 2005-06.

Ellington, a 6-4 shooting guard from Wynnewood, Pa., led the Tar Heels in three-point field goals with 66. He was UNC's third-leading scorer at 11.7 points a game, scoring in double figures 27 times with a high of 19 twice, including against Ohio State.

Ellington, who made the USA Team that played in the Pan Am Games this summer, averaged 14.7 points in the ACC Tournament and was selected to the All-Tournament Team after leading the Tar Heels in scoring in two of the three wins.

"I think Wayne will have a great year for us," says Williams. "As he gets more experienced, his field goal percentage will go up and that will open up things inside for us. He's a terrific shooter. Now he has to do it more consistently in games. He knows he has to get better defensively, so he really emphasized it in his off-season work.'

Lawson, a 5-11 speedster from Clinton, Md., led the ACC in assist-error ratio as a freshman despite the Tar Heels' fast-paced, attack style of offense. He had 184 assists and just 64 turnovers in his 31 starts, having moved into the starting lineup in the season's sixth

"Ty was really good through the first two-thirds of the season, but improved to another level during the last third of the regular season and the ACC and NCAA Tournaments," says Williams. "We hope he can start this year at that level. He was so much more mature, disciplined, and aware of how to take care of his body and do the little things to help you win. Considering the tempo at which we want to play, his as-

sist-error numbers were phenomenal."

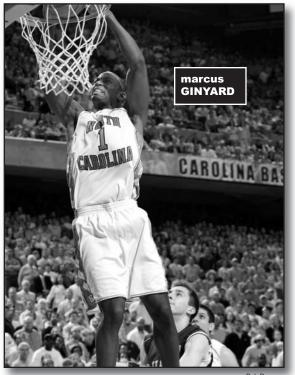
Lawson earned All-ACC Rookie Team honors and was a first-team All-ACC Tournament choice. He scored in double figures 22 times, had more assists than turnovers in 32 games and had 45 assists and just 13 miscues in the seven postseason contests.

Ginyard, a 6-5 swingman from Alexandria, Va., is likely Carolina's most versatile player. He was the team's defensive player of the year in 2006-07 and became one of the team's best offensive rebounders. He played two of his best games in the home win over Duke (13 points, two assists) and in the comeback win over Southern California in the NCAA East Regional (10 points, nine rebounds).

"Marcus is so intelligent he found ways to make me put him in the game," says Williams. "He's a solid defender, got much better on the offensive glass and does all the little things. He could have a real breakout year. Last year, he found his niche. He figured out the Jackie Manuel way to get into the starting lineup don't make mistakes and come up with big plays - and he did that."

Ginyard improved his field goal percentage from .407 to .473 and improved his assist-error ratio from minus 5 to plus 14.

Frasor, a 6-3 native of Blue Island, Ill.,







started every game as a freshman at point guard, but last year had a frustrating season plagued by a foot injury that limited him to 28 games and 10 minutes an outing.

Frasor started the first five games, but missed the next six contests with a bruised hip and sore right foot. He returned to action in early January, but aggravated the foot injury at Virginia Tech and played double-figure minutes only three times in the final 21 contests. He played a key role in Carolina's win at Duke, hit three from beyond the three-point arc and had 11 points against Gonzaga and had five assists and no turnovers in the ACC Tournament semifinals against Boston College.

"I am curious to see how his foot holds up," says Williams. "Bobby had a marvelous freshman year, and last year was extremely tough on the youngster because of his foot. But I have complete confidence in Bobby based on what he showed me his freshman year when he was healthy. He started at point guard on the youngest team I have ever coached and that team won 23 games and was a three seed in the NCAA Tournament. I think he can be even better than that when he is healthy."

Quentin Thomas is the lone scholarship senior on the team, which for the first time features only scholarship players recruited by Williams and his staff. Thomas has improved each year as a Tar Heel. He has played in 92 games and amassed 172 assists and 106 turnovers. Last year, he missed nine of the first 13 games with a stress fracture in his left foot. He returned in January and finished with 47 assists and 21 turnovers. He had a career-high eight assists against Miami and played his best overall floor game in the win over Virginia.

"I expect 'Q' to have his best year," says Williams. "He's more relaxed, which means he can play with more confidence, which leads to better play."

Thomas and Frasor are such good ball-handlers,



Williams may give them time at the two-guard spot, especially in late-game situations when taking care of the ball is so critical.

Two juniors, two sophomores and a red-shirt freshman will join Hansbrough in the frontcourt.

Danny Green has shown the ability, but not yet the consistency Williams needs for him to secure a starting position. The 6-6 junior from North Babylon, N.Y., can shoot the ball, rebounds well and led the team in blocked shots as a freshman. He scored in double figures four times last year with a high of 14 at Saint Louis, when he connected on four three-pointers. He pulled down six or more boards six times, including eight in the home win over NC State and against USC in the NCAA Sweet 16.

"Danny can cross the line from the three to the four," says Williams. "He's a great free throw shooter, has become a better defender and is good around the backboard. I like him at the four in late-game spots because he can do those things. He's another guy who I think is going to have a big-time year for us."

Sophomores Thompson and Stepheson gained experience last year that should help prepare them for significantly larger roles, especially with Wright moving on to the NBA's Golden State Warriors.

Thompson, a 6-9, 240-pound native of Torrance, Calif., averaged 12.4 minutes a game and shot 55.8 percent from the field as a freshman. He scored 14 points in his one start at Arizona when Wright was ill and also had 14 points and six rebounds in the NCAA regional final against Georgetown.

This summer, Thompson was Team USA's third-leading scorer (10.0 ppg) and the leading rebounder (6.1) in the Under-19 World Championships. He had 18 points and 13 boards against France in the semifinals and 17 points against Lithuania.

"People are expecting a lot from Deon because he played well in the Georgetown game, they've heard how hard he worked on his body in the off-season and he was one of the leading players for Team USA this summer," says Williams. "That's okay, because I'm expecting a lot out of him, too. He's further along in his game offensively and he knows we need him to pick up his play on the defensive end."

Stepheson and Thompson complement each other's game nicely, as Stepheson is more comfortable at this point in his career as a defender, rebounder and shot blocker. The 6-9, 225-pound sophomore from Los Angeles grabbed 84 rebounds in 242 minutes last year, which translates to 13.8 rebounds per 40 minutes. He had eight games with five or more rebounds, including six against Georgetown and six more to go along with 10 points in the win at Arizona.

"Defense and rebounding are two areas where Alex is really doing a nice job," says Williams. "He's going to step in and play a lot of minutes this year."

Mike Copeland, a 6-7 junior from Winston-Salem, and Will Graves, a 6-6 Greensboro native who redshirted last year, round out the lineup.

"Mike is getting better offensively, but he knows he must concentrate better on defense and finish defensively by boxing out," says Williams. "As he improves as a defender, he will get an opportunity to help us this year."

Graves can play anywhere from shooting guard to either forward slot. He worked last year not only on his game, but also on his conditioning and physique. He won two high school state championships at the Smith Center while at Dudley High



School.

"Most kids who redshirt take the year off, but Will didn't do that," says Williams, "particularly in the way he worked on his body. He's lost about 30 pounds since he came to college. At some point he will become an important player for us. When that will be remains to be seen, because he has to do it with people in the seats."

This is the first time in Williams' 20 years as a college head coach that he doesn't have a scholarship player who is new to the program on the first day of practice. That should allow the coaches to hit the ground running on October 13.

"Yes, we can go faster," says Williams. "We'll start at the same spot to give them the foundation, but we will go faster and expect more from the guys because of the experience level. We *expect* Ty, Wayne, Deon and Alex to take major steps forward because they've been through the philosophy, the style, practices, terminology, the whole offensive and defensive systems. I expect them to make major improvements because of the confidence and comfort level they've gained."

Williams says the biggest area of need for improved play centers on defense. Even though the Tar Heels held the opposition to 41.6 percent shooting from the floor for the season, that figure jumped to 51.2 percent in the seven defeats. Getting "must stops" at key moments was not to the level Williams demands from great teams.

"We must flat-out guard people better, play better defense from day one – it has to be our emphasis," says Williams. "They will be better at it because of another year's experience, but we will emphasize it in practice more than ever before."

Carolina's primary strength is the team's experience level and the fact that Hansbrough is one of the top players in the game.

"So many guys have been through it," says Williams. "I think we will be a well-rounded club that can score inside, can shoot from the three-point land, and with our rebounding and in particular with Lawson's speed we can really push the ball. But we have to defend."






Player Profiles Quentin Thomas









QUENTIN THOMAS

Guard | 6-3 | 190 | Senior
Oakland, Calif. | Oakland Technical Senior HS









.D. Lyon Jr.



THE THOMAS FILE

Full Name: Quentin Isaiah Thomas

Born:
Feb. 28, 1986, in Oakland, Calif.
Parents:
John & Loretta Thomas

Prep Coach:
Hodari McGavock
Major:

African-American Studies

NOTING THOMAS

Only scholarship senior on the team • Member of Roy Williams' first recruiting class at Carolina along with Marvin Williams and J.R. Smith • Has played in 92 games and has 172 assists and 106 turnovers • Has missed games in each of the last two seasons due to a stress fracture in his left foot • Has improved in each season as a Tar Heel.


JUNIOR SEASON (2006-07)

Had 47 assists and 21 turnovers
• Had a stress fracture in his left foot that caused him to miss nine games beginning with the Tennessee game • Missed three games

in 2005-06 due to a similar injury • Returned to action against Penn on Jan. 3 and had a team-high four assists and no turnovers, then had three assists without a turnover and added a steal against Florida State • Outstanding effort on both ends of the floor with five points, career-high five rebounds, two assists and a steal in 79-69 win over Virginia • Played well with two assists, a block, a steal and no turnovers in a season-high 13 minutes vs. Georgia Tech • Had six assists, but also a season-high five turnovers, at Wake Forest • Six assists were his career best in a road contest • Had two assists and no turnovers in win at Arizona • Handed out a career-high eight assists and had just one turnover in 11 minutes vs. Miami • Set a new career high with his seventh assist with more than 11 minutes to play • Had two points, two assists and a blocked shot in six minutes in the win over NC State • One assist was a spectacular alley-oop pass to Brandan Wright for a dunk • Played well against Eastern Kentucky in NCAA first round • Had two assists against the Colonels • Had two assists in regional final vs. Georgetown.

SOPHOMORE SEASON (2005-06)

Had more assists than turnovers in 14 of his last 16 games • Had 44 assists and 14 turnovers in those 14 games (since a twoturnover in two-minute outing at Florida State on Jan. 22) • Finished the year with 78 assists and 37 turnovers (2.1 to 1 ratio) and had more assists than turnovers in 21 of 28 games played • Made 9 of 12 from the floor and scored 20 points in last three regular-season ACC contests against Maryland, Virginia and Duke • Averaged 12 minutes per game • Scored 26 field goals in 28 games • Missed three early games (Illinois, Kentucky and Saint Louis) due to a stress fracture in the third metatarsal of his left foot.



						THOMA	S' CARI	EER STATI	STICS										
YEAR	GP-GS	MIN	AVG	FGM-A	PCT	3FGM-A	PCT	FTM-A	PCT	OFF	DEF	REB	AVG	Α	TO	В	S	PTS	AVG
2004-05	37-1	234	6.3	10-22	45.5	1-3	33.3	7-10	70.0	1	27	28	8.0	47	48	0	12	28	8.0
2005-06	28-0	337	12.0	26-61	42.6	0-5	0.0	13-24	54.2	3	47	50	1.8	78	37	2	19	65	2.3
2006-07	27-0	164	6.1	5-16	31.3	0-2	0.0	4-6	66.7	1	24	25	0.9	47	21	2	6	14	0.5
TOTALS	92-1	735	8.0	41-99	41.4	1-10	10.0	24-40	60.0	5	98	103	1.1	172	106	4	37	107	1.2
						THOMAS	CAREE	R ACC STA	ATISTIC	S									
YEAR	GP-GS	MIN	AVG	FGM-A	PCT	3FGM-A	PCT	FTM-A	PCT	OFF	DEF	REB	AVG	Α	TO	В	S	PTS	AVG
2004-05	16-0	85	5.3	5-10	50.0	1-1	1.000	5-6	83.3	0	10	10	0.6	12	18	0	7	16	1.0
2005-06	16-0	167	10.4	17-35	48.6	0-3	0.0	4-8	50.0	1	22	23	1.4	39	21	2	5	38	2.4
2006-07	15-0	107	7.1	3-12	25.0	0-2	0.0	4-6	66.7	1	16	17	1.1	33	17	2	4	10	0.7
TOTAL	47-0	359	7.6	25-57	43.9	1-6	16.7	13-20	65.0	2	48	50	1.1	84	56	4	16	64	1.4











Quentin Thomas 2007



QUENTIN THOMAS, GAME-BY-GAME

				2004-0	_						
Game	FG	3FG	FT	REB	PF	PTS	Α	то	RIK	STL	MP
Santa Clara*	1-3	0-1	0-0	0-1-1	1	2	3	3	0	1	14
Brigham Young	0-1	0-0	0-0	0-0-0	Ö	0	2	1	0	0	8
Tennessee	0-0	0-0	0-0	0-1-1	1	0	0	2	0	0	7
lowa	1-1	0-0	0-0	0-1-1	2	2	2	1	0	0	8
USC	1-2	0-1	0-0	0-1-1	1	2	4	5	0	1	10
at Indiana	0-0	0-0	0-0	0-0-0	0	0	0	0	0	0	2
Kentucky	0-0	0-0	0-0	1-1-2	2	0	1	2	0	1	9
Lovola	0-0	0-0	0-0	0-0-0	0	0	4	1	0	0	13
at Virginia Tech	1-2	0-0	0-0	0-0-0	0	2	2	1	0	1	6
Vermont	2-2	0-0	1-2	0-1-1	0	5	0	3	0	1	13
UNC Wilmington	0-0	0-0	1-2	0-2-2	2	1	4	2	0	0	12
Cleveland State	0-2	0-0	0-0	0-3-3	0	0	3	3	0	1	13
William & Mary	0-0	0-0	0-0	0-2-2	2	0	3	1	0	0	8
Maryland	0-1	0-0	0-0	0-3-3	1	0	3	2	0	1	10
Georgia Tech	0-1	0-0	0-0	0-1-1	1	0	3	1	0	0	5
at Wake Forest	0-0	0-0	0-0	0-0-0	1	0	0	1	0	1	5
at Clemson	0-0	0-0	0-0	0-0-0	0	0	0	1	0	0	2
Miami	0-0	0-0	2-2	0-1-1	1	2	1	2	0	2	10
at Virginia	0-1	0-0	1-2	0-2-2	3	1	2	3	0	0	9
NC State	0-0	0-0	0-0	0-0-0	1	0	0	0	0	0	5
at Florida State	0-0	0-0	0-0	0-0-0	0	0	1	0	0	0	5
at Duke	0-0	0-0	0-0	0-0-0	1	0	0	1	0	0	2
at Connecticut	0-0	0-0	0-0	0-0-0	0	0	2	0	0	0	6
Virginia	1-1	1-1	0-0	0-0-0	2	3	0	1	0	0	6
Clemson	1-2	0-0	2-2	0-2-2	1	4	0	2	0	1	9
at NC State	0-0	0-0	0-0	0-0-0	0	0	0	0	0	0	2
at Maryland	1-1	0-0	0-0	0-0-0	0	2	0	0	0	0	4
Florida State	1-1	0-0	0-0	0-1-1	1	2	0	3	0	1	3
Duke	0-0	0-0	0-0	0-0-0	0	0	0	0	0	0	2
Clemson (ACC)	0-1	0-0	0-0	0-0-0	1	0	0	1	0	0	4
Ga. Tech (ACC)	0-0	0-0	0-0	0-0-0	0	0	0	0	0	0	2
Oakland (NCAA)	0-0	0-0	0-0	0-2-2	0	0	4	3	0	0	9
Iowa State (NCAA)	0-0	0-0	0-0	0-0-0	1	0	1	0	0	0	3
Villanova (NCAA)	0-0	0-0	0-0	0-0-0	1	0	0	1	0	0	1
Wisconsin (NCAA)	0-0	0-0	0-0	0-0-0	0	0	1	0	0	0	2
Mich. St. (NCAA)	0-0	0-0	0-0	0-1-1	0	0	1	0	0	0	5
Illinois (NCAA)	0-0	0-0	0-0	0-1-1	1	0	0	1	0	0	1

				2005-0	6						
Game	FG	3FG	FT	REB	PF	PTS	Α	TO	BLK	STL	MP
Gardner-Webb	0-3	0-0	0-0	0-2-2	1	0	4	3	0	1	19
Cleveland State	2-2	0-0	0-2	0-4-4	1	4	5	0	0	1	17
UCSB	1-2	0-0	2-4	0-1-1	1	4	4	1	0	1	14
Santa Clara	0-2	0-0	0-0	0-3-3	2	0	1	2	0	1	13
at USC	0-0	0-0	0-0	1-1-2	0	0	2	2	0	3	12
UNC Asheville	1-3	0-0	3-4	0-1-1	0	5	5	2	0	2	14
Davidson	1-2	0-0	1-2	0-4-4	1	3	6	0	0	1	16
NC State	1-2	0-0	0-0	0-2-2	3	2	2	3	0	1	13
at Virginia Tech	0-0	0-0	0-0	0-4-4	1	0	0	7	1	2	9
Miami	2-4	0-1	0-0	0-2-2	0	2	4	1	0	0	10
at Virginia	0-2	0-0	0-0	0-1-1	4	0	1	0	0	0	10
at Florida State	0-0	0-0	0-0	0-0-0	0	0	0	2	0	0	2
Boston College	0-1	0-0	0-0	0-0-0	1	0	3	1	0	0	7
Arizona	3 -5	0-0	0-0	0-2-2	0	6	1	0	0	0	12
at Maryland	1-2	0-1	0-0	0-0-0	1	2	2	1	0	0	8
Clemson	1-2	0-0	0-0	1-0-1	2	2	1	1	0	0	10
Duke	2 -6	0-0	1-2	0-2-2	1	5	4	0	0	0	15
at Miami	0-0	0-0	0-0	0-0-0	2	0	1	0	0	0	7
Georgia Tech	1-1	0-0	1-2	0-2-2	0	3	3	1	0	2	12
at Wake Forest	0-1	0-1	0-0	0-0-0	0	0	3	1	0	0	11
at NC State	0-2	0-0	0-0	0-2-2	2	0	5	0	0	0	13
Maryland	3 -5	0-0	1-2	0-2-2	0	7	3	2	0	0	13
Virginia	3-4	0-0	1-2	0-3-3	0	7	4	0	1	0	16
at Duke	3 -3	0-0	0-0	0-2-2	2	6	3	1	0	0	11
Virginia (ACC)	0-3	0-0	3-4	0-4-4	3	3	6	2	0	2	24
BC (ACC)	1-2	0-1	0-0	0-2-2	1	2	1	3	0	0	9
Murray St. (NCAA)	0-1	0-1	0-0	0-1-1	1	0	2	1	0	0	11
GMason (NCAA)	0-1	0-0	0-0	1-0-1	0	0	2	0	0	0	10

				2006-0	7						
Game	FG	3FG	FT	REB	PF	PTS	Α	TO	BLK	STL	MP
vs. Sacred Heart	0-2	0-0	0-0	0-0-0	0	0	0	0	0	0	4
vs. Winthrop	0-0	0-0	0-0	0-0-0	0	0	0	0	0	0	0+
Gardner-Webb	1-1	0-0	0-0	0-2-2	1	2	2	2	0	2	11
vs. Gonzaga	0-0	0-0	0-0	0-0-0	1	0	1	0	0	0	5
Penn	0-0	0-0	0-0	0-0-0	1	0	4	0	0	0	6
Florida State	0-0	0-0	0-0	1-1-2	2	0	3	0	0	1	7
Virginia	2-2	0-0	1-2	0- 5-5	1	5	2	2	0	1	10
at Virginia Tech	0-1	0-0	0-0	0-1-1	1	0	2	0	0	0	7
at Clemson	0-3	0-0	0-0	0-3-3	2	0	4	3	0	1	10
Georgia Tech	0-0	0-0	0-0	0-2-2	0	0	2	0	1	1	13
at Wake Forest	0-1	0-1	1-2	0-2-2	1	1	6	5	0	0	14
at Arizona	1-1	0-0	0-0	0-2-2	1	2	2	0	0	0	10
Miami	0-1	0-1	0-0	0-1-1	0	0	8	1	0	0	11
at NC State	0-1	0-0	0-0	0-0-0	1	0	0	2	0	0	4
at Duke	0-1	0-0	0-0	0-0-0	2	0	1	0	0	0	3
Wake Forest	0-1	0-0	2-2	0-0-0	0	2	1	3	0	0	11
Virginia Tech	0-0	0-0	0-0	0-1-1	2	0	1	0	0	0	1
at Boston College	0-0	0-0	0-0	0-0-0	1	0	1	0	0	0	1
NC State	1-1	0-0	0-0	0-0-0	1	2	2	0	1	0	6
at Maryland	0-0	0-0	0-0	0-0-0	0	0	0	0	0	0	3
at Georgia Tech	0-0	0-0	0-0	0-0-0	0	0	0	1	0	0	6
vs. FSU (ACC)	0-0	0-0	0-0	0-2-2	3	0	1	1	0	0	4
vs. BC (ACC)	0-0	0-0	0-0	0-0-0	0	0	0	0	0	0	1
vs. EKU (NCAA)	0-0	0-0	0-0	0-0-0	0	0	2	1	0	0	9
vs. Mich St (NCAA)		0-0	0-0	0-1-1	0	0	0	0	0	0	2
vs. USC (NCAA)	0-0	0-0	0-0	0-0-0	0	0	1	0	0	0	3
vs. G'town (NCAA)	0-0	0-0	0-0	0-0-0	0	0	2	0	0	0	2

THOMAS' CAREER HIGHS

Points: 7 vs. Maryland (2/26/06) and Virginia (3/1/06) Three-Pointers: 1 vs. Virginia (2/16/05)

Free Throws: 3 vs. UNC Asheville (12/28/05) and vs. Virginia (3/10/06) Rebounds: 5 vs. Virginia (1/10/07) Assists: 8 vs. Miami (1/31/07)

Turnovers: 7 at Virginia Tech (1/10/06)

Steals: 3 at Southern California (12/21/05)

Game Highlights

Had five assists and no turnovers against Cleveland State and four assists and one turnover against UC Santa Barbara • Had five assists and two turnovers against UNC Asheville.

Tallied three points, a career-high six assists and no turnovers vs. Davidson • Committed a career-high seven turnovers at Virginia Tech • Set a career high with six points and had one assist, two steals and zero turnovers in 14 solid minutes in the win over Arizona • Gave UNC an early shot of momentum with a steal and dunk.

Played perhaps his finest game to date as a Tar Heel as he scored five points, had four assists and no turnovers in 15 minutes Feb. 7

against Duke • Ignited second-half comeback from 17 points down to help UNC take a five-point lead • Scored four points and assisted on two others in an 8-2 run that pulled UNC within 11 • Then assisted on back-to-back threes by Reyshawn Terry that tied the game at 61 • Took a career-high six shots from the floor • Was a spark in Carolina's comeback win over Georgia Tech, as he scored three points and had three assists and two steals in 12 minutes • Assisted on consecutive baskets by David Noel late in the game that gave UNC a five-point lead • Was cowinner of the defensive player of the game, the first time in his career he had won that award • Another solid performance in the win at Wake Forest • Had three assists and one turnover and played well defensively in 11 minutes • Five assists and no turnovers in 13 outstanding minutes at NC State • One of his finest ACC games as a Tar Heel • Best assist-turnover ratio in an ACC game • Third time he had five or more assists without a turnover • All five assists came in the first half as Carolina built a 46-34 lead • Scored a career-high









Player Profiles Ouentin Thomas







seven points and added three assists in home win over Maryland.

Continued his solid play with seven points, three rebounds, four assists and no turnovers in 16 minutes in the 99-54 win over Virginia • Equaled his career scoring high, which he set in the previous game vs. Maryland • Key performer in UNC's win at No. 1 Duke as he scored six points (on 3 of 3 shooting) and had assists on three consecutive baskets as Carolina built an 11-point lead • Came into the game with UNC leading 61-59 and was on the floor as the Tar Heels built the lead to 70-59 • Hit Byron Sanders for back-to-back baskets on the break, then fed David Noel for a short jumper • Gave Carolina its first lead of the game with 5:52 left in first half on a driving lay-up over Shelden Williams • Played a career-high 24 minutes and matched his career high with six assists in ACC quarterfinal win over Virginia.


FRESHMAN SEASON (2004-05) Was the top backup at point

guard to Raymond Felton, who won the Cousy Award as the best point guard in the nation • One of seven players (along with Jackie Manuel, Sean May, David Noel, Melvin Scott, Jawad Williams and Marvin Williams) to play in all 37 games • Averaged 6.3 minutes per game • Was a pass-first point guard who had 47 assists with a seasonhigh of four in four different contests • Had four assists against Southern California, Loyola, UNC Wilmington and Oakland (in the NCAA first round) • Had seven assists and five turnovers in the six NCAA Tournament games • Only attempted 22 shots from the floor and made 10 field goals • Scored 28 points and had 28 rebounds • Scored in 12 consecutive games, but did not score in the last nine contests • Scored a season-high five points against Vermont, the only game in which he scored more than one field goal in a game • Started the opening game of the season in his hometown of Oakland against Santa Clara • Started in place of Felton due to a onegame suspension by the NCAA • Felton was serving for playing in

an unsanctioned summer league game • Played a season-high 14 minutes in the opener and had three assists and three turnovers • Played 10 or more minutes in eight different games • Connected on his first career three-pointer in the home win over Virginia.



Averaged 18 points, eight rebounds and eight assists per game for Oakland Senior Technical High School in Oakland, Calif. • Twotime team captain and earned Team MVP honors as a senior • Helped lead Oakland Tech to four league championships • Averaged 15 points and 10 assists as a junior • Oakland Tech reached the Northern California Division I quarterfinals his senior year and the state finals in each of the previous two seasons • Two-time NorCal champions • Teammate of San Francisco guard Armondo Surratt and former California forward Leon Powe • Had a season-high 30 points • Had 44 assists in one three-game span as a senior, including a season-high 17 • Had 29 points, including 4 for 5 from three-point range, in an Oakland area playoff game • Coached by Hodari McGavock • Born Quentin Isaiah Thomas on Feb. 28, 1986 • Son of John and Loretta Thomas.



Background photo: Bob Donna

THOMAS PERSONALITY PROFILE

Hobbies: Listening to music, rapping, writing spending time with my family, and playing video games

Favorite video games: Oregon Trail and Duck Hunt Favorite food: Anything that my mom, grand-

mother, or aunts cook
The best-tasting food I make is: Peanut but-

ter and jelly sandwich

Favorite TV shows: Jamie Foxx, Martin,

Fresh Prince of Bel-Air, Family Guy, and just

about all cartoons

Nobody can believe I watch: The Lifetime

Channel and Animal Planet
Favorite website: youtube.com and tv-

Favorite movie: Transformers, Above the Rim and Juice

Favorite musical performers: Lil' Wayne and T.I.

Number of songs on my iPod: Too many
If I could spend three hours doing anything,
it would be: Sleeping
My best friend on another college team: De-

Marcus Nelson (Duke)
If I could play another sport at Carolina, it

would be: Football or track
I chose my jersey number because: I was

18 when I got here and my sister was 7 and I subtracted her age from mine
The best player I've ever guarded: Ray-

mond Felton

My greatest sports moment: Being on the

My greatest sports moment: Being on the national championship team in 2005

Favorite shot I've hit in a game: Half-court shot at the buzzer
Favorite NBA player: Dwyane Wade

Favorite former Carolina basketball players: All of my teammates from the 2005 national championship team

Favorite non-basketball athlete to watch: Marshawn Lynch

To get ready for games, I like to: Listen to music and read a few scriptures from the Bible I did this for fun this summer: Spent time with my family while I was back home My favorite class: Sociology

Non-basketball skill (or activity) I wish I could do better: Singing People in history I'd most like to meet:

People in history I'd most like to meet: Jesus and Martin Luther King Jr. People I admire the most and why: My par-

People I admire the most and why: My parents
The best advice I ever received (and who

The best advice I ever received (and who told me that): "Keep God first" - my parents and family

My most prized possession is: My family
Post-school ambitions: NBA, music, and giving back to the community in anyway possible
My SportsCenter dream highlight would be
A windmill dunk on somebody plus the foul
The best thing about going to school at
Carolina is: The people and the girls

Carolina is: The people and the girls
The best part about being a Tar Heel basketball player is: Being around my team-

The best thing about Coach Williams is: His passion to win
















Forward | 6-5 | 210 | Senior Raleigh, N.C. | Cary Academy







Played in 10 games • Scored four points and grabbed 13 rebounds • Scored two points against both Cleveland State and Arizona • Had a season-high three rebounds against UNC Asheville and two in wins over Arizona and Maryland.



SOPHOMORE SEASON (2005-06)

Society (double-major) **NOTING WOOD**

Full Name:

Surry Cowper Wood

Born:

Nov. 2, 1984, in Raleigh, N.C.

Parents:

Fred & Elaine Wood

Prep Coach:

Jon Powell

Maior: Economics and Management &

In his third year with the varsity after a season with the junior varsity • Transferred from Hampden-Sydney prior to the 2004-05 season.

JUNIOR SEASON (2006-07)

Played in 19 games and scored four points and had 10 rebounds • Scored two points against Sacred Heart and Florida State • Had a season-high two boards vs. Gardner-Webb and Eastern Kentucky, the latter in the first round of the NCAA Tournament.

PREP/PERSONAL

Played for Coach Jon Powell at Cary Academy • Played basketball and lacrosse at Cary Academy • Won the school's career athletic achievement award • Earned allconference honors and was team MVP in basketball • Two-time allstate selection and team MVP in lacrosse • Led the state in goals scored as a senior in lacrosse • Averaged 17 points and eight rebounds • Born Surry Cowper Wood on Nov. 2, 1984 • Son of Fred and Elaine Wood • His father competed in track and field at Carolina.

WOOD'S CAREER HIGHS

Points: 2 on four occasions, most recently vs. Florida State (Jan. 7, 2007) Rebounds: 3 vs. UNC Asheville (Dec.

Assists: 1 vs. Davidson (Jan. 3, 2006) and vs. Dayton (Dec. 31, 2006)

PERSONALITY PROFILE

Hobbies: Duck hunting, golf
Favorite video game: Tiger Woods

Favorite food: Filet mignon
Favorite TV shows: The Hills, Entourage
Nobody can believe I watch: The Hills and

Newport Harbor Favorite website: espn.com Favorite movies: 300 and The Departed Favorite musical performers: George Strait, Kenny Chesney, Bob Seger, and Bone Thugs Number of songs on my iPod: 1,200 Nobody can believe I listen to: Sugarland If I could spend three hours doing any thing, it would be: Hanging out with my dad

or duck hunting

My best friend on another college team:

Davis Bowne – Appalachian State

If I could play another sport at Carolina, it
would be: Golf or baseball

The best player I've ever guarded: John leming

My greatest sports moment: Meeting the

Favorite shot I've hit in a game: First dunk a game in the Smith Center

pretended to be (this player) as a kid: Ed-

ward Wood or Phil Wood
Favorite NBA player: Rasheed Wallace
Favorite former Carolina basketball players: Hubert Davis, Shammond and Donald

avorite non-basketball athlete to watch: Wallace Palmer on the 18th (UNC Golf)
To get ready for games, I like to: Get helpful

game tips from Wilson Jones did this for fun this summer: Visited La

Grange with John Bledsoe My favorite class: Economic

Talent I have outside of basketball

Non-basketball skill I wish I could do better: Golf Person in history I'd most like to meet: Zeb

/ance Person I admire the most and why: JP Wal

ers, because of his enthusiasm for life The best advice I ever received: "Be led by your dreams, not pushed by your problems" Roy Williams and "Be Somebody" - HBW My most prized possession is: My ACC

championship ring
Post-school ambitions: Be happy and sucessful

Most notable thing someone in my family other than me has accomplished: My fathe

an track at Carolina The best part about being a Tar Heel basketball player is: Meeting former players
The best thing about Coach Williams is:

Making you responsible for your own actions and holding you accountable for them

The funniest thing Coach Williams says all the time is: "If Surry was our point guard I know that our timing would be perfect.

						WOOD	'S CARE	ER STATIS	STICS										
YEAR	GP-GS	MIN	AVG	FGM-A	PCT	3FGM-A	PCT	FTM-A	PCT	OFF	DEF	REB	AVG	Α	то	В	S	PTS	AVG
2005-06	10-0	16	1.6	2-7	28.6	0-1	0.0	0-2	0.0	2	11	13	1.3	1	2	0	1	4	0.4
2006-07	19-0	28	1.5	2-7	28.6	0-0	_	0-0	_	3	7	10	0.5	1	1	0	1	4	0.2
TOTALS	29-0	44	1.5	4-14	28.6	0-1	0.0	0-2	0.0	5	18	23	8.0	2	3	0	2	8	0.3
						WOOD'S	CAREER	R ACC STA	TISTICS	6									
YEAR	GP-GS	MIN	AVG	FGM-A	PCT	3FGM-A	PCT	FTM-A	PCT	OFF	DEF	REB	AVG	Α	TO	В	S	PTS	AVG
2005-06	4-0	5	1.3	0-1	0.0	0-0	_	0-0	_	0	4	4	1.0	0	1	0	0	0	0.0
2006-07	6-0	8	1.3	1-1	100.0	0-0	_	0-0	_	0	3	3	0.5	0	0	0	0	2	0.3
TOTALS	10-0	13	1.3	1-2	50.0	0-0	_	0-0	_	0	7	7	0.7	0	1	0	0	2	0.2








Player Profiles Mike Copeland









MIKE COPELAND

#40 Forward | 6-7 | 235 | Junior Winston-Salem, N.C. | R.J. Reynolds HS











Full Name:

Michael Edward Copeland Born:

March 25, 1985, in Richmond, Va. Parents:

Michael & Carolyn Copeland

Prep Coach:
Howard West

Major:

African-American Studies

NOTING COPELAND

Has played in 36 games as a Tar Heel and compiled 42 points and 32 rebounds • Has made 15 of 28 shots from the floor (.536).

SOPHOMORE SEASON (2006-07)

Played in 20 games, scoring 18 points and grabbing 15 rebounds • Made 7 of 14 shots from the floor (50.0 percent) • Netted a seasonhigh four points against both Rutgers and Miami • Also had three points against Wake Forest • Pulled down a season-high three rebounds against Gardner-Webb and Penn.


FRESHMAN SEASON (2005-06)

Played in 16 games, scoring 24 points and pulling down 17 re-

bounds • Made 8 of 14 shots from the floor (57.1 percent) and 8 of 12 from the free throw line (66.7 percent) • Scored a season-high eight points, including 6 of 6 from the line, and had five rebounds against Cleveland State • Scored six points in home win over Virginia and five in home victory over Maryland.

PREP/PERSONAL

Named second-team all-state at R.J. Reynolds High School in Winston-Salem by the Associated Press in 2005 • A two-time All-Central Piedmont Conference pick • The 2005 CPC Player of the Year • As a senior, averaged 17.8 points, 9.1 rebounds and 4.1 blocks per game • Attended same high school as former Carolina teammate Reyshawn Terry • Both Copeland and Terry played for head coach Howard West at R.J. Reynolds • Honor roll student in high school • Born Michael Edward Copeland on March 25, 1985, in Richmond, Va. · Son of Michael and Carolyn Copeland.



							VD'S CA	REER STA											
YEAR	GP-GS	MIN	AVG	FGM-A	PCT	3FGM-A	PCT	FTM-A	PCT	OFF	DEF	REB	AVG	Α	TO	В	S	PTS	AVG
2005-06	16-0	46	2.9	8-14	57.1	0-0	_	8-12	66.7	3	14	17	1.1	0	3	1	0	24	1.5
2006-07	20-0	43	2.2	7-14	50.0	0-0	_	4-6	66.7	6	9	15	8.0	5	1	1	2	18	0.9
TOTALS	36-0	89	2.5	15-28	53.6	0-0	_	12-18	66.7	9	23	32	0.9	5	4	2	2	42	1.2
	COPELAND'S CAREER ACC STATISTICS																		
YEAR	GP-GS	MIN	AVG	FGM-A	PCT	3FGM-A	PCT	FTM-A	PCT	OFF	DEF	REB	AVG	Α	TO	В	S	PTS	AVG
2005-06	8-0	21	2.6	5-6	83.3	0-0	_	1-4	25.0	2	7	9	1.1	0	1	0	0	11	1.4
2006-07	7-0	11	1.6	5-9	55.6	0-0	_	1-2	50.0	3	3	6	0.9	1	0	0	1	11	1.6
TOTALS	15-0	32	2.1	10-15	66.7	0-0	_	2-6	33.3	5	10	15	1.0	1	1	0	1	22	1,5









Player Profiles Mike Copeland 2007 | 08



COPELAND PERSONALITY PROFILE

Hobbies: Playing video games and shopping Favorite video game: March Madness Favorite food: Mom's home cooking

The best-tasting food I make is: Frosted Flakes with milk

Favorite TV shows: Martin and Family Guy

Nobody can believe I watch: Discovery Travel channel

Favorite movie: Friday

Favorite musical performers: Beyonce Nobody can believe I listen to: Rock

If I could play another sport at Carolina, it would be: Baseball I chose my jersey number because: Joseph

The best player I've ever guarded: Josh

My greatest sports moment: When I became a Tar Heel

Favorite shot I've hit in a game: My first basket as a Tar Heel

I pretended to be (this player) as a kid: Michael Jordan

I got started playing basketball: Because of my father, when I was 8 years old, I played mostly at camps

Favorite NBA player: LeBron James
Favorite former Carolina basketball player: Michael Jordan

Favorite non-basketball athlete to watch: Serena Williams

This summer I worked on this part of my

game: Quick slides
To get ready for games, I like to: Listen to

I did this for fun this summer: I hung out with friends

with triends
My favorite class: English
Talents I have outside of basketball: Swimming and cracking jokes
Non-basketball skill (or activity) I wish I

could do better: Ping-pong

People in history I'd most like to meet: Dr. Martin Luther King Jr. and Malcolm X

People I admire the most and why: My mom and dad because of what they have

done for me

My most prized possession is: My family
Post-school ambitions: Playing basketball
and becoming successful
My SportsCenter dream highlight would
be: Dunking on LeBron James

Most notable thing someone in my family other than me has accomplished: My

cousin (Andre Royal) played in the NFL
The best thing about going to school at
Carolina is: The fans
The best thing about Coach Williams is:

His desire to win and be the best

MIKE COPELAND, GAME-BY-GAME

				2005-0	6						
Game	FG	3FG	FT	REB	PF	PTS	Α	TO	BL	K STL	MP
Gardner-Webb	0-0	0-0	0-0	0-0-0	0	0	0	0	0	0	2
Cleveland State	1-1	0-0	6-6	1-4-5	1	8	0	0	1	0	9
UCSB	0-1	0-0	1-2	0-0-0	1	1	0	1	0	0	3
Santa Clara	1-1	0-0	0-0	0-0-0	0	2	0	0	0	0	1
at USC	0-0	0-0	0-0	0-0-0	0	0	0	0	0	0	1
UNC Asheville	1-5	0-0	0-0	0-3-3	2	2	0	1	0	0	7
Davidson	0-0	0-0	0-0	0-0-0	0	0	0	0	0	0	1
at Virginia Tech	0-0	0-0	0-0	0-0-0	0	0	0	1	0	0	2
Miami	0-0	0-0	0-0	0-0-0	0	0	0	0	0	0	1
Clemson	0-0	0-0	0-0	0-0-0	0	0	0	0	0	0	1
Duke	0-0	0-0	0-2	0-1-1	1	0	0	0	0	0	3
at Wake Forest	0-1	0-0	0-0	0-1-1	2	0	0	0	0	0	3
at NC State	0-0	0-0	0-0	0-0-0	0	0	0	0	0	0	1
Maryland	2-2	0-0	1-2	2 -2-4	1	5	0	0	0	0	4
Virginia	3 -3	0-0	0-0	0-3-3	0	6	0	0	0	0	6
BC (ACC)	0-0	0-0	0-0	0-0-0	0	0	0	0	0	0	1

2006-07												
Game	FG	3FG	FT	REB	PF	PTS	Α	TO	BLK	STL	MP	
Gardner-Webb	0-0	0-0	2-2	2 -1-3	0	2	1	0	0	0	3	
High Point	0-0	0-0	0-0	0-1-1	0	0	0	0	1	0	1	
UNC Asheville	0-1	0-0	0-0	0-1-1	1	0	1	0	0	0	5	
Florida Atlantic	0-0	0-0	0-0	0-0-0	1	0	0	0	0	0	7	
at Saint Louis	0-0	0-0	0-0	0-0-0	0	0	0	0	0	0	1	
Rutgers	2-2	0-0	0-0	0-1-1	1	4	0	0	0	0	2	
Dayton	0-0	0-0	0-0	0-0-0	0	0	0	0	0	0	2	
Penn	0-2	0-0	0-0	1-2-3	0	0	2	1	0	1	6	
Florida State	0-0	0-0	0-0	0-0-0	0	0	1	0	0	0	1	
at Clemson	2-2	0-0	0-0	0-0-0	0	4	0	0	0	0	1	
Georgia Tech	0-1	0-0	0-0	0-1-1	0	0	0	0	0	0	1	
at Wake Forest	0-1	0-0	0-0	0-1-1	0	0	0	0	0	0	1	
at Arizona	0-0	0-0	0-0	0-0-0	0	0	0	0	0	0	2	
Miami	2-3	0-0	0-0	2 -0-2	0	4	0	0	0	0	2	
Wake Forest	1-2	0-0	1-2	1-1-2	1	3	0	0	0	1	4	
Duke	0-0	0-0	0-0	0-0-0	0	0	0	0	0	0	1	
Florida State (ACC)	0-0	0-0	1-2	0-0-0	0	1	0	0	0	0	1	
BC (ACC)	0-0	0-0	0-0	0-0-0	0	0	0	0	0	0	1	
E. Kentucky (NCAA)	0-0	0-0	0-0	0-0-0	0	0	0	0	0	0	1	
Michigan St. (NCAA)0-0	0-0	0-0	0-0-0	0	0	0	0	0	0	1	











NCAA CHAMPS




Player Profiles Bobby Frasor










BOBBY FRASOR

#4

Guard | 6-3 | 208 | Junior Blue Island, III. | Brother Rice HS











THE FRASOR FILE

Full Name: Robert John Frasor

Oct. 31, 1986, in Oak Lawn, III.

Parents:

Bob & Donna Frasor

Prep Coach:

Pat Richardson

Major:Communication Studies

NOTING FRASOR

Started every game at point guard as a freshman but suffered through an injury-plagued sophomore campaign • Missed 10 games over two different stretches, but was never completely healthy • Can play either guard position, as he is an excellent ball-handler and shooter • One of the best leaders on the team • Has 182 assists and 96 turnovers in two seasons • Career highs include 17 points (NC State), 12 assists and five steals (Saint Louis).

SOPHOMORE SEASON (2006-07)

Had 46 assists and 21 turnovers • Played in 28 games • Had more assists than turnovers in 15 games • Averaged 17.4 minutes in the first seven games and 7.7 minutes in 21

games after injuring his foot • Attempted only eight free throws all year • Missed 10 games in two different stretches due to an injured right foot • Started at the point in the first five games through the Preseason NIT, came off the bench against Ohio State and Kentucky, then sat out six games due to a sore right foot and bruised hip • Had a seasonhigh five assists against Winthrop • Hit a career-high three three-point field goals vs. Gonzaga • Hit two three-pointers and had three assists and no turnovers in 18 minutes against Ohio State • Played seven minutes against Penn on Jan. 3, his first action since the Kentucky game on Dec. 2 • Came off the bench to hit a three-pointer and another long jumper from the wing to cut Penn's 10-point lead in half • Re-injured his right foot on a drive to the basket in the final minute of the first half in the loss at Virginia Tech on Jan. 13 • Sat out the second half of that game plus the next four games • Returned to action against Miami on Jan. 31 when he played nine minutes and had two assists and two turnovers against the Canes • Key contributor in win at Duke • Had two steals, an assist and no turnovers in 12 minutes, his longest stint since the Kentucky game on December 2 • Was on the floor as the Tar Heels came from nine points down to within two points • Had a steal and lay-up in that span, his first field goal since the Florida State game on Jan. 7 • Had four assists, his best showing since he had four and five assists in the first two games of the season, and three points in win over NC State • Had five points, three assists, no turnovers and two steals in 14 minutes at Maryland • Highest scoring output in an ACC game this year • At Georgia Tech, he started for the first time since the Tennessee game on Nov. 24 • Scored three points and had one assist in nine minutes • Had three points and two assists in 86-72 win over Duke • Fast break assist to Hansbrough for three-point play gave UNC a 53-48 lead after Duke pulled within two points midway through the second half • Had five points against Boston College in the ACC Tournament semifinals • Hit both of his three-point attempts.



						FRASOI	R'S CAR	EER STAT	ISTICS										
YEAR	GP-GS	MIN	AVG	FGM-A	PCT	3FGM-A	PCT	FTM-A	PCT	OFF	DEF	REB	AVG	Α	TO	В	S	PTS	AVG
2005-06	31-31	853	27.5	68-182	37.4	27-87	31.0	34-44	77.3	12	57	69	2.2	136	75	7	29	197	6.4
2006-07	28-6	283	10.1	25-62	40.3	14-38	36.8	3-8	37.5	2	18	20	0.7	46	21	0	15	67	2.4
TOTALS	59-37	1136	19.3	93-244	38.1	41-125	32.8	37-52	71.2	14	75	89	15.5	182	96	7	44	264	4.5
						FRASOR'S	CARFE	R ACC ST	ΔΤΙSΤΙΟ	es.									
YEAR	GP-GS	MIN	AVG	FGM-A	PCT	3FGM-A	PCT	FTM-A	PCT	OFF	DEF	REB	AVG	Α	TO	В	S	PTS	AVG
2005-06	16-16	449	28.1	35-93	37.6	14-42	33.3	26-33	78.8	7	32	39	2.4	69	42	5	11	110	6.9
2006-07	13-1	112	8.6	8-26	30.8	3-16	18.8	3-8	37.5	0	8	8	0.6	19	9	0	9	22	1.7
TOTALS	29-17	561	19.3	43-119	36.1	17-58	29.3	29-41	70.7	7	40	47	1.6	88	51	5	20	132	4.6



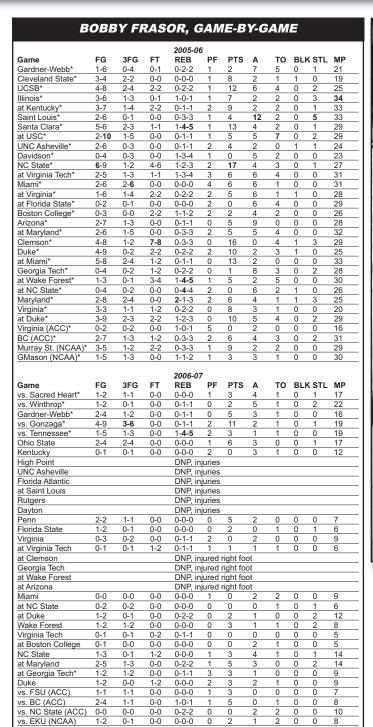






Player Profiles Bobby Frasor





FRASOR'S CAREER HIGHS

0-0

0-0

0-0-0

0-0-0

Points: 17 vs. NC State (1/7/06) Three-Pointers: 3 vs. Gonzaga

vs. Mich St (NCAA) 0-0

vs. G'town (NCAA)

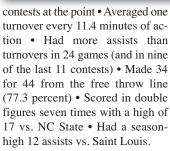
(11/22/06)
Free Throws: 7 vs. Clemson (2/4/06)
Rebounds: 5 on three occasions (latest: 11/24/06 vs. Tennessee)

Assists: 12 vs. Saint Louis (12/7/05) Turnovers: 7 at Southern California (12/21/05)

Steals: 5 vs. Saint Louis (12/7/05)

FRESHMAN SEASON (2005-06)

One of two Tar Heels (with Tyler Hansbrough) on the 2006 ACC All-Freshman Team • Third Tar Heel point guard to make the ACC Freshman Team (Ed Cota in 1997 and Raymond Felton in 2003) • Fourth in the ACC in assists with 4.4 per game and fourth in assist-error ratio • Started all 31



Game Highlights

November: Had seven points and only two turnovers in 33 minutes against All-America Dee Brown in the 68-64 loss to Illinois • Helped limit Brown to three assists, five turnovers and 0 for 6 from three-point-range.

December: Had nine points, two assists and two turnovers in the win at Kentucky • Scored seven of his nine points in the second half (hit a long three-pointer, a flying

drive across the lane and two key free throws with 28 seconds to play) • Handed out 12 assists against just two turnovers and was UNC's defensive player of the game in win over Saint Louis • The 12 assists equaled the third-most ever by a Tar Heel freshman and were the second-most by an ACC player in 2005-06 • Had a seasonhigh seven turnovers in the loss at USC.

January: Scored a season-high 17 points, 15 of which came in the second half, and had four assists in the win over No. 12 NC State • Made 6 of 9 from the floor and 4 of 6 from the free throw line • Came into the game with only seven free throw attempts in the first 10 games • Scored nine consecutive UNC points over a span of four-plus minutes that left the Tar Heels with a 69-65 lead with 3:41







_{Player Profiles} Bobby Frasor







to play • Hit a three from the corner with 5:36 left after NC State cut a seven-point UNC lead to two • Had a key offensive rebound with less than a minute to play in win at Virginia Tech • Scored five points and had nine assists without any turnovers in win over Arizona • Hit 25-foot three-pointer just before the half to give UNC an eight-point lead • Was his second turnover-free game of the year • Singled out by Roy Williams for his outstanding defense, especially in helping to hold Hassan Adams to 12 points, 7.9 below his average.

7.9 below his average. February: Hit a three-pointer from the corner with 1:54 to play to help clinch the win at Maryland • Had 16 points (second-highest total of year) and three steals, but had four turnovers and no assists (first time in 2005-06) in win over Clemson • Season-high 7 for 8 from the free throw line • Had 13 points, two assists and no turnovers in the win at Miami • Was third straight game scoring in double figures • Scored 10 points in the final 10:29, including seven points in the final 5:13 • Three-pointer broke 56-all tie and sparked 13-2 Tar Heel run • Hit driving lay-up after Miami pulled within five and had back-to-back short jumpers around the 2:00 mark to seal the win • Had eight assists (ACC season high) and two steals in win over Georgia Tech • Matched his season-high with five rebounds and added five points, two assists and five turnovers in win at Wake Forest • Steal and dunk (first of season) was part of comeback from nine points down in second half • Was Carolina's defensive player of the game • Did not score, but had six assists and only two turnovers in win at NC State . Carolina had 24 assists and six turnovers, its fewest in 300 games dating back to 1997 • Carolina's defensive player of the game in the 81-57 win over Maryland on Feb. 26 as the Tar Heels held the Terps to less than 30 percent shooting in both halves • Had six points on two three-pointers with four assists, one turnover and three steals.

March: Had 10 points, five assists and two steals in win at No. 1 Duke • Hit a pair of second-half three-pointers, then converted both

ends of a 1-and-1 with 24 seconds to play after Duke cut an 11-point lead down to just three • Scored nine points, all in the second half, in Carolina's 69-65 win over Murray State in the first round of the NCAA Tournament • Hit a three-pointer from the right corner with 2:43 to play to give UNC a 65-61 lead.

PREP/PERSONAL

Chicago Catholic League Player of the Year • Played at Brother Rice High School in Chicago and was coached by Pat Richardson • Earned McDonald's All-America and EA Sports All-America honors • Three-time allconference and two-time all-state • Led Brother Rice to Elite Eight (Class AA quarterfinals) and scored 16 in quarterfinal loss to eventual state champion Glenbrook North • Averaged 21 points, five rebounds and seven assists as a senior • Missed eight games as a senior due to injury • Averaged 12.9 points and five assists as a junior on a team that went 26-2 • National Honor Society member • Four-year member of "High Honors," students with 3.9 or higher grade point averages • His dad won 398 games in 27 years as coach at Eisenhower High School • Has three older sisters (Alison played volleyball at Northern Illinois, Lindsay played volleyball at Western Michigan, Jenna attended Illinois State) • Born Robert John Frasor on October 31, 1986 • Son of Bob and Donna Frasor • His cousin Jason Frasor pitches for the Toronto Blue Jays • Last name is pronounced FRAY-zer (rhymes with razor).















PERSONALITY PROFILE

Hobbies: Golf and video games
Favorite video game: NCAA Football 2008
Favorite food: Pizza from home
The best-tasting food I make is: Cheese-

burgers
Favorite TV shows: Entourage, The Office

and Family Guy

Nobody can believe I watch: The Pick-Up

Favorite website: collegehumor.com

Favorite movie: Superbad

Favorite musical performers: Justin Timberlake and Billy Joel

Number of songs on my iPod: Over 1,000
Nobody can believe I listen to: Frank

If I could spend three hours doing any-

thing, it would be: Golf with friends

My best friend on another college team:

Dave Telander (Loyola)

If I could play another sport at Carolina, it

would be: Baseball
I chose my jersey number because?: I like

single digit numbers
The best player I've ever guarded: Devin

My greatest sports moment: Beating Duke

in Cameron in 2006

Favorite shot I've hit in a game: A three in

the corner vs. Murray State

I pretended to be (this player) as a kid:

Any Chicago Bulls player

I got started playing basketball: I used to
tag along with my dad to his practices. Basketball was fun, and I was good at it at an early age. I decided to stop playing other sports in the 8th grade and focus on basket-

Favorite NBA player: Jason Kidd or Kirk

Favorite NBA team: Chicago Bulls

Favorite former Carolina basketball player: Shammond Williams Favorite non-basketball athlete to watch:

Roger Federer
This summer I worked on this part of my

game: Getting healthy
To get ready for games, I like to: Play the

game mentally before we warm up
I did this for fun this summer: Went to

My favorite class: Any class with student in

volvement so it is not just a lecture

Talent I have outside of basketball: Great

kickball player Non-basketball skill (or activity) I wish I

could do better: Singing
Person in history I'd most like to meet: I'm

not dying to meet anyone from the past. No pun intended.

People I admire the most and why: My

parents because they made me the person I The best advice I ever received: "No matte what you do in life, have fun" - Grandfather
My most prized possession is: ACC

Championship ring
Post-school ambition: Continue my basket-


ball career
My SportsCenter dream highlight would
be: Game-winning shot in the NCAA champi


onship Most notable thing someone in my family other than me has accomplished: Cousin

Jason pitches for the Blue Jays.
The best things about going to school at
Carolina are: The academics, athletics and

campus life
The best part about being a Tar Heel basketball player is: Being part of the Carolina

The best thing about Coach Williams is:
His passion and dedication
The funniest thing Coach Williams says all the time is: Tip-toe through the tulips







15



Player Profiles Marcus Ginyard









MARCUS GINYARD

Guard/Forward | 6-5 | 218 | Junior / / Alexandria, Va. | Bishop O'Connell HS











THE GINYARD FILE

Full Name:

Marcus Darrel Ginyard

Born:

May 8, 1987, in Rochester, N.Y.

Parents:

Annise & Ronald Ginyard

Prep Coach:

Joseph Wootten

Major:

Communication Studies

NOTING GINYARD

One of the most versatile, wellrounded players on the team • Can play several perimeter positions • Standout defender who continues to improve his offensive skills · Earned additional playing time last year by attacking the offensive glass and gave Carolina a number of key second-chance baskets • Tremendous leader on and off the court . Looking for a breakout season • One of the most popular players on the team . Worked in the summer delivering sandwiches in Chapel Hill because he wanted to learn more about personal responsibility.

SOPHOMORE SEASON (2006-07)

Season Notes: Carolina's defensive player of the year as selected by the coaches • Second on the team with eight defensive player of the game honors (Sacred Heart, Gonzaga, Ohio State, UNC Asheville, Virginia, at NC State, at Georgia Tech, Eastern Kentucky) • Won the defensive award one time as a freshman (Carolina's win at No. 1-ranked Duke) • Third on the team with 54 offensive rebounds and 39 steals • Scored in double figures three times (13 vs. Duke, 10 vs. High Point and 10 vs. USC).

Game Highlights

November: Played sensational defense in the second half of Carolina's NIT win over Winthrop • Held Winthrop's leading scorer (Torrell Martin) to one second-half three-pointer after Martin hit six in the first half • Had eight points and career-high eight rebounds in the win over Ohio State • Had five offensive rebounds against the Buckeyes.

December: Scored 10 points (5 for 6 from the floor) against High Point • That was his first time in



						GINYAR	D'S CAR	EER STAT	ISTICS										
YEAR	GP-GS	MIN	AVG	FGM-A	PCT	3FGM-A	PCT	FTM-A	PCT	OFF	DEF	REB	AVG	Α	то	В	S	PTS	AVG
2005-06	31-14	591	19.1	70-172	40.7	10-41	24.4	44-61	72.1	30	52	82	2.6	38	43	1	29	194	6.3
2006-07	37-2	625	16.9	53-112	47.3	3-11	27.3	42-53	79.2	54	64	118	3.2	56	42	5	39	151	4.1
TOTALS	68-16	1216	17.9	123-284	43.3	13-52	25.0	86-114	75.4	84	116	200	2.9	94	85	6	68	345	5.1
						GINYARD'S	CARE	ER ACC ST	ATISTIC	cs									
YEAR	GP-GS	MIN	AVG	FGM-A	PCT	3FGM-A	PCT	FTM-A	PCT	OFF	DEF	REB	AVG	Α	то	В	S	PTS	AVG
2005-06	16-4	265	16.6	32-76	42.1	7-19	36.8	17-26	65.4	16	25	41	2.6	17	17	1	10	88	5.5
2006-07	16-0	277	17.3	23-48	47.9	2-7	28.6	22-26	84.6	22	24	46	2.9	23	14	1	16	70	4.4
TOTALS	32-4	542	16.9	55-124	44.4	9-26	34.6	39-52	75.0	38	49	87	2.7	40	31	2	26	158	4.9











Player Profiles Marcus Ginyard





manooc ontrans, came by came													
				2005-06	6								
Game	FG	3FG	FT	REB	PF	PTS	Α	TO	BLK	STL	MP		
Gardner-Webb*	4-9	0-1	0-0	1-2-3	1	8	2	3	0	4	26		
Cleveland State*	4-9	1-3	3-5	1-3-4	0	12	2	1	0	0	23		
UCSB*	3-5	0-1	0-1	2-1-3	0	6	0	1	0	1	19		
Illinois*	6-11	1-2	1-2	0-3-3	1	14	1	3	0	4	32		
at Kentucky*	3-9	0-4	2-2	0-1-1	2	8	3	1	0	1	27		
Saint Louis*	2-7	1-4	2-2	0-2-2	2	7	0	2	0	0	27		
Santa Clara*	1-5	0-1	4-5	1- 5 -6	0	6	2	1	0	1	27		
at USC*	2-9	0-1	2-4	3-1-4	0	6	2	3	0	0	27		
UNC Asheville*	4-8	0-2	6-6	3-2-5	1	14	3	0	0	3	22		
Davidson*	3-9	0-0	2-2	1-0-1	1	8	0	0	0	4	17		
NC State*	2-4	1-1	0-0	0-1-1	2	5	1	2	0	1	21		
at Virginia Tech*	1-4	0-2	1-2	1-1-2	2	3	2	1	0	0	17		
Miami*	0-4	0-1	0-0	1-2-3	2	0	0	2	0	0	16		
at Virginia*	2-4	2- 3	0-0	0-0-0	2	6	0	0	0	0	19		
at Florida State	2-4	1-1	0-0	1-3-4	1	5	2	2	0	0	18		
Boston College	2-6	0-2	1-2	2-0-2	3	5	1	1	0	0	21		
Arizona	1-1	0-0	1-2	0-3-3	0	3	0	4	0	0	11		
at Maryland	0-4	0-0	0-0	1-3-4	0	0	2	0	0	0	16		
Clemson	1-3	0-1	1-2	0-1-1	0	3	0	0	0	1	10		
Duke	3-5	0-1	0-0	2-0-2	2	6	0	1	0	1	14		
at Miami	2-5	0-1	2-4	2-1-3	2	6	1	1	0	2	17		
Georgia Tech	0-3	0-0	0-1	1-1-2	1	0	1	0	0	0	13		
at Wake Forest	2-3	0-0	2-2	0 -5- 5	0	6	0	1	0	1	18		
at NC State	4-7	1-3	0-0	0-1-1	0	9	1	1	0	1	9		
Maryland	4-8	1-1	3-4	2-0-2	2	12	2	1	0	2	18		
Virginia	3-4	1-2	3-3	1-4-5	2	10	2	2	0	0	15		
at Duke	4-8	0-0	4-6	2-2-4	1	12	2	2	1	1	23		
Virginia (ACC)	3-4	0-0	0-0	0-2-2	0	6	1	2	0	0	17		
BC (ACC)	1-2	0-1	0-0	0-1-1	0	2	1	1	0	0	17		
Murray St. (NCAA)	0-3	0-1	4-4	1-0-1	0	4	3	2	0	1	21		
GMason (NCAA)	1-5	0-1	0-0	1-1-2	0	2	1	2	0	0	13		


2006-07

2006-07											
Game	FG	3FG	FT	REB	PF	PTS	Α	TO	BL	(STL	MP
vs. Sacred Heart	1-2	0-0	0-0	0-3-3	0	2	1	1	0	0	12
vs. Winthrop	1-1	0-0	2-4	3-4-7	1	4	2	1	0	1	17
Gardner-Webb	3-6	0-0	1-2	1-2-3	2	7	4	1	0	3	21
vs. Gonzaga	1-3	0-1	0-0	1-0-1	0	2	0	1	0	0	12
vs. Tennessee	1-2	0-0	0-0	3-0-3	4	2	2	4	0	1	18
Ohio State	3-6	0-0	2-2	5 -3-8	2	8	1	2	1	3	25
Kentucky	0-2	0-0	2-4	1-2-3	3	2	1	2	1	1	17
High Point	5-6	0-0	0-0	2-1-3	1	10	2	0	0	1	19
UNC Asheville	3-5	0-0	0-0	0-4-4	3	6	1	3	0	3	14
Florida Atlantic	1-1	0-0	4-4	0-3-3	0	6	3	0	0	0	14
at Saint Louis	1-4	1-1	0-0	2-1-3	0	3	4	0	0	0	21
Rutgers	0-1	0-0	1-2	0-0-0	0	1	3	1	0	2	13
Dayton	1-1	0-0	0-0	0-1-1	3	2	0	2	1	1	14
Penn	1-3	0-0	0-0	0-2-2	1	2	1	0	0	2	13
Florida State	3-4	0-0	1-2	2-1-3	0	7	2	0	0	0	19
Virginia	2-5	0-0	0-0	4-2-6	1	4	0	0	0	0	17
at Virginia Tech	2-6	0-1	1-2	3-0-3	5	5	0	0	0	0	19
at Clemson	0-1	0-0	0-0	0-2-2	3	0	1	3	0	3	15
Georgia Tech	2-3	0-0	0-0	1-0-1	1	4	0	2	0	1	12
at Wake Forest	1-1	0-0	2-2	1-1-2	0	4	2	0	0	2	12
at Arizona				DNP - i	Ilness						
Miami	2-3	0-0	1-1	1-4-5	1	5	2	1	0	1	19
at NC State	2-3	0-0	0-0	1-1-2	1	4	2	0	0	2	20
at Duke	1-2	0-1	3-4	2-0-2	0	5	3	0	0	0	18
Wake Forest	2-5	0-2	1-1	3-2-5	0	5	3	0	1	1	17
Virginia Tech	1-2	0-0	2-2	1-2-3	2	4	1	1	0	0	24
at Boston College	0-1	0-0	2-2	0-3-3	1	2	0	0	0	0	17
NC State	1-2	1-1	1-2	0-1-1	3	4	1	3	0	1	13
at Maryland	0-3	0-1	2-2	1-3-4	1	2	3	1	0	3	18
at Georgia Tech	0-1	0-0	2-2	1-0-1	2	2	1	2	0	1	17
Duke	4-6	1-1	4-4	1-2-3	2	13	2	1	0	1	20
vs. FSU (ACC)	1-2	0-0	0-0	2-2-4	1	2	1	3	1	0	17
vs. BC (ACC)	2-3	0-0	0-0	3-1-4	1	4	2	2	0	1	13
vs. NC State (ACC)	0-3	0-1	2-2	1-0-1	2	2	0	0	0	0	13
vs. EKU (NCAA)	1-2	0-0	0-0	1-2-3	0	2	4	1	0	2	14
vs. Mich St (NCAA)	1-1	0-0	0-0	2-1-3	4	2	0	1	0	2	17
vs. USC (NCAA)*	3-9	0-1	4-5	4- 5-9	2	10	0	1	0	0	26
vs. G'town (NCAA)*	0-0	0-0	2-2	0-3-3	0	2	2	1	0	0	18
1											

double figures since he had 12 in the win at No. 1-ranked Duke on March 4, 2006 • Had three assists and no turnovers vs. Florida Atlantic and four assists without a turnover at Saint Louis • Hit his first three-point field goal of the year at Saint Louis.

January: Scored seven points and had three rebounds, two assists and no turnovers against Florida

State • Scored four points, had six rebounds (four on the offensive glass) and was defensive player of the game vs. Virginia • Helped UNC grab a season-high 21 offensive boards and score 21 second-chance points • Had a key offensive rebound and put-back basket to give UNC a 57-52 lead midway through the second half • Did not play at Arizona due to a



stomach illness • Scored five points and had five rebounds and two assists in win over Miami.

February: Carolina's defensive player of the game at NC State when the Tar Heels forced 22 turnovers that led to 30 points • Scored four points with two assists, two steals and no turnovers in 20 minutes • Played significant role on both ends of the court in win at Duke • Tar Heels were plus 11 in scoring with him on the floor, including plus 10 in the second half • Had five points, three assists, no turnovers and two offensive rebounds and played solid defense at the two-guard and small forward positions • Played 13 minutes in the second half • Grabbed three more offensive rebounds and had five points, three assists, a block and steal in 104-67 win over Wake Forest • Made both ends of a 1and-1 with 22.1 seconds to play to give Carolina a 75-72 lead in its win at Boston College • Were his only two points of the game • Free throws were his 300th career points • First-half three-pointer in win

over NC State was his second three-pointer of the season and first since Saint Louis on Dec. 21.

March: Scored a season-high 13 points and added three rebounds, two assists and a steal in 86-72 win over Duke • Only second time in double figure points this year • Scored 11 second-half points, which is more than he scored in any previous game all year • Three-pointer with 11:24 to play may have been the key shot in the game • Only his third three of the year • Gave UNC a 56-50 lead moments after Duke had pulled within two at 50-48.

2007 ACC Tournament: Averaged 14.3 minutes per game in the three wins • Six of his nine rebounds were on the offensive glass • Had four rebounds against Florida State and Boston College • Had three offensive boards and two assists vs. BC.

NCAA Tournament: Matched his career assist high with four and was Carolina's defensive player of the game against Eastern Kentucky
• Had two steals in each game •





_{Player Profiles} Marcus Ginvard







Played 17 minutes of solid defense against Michigan State • Helped limit Spartan star Drew Neitzel to 4 of 13 shooting in the second half • Made his first start of the year (first since Jan. 19, 2006) and helped UNC come from 16 points down to beat USC • Had 10 points and a career-high nine rebounds (four offensive) • Scored nine second-half points • Scored seven points on three offensive rebounds in a span of 3:28 midway through the second half that helped bring UNC from 10 points down (49-59) to within one point at 58-59 • First time in double figures since he had 13 vs. Duke on March 4 • Made second start of the season vs. Georgetown · Had three rebounds and two assists • Only two points came from the free throw line.

FRESHMAN SEASON (2005-06)

Season Notes: Scored in double figures six times, including each of the last three regular-season ACC games • Shot 22 for 44 (.500) from the floor in the last nine games • Started the first 14 games at the two-guard slot • Had a season-high 14 points against Illinois and UNC Asheville • Had a season-high four steals against Gardner-Webb, Illinois and Davidson • Averaged 9.8 points in a fivegame stretch in February that included wins over Wake Forest, NC State, Maryland, Virginia and Duke • Had surgery in September to repair a torn ligament in his left wrist, then battled a series of illnesses in January.

Game Highlights

December: Scored eight points, all in the second half in the win at No. 10 Kentucky, and sank a pair of free throws with 19 seconds left • Had 14 points, five rebounds, three assists and three steals vs. UNC Asheville and went 6 for 6 from the line.

January: Made two three-pointers at Virginia, the first time he hit multiple three-pointers in a game • Came off the bench for the first time and hit a key three-pointer in the second-half comeback win at Florida State • Had five points, four rebounds and two assists in 18 minutes • Three-pointer

from the corner gave the Tar Heels a 64-59 lead.

February: Had six points, two offensive rebounds and a key steal on Feb. 7 vs. Duke • Had six points and five rebounds (his ACC high) in win at Wake Forest • Had a key steal and lay-up in the decisive 8-0 run • Scored nine points in the win at NC State • Was 4 for 7 from the field and hit a three-pointer that cut into State's 18-14 lead (the Pack's largest lead of the night) • Scored three times in a span of 1:30 midway through the second half to increase UNC's lead to 18 • Scored in double figures for the first time in ACC play in the Feb. 26 win over Maryland • Had 12 points, two offensive rebounds, two assists and two steals.

March: Had 10 points, five rebounds and two assists in win over Virginia • Marked the first time as a Tar Heel he scored in double figures in consecutive games • Carolina's defensive player of the game after limiting J.J. Redick to one field goal in his last 16 attempts from the floor in UNC's 83-76 win at No. 1 Duke • Matched his ACC scoring high with 12 points • Added four rebounds, two assists and a steal in 23 minutes, his most extensive playing time in 19 games (since Southern California) • Matched his season-high with three assists in NCAA first round win over Murray State • Clinched that 69-65 NCAA Tournament win by making both ends of a 1-and-1 with 16.5 seconds to play.

PREP/PERSONAL

Virginia Independent Schools Player of the Year, Gatorade Player of the Year and Mr. Basketball in Virginia • Attended Bishop O'Connell High School in Arlington, Va., and was coached by Joseph Wootten • First-team all-metro by the Washington Post and first-team All-Northern Virginia • Four-year starter, team went 116-19 • Career statistics include 1,615 points (14.2 per game), 520 rebounds (4.6 per game), 298 steals and 289 assists • Finished 31-3 as a senior winning the Virginia Independent Schools Division I state championship and the Catholic Invitational • As a senior he averaged 20.4 points, 4.9 rebounds, 3.0 steals and 2.7 assists • Shot 56 percent from the floor (34 percent from three-point range) • Scored a season-high 31 points on two occasions • MVP of Alhambra Invitational • Virginia Independent Schools Division I state champions in 2002, 2003 and 2005 • As a junior he averaged 13.2 points, 5.5 rebounds, 2.5 steals and 2.6 assists • Named MVP of the 2004 Glaxo-SmithKline Holiday Invitational in Raleigh • Had 27 points and nine rebounds in leading Bishop O'Connell to win in finals . National Honor Society member and National Merit Scholar • Born Marcus Darrel Ginvard on May 8. 1987 • Son of Ronald Sr. and Annise Ginyard.

GINYARD'S CAREER HIGHS

Points: 14 vs. Illinois (11/29/05) & UNC Asheville (12/28/05)

Three-Pointers: 2 at Virginia (1/19/06)

Free Throws: 6 vs. UNC Asheville (12/28/05)


Rebounds: 9 vs. USC (3/23/07)
Assists: 4 on three occasions, most recently vs. Eastern Kentucky

Turnovers: 4 vs. Arizona (1/28/06) and Tennessee (11/24/06)

Blocks: 1 five times

Steals: 4 on three occasions, most re-

cently vs. Davidson (1/3/06)













PERSONALITY PROFILE

Hobbies: Reading about classic cars, muscle cars and exotic cars and organizing my room Favorite foods: French toast from Bob & Edith's Diner (in Va.) and cheesesteak &

pizza from Italian Pizzeria III

The best-tasting food I make is: Chicken,

rice and veggies

Favorite TV shows: The Fabulous Life. Build it Bigger, Planet Earth, The Hills and

Entourage Nobody can believe I watch: The Hills

Favorite website: www.craigslist.org

Favorite movie: Scarface

Favorite musical performer: Citizen Cope Number of songs on my iPod: 3,787 Nobody can believe I listen to: Brad Paisley, Celine Dion, Bob Dylan and Kenny Ches

If I could spend three hours doing any-

thing, it would be: Organizing my room

My best friend on another college team: Dave Neal (Maryland)

If I could play another sport at Carolina, it

would be: Football or baseb

I chose my jersey number because: Numper 10 was retired

The best players I've ever guarded: Rudy

Gay and Kyle Lowry

My greatest sports moment: Winning the
ACC Championship

Favorite shot I've hit in a game: A three-

pointer late in the game against Illinois
I pretended to be (this player) as a kid:

Michael Jordan, Ray Allen, Scottie Pippen and Shawn Kemp (dunking on little goals) I got started playing basketball: My brother played basketball, so I wanted to do what he

did. About 4 to 5 years old, my brother and mother taught me how to play. Favorite NBA player: Gilbert Arenas Favorite NBA team: Washington Wizards Favorite former Carolina basketball player:

Favorite non-basketball athlete to watch:

Joseph Forte

Chuck Liddell and Tito Ortiz This summer I worked on this part of my

game: My shot To get ready for games, I like to: Relax,

laugh and listen to music
I did this for fun this summer: Went to

Omaha, Neb. for the College World Series

My favorite classes: My COMM classes. They are about communication and I love to

talk

Talents I have outside of basketball: Driving and texting

Non-basketball skill (or activity) I wish I

could do better: Play tennis

Person in history I'd most like to meet: Ralph Waldo Emerson

People I admire the most and why: All those in the world who stand up for what they believe in and are always true to themselves and never let go of what they believe in.

The best advice I ever received (and who told me that): "Be true to you" - My godmother and mother

My most prized possession is: My car, 1995 Chevy Caprice

Post-school ambitions: Owning a business My SportsCenter dream highlight would be: Our team winning the national champi-

onship Most notable thing someone in my family other than me has accomplished: My brother Ron graduated from Georgetown and

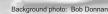
is a coach at The Citadel

The best thing about going to school at Carolina is: The people, weather and the at-

mosphere around all sports
The best part about being a Tar Heel bas-ketball player is: WINNING
The best thing about Coach Williams is:

His passion for and knowledge of the game
The funniest thing Coach Williams says all the time is: "It's a wonderful day in the neighborhood"

Brian Fleming





CHAMPS 19



Player Profiles **os Danny Green**









Guard/Forward | 6-6 | 210 | Junior North Babylon, N.Y. | St. Mary's HS













THE GREEN FILE

Full Name:

Daniel Richard Green Born:

June 22, 1987, in New York, N.Y. Parents:

Danny Green Sr. & Rene' Darrell Prep Coach: Timothy Cluess

Major: Communication Studies

NOTING GREEN

Has a chance to work himself into the starting lineup at small forward for the first time as a Tar Heel • Has split time with Reyshawn Terry for the past two seasons Excellent rebounder, shot blocker and shooter • Needs to improve his ball-handling, field goal percentage and defensive intensity to become an outstanding player • Has made 81 of 99 free throws in two years • Career highs include 17 points (Gardner-Webb) and 11 rebounds (UNC Asheville).

SOPHOMORE SEASON (2006-07)


Season Notes: Leading scorer off the bench at 5.2 points per game • Shot 84.8 percent (39 of 46) from the free throw line • Sec-

ond on the team with 25 blocked shots • Made 18 consecutive free throws from 1/24/07 to 2/17/07 • Scored in double figures four times as a sophomore and 13 times in two years • Had a seasonhigh 14 points vs. Saint Louis, 12 at Wake Forest and vs. Miami and 10 at Clemson • Was 4 for his last 32 from three-point range.

Game Highlights

December: Made 4 of 8 shots from the floor and had a careerhigh three steals against FAU • Had a career-high seven assists and added two blocked shots and eight rebounds against Dayton • That was the first game in his career he led the Tar Heels in assists (also led UNC that game in rebounds) • Was one of the stars of the game in the win at Saint Louis as he scored 14 points and grabbed six rebounds • Was his first doubledigit scoring effort since he had 15 against Murray State in the first round of the 2006 NCAA Tournament • Made a career-high four three-pointers against the Billikens (made five three-pointers in





										BOSE	J.D. Ly	on Jr.							
						GREEN	'S CARI	EER STATI	STICS										
YEAR	GP-GS	MIN	AVG	FGM-A	PCT	3FGM-A	PCT	FTM-A	PCT	OFF	DEF	REB	AVG	Α	то	В	S	PTS	AVG
2005-06	31-0	475	15.3	81-187	43.3	27-76	35.5	42-53	79.2	36	80	116	3.7	33	41	32	21	231	7.5
2006-07	37-0	5-5	13.6	65-158	41.1	24-81	29.6	39-46	84.8	31	72	103	2.8	42	31	25	24	193	5.2
TOTALS	68-0	980	14.4	146-345	42.3	51-157	32.5	81-99	81.8	67	152	219	3.2	75	72	57	45	424	6.2
						GREEN'S	CAREE	R ACC STA	ATISTIC	s									
YEAR	GP-GS	MIN	AVG	FGM-A	PCT	3FGM-A	PCT	FTM-A	PCT	OFF	DEF	REB	AVG	Α	то	В	S	PTS	AVG
2005-06	16-0	233	14.6	36-89	40.4	15-38	39.5	16-18	88.9	21	43	64	4.0	15	18	17	10	103	6.4
2006-07	16-0	211	13.2	30-73	41.1	12-37	32.4	22-26	84.6	15	27	42	2.6	14	19	12	11	94	5.9
TOTALS	32-0	444	13.9	66-162	40.7	27-75	36.0	38-44	86.4	36	70	106	3.3	29	37	29	21	197	6.2









Player Profiles



DANNY GREEN, GAME-BY-GAME

T T T T T T T T T T T T T T T T T T T													
				2005-06	6								
Game	FG	3FG	FT	REB	PF	PTS	Α	то	BL	K STL	MP		
Gardner-Webb	4-6	3-5	6 -6	1-0-1	1	17	1	0	0	1	13		
Cleveland State	3-8	0-1	1-2	4 -5-9	3	7	3	2	2	1	17		
UCSB	3-8	0-3	2-2	3-3-6	1	8	1	1	0	2	20		
Illinois	2-5	0-2	1-2	1-2-3	1	5	2	2	3	1	20		
at Kentucky	1-5	1-3	2-2	1-0-1	1	5	0	2	0	0	12		
Saint Louis	2-8	0-2	0-1	0-0-0	1	4	0	0	0	1	16		
Santa Clara	4-6	0-1	4-7	1-1-2	1	12	3	2	2	1	21		
at USC	3-6	2-4	0-0	0-4-4	2	8	1	2	0	0	16		
UNC Asheville	5 -10	0-2	5-5	3- 8-11	1	15	4	2	2	0	19		
Davidson	4-11	0-3	0-2	1-7-8	2	8	0	1	1	2	19		
NC State	1-4	0-1	0-0	2-5-7	1	2	2	0	1	2	17		
at Virginia Tech	3-8	1-2	0-0	1-1-2	2	7	0	0	0	0	15		
Miami	0-2	0-2	2-2	0-1-1	2	2	0	3	2	0	10		
at Virginia	3-7	2-5	0-0	2-2-4	2	8	0	1	2	1	16		
at Florida State	4-7	3-3	0-0	0-2-2	2	11	2	0	0	1	14		
Boston College	5 -9	3 -5	3-4	1-1-2	2	16	2	2	0	2	20		
Arizona	5 -6	3-4	0-0	0-1-1	0	13	1	2	2	0	19		
at Maryland	3-8	2-3	2-2	1-3-4	2	10	1	0	3	1	16		
Clemson	1-3	0-1	0-0	2-1-3	2	2	1	3	1	0	9		
Duke	2-8	0-2	2-2	4 -5-9	1	6	0	1	0	2	16		
at Miami	1-4	1-2	0-0	0-2-2	0	3	1	2	0	0	12		
Georgia Tech	2-5	0-1	2-2	2-2-4	2	6	0	11	0	0	12		
at Wake Forest	4-5	2-3	0-0	0-3-3	0	10	0	1	2	0	14		
at NC State	2-4	0-2	2-2	4 -4-8	2	6	1	0	0	0	14		
Maryland	0-5	0-1	1-2	1-3-4	4	1	2	2	3	0	16		
Virginia	3-6	1-4	0-0	0-3-3	2	7	2	1	3	0	16		
at Duke	2-4	0-1	2-2	1-5-6	1	6	1	1	0	1	16		
Virginia (ACC)	1-4	0-2	2-2	0-3-3	3	4	0	4	0	0	13		
BC (ACC)	1-4	0-0	0-0	0-0-0	2	2	0	0	1	0	8		
Murray St. (NCAA)	5 -8	2-4	3-4	0-1-1	3	15	1	3	0	1	14		
GMason (NCAA)	2-3	1-2	0-0	0-2-2	1	5	1	0	2	1	15		

				2006-0	7						
Game	FG	3FG	FT	REB	PF	PTS	Α	TO	BL	K STL	MP
vs. Sacred Heart	3-4	0-1	0-0	2-5-7	1	6	2	0	0	0	17
vs. Winthrop	1-4	1-2	0-0	0-1-1	0	3	0	0	0	1	9
Gardner-Webb				DNP, a	nkle in	jury					
vs. Gonzaga	1-4	1-4	2-2	1-1-2	1	5	1	0	1	0	11
vs. Tennessee	1-1	1-1	2-2	0-4-4	2	5	1	1	0	0	10
Ohio State	1-1	0-0	1-2	0-2-2	1	3	2	0	1	1	11
Kentucky	0-3	0-2	0-0	0-2-2	2	0	0	0	0	0	9
High Point	3-5	1-3	0-0	2-1-3	2	7	3	1	0	1	16
UNC Asheville	1-4	1-2	2-2	1-1-2	2	5	1	1	2	1	17
Florida Atlantic	4-8	0-3	0-0	1-1-2	3	8	1	1	1	3	23
at Saint Louis	5 -8	4-5	0-0	2-4-6	1	14	1	1	1	0	20
Rutgers	2-4	1-2	0-0	1-2-3	1	5	3	0	1	1	18
Dayton	1-5	1-3	2-2	1-7-8	1	5	7	1	2	0	20
Penn	1-3	0-1	2-2	1-0-1	3	4	1	1	1	0	14
Florida State	3-8	2-4	0-0	3-4-7	0	8	2	2	0	0	17
Virginia	2-6	1-3	2-2	0-2-2	1	7	1	1	1	2	17
at Virginia Tech	1-5	1-4	0-0	1-3-4	3	3	0	2	1	1	14
at Clemson	3-5	1-2	3-4	1-2-3	2	10	0	1	1	0	13
Georgia Tech	2-5	1-2	0-0	1-3-4	1	5	2	1	1	1	15
at Wake Forest	3-6	3-5	3-4	1-2-3	1	12	0	1	1	0	20
at Arizona	2-5	0-3	1-1	0-3-3	4	5	0	0	0	1	17
Miami	3-6	1-2	5-5	0-1-1	1	12	3	0	1	2	13
at NC State	0-1	0-1	0-0	0-1-1	2	0	1	1	0	0	10
at Duke	2-4	0-1	0-0	1-1-2	1	4	0	0	1	0	11
Wake Forest	0-3	0-3	4-4	0-1-1	0	4	0	3	1	1	10
Virginia Tech	2-4	0-2	2-2	1-3-4	0	6	1	1	0	1	17
at Boston College	1-4	0-2	3-4	1-0-1	1	5	0	0	0	0	8
NC State	3-6	2-3	0-0	4 -4-8	1	8	2	2	3	1	17
at Maryland	2-4	0-1	0-0	1-0-1	2	4	0	2	1	0	8
at Georgia Tech	2-4	0-2	0-1	0-0-0	2	4	1	2	0	1	12
Duke	1-2	0-0	0-0	0-0-0	2	2	1	0	0	1	10
vs. FSU (ACC)	1-3	1-2	0-0	0-3-3	0	3	0	0	1	0	7
vs. BC (ACC)	2-4	0-2	0-0	0-1-1	1	4	1	0	0	0	17
vs. NC State (ACC)		0-0	0-0	0-0-0	3	4	1	0	0	1	13
vs. EKU (NCAA)	1-2	0-1	0-1	0-0-0	0	2	0	2	0	0	9
vs. Mich St (NCAA)	0-1	0-1	0-0	1-2-3	0	0	0	1	0	0	8
vs. USC (NCAA)	3-7	0-2	2-2	3-5-8	2	8	4	1	1	1	18
vs. G'town (NCAA)	0-6	0-4	3-4	1-0-1	2	3	0	0	1	2	9

the first 10 games) • Scored eight points in a season-high 23 minutes against Florida Atlantic.

January: Scored all seven of his points as part of a 22-6 second half run by the Tar Heels that sent UNC from down 5 to ahead by 11 in the win over Virginia • Hit a runner in the lane, two free throws and then capped the run with a threepointer that gave Carolina a 63-52

lead • One of four Tar Heels in double figures with 10 points at Clemson • Scored six of his 10 points in the first half as UNC built a 13-point lead • Carolina's defensive player of the game (first time as a Tar Heel) and one of five to score in double figures in win at Wake Forest • Had 12 points and was 3 of 5 shooting threes • Scored in double figures for the fourth

GREEN'S CAREER HIGHS

Points: 17 vs. Gardner-Webb (11/19/05)

Three-Pointers: 4 at Saint Louis

(12/22/06)

Free Throws: 6 vs. Gardner-Webb (11/19/05)

Offensive Rebounds: 4 on four occasions, most recently vs. NC State (2/21/07)

Rebounds: 11 vs. UNC Asheville (12/28/05)

Assists: 7 vs. Dayton (12/31/06)

Turnovers: 4 vs. Virginia (3/10/06) Blocks: 3 on five occasions, most recently vs. NC State (2/21/07)

Steals: 3 vs. Florida Atlantic

(12/19/06)

time this year and third time in the last five games with 12 points against Miami • Had three assists, a block and two steals and did not turn the ball over • Went 5 for 5 from the free throw line (season highs).

February: Led all players on both teams with eight rebounds and added eight points, a seasonhigh three blocks and two steals in the win over NC State • Made two three-pointers, his first game with multiple threes since he hit three at Wake Forest on Jan. 24 • Broke a 1 for 14 stretch with a first-half three • Tied his season high with eight rebounds.

NCAA Tournament: Played 18 minutes (most since 20 at Wake Forest on Jan. 24) and had eight points, eight rebounds and four assists in the comeback win over Southern California • Most assists

since he had seven vs. Dayton on Dec. 31 • First time he scored three baskets in a game since NC State on Feb. 21 • First made free throws since Boston College on Feb. 17 • Eight rebounds matched his season high (Dayton and NC State on Feb. 21) • Gave Carolina its first lead of the game (which it would not relinquish) as he tipped in a missed lay-up by Wayne Ellington for a 60-59 lead with 7:03 to play • Had a steal, offensive rebound, basket and assist in a two-possession span that gave Carolina a three-point lead • Was 0 for 6 from the floor (0 for 4 3FG) against Georgetown.

FRESHMAN SEASON (2005-06)

Season Notes: Leading scorer off the Tar Heel bench (and fourth overall) with 7.5 points per game • Shot 35.5 percent from three-point range and 79.2 percent from the free throw line, the second-best free throw percentage on the team · Scored in double figures nine times • Led UNC with 32 blocked shots • Had multiple blocked shots in 12 games with a high of three on four occasions (twice vs. Maryland) • The first Tar Heel freshman and first non-starter to lead the team in blocks since Rasheed Wallace had 63 in 1993-94 • Also became the first perimeter player ever to lead Carolina in blocks • Made 20 of his last 45 (44 percent) from three-point range • Hit at least one





21



Player Profiles Danny Green







three in 14 different games • Had one double-double • Averaged 3.7 rebounds per game, but had at least six in eight different games.

Game Highlights

November: Scored 17 in the season-opener against Gardner-Webb, connecting on 3 of 5 from three-point range and 6 of 6 from the free throw line • Grabbed nine rebounds in win over Cleveland State • Blocked three shots against Illinois.

December: Posted his first double-double with 15 points and 11 rebounds against UNC Asheville.

January: Led all players on both teams with seven rebounds in win over NC State • Added two assists and two steals and did not have a turnover in 17 minutes • Scored seven points at Virginia Tech, including a buzzer-beating three-pointer at the end of the first half • Key in Carolina's 81-80 win at Florida State • Scored 11 points with two assists and no turnovers in 14 minutes • Went 4 for 7 from the floor, including 3 for 3 from three-point range, the best singlegame three-point performance by a Tar Heel • Scored the last five points of the first half after FSU had a 50-37 lead • Then hit backto-back three-pointers to give Carolina a 61-59 lead, its first of the second half • Had 16 points, two rebounds, two assists and two steals against Boston College • Made 5 of 9 from the floor, including 3 for 5 from three-point range • Scored in double figures in consecutive games for first time • Hit back-to-back threes in the first half that helped UNC build a 24-15 advantage • Had 13 points (eight in the second half) and blocked two shots in 86-69 win over Arizona.

February: Made 5 of 6 field goals, including 3 of 4 three-pointers • Scored in double figures for the fourth straight game with 10 points in the win at Maryland • Tied for rebounding honors on both teams with nine boards against Duke • Had four offensive rebounds, which matched his season high • Scored six points and had four rebounds in 12 minutes against Georgia Tech • Started the Tar Heel comeback with back-to-back hoops after Tech built its

largest lead of the night (20 points)
• Led all scorers on both teams off
the bench with 10 points on 4 of 5
shooting from the floor in win at
Wake Forest • Scored six points
and had eight rebounds in win at
NC State • Scored all six points
and had seven rebounds in the second half • Had four offensive rebounds, all leading to secondchance points for the Tar Heels.

March: Had seven points, three boards, three blocked shots and two assists in 99-54 win over Virginia • Was the second straight game in which he blocked three shots • Made the defensive play of the game in 83-76 win at No. 1 Duke as he got his hand on the ball as Sean Dockery drove to the basket with 46 seconds to play and Carolina leading by three • Forced a miss by Dockery that Carolina rebounded • Had six points and six rebounds • Scored 15 points (one of two Tar Heels in double figures) in 69-65 win over Murray State in NCAA Tournament first round win Scored nine second-half points, including a three-pointer with 7:48 to play that broke a 52-all tie.

PREP/PERSONAL

Named Nassau County Player of the Year by Newsday • Attended St. Mary's High School in Manhassett, N.Y., and was coached by Tim Cluess • Played in the Mc-Donald's All-America Roundball Classic • Beach Ball Classic MVP • Averaged 20 points, 10 rebounds, four assists and four blocks as a senior • Scored 1,535 career points in three seasons at St. Mary's • St. Mary's went 74-5 and won three league titles in Long Island • Went 25-1 as a senior, lost by two points in the Class AA state CHSAA final • Scored 16 points in championship game • St. Mary's went 23-2 as a junior and he averaged 16 points, nine rebounds, five blocks and four assists • All-Long Island selection in each of his last two seasons • Played at North Babylon High School as a freshman • Was co-MVP of the 2004 ABCD Camp in Hackensack, N.J. • Played quarterback on the freshman football team · Born Daniel Richard Green on June 22, 1987 • Son of Danny Green Sr. and Rene' Darrell.

GREEN PERSONALITY PROFILE

Hobbies: Fishing, card playing and darts
Favorite video games: Super Nintendo
Favorite food: Beef patty with cheese on

The best-tasting food I make is: Peanut butter and jelly

ter and jelly

Favorite TV shows: Friends, Scrubs and King
of Queens

Nobody can believe I watch: Discovery

Channel
Favorite website: www.datpiff.com

Favorite movie: Teenage Mutant Ninja Turtles Favorite musical performers: Michael Jackson and Beyonce

Number of songs on my iPod: 1,100
Nobody can believe I listen to: N'SYNC
If I could spend three hours doing anything,
it would be: Doing homework in the library
My best friend on another college team: My
brother, Rashad Green (Manhattan College)
If I could play another sport at Carolina, it
would be: Fencing

I chose my jersey number because: I've had it throughout my whole life My greatest sports moment: ACC champi-

My greatest sports moment: ACC championship last year
I got started playing basketball: Because I

loved the game and my father got me into it.

Favorite non-basketball athlete to watch:

Flavor Flav

This summer I worked on this part of my game: Every part of my game

I did this for fun this summer: Went to the beach, surfing

My favorite class: Math, because I am good at it

Talent(s) I have outside of basketball:

Talent(s) I have outside of basketball: Dance, play other sports and I am ambidex-

Non-basketball skill I wish I could do better

Sing
Person I admire the most: My father

Person I admire the most: My father
The best thing about going to school at
Carolina is: The people





















Player Profiles Tyler Hansbrough









YLER HANSBROUG

Forward | 6-9 | 250 | Junior Poplar Bluff, Mo. | Poplar Bluff HS











THE HANSBROUGH FILE

Full Name:

Andrew Tyler Hansbrough Born:

Nov. 3, 1985, in Columbia, Mo. Parents:

Gene Hansbrough & Tami Hansbrough

Prep Coach: John David Patillo

Major: Communication Studies

NOTING HANSBROUGH


One of the top National Player of the Year candidates for 2007-08 and one of the most decorated young players in ACC and Carolina basketball history • Blue Ribbon magazine's preseason 2007-08 National Player of the Year • First Tar Heel to repeat first-team All-America honors since Antawn Jamison in 1997 and 1998 • On pace to become Carolina's all-time leading scorer and one of its top rebounders ever • Has 1,286 career points, the 59th Tar Heel to score 1,000 (an NCAA record) • Phil Ford holds the record with 2,290 points and had 1,048 in his first two seasons • Reached 1,000 in his 54th game, the sixth-fastest of any

Tar Heel and the fastest among those who played as a true freshman • Fifth in ACC history for most points through one's sophomore season • Georgia Tech's Kenny Anderson (1,497), Duke's Jason Williams (1,323), UNC's Joseph Forte (1,290) and Maryland's Joe Smith (1,290) are the only players with more points through their sophomore seasons · Is tied for eighth place all-time

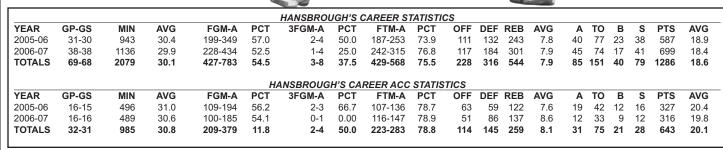
at Carolina in scoring average 18.6 per game • Joins Anderson, Smith and Jamison as the only players to earn first-team All-ACC honors as a freshman and sophomore • Is the 14th player in ACC history and only the third in the last 18 years to repeat as a unanimous first-team selection Hansbrough, Duke's J.J.

Redick (2005 and 2006) and Wake Forest's Tim Duncan (1996 and 1997) are the only repeat unanimous picks since 1989 • Hansbrough, Michael Jordan, Billy Cunningham and Lennie Rosenbluth are the only Tar Heels to accomplish that feat

• Has 30 career 20-point games • Has 16 career double-doubles (six as a freshman, 10 as a sophomore) and has scored in double figures 63 times in 69 games • Has attempted 10 or more free throws 23 times • Is 429 for 568 from the free throw line (75.5 percent) • Is ninth all-



ITS
5
e
at
,
MOTH
1
1 5 5
a Common of the












Player Profiles Tyler Hansbrough







time at Carolina in free throws made • Has made 427 field goals and 429 free throws • One of only two Tar Heels with 1,000 points to have more made free throws than field goals (Pete Brennan made 413 field goals and 506 free throws from 1955-58).



Last name is pronounced HANDS-bro (two syllables, not Hans-burr-oh) • A fan and locker-room favorite • One of the most popular Tar Heels ever • Fans love him for his all-out effort and competitive fire • Teammates respect him for his work ethic, humility,

heart and drive • The most focused player Roy Williams has ever coached.

SOPHOMORE SEASON (2006-07)

Season Notes: A consensus 2007 first-team All-America (NABC, USBWA, Sporting News), UNC's first consensus All-America since Joseph Forte in 2001 • The 14th Tar Heel to earn consensus honors and the fifth to do so as a sophomore (Michael Jordan, J.R. Reid, Jerry Stackhouse and Forte) • Also earned second-team All-America honors from the Associated Press, ESPN.com and Basketball Times • Voted UNC's

Most Valuable Player by teammates coaches • Unanimous first-team All-ACC selection for the second consecutive year • Third in voting for ACC Player of the Year honors, but the only ACC player to earn first-team All-America honors • One of six finalists for the Oscar Robertson Trophy as the USBWA's National Player of the Year, one of four finalists for the Naismith Award and one of five finalists for the Wooden Award.

Led UNC and was fourth in the ACC in scoring in 2006-07 at 18.4 points per game • Averaged 19.8 points in regular season ACC play • Averaged 21.3 points and 8.5 rebounds in the NCAA Tournament • His 33 points against Michigan State in the second

round equalled the single-game scoring high by any player in the 2007 NCAA Tournament (Oregon's Tajuan Porter had 33 vs. UNLV) • Averaged 19.7 points and 9.3 rebounds in UNC's seven losses • UNC's defensive player of the game six times • Scored in double figures in 33 games and scored 20 or more points 17 times • Led the team and was second in the ACC in rebounds (7.9 per game) • Grabbed double figures in rebounds 11 times (13 or more seven times) • Was sixth in the ACC in field goal percentage and ninth in free throw percentage • One of three players (with Florida State's Al Thornton and BC's Jared Dudley) to rank in the Top 10 in both field goal and free throw accuracy Was second on the team in steals with 41 • Attempted 10 or more free throws 14 times • Made 24 consecutive free throws from Jan. 31 to Feb. 10 • He made 242 free throws and attempted 315 free throws, the second-highest singleseason marks in Carolina history.

2005-06 HONORS

First-Team All-America (The Sporting News & Rupp)

Third-Team All-America (Associated Press, NABC, Basketball Times)

First-Team All-ACC (unanimous)

ACC Rookie of the Year (unanimous)

ACC All-Freshman Team

National Freshman of the Year (USBWA, ESPN.com, The Sporting News, Basketball Times)

National Player of the Year Finalist Wooden Award, Rupp Award

2006-07 HONORS

Consensus First-Team All-America (Wooden, USBWA, NABC, The Sporting News)

Second-Team All-America (Associated Press, Basketball Times, Sl.com)

First-Team All-ACC (unanimous)

National Player of the Year Finalist

Wooden Award, Naismith Trophy, USBWA

Game Highlights

November: Had 29 points in the opener against Sacred Heart • Named to All-NIT Tournament Team • Averaged 21.3 points in the four NIT games • Had an outstanding, 21-point, 14-rebound performance in win over Ohio State, then the No. 1 ranked team in the coaches' poll.

December: Returned home to Missouri and had 15 points and 13 rebounds in win over Saint Louis • Was UNC's defensive player of the game against Dayton, when the Tar Heels held the Flyers to 21 percent





Player Profiles Tvier Hansbrough







shooting in the first half.

January: Had 25 points and 13 rebounds in an 84-58 win over Florida State • Scored a game-high 18 points and had seven rebounds in win over Virginia • Led UNC with both 19 points and a careerhigh 15 rebounds in the loss at Virginia Tech • Grabbed eight offensive boards, a season-high and one shy of his career best • Dominated the paint with 24 points and six rebounds in win over Georgia Tech • Made 14 of 15 from the free throw line • Had 13 points and a game-high nine rebounds at Wake Forest • Posted his sixth double-double of the year with 22 points and 13 boards against Miami.

February: Led all scorers with 24 points and topped UNC with eight rebounds at NC State • Scored 15 points in the second half • Steal and dunk pulled the Tar Heels within two points with 3:44 to play • Reached 1,000 career points on a dunk late in the first half • Had 16 points in win at Duke • Hit four free throws in the last 31 seconds to help clinch the win, UNC's second straight at Cameron • Led Carolina with 22 points and eight boards and was UNC's defensive player of the game in home loss to Virginia Tech • Made 14 of 18 from the free throw line • Led Carolina with 17 points and eight rebounds in win at Boston College

UNC built a six-point lead at the break • Earned UNC's defensive player of the game honors for the second straight game • Had 20 points and seven rebounds in win over NC State • Led Carolina in the loss at Maryland with 22 points on 10 of 15 shooting from the floor.

March: Led all players with 26 points and a career-high 17 rebounds in 86-72 win over Duke • Matched his career-best with nine offensive rebounds • Made 10 of 18 from the field • Scored 18 points in the second half • Three-point play with 12:08 to play ignited a 14-2 Tar Heel run • Left the game after being injured on a flagrant foul with 14.5 seconds to play that resulted in a non-displaced nasal fracture • Also suffered an injury to his mouth in an earlier collision that resulted in a root canal after

2007 ACC Tournament: Played with protective mask and averaged 10.0 points and 6.7 rebounds • Shot 39.1 percent from the floor (9 of 23) • Had 13 rebounds and was UNC's defensive player of the game in semifinal win vs. Boston College • Set an ACC Tournament championship game record for best free throw percentage when he made 11 for 11 from the line against NC State.

NCAA 1st/2nd Rounds: Scored a season-high 33 points in second round vs. Michigan State • Most



TYLER HANSBROUGH, GAME-BY-GAME													
				2005-06	;								
Game	FG	3FG	FT	REB	PF	PTS	Α	TO	BLK	STL	MP		
Gardner-Webb*	9-12	0-0	3-4	1-3-4	2	21	1	2	0	0	28		
Cleveland State*	4-5	0-0	10-15	2-6-8	1	18	0	2	1	3	18		
UCSB*	5-10	0-0	5-8	9-2-11	2	15	3	3	1	1	15		
Illinois*	4-8	0-0	9-11	1-5-6	4	17	2	3	0	2	31		
at Kentucky*	1-5	0-0	4-7	2-8-10	3	6	2	1	1	0	33		
Saint Louis*	9-12	0-0	3-5	3-3-6	1	21	0	1	0	0	33		
Santa Clara*	5-5	0-0	4-8	4-2-6	1	14	1	0	2	0	29		
at USC*	6-7	0-0	4-6	0-8-8	4	16	0	3	0	0	32		
UNC Asheville*	5-10	0-0	4-5	1-5-6	1	14	1	5	2	8	24		
Davidson*	7-13	0-0	9-11	5-3-8	4	23	2	4	1	0	24		
NC State*	3-6	0-0	14 -14	1-3-4	3	20	2	2	0	2	25		
at Virginia Tech*	6-8	0-0	8-9	5-4-9	3	20	2	4	0	1	34		
Miami*	6-10	0-0	13-14	3-4-7	4	25	0	0	2	0	32		
at Virginia*	7-14	0-0	4-8	6-4-10	2	18	1	4	0	0	34		
at Florida State*	6-11	0-0	3-4	5-2-7	4	15	1	3	1	0	29		
Boston College*	9-13	1-1	7-9	3-5-8	5	26	2	2	0	1	27		
Arizona*	9-16	0-0	3-4	4-7-11	2	21	1	1	1	1	30		
at Maryland*	7-11	0-0	1-1	5-3-8	4	15	3	8	1	2	30		
Clemson*	3-7	0-0	8-9	5-2-7	3	14	1	4	1	1	31		
Duke*	4-11	0-0	6-9	6-3-9	2	14	0	4	1	3	33		
at Miami*	11-17	0-1	3-5	5-2-7	2	25	0	3	2	0	35		
Georgia Tech*	13 -17	0-0	14-19	6-4-10	4	40	1	1	0	1	32		
at Wake Forest*	6-11	0-0	5-7	2-4-6	3	17	1	0	0	1	32		
at NC State*	6-13	0-0	5-7	4-1-5	3	17	2	1	0	0	31		
Maryland*	8- 18	0-0	5-8	1-6-7	3	21	1	2	0	2	27		
Virginia	5-10	0-0	3-4	3-5-8	1	13	2	2	2	1	27		
at Duke*	9-17	1-1	8-9	3-7-10	4	27	0	2	2	1	37		
Virginia (ACC)*	5-10	0-0	7-12	0-8-8	2	17	1	2	2	2	35		
BC (ACC)*	8-15	0-0	7-11	8-3-11	4	23	3	1	0	2	35		
Murray St. (NCAA)*		0-0	8-10	4-5-9	3	24	2	4	0	3	31		
CMassa (NICAA)*		0.1	0.0	4 E O	4	10	2	2	0	^	22		

				2006-07							
Game	FG	3FG	FT	REB	PF	PTS	Α	TO	BLK	STL	MP
vs. Sacred Heart*	11-14	0-0	7-12	4-5-9	3	29	2	1	0	2	27
vs. Winthrop*	9-13	0-0	2-3	5-5-10	1	20	2	3	0	3	33
Gardner-Webb*	4-10	0-1	10-11	3-4-7	1	18	1	1	0	0	25
vs. Gonzaga*	2-5	0-0	5-9	4-5-9	3	9	0	3	0	1	32
vs. Tennessee*	8- 18	0-0	11-15	4-5-9	3	27	4	2	0	1	29
Ohio State*	8-16	0-0	5-7	5 -9 -14	0	21	2	0	2	1	31
Kentucky*	2-10	0-0	3-6	1-2-3	3	7	1	1	0	2	30
High Point*	9-11	1-1	5-5	2-3-5	1	24	2	3	1	1	27
UNC Asheville*	5-12	0-0	5-6	4-3-7	3	15	2	3	0	2	27
Florida Atlantic*	6-7	0-0	8-9	1-2-3	0	20	0	1	0	1	19
at Saint Louis*	6-13	0-0	3-6	4 -9 -13	3	15	1	1	1	2	35
Rutgers*	5-13	0-0	3-3	3-4-7	2	13	1	1	0	1	29
Dayton*	7-11	0-1	3-5	3-0-3	1	17	0	2	0	0	26
Penn*	6-13	0-0	7-10	3-2-5	1	19	3	0	1	4	28
Florida State*	8-12	0-0	9-10	4 -9 -13	3	25	1	1	1	0	28
Virginia*	6-13	0-0	6-11	1-6-7	1	18	1	3	0	0	33
at Virginia Tech*	5-13	0-1	9-10	8-7-15	2	19	1	4	1	0	34
at Clemson*	5-10	0-0	6-8	3-4-7	2	16	1	2	1	1	31
Georgia Tech*	5-11	0-0	14 -15	4-2-6	3	24	1	3	0	1	31
at Wake Forest*	5-7	0-0	3-5	1-8-9	1	13	1	2	1	0	27
at Arizona*	5-12	0-0	4-5	1-5-6	4	14	0	4	0	1	26
Miami*	7-13	0-0	8-12	6-7-13	2	22	1	1	1	0	25
at NC State*	9-16	0-0	6-6	3-5-8	4	24	0	4	0	2	32
at Duke*	5-9	0-0	6-6	1-2-3	3	16	1	2	1	1	34
Wake Forest*	4-6	0-0	8-9	0-3-3	2	16	1	0	0	0	21
Virginia Tech*	4-10	0-0	14 -18		4	22	1	1	0	0	32
at Boston College*	6-12	0-0	5-6	2-5-7	3	17	1	2	2	1	36
NC State*	7-14	0-0	6-6	2-5-7	2	20	0	4	0	1	34
at Maryland*	10-15	0-0	2-4	2-2-4	4	22	0	2	0	2	28
at Georgia Tech*	4-6	0-0	8-12	2-8-10	3	16	1	1	1	2	33
Duke*	10- 18	0-0	6-9	9-8-17	2	26	0	1	0	1	30
vs. FSU (ACC)*	3-7	0-0	0-2	1-3-4	5	6	1	4	0	1	27
vs. BC (ACC)*	4-10	0-0	1-1	4 -9 -13	2	9	1	3	1	0	33
vs. NC State (ACC)	*2-6	0-0	11-11	0-3-3	4	15	1	3	0	4	29
vs. EKU (NCAA)*	9-11	0-0	3-5	4-6-10	0	21	3	2	1	0	35
vs. Mich St (NCAA)	* 10-17	0-0	13-17	2-7-9	2	33	1	1	1	1	38
vs. USC (NCAA)*	1-6	0-0	3-4	2-2-4	3	5	0	1	0	0	29
vs. G'town (NCAA)	* 6-15	0-0	14 -16	6-5-11	4	26	3	1	0	0	32

HANSBROUGH'S CAREER HIGHS

Points: 40 vs. Georgia Tech (2/15/06) Field Goals: 13 vs. Georgia Tech

Field Goal Attempts: 18 on three occasions, most recently 3/4/07 vs. Duke Three-Pointers: 1 three times (latest: 12/9/06 vs. High Point)

Free Throws Made: 14 on five occasions, most recently vs. Georgetown

Free Throw Attempts: 19 vs. Georgia

Tech (2/15/06)

Offensive Rebounds: 9 vs. UC Santa Barbara (11/25/05) & Duke (3/4/07) Rebounds: 17 vs. Duke (3/4/07) Assists: 4 vs. Tennessee (11/24/06) Turnovers: 8 at Maryland (2/2/06) Blocks: 2 on nine occasions (latest:

2/17/07 at Boston College) Steals: 8 vs. UNC Asheville (12/28/06) Minutes: 38 vs. Michigan State

(3/17/07)



CHAMPS








Player Profiles Tyler Hansbrough





Tournament since Al Wood scored 39 vs. Virginia in the 1981 Final Four • It was the first 30-point game by a Tar Heel in NCAA play since Shammond Williams had 32 vs. UNC Charlotte in 1998 • Made 10 of 17 from the floor and 13 of 17 from the line • Had 19 in the first half • Discarded the protective mask early in the first half of the MSU game • Had 21 points and 10 boards against Eastern Kentucky • Was 19 for 28 (.679) from the floor in the two games.

NCAA East Regional: Named to NCAA All-East Regional Team
• Had 26 points and 11 rebounds for his 10th double-double of the year in the season-ending loss to Georgetown • Was his third 20-point game in the 2007 NCAA Tournament • Made 14 of 16 from the free throw line against the Hoyas • The 14 free throws tied UNC's NCAA Tournament record (Tommy Kearns made 14 vs. Syracuse in 1957).

FRESHMAN SEASON (2005-06)

Season Notes: Only player in ACC history to earn first-team All-America honors as a freshman • First-team All-America by The

Sporting News and Rupp and third-team All-America by the Associated Press, NABC and Basketball Times • Only the third ACC freshman to earn AP All-America honors (any team), joining Kenny Anderson and Stephon Marbury of Georgia Tech • Was the USBWA, ESPN.com, The Sporting News and Basketball Times National Freshman of the Year • ACC Rookie of the Year (unanimous) • The first freshman to earn unanimous first-team All-ACC honors in league history • Joined Duke's J.J. Redick and Shelden Williams as unanimous All-ACC picks • Sixth player to earn first-team All-ACC honors as a freshman (Clemson's Skip Wise in 1975, Anderson in 1990, Maryland's Joe Smith in 1994, Marbury in 1996 and Antawn Jamison in 1996) • Had the fourth-highest scoring average by a freshman in ACC history (highest by a Tar Heel) at 18.9 per game • Was second in the ACC in scoring behind Redick • Only one freshman ever finished as high in ACC scoring (Georgia Tech's Mark Price led the league in 1982-83) • Carolina's seventh ACC Rookie of the Year (Sam Perkins in 1981, Michael Jordan in 1982, J.R.

Reid in 1987, Ed Cota in 1997, Joseph Forte in 2000 and Marvin Williams in 2005) • NABC and USBWA All-District selection • Led the ACC in offensive rebounds (3.58 per game), was second in scoring (18.9), fifth in field goal percentage (.570) and sixth in rebounding (7.8) • Led Carolina in scoring, field goal percentage, rebounding, steals (38) and trips to the free throw line (187 of 253, 73.9 percent) • First UNC post player to lead in steals since Scott Williams in 1987-88 • First Tar Heel freshman to lead the team in scoring and rebounding • First Tar Heel and seventh ACC player to lead his team in scoring, rebounding, field goal percentage and steals in the same season.

Averaged an ACC-best 8.2 free throw attempts • Made 21 straight free throws in one stretch • Shot Smith Center record 14 for 14 from the line against NC State and 13 for 14 vs. Miami • His 187 free throws made and 253 attempts are UNC freshman records • The previous marks were 152 made by Perkins in 1980-81 and 205 attempts by Perkins and Jerry Stackhouse • The 187 made were the sixth-most in a season by any Tar Heel and the 253 attempts were the eighth-most in a season • Had 42 three-point play opportunities and converted the free throw 29 times.

Scored in double figures 30 times and scored 20 or more in 14 games (and 25 or more five times) • Averaged 20.4 points and 7.6 rebounds (3.9 offensive boards) and shot 56.2 percent from the floor and 78.7 percent from the line in ACC games.

Won ACC Freshman-ofthe-Week honors 10 times, tying Anderson's ACC record set in 1989-90 • Previous UNC record was six by Perkins.

Carolina's defensive player of the game five times (Gardner-Webb, UC Santa Barbara, Virginia Tech, at Miami and Georgia Tech) • Named Co-ACC Player of the Week after Virginia and Duke wins, the first freshman to win ACC Player of the Week honors in the regular

season since Jamison in 1996 (Duke's Jason Williams won the award as the ACC Tournament MVP in 2000).

Game Highlights

November: Posted his first double-double with 15 points and 11 rebounds versus UC Santa Barbara • Had nine offensive rebounds against UCSB.

December: Grabbed 10 boards in the win at Kentucky • Made 9 of 12 shots from the floor en route to 21 points against Saint Louis • Had eight steals against UNC Asheville • That tied the Smith Center record and equaled the second-most in any game ever by a Tar Heel • Only the third Tar Heel to have at least eight steals in a game (Derrick Phelps and Dudley Bradley).

January: Scored a game-high 20 points and had four rebounds, two assists and two steals in 82-69 win over NC State • Went 14 for 14 from the free throw line, the best performance by a Tar Heel in a game since Phil Ford went 16 for 16 at NC State on Feb. 24, 1976 • Dunk with 2:32 to play broke a 69-all tie and began a 13-0 UNC run to end the game • Led all scorers on both teams with 20 points and grabbed nine rebounds in win at Virginia Tech • Scored a key bas-

Carolina's Consensus First-Team All-Americas

George Glamack (1940, 1941)
Lennie Rosenbluth (1957)
Larry Miller (1968)
Robert McAdoo (1972)
Phil Ford (1977, 1978)
James Worthy (1982)
Michael Jordan (1983, 1984)
Sam Perkins (1983, 1984)
Kenny Smith (1987)
J.R. Reid (1988)
Jerry Stackouse (1995)
Antawn Jamison (1998)
Joseph Forte (2001)
Tyler Hansbrough (2007)

Multiple Unanimous First-Team All-ACC Selections Dickie Hemric (WF) — 1954, 1955

Ronnie Shavlik (NCŚ) — 1955, 1956
Lennie Rosenbluth (UNC) — 1956, 1957
Len Chappell (WF) — 1961, 1962
Art Heyman (Duke) — 1961, 1962
Billy Cunningham (UNC) — 1963, 1964
John Roche (SC) — 1969, 1970
David Thompson (NCS) — 1973, 1974, 1975
Ralph Sampson (UVa) — 1982, 1983
Michael Jordan (UNC) — 1983, 1984
Danny Ferry (Duke) — 1988, 1989
Tim Duncan (WF) — 1996, 1997
J.J. Redick (Duke) — 2005, 2006
Tyler Hansbrough (UNC) — 2006, 2007





Player Profiles Tyler Hansbrough







ket with 1:08 to play, then made two free throws with nine seconds to play to seal the win • Was Carolina's defensive player of the game, helping to limit Coleman Collins to just seven points on five shot attempts • Scored 25 points and had seven rebounds and two blocks in 80-69 loss to Miami • Posted his second double-double with 18 points and 10 rebounds at Virginia • Final play deflection of a Florida State pass helped secure 81-80 win in Tallahassee • Scored 26 points and had a game-high eight boards in loss to Boston College • Led all players on both teams with 21 points and 11 rebounds in win over Arizona.

February: Had 15 points, eight

rebounds in win at Maryland • Led all scorers with 25 points on 11 of 17 shooting from the floor and added seven rebounds and two blocks in the 80-70 win at Miami • Set ACC single-game freshman record, UNC freshman record and Smith Center record with 40 points in win over Georgia Tech • Made 13 of 17 from the floor, 14 of 19 from the line and added 10 rebounds • Scored 23 in the first half and 17 in the second as UNC rallied from 50-30 deficit to win, 82-75 • Broke ACC freshman record of 38 points by Skip Wise of Clemson in 1974, UNC freshman record of 31 and Smith Center record of 38 • First 40-point game by a Tar Heel since Shammond Williams had 42 at Georgia Tech in 1998 • Most points by a Tar Heel at home since Charles Scott had 43 against Wake Forest in 1970 • Tied his own Smith Center record for free throws made (14) and set arena record for attempts (19) in a game Scored 15 of Carolina's 20 points in an 11-minute span midway through the second half in which the Tar Heels went from eight points behind to one point ahead • Was first Carolina player to score 60 points in consecutive games since Forte had 36 vs. Florida State and 28 at Virginia in 2000-01 • Most points by a Tar Heel in consecutive games since Jamison had 66 (35 vs. Duke and 31 at Georgia Tech) on Feb. 5-8, 1998.

March: Led all scorers with 27 points, 19 of which came in the second half, in 83-76 win at topranked Duke • Three-pointer with two seconds left on the shot clock gave UNC a 75-64 lead with 3:18 to play • Added 10 boards • Made four free throws in last 11 seconds • Played a season-high 37 minutes • Won ACC Co-Player-of-the-Week (first time) and Freshmanof-the-Week (10th time) honors for his play vs. Virginia and at Duke • First-team All-ACC Tournament selection • Averaged 20.0 points and 9.5 rebounds in two games • Scored 23 in semifinals vs. Boston College • Was his 13th 20-point game, a UNC freshman record • Led all scorers with 24 points and shared game rebounding honors with nine in 69-65 NCAA first round win over Murray State • Broke a 65-all tie with a baseline jump hook with 42 seconds to play · Held to 10 points in the seasonending loss to George Mason, his second-lowest scoring output of the year.

PREP/PERSONAL

Led Poplar Bluff High School to back-to-back state championships

his last two years • Coached by John David Patillo • Scored more than 2,500 career points • Had 29 points, 16 rebounds and two blocks in 72-56 win over Vashon High in state Class 5 championship game (ended Vashon's 60-game win streak) • Averaged 28.2 points and 13.4 rebounds as a senior • Season high of 44 points (scored 40 or more three times) • Averaged 26 points in six playoff games, including 30 in state semifinals and finals • Gatorade Player of the Year in Missouri • McDonald's and Parade All-America • Had 15 points and eight rebounds in the McDonald's All-America game • Had 24 points and nine rebounds and was named co-MVP of the Jordan Classic • High School retired his number 50 • Scored 31 points in 106-98 USA win over the World Select Team in the Nike Hoop Summit in Memphis, tying the USA record for points in the game • Born Andrew Tyler Hansbrough on November 3, 1985 • Son of Gene Hansbrough and Tami Hansbrough.

ACC SOPHOMORE SCORING LEADERS

	Scoring			
Player	School	Seasons	Pts	
Kenny Anderson	GT	1990-91	1,497	
2. Jason Williams	Duke	2000-01	1,323	
3. Joseph Forte	UNC	2000-01	1,290	
Joe Smith	Md.	1994-95	1,290	
5. Tyler Hansbrough	UNC	2006-07	1,286	

PERSONALITY PROFILE

Hobbies: Fishing, rapping, frestyling
Favorite video game: Dance Dance Revolu

avorite food: Captain Crunch

The best-tasting food I make is: Pop Tarts
Favorite TV show: Fresh Prince of Bel-Air Nobody can believe I watch: Tennis

avorite website: YouTube

Favorite movie: Tommy Boy
Favorite musical performer: Mick Jagger

Number of songs on my iPod: 2,000 Nobody can believe I listen to: Nelly Fur-

If I could spend three hours doing anything, it would be: Playing golf with my fam

My best friend on another college team:

Ben Hansbrough, Mississippi State
If I could play another sport at Carolina, it would be: Track

I chose my jersey number because: My brother Greg

The best player I've ever guarded: Surry

My greatest sports moments: Winning two

Favorite shot I've hit in a game: Every one pretended to be (this player) as a kid:

got started playing basketball: Backyard

playing with neighbors
Favorite NBA player: Steve Nash
Favorite former Carolina basketball player:

Dewey "Biscuits" Burke

avorite non-basketball athlete to watch:

Lance Armstrong
This summer I worked on this part of my

game: Jump shot

To get ready for games, I like to: Do yoga I did this for fun this summer: Played golf with my family

My favorite class: Naval Weapons
Talent I have outside of basketball: Rap-

Non-basketball skill I wish I could do better: Dancing
Person I admire the most and why: My

grandfather, for all the advice he gives me

and for his success The best advice I ever received (and who told me that): "Hard work pays off" - my dad

My most prized possession is: My truck Post-school ambition: Play basketball

be: Winning a national championship

Most notable thing someone in my family other than me has accomplished: My brother Greg runs marathons

The best thing about going to school at Carolina is: Campus

The best part about being a Tar Heel basketball player is: Tradition

The best thing about Coach Williams is: His work ethic

The funniest thing Coach Williams says all the time is: "I can putt my buns off









Player Profiles A & With Tyler Hanshrough



Q: What have you been concentrating on to get ready for the 2007-08 season?

Tyler Hansbrough: "I've been working hard with Jonas (Sahratian) in the weight room. I am always trying to improve my strength. On the court I have really improved my shooting and I have been working on my ball handling a little bit. I don't want to be the guy that defenders can just guard inside. I want to be a threat outside, too."

Q: What are you most proud of accomplishing thus far at Carolina?

TH: "Advancing to the Elite Eight (in the 2007 NCAA Tournament). That wasn't as far as we wanted to go, but it was still very exciting. From a personal standpoint, being named to the ACC first team two years in a row was really good because this is such a tough conference and it is hard to do that."

Q: Do you have one game that stands out thus far?

TH: "My favorite game was the Michigan State game. I played well and I think our team played well, too. We had two big time programs going at it and I kind of like that."

Q: You began that game wearing the mask, then took it off and went on to score 33 points.

TH: "I just couldn't take it anymore. I just wanted to get rid of it. I had been thinking about getting rid of it for a while but (the doctors) wanted to keep it on one more game and I just couldn't take it. I felt I could play a lot better without it."

Q: Your teammates say you lead by example. Do you want to emerge as more of a vocal leader this year?

TH: "That's one of my weaknesses. I wouldn't say I was a vocal guy on the court but that's something Coach Williams and I have talked about improving and that's to be a leader for the team this year."



Q: What's your favorite part of being a Carolina basketball player?

TH: "My teammates are great. My roommates are Marcus (Ginyard), Bobby (Frasor) and Preston (Puckett, the team's head manager). We're always having fun and I just love being around campus."

Q: Were you always a competitive person?

TH: "It's pretty much my whole family. Both of my brothers are really competitive. I have grown up in a competitive way. When I was young my dad always played with his group of friends and I watched them playing. My older brothers and I started playing and having those backyard battles and that is where I started getting real competitive."

Q: Poplar Buff must be a pretty special place, right?

TH: "The people there have grown up watching me play ever since I've been real young and I feel my success is probably theirs, so it's great to go back home and see everybody.

"I always joke about it in the locker room, Deon (Thompson) and Alex (Stepheson) being from Los Angeles, Bobby being from Chicago, Marcus being from Washington, D.C., so I'm always saying I'm from Poplar Bluff. Not many people know where that is, so I hype it up real big."

Q: What is it like to play for Coach Williams?

TH: "He is an intense coach and everyday in practice I learn something new. He is always trying to get you better and improve the team. That is something I thought about before coming here. I thought he could make me the best player I could be and still play on a great team and do a lot of great things."

Q: Most people see the intense Tyler, but off the court you are quite different, right?

TH: "They see me play the game and how intense I am, but when I'm off the court I am quiet and I am a goofy guy sometimes and that's just who I am."

Jeffrey Camarat

Q: How hard did you take the losses to George Mason and Georgetown?

TH: "It was a really bad feeling. It's something hard to describe. You work so hard the whole year to try and get that one game, that one last win. It's tough to be in the lockerroom and looking at everybody you played with and gone to practice with every day and see some of the guys you might not play with again for the rest of your life. So it is an emotional, lonely place, but at the same time, it's life."

Q: Would you want to play Mississippi State against your brother, Ben?

TH: (laughing) "No, that's not something you would want to see. You never know what would happen. There might be a loose ball and you got to go after it, and you know how brothers are... I just couldn't see myself playing against my brother."

Q: Fifteen years from now, do you think people will be talking about your 26 points and 17 rebounds against Duke or the bloody nose?

TH: (laughing) "The bloody nose – no doubt. Everywhere I go they are still asking about my nose. I think that's something that each year everybody will be looking at before the Duke-North Carolina game. It's always going to be flashing across (the screen). It's an intense rivalry and that's something that's going to happen and everybody will remember that."








Player Profiles 2007 | 08 Marc Campbell









ARC CAMPBELL

Guard | 5-11 | 165 | Sophomore / Raleigh, N.C. | Ravenscroft HS





during his Ravenscroft career and

was the NCSIAA state runner-up in 2003 and 2005 • Born Marc G. Campbell on July 16, 1986, in

Anne Marie Campbell • His father lettered at Carolina during the 1965-66 season, appearing in 15 games and scoring 12 points.

THE CAMPBELL FILE

Full Name:

Marc G. Campbell Born:

July 16, 1986, in Raleigh, N.C. Parents: Greg & Anne Marie Campbell

Prep Coach: Kevin Billerman

Major: Communication Studies

NOTING CAMPBELL

Eligible to compete this season after sitting out the 2006-07 season due to NCAA transfer rules • Transferred to UNC after playing in 2005-06 at UNC Greensboro.

AT UNC GREENSBORO (2005-06)

Played in nine games for the Spartans, averaging 1.9 points and 0.4 rebounds per contest • Made 5 of 8 field goal attempts and 3 of 6three-pointers.

PREP/PERSONAL

Graduated from Ravenscroft High School as its all-time assists and steals leader and finished second all-time in scoring • Two-year starter at point guard • TISAC Conference Player of the Year as a senior • Twice earned all-conference and all-state honors • Averaged 21.7 ppg as a junior and 17.8 ppg as a senior • Compiled 1,628 points and 628 assists in his career • Team won three conference titles



PERSONALITY PROFILE

Hobbies: Golf, cooking and watching movies Favorite video game: Tiger Woods Golf

Favorite food: P.F. Chang's

The best-tasting food I make is: Egg & cheese sandwiches

Favorite TV shows: The Hills and Entourage Nobody can believe I watch: Dateline NBC: To Catch a Predator

Favorite website: facebook.com

Favorite movies: Wedding Crashers and Superbad

Favorite musical performers: T.I., Jav-Z and Linkin Park

Nobody can believe I listen to: Beethoven If I could spend three hours doing any-

thing, it would be: People-watching My best friend on another college team: Monty Saunders (Elon)

If I could play another sport at Carolina, it would be: Baseball

The best player I've ever guarded: Ty Law-

My greatest sports moment: Playing for my

dad when I was younger Favorite shot I've hit in a game: My first

three-pointer in college pretended to be (this player) as a kid: Don-

ald Williams and Hubert Davis

I got started playing basketball: My dad put

me in the YMCA league and I loved playing with my friends and my dad

Favorite NBA player: Steve Nash Favorite NBA team: Phoenix Suns

Favorite former Carolina basketball player:

Hubert Davis

Favorite non-basketball athlete to watch: Rafael Nadal

This summer I worked on this part of my

game: Getting stronger
To get ready for games, I like to: Relax with

I did this for fun this summer: Relaxed at

the beach and the pool

My favorite class (and why): High school English because of my teachers

Non-basketball skill (or activity) I wish I could do better: Play golf

Person zin history I'd most like to meet:

Person I admire the most and why: My dad

The best advice I ever received: "Be true to you" Marcus Ginyard via his mom

My most prized possession is: My family Post-school ambitions: Basketball and coaching

My SportsCenter dream highlight would be Highlights of us winning the national championship

Most notable thing someone in my family other than me has accomplished: My dad played basketball for UNC and my cousin Bryan played at Seton Hall

The best thing about going to school at Carolina is: Campus life

The best part about being a Tar Heel basketball player is: The family atmosphere

The best thing about Coach Williams is: His honesty



					CAM	PBELL'S ST	ATISTIC	CS AT UNC	GREEN	ISBORG)								
YEAR	GP-GS	MIN	AVG	FGM-A	PCT	3FGM-A	PCT	FTM-A	PCT	OFF	DEF	REB	AVG	Α	TO	В	S	PTS	AVG
2005-06	9-0	59	6.6	5-8	62.5	3-6	50.0	4-6	66.7	0	4	4	0.4	6	10	0	4	17	1.9





WAYNE ELLINGTON

Guard | 6-4 | 200 | Sophomore
Wynnewood, Pa. | The Episcopal Academy









Jeffrey Cama

THE ELLINGTON FILE

Full Name:
Wayne Robert Ellington
Born:
Nov. 29, 1987, in Philadelphia, Pa.
Parents:
Wayne & Elaine Ellington
Prep Coach:
Dan Dougherty
Major:

NOTING ELLINGTON

Undeclared

Smooth shooting two guard was one of three Tar Heel freshmen to make the 2007 ACC All-Tournament Team • Helps form one of the best backcourts in the country • Needs to become more consistent shooter, better ball-handler and defender • Excellent free throw shooter, but needs to get to the line more • Made Team USA's roster for the Pan Am Games, but suffered a left shoulder sprain in the first game and missed the rest of the competition.

FRESHMAN SEASON (2006-07)

Started 37 of 38 games (all but Senior Day) • Third on the team in scoring (11.7 ppg) and led the team with 66 three-point field goals • Hit at least one three-pointer in 33 of 38 games • Made two or more three-pointers 22 times, including all three ACC Tournament games and six of

last 11 games • Scored in double figures 27 times with highs of 19 against Gardner-Webb and Ohio State • Had 48 assists and only 14 turnovers in regular-season ACC games • Had more assists than turnovers in 11 of the last 17 games and 19 overall • Converted 83.6 percent from the free throw line • Had a streak of 20 straight made free throws snapped in the Michigan State game • Made 34 of his last 38 free throws (.895).

Game Highlights

November: Earned ACC Rookie of the Week honors for his play against Ohio State and Kentucky • Scored 19 points against Ohio State on his 19th birthday • Hit three three-pointers in the win over Ohio State • Scored 17 of his 19 points against Ohio State in the second half.

December: Led the Tar Heels with 17 points in the win over Kentucky • Had a season-high seven rebounds against High Point • Had four assists and no turnovers against UNC Asheville • Went 3 for 3 from three-point range vs. Florida Atlantic • Had a season-low three points in the win at Saint Louis • Made 12 of 19 threes in a three-game stretch against Rutgers, Dayton and Penn • Made a season-high five three-pointers (in six attempts) and had 17

points against Rutgers.

January: Earned defensive player of the game honors for the first time against Penn • Went 3 for 12 from the floor, but had five assists against the Seminoles • Hit 5 of 8 shots from the floor (11 points) and added four assists in win at Clemson • Led all scorers on both teams with 18 points at Wake Forest • Tied his season high with eight field goals • Took a season-high 15 shots and scored 14 points in the win at Arizona • Scored eight in the first half when he hit two three-point goals • Had 14 points, four assists and two steals vs. Miami • Went 3 for 5 from three-point range.

February: One of four Tar Heels in double figures (11 points) and added five assists in 104-67 win over Wake Forest • Had five assists and, for the second game in a row, did not commit a turnover • Scored 12 points and had three assists in win at Boston College • Had six points, six rebounds and three assists in win over NC State • Scored 17 points, his second-highest ACC figure, in the loss at Maryland • Made three 3FGs, his most in seven games • Added a season-high six assists and five boards.

March: Scored 14 points and had three assists in a season-high



	ELLINGTON'S CAREER STATISTICS																		
YEAR	GP-GS	MIN	AVG	FGM-A	PCT	3FGM-A	PCT	FTM-A	PCT	OFF	DEF	REB	AVG	Α	то	В	S	PTS	AVG
2006-07	38-37	909	23.9	164-379	43.3	66-178	37.1	51-61	83.6	28	81	109	2.9	79	47	1	29	445	11.7
	ELLINGTON'S CAREER ACC STATISTICS																		
YEAR	GP-GS	MIN	AVG	FGM-A	PCT	3FGM-A	PCT	FTM-A	PCT	OFF	DEF	REB	AVG	Α	то	В	S	PTS	AVG
2006-07	16-15	373	23.3	61-154	39.6	22-73	30.1	24-27	88.9	10	33	43	2.7	48	14	1	11	168	10.5





Player Profiles Wavne Ellington





WAYNE ELLINGTON, GAME-BY-GAME



31 minutes at Georgia Tech.

ACC Tournament: Earned firstteam all-tournament honors after averaging 14.7 points and leading UNC in scoring in two of three wins • Shot 48.3 percent from the floor (14 of 29), 50 percent from three-point range (6 of 12) and was 10 for 10 from the free throw line • Led all scorers with 18 points and was UNC's defensive player of the game in quarterfinal win over Florida State • Shared UNC scoring honors with 16 points in the championship game win over NC State • Made 6 of 8 field goal tries in finals • Joined on all-tourney team by Brandan Wright and Ty Lawson, the first time in ACC history more than one freshman on a team won first-team honors.

NCAA Tournament: Had 12 points, six rebounds and five assists vs. Eastern Kentucky and hit two three-pointers for the fourth game in a row • Equaled his season low with one field goal against Michigan State • One of three Tar Heels in double figures with 12 points against USC • Had a spectacular reverse lay-up that gave Carolina a 67-59 lead with 4:40 to play.

ELLINGTON'S CAREER HIGHS

Points: 19 vs. Gardner-Webb (11/19/06) & Ohio State (11/29/06) Field Goals: 8 vs. Gardner-Webb (11/19/06) & at Wake Forest (1/24/07) Three-Pointers: 5 vs. Rutgers (12/28/06)

Free Throws: 5 vs. Virginia Tech (2/13/07)

Rebounds: 7 vs. High Point (12/9/06) Assists: 6 at Maryland (2/25/07) Turnovers: 3 vs. Winthrop (11/15/06) & at Saint Louis (12/22/06)


Steals: 2 on four occasions, most recently vs. Florida State (3/10/07)


PREP/PERSONAL

Second-team USA Today All-America selection • Played in Mc-Donald's All-Star Game, Jordan Classic and Nike Hoop Summit • McDonald's and Parade All-America selection • Won three-point contest at McDonald's Game • Tied event record with 31 points to lead United States to a win in 2006 Nike Hoop Summit (Tyler Hansbrough scored 31 in 2005 game) • Named Co-Most Valuable Player in Philadelphia by the Markward Basketball Club • Shared MVP honors with teammate Gerald Henderson, now a sophomore at Duke Coached at Episcopal by Dan Dougherty • Led Episcopal to 27-4

				2006-0	7						
Game	FG	3FG	FT	REB	PF	PTS	Α	TO	BL	K STL	M
vs. Sacred Heart*	4-8	2-5	0-0	0-0-0	2	10	1	1	0	0	2
vs. Winthrop*	6-11	1-5	0-0	0-2-2	0	13	0	3	0	0	2
Gardner-Webb*	8 -10	2-4	1-1	1-3-4	2	19	0	2	0	2	2
vs. Gonzaga*	2-11	1-7	0-0	0-2-2	1	5	3	1	0	0	2
vs. Tennessee*	5-10	2-3	2-3	2-2-4	3	14	1	2	0	1	2
Ohio State*	7-13	3- 8	2-3	0-1-1	1	19	1	2	0	2	2
Kentucky*	6-14	3- 8	2-2	1-0-1	3	17	2	2	0	2	2
High Point*	3-5	1-1	0-0	0-7-7	3	7	3	2	0	1	2
UNC Asheville*	6-14	2-4	1-1	2-3-5	1	15	4	0	0	0	2
Florida Atlantic*	5-9	3-3	1-2	2-3-5	1	14	2	2	0	0	2
at Saint Louis*	1-7	0-4	1-2	0-0-0	1	3	2	3	0	1	1
Rutgers*	5-7	5 -6	2-2	0-2-2	0	17	2	2	0	1	2
Dayton*	6-11	3-5	0-0	0-2-2	1	15	1	2	0	0	2
Penn*	6-13	4-8	1-2	1-2-3	2	17	1	0	0	1	2
Florida State*	3-12	1-7	0-0	1-3-4	2	7	5	1	0	0	2
Virginia*	2-7	1-3	2-2	1-0-1	0	7	4	0	0	1	2
at Virginia Tech*	4-12	2-8	2-2	1-1-2	2	12	1	1	0	1	2

Rutgers"	5-7	5 -0	2-2	0-2-2	U	17			U	- 1	21
Dayton*	6-11	3-5	0-0	0-2-2	1	15	1	2	0	0	24
Penn*	6-13	4-8	1-2	1-2-3	2	17	1	0	0	1	25
Florida State*	3-12	1-7	0-0	1-3-4	2	7	5	1	0	0	20
Virginia*	2-7	1-3	2-2	1-0-1	0	7	4	0	0	1	21
at Virginia Tech*	4-12	2-8	2-2	1-1-2	2	12	1	1	0	1	27
at Clemson*	5-8	1-2	0-0	0-3-3	1	11	4	2	0	0	23
Georgia Tech*	3-9	1-3	0-0	0-3-3	0	7	3	1	0	0	21
at Wake Forest*	8 -12	2-5	0-0	1-3-4	0	18	1	1	1	1	23
at Arizona*	6-15	2-6	0-1	1-4-5	1	14	1	2	0	1	28
Miami*	5-9	3-5	1-1	0-3-3	0	14	4	1	0	2	20
at NC State*	3-9	2-7	3-4	1-1-2	1	11	2	1	0	1	26
at Duke*	2-8	0-2	0-0	0-1-1	2	4	1	0	0	1	18
Wake Forest*	3-7	1-4	4-4	0-1-1	1	11	5	0	0	0	21
Virginia Tech*	4-13	1-6	5-7	2-1-3	1	14	1	1	0	1	30
at Boston College*	5-8	2-4	0-0	0-1-1	1	12	3	1	0	0	25
NC State*	2-9	0-3	2-2	1-5-6	0	6	3	0	0	1	27
at Maryland*	6-14	3-7	2-2	2-3-5	3	17	6	1	0	1	25
at Georgia Tech*	5-12	2-5	2-2	0-2-2	0	14	3	2	0	1	31
Duke*	1-5	0-2	1-1	0-2-2	2	3	2	1	0	0	15
vs. FSU (ACC)*	6-12	2-5	4-4	3 -0-3	0	18	0	1	0	2	26
vs. BC (ACC)*	2-9	2-4	4-4	0-3-3	3	10	2	0	0	0	22
vs. NC State (ACC)*	6-8	2-3	2-2	1-2-3	1	16	1	1	0	1	28
vs. EKU (NCAA)*	4-8	2-5	2-2	2-4-6	4	12	5	2	0	1	24
vs. Mich St (NCAA)*	1-4	1-3	2-3	0-3-3	0	5	1	1	0	1	22
vs. USC (NCAA)*	6- 16	0-2	0-0	2-2-4	1	12	0	1	0	1	28
vs. G'town (NCAA)*	2-11	1-6	0-0	1-1-2	2	5	0	1	0	0	24













Wayne Ellington 2007 | 08

NCAA CHAMPS

33

Background photo: Bob Donnan

record as a senior and 25-3 mark as a junior • Ranked No. 1 in Philadelphia in 2005 and 2006 • Episcopal went 20-0 in the league and won the conference title in his last two seasons (school does not play in state tournament) • Averaged 21.9 points, 8.3 rebounds, 3.2 assists and shot 39 percent from three-point range as a senior • Averaged 21 points, five boards, three assists and shot 43 percent from beyond the arc in 2005 • Two-year letterman on the track team (high, triple and long jumps) • Originally attended Daniel Boone High School in Reading, Pa. • Scored 2,211 career points, including 455 at Daniel Boone and 1,756 at Episcopal Academy.

PERSONALITY PROFILE

Hobbies: Chillin', shopping and sleeping Favorite foods: Fried chicken and shrimp
The best-tasting food I make is: Peanut

butter and jelly

Favorite TV show: Martin

Nobody can believe I watch: Laguna

Favorite website: youtube.com
Favorite movie: He Got Game
Favorite musical performer: Lil' Wayne
Number of songs on my iPod: 2,000
Nobody can believe I listen to: James

If I could spend three hours doing anything, it would be: Chillin' with my entire

My best friend on another college team: Gerald Henderson (Duke)

If I could play another sport at Carolina, it would be: Baseball

I chose my jersey number because: My

friend who passed away wore it
The best player I've ever guarded: Gilbert

My greatest sports moments: Winning ACC regular season and ACC Tournament

Favorite shot I've hit in a game: Game win-ner on ESPN in high school I pretended to be (these players) as a kid: Michael Jordan and Kobe Bryant

I got started playing basketball: Started at

the age of 5 and have been in love with it ever since. Started playing in a YMCA league. Favorite NBA player: Kobe Bryant Favorite NBA team: L.A. Lakers Favorite former Carolina basketball player:

Michael Jordan

Favorite non-basketball athlete to watch:

This summer I worked on this part of my game: Defense

To get ready for games, I like to: Be by myself
I did this for fun this summer: Chilled with

My favorite class: Psychology, because it is

interesting Interesting
Non-basketball skill (or activity) I wish I
could do better: Play soccer
People in history I'd most like to meet:
Malcolm X and Martin Luther King Jr.

Person I admire the most: My mother
The best advice I ever received: Keep my nead up no matter how tough or bad of a situ ation I am in

My most prized possessions are: My ring from last season and my All-America rings

Post-school ambition: To be an intelligent,

My SportsCenter dream highlight would be: Dunk on Mutumbo

Most notable thing someone in my family other than me has accomplished: My sister Alexi-Rae has received numerous aca-

The best part about being a Tar Heel basketball player is: Being a part of the Tar

The best thing about Coach Williams is:
He is a sincere man who loves and cares

about all his players
The funniest thing Coach Williams says al the time is: "It's a wonderful day in the






Player Profiles Ty Lawson









TY LAWSON

Guard | 5-11 | 195 | Sophomore Clinton, Md. | Oak Hill Academy (Va.)









Robert Crawfe



THE LAWSON FILE

Full Name:

Tywon Ronell Lawson

Born:
Nov. 3, 1987, in Clinton, Md.

Parents:
Jackie & George Lawson
Prep Coach:

Steve Smith

Major:
Undeclared

NOTING LAWSON

Talented young point guard who looks to build off a solid freshman season • One of the fastest players off the dribble in the country • Needs to continue to improve his decision-making and his on-theball pressure defense • Part of one of the top backcourt groups in college basketball • Loves to push the tempo.

FRESHMAN SEASON (2006-07)

Season Notes: Earned ACC allrookie team honors • Led the ACC in assist-turnover ratio (2.57 to 1) and was third in assists per game (5.6) • Had 184 assists and 64 turnovers in his 31 starts • Had more assists than turnovers 32 times (16 straight to end the year; also had 13 straight in another stretch) • Led the team with 213 assists (tied for ninth-best at UNC

single-season) and was fourth in scoring (10.2 points per game) • Had 101 assists and 29 turnovers in the last 16 games (3.48 to 1 ratio) • Had 45 assists and 13 turnovers in seven postseason games • Averaged 12.5 points in 10 road games • His top six scoring outputs came away from the Smith Center • Scored in double figures 22 times with highs of 21 at NC State, 20 vs. Michigan State, 18 at Arizona, 16 at Virginia Tech, 15 at Wake Forest and Duke and 14 against Tennessee and FSU • Had 109 free throw attempts, third-most on the team . Made 22 of his last 27 free throw attempts • One of 17 national candidates for the Bob Cousy Award • Earned ACC Freshman of the Week honors for his play at Wake Forest (Jan. 24) and Arizona (Jan. 27) • Voted most improved player by his teammates and coaches.

Game Highlights

November: Made his first start as a Tar Heel against Ohio State and had five assists and no turnovers to go along with 13 points in the win over the Buckeyes.

December: Handed out seven assists against Kentucky • Had 11 points, eight assists and four steals and helped UNC shoot 66.1 per-

cent from the floor against Florida Atlantic • Had 12 points, eight rebounds and eight assists in win at Saint Louis • Had nine assists and zero turnovers against Rutgers • Played only 19 minutes against Dayton after suffering a fall on a drive to the basket on which he bruised his right wrist.

January: Matched his season high with four steals against Florida State • Scored 16 points and added six assists, four turnovers and three steals in loss at Virginia Tech • Had 10 points and





4-TIME
NCAA

34

	LAWSON'S CAREER STATISTICS																		
YEAR	GP-GS	MIN	AVG	FGM-A	PCT	3FGM-A	PCT	FTM-A	PCT	OFF	DEF	REB	AVG	Α	TO	В	S	PTS	AVG
2006-07	38-31	977	25.7	141-282	.500	31-87	.356	75-109	.688	27	85	112	2.9	213	83	4	58	388	10.2
	LAWSON'S CAREER ACC STATISTICS																		
YEAR	GP-GS	MIN	AVG	FGM-A	PCT	3FGM-A	PCT	FTM-A	PCT	OFF	DEF	REB	AVG	Α	TO	В	S	PTS	AVG
2006-07	16-14	405	25.3	61-121	50.4	16-38	42.1	28-42	66.7	12	34	46	2.9	84	42	1	21	166	10.4











four assists in the final four minutes as UNC rallied from 20 down to within three • Scored all 15 of his points in the second half of the win at Wake Forest • Added five assists and three steals • Played one of his finest games in the 92-64 win at Arizona • Scored 18 points and had eight assists, just one turnover and four steals (matched season high) • Helped force Arizona senior guard Mustafa Shakur into eight turnovers • Made a season-high eight field goals • Helped Carolina shoot 56.8 percent in the second half and 51.3 for the game · Hit a season-high three threepointers and had 13 points and three assists vs. Miami.

February: Scored a seasonhigh 21 points, had seven assists and one turnover in loss at NC State • Had 15 points, eight rebounds and four assists in win at Duke • Scored 11 of his 15 points in the second half, including nine in the last 5:52 • Jumper tied the game with 5:52 to play, driving lay-up and three-point play gave UNC a seven-point lead with 1:46 left, lefty lay-up in traffic at 0:46 upped the lead back to four and two free throws with five seconds to play were the final points of the game • Had 13 points, five assists and one turnover in home loss to Virginia Tech • Had shots to win at end of regulation and overtime, but missed a three-pointer to end the second half and had his drive blocked from behind at the end of OT • Had 13 points, six rebounds and seven assists in win at Boston College • Helped Carolina shoot 51.9 percent in road win • Tied his season high with nine assists at Maryland.

March: Had 12 points, five assists and just one turnover in home win over Duke • Helped Carolina shoot 50 percent from the field.

ACC Tournament: Earned first-team all-tournament honors after scoring 12.3 points per game, with 20 assists and four turnovers and helping UNC shoot 52.7 percent from the floor in the three wins • Had 14 points, eight assists and three steals vs. Florida State, 10 points and eight assists vs. Boston College and 13 points, four assists in final vs. NC State • Had two turnovers in quarterfinals, then just

LAWSON'S CAREER HIGHS

Points: 21 at NC State (2/3/07)
Field Goals: 8 at Arizona (1/27/07) & at NC State (2/3/07)
Three-Pointers: 3 vs. Miami (1/31/07) & Michigan State (3/17/07)
Free Throws: 6 vs. Ohio State (11/29/06) & Florida State (3/9/07)
Rebounds: 8 at Saint Louis (12/22/06) & at Duke (2/7/07)
Assists: 9 vs. Rutgers (12/28/06) & at Maryland (2/25/07)
Turnovers: 7 at Clemson (1/17/07)
Steals: 4 on three occasions, most recently at Arizona (1/27/07)


two over the next 61 minutes • Helped limit BC guard Tyrese Rice to 1 of 9 shooting, a day after Rice scored 32 points in the quarterfinals • Was UNC's defensive player of the game vs. NC State.

NCAA Tournament: Averaged 16 points, 4.5 rebounds, 7.5 assists and 1.5 turnovers in the first two rounds • Had 20 points with eight assists and one turnover against Michigan State • Helped UNC score 81 points, tops against the Spartans this year • Had six assists and no turnovers in first half as UNC built an eight-point edge • Made 5 of 7 three-pointers in the two games • Had four points, seven rebounds, four assists, one turnover and three steals vs. the Trojans • Picked up two fouls in the first half that limited his aggressive play • Equaled his second-lowest scoring output of the year and fewest since he had two at Clemson on Jan. 17 • Fourth time in the last five game he had only one turnover • Had six assists and five turnovers against Georgetown (as many turnovers as he had in previous four games combined).

PREP/PERSONAL

Led Oak Hill Academy to a 42-1 record as a senior (won their first 42 games) • First-team USA Today All-America selection • Averaged 23.8 points, 9.1 assists and five steals in 2006 • Shot 63 percent from the floor, including 42 percent from three-point range • Had a season-high 37 points, one of nine games in which he scored 30 or more • Had a season-high 18 assists and had double-digit assists 18 times • Played for coach Steve Smith • Participated in McDonald's All-Star Game, Jordan Classic and Nike Hoop Summit •

Game FG 3FG FT REB PF PTS A TO BLK STL MP vs. Sacred Heart 4-7 0-1 2-2 1-3-4 2 10 3 0 0 0 18 Gardner-Webb 4-5 1-1 0-0 0-1-1 0 9 2 4 0 2 17 vs. Gonzaga 4-5 1-2 2-2 1-2-3 3 11 1 2 0 1 23 vs. Francessee 5-9 1-3 3-4 10-1 3 14 6 4 0 1 24 Ohio State* 3-6 1-1 6-12 1-1-2 3 13 5 0 0 1 22 Kentucky* 1-2 1-2 2-2 0-0-0 5 5 7 2 0 2 27 High Point* 3-6 0-2 5-6 0-2-2 2 11 6 2 0 1 27 UNC Asheville* 3-7 0-2 0-1 0-3-3 2 6 8 1 0 2 26 Florida Atlantic* 5-6 0-0 1-2 0-0-0 0 11 8 8 3 0 4 19 at Saint Louis* 4-11 2-3 2-2 1-7-8 1 12 8 2 1 1 3 1 9 at Saint Louis* 4-11 2-3 2-2 1-7-8 1 12 8 2 1 1 3 3 19 Penn* 2-4 0-1 1-3 1-2-3 1 5 7 1 0 3 19 Penn* 2-4 0-1 0-0 0-1-1 1 4 2 1 0 2 22 Elforida State* 2-6 0-0 0-0 0-3-3 3 4 16 6 4 0 3 24 Elforida State* 2-6 0-0 0-0 0-3-3 3 4 16 6 4 0 3 24 Elforida State* 2-6 0-0 0-0 0-3-3 3 4 16 6 4 0 3 24 Elforida State* 2-6 0-0 0-0 0-1-1 1 4 2 2 1 0 2 22 Elforida State* 2-6 0-0 0-0 0-1-1 1 4 2 2 1 0 2 22 Elforida State* 2-6 0-0 0-0 0-3-3 3 4 16 6 4 0 3 24 Elforida State* 2-6 0-0 0-0 0-3-3 3 4 16 6 4 0 3 24 Elforida State* 2-6 0-0 0-0 0-3-3 3 4 16 6 4 0 3 24 Elforida State* 2-6 0-0 0-0 0-3-3 3 4 16 6 4 0 3 24 Elforida State* 2-6 0-0 0-0 0-3-3 3 4 16 6 4 0 3 24 Elforida State* 2-6 0-0 0-0 0-3-3 3 4 16 6 4 0 3 24 Elforida State* 2-6 0-0 0-0 0-3-3 3 4 16 6 4 0 3 24 Elforida State* 2-6 0-0 0-0 0-3-3 3 4 16 6 4 0 3 24 Elforida State* 2-6 0-0 0-0 0-3-3 3 4 16 6 4 0 3 24 Elforida State* 2-6 0-0 0-0 0-3-3 3 4 16 6 4 0 3 24 Elforida State* 2-6 0-0 0-0 0-3-3 3 4 16 6 6 4 0 3 24 Elforida State* 2-6 0-0 0-0 0-3-3 3 4 16 6 6 4 0 3 24 Elforida State* 2-6 0-0 0-0 0-3-3 3 4 16 6 6 4 0 3 24 Elforida State* 2-6 0-0 0-0 0-3-3 3 4 16 6 6 4 0 3 24 Elforida State* 2-5 1-2 2-5 0-5-5 2 7 4 4 0 1 2 6 Elforida State* 2-5 1-2 2-5 0-5-5 2 7 4 4 0 1 2 6 Elforida State* 3-1 2 2-1 2-2 3 1 1 8 8 1 1 0 4 30 Elforida State* 3-1 2 2-1 2-3 3 1 18 8 1 1 0 4 30 Elforida State* 3-1 2 2-1 3 1 18 8 1 1 0 4 30 Elforida State* 3-1 2 2-1 3 1 18 8 1 1 0 1 3 3 Elforida State* 3-1 2 2-1 3 3 1 3 3 1 3 5 1 0 0 3 3 2 4 3 1 5 5 1 0 0 3 3 2 4 3 1 5 5 1 0 0 3 3 2 3		TY LAWSON, GAME-BY-GAME											
vs. Sacred Heart 4-7 0-1 2-2 1-3-4 2 10 3 0 0 18 vs. Winthrop 2-5 1-3 4-6 2-2-4 1 9 4 5 0 0 18 Gardner-Webb 4-5 1-1 0-0 0-1-1 0 9 2 4 0 2 17 vs. Gonzaga 4-5 1-1 0-0 0-1-1 3 14 6 4 0 1 23 vs. Ennessee 5-9 1-3 3-4 1-0-1 3 14 6 4 0 1 24 Centucky* 1-2 1-2 2-2 0-0-0 5 5 7 2 0 2 2-7 High Point* 3-6 0-2 5-6 0-2-2 2-6 0-2-2 2 11 6 2 0 1 2 0 1 2 0 1 2 0 <t< th=""><th>·</th><th></th><th></th><th></th><th>2006-07</th><th>7</th><th></th><th></th><th></th><th></th><th></th><th></th></t<>	·				2006-07	7							
vs. Winthrop 2-5 1-3 4-6 2-2-4 1 9 4 5 0 0 18 Gardner-Webb 4-5 1-1 0-0 0-1-1 0 9 2 4 0 2 17 vs. Gonzaga 4-5 1-2 2-2 1-2-3 3 11 1 2 0 1 23 vs. Tennessee 5-9 1-3 3-4 1-0-1 3 14 6 4 0 1 24 Chio State* 3-6 1-1 6-12 1-1-2 3 13 5 0 0 1 22 Kentucky* 1-2 1-2 2-2 0-0-0 5 5 7 2 0 2 27 High Point* 3-6 0-2 5-6 0-2-2 2 11 6 2 0 1 2 2 2 7 High Point* 3-6 0-2 2-1 1 3-3 3	Game	FG	3FG	FT			PTS	Α	то	BL	K STL	MP	
Gardner-Webb	vs. Sacred Heart	4-7	0-1	2-2	1-3-4	2	10	3	0	0	0	18	
vs. Gonzaga 4-5 1-2 2-2 1-2-3 3 11 1 2 0 1 23 vs. Tennessee 5-9 1-3 3-4 1-0-1 3 14 6 4 0 1 24 Ohio State* 3-6 1-1 6-12 1-1-2 3 13 5 0 0 1 22 Kentucky* 1-2 1-2 2-2 0-0-0 5 5 7 2 0 2 27 High Point* 3-6 0-2 5-6 0-2-2 2 11 6 2 0 1 2 UNC Asheville* 3-7 0-2 0-1 0-3-3 2 6 8 1 0 2 0 1 2 0 1 2 0 1 2 0 1 2 1 1 3 0 4 19 at 3 0 4 19 at 3 1<	vs. Winthrop	2-5	1-3	4-6	2-2-4	1	9	4	5	0	0	18	
Vs. Tennessee 5-9 1-3 3-4 1-0-1 3 14 6 4 0 1 24	Gardner-Webb	4-5	1-1	0-0	0-1-1	0	9	2	4	0	2	17	
Ohio State* 3-6	vs. Gonzaga	4-5	1-2	2-2	1-2-3	3	11	1	2	0	1	23	
Rentucky* 1-2 1-2 2-2 0-0-0 5 5 7 2 0 2 27 High Point* 3-6 0-2 5-6 0-2-2 2 11 6 2 0 1 27 UNC Asheville* 3-7 0-2 0-1 0-3-3 2 6 8 1 0 2 26 Florida Atlantic* 5-6 0-0 1-2 0-0-0 0 11 8 3 0 4 19 at Saint Louis* 4-11 2-3 2-2 1-7-8 1 12 8 2 1 1 33 Rutgers* 2-6 0-2 2-3 0-4-4 0 6 9 0 1 2 25 Dayton* 2-4 0-1 1-3 1-2-3 1 5 7 1 0 3 19 Penn* 2-4 0-1 0-0 0-1-1 1 4 2 1 0 2 22 Florida State* 2-6 0-0 0-0 0-3-3 3 4 4 2 0 4 26 Virginia* 2-3 1-2 5-7 0-2-2 4 10 3 2 0 2 20 at Virginia Tech* 6-10 2-3 2-3 3-0-3 4 16 6 4 0 3 24 at Clemson* 1-4 0-1 0-0 1-0-1 4 2 3 7 0 2 22 Georgia Tech* 2-5 1-2 2-5 0-5-5 2 7 4 4 0 1 26 at Wake Forest* 5-8 2-4 3-4 0-1-1 3 15 5 3 1 3 21 at Arizona 8-14 1-5 1-2 1-2-3 1 18 8 1 0 4 30 Miami* 5-8 3-5 0-0 0-0-0 3 13 3 4 0 0 20 at NC State* 8-12 2-4 3-4 0-0-0 3 21 7 1 0 1 31 at Duke* 6-14 1-4 0-2 1-2-3 3 13 5 1 0 3 3 Aut Georgia Tech* 2-5 1-2 2-5 3-5-6 3 15 4 3 0 1 25 Wake Forest* 3-7 1-2 0-0 0-2-2 1 7 6 2 0 0 21 Virginia Tech* 6-14 1-4 0-2 1-2-3 3 13 5 1 0 0 39 at Boston College* 4-6 1-2 4-4 1-5-6 3 13 7 3 0 1 33 Aut Georgia Tech 2-6 0-2 2-2 1-1-2 3 6 8 3 0 1 25 Duke 4-8 0-1 4-5 0-1-1 5 12 5 1 0 1 30 vs. EKU (NCAA)* 5-9 2-2 0-1 0-4-4 2 12 7 2 0 1 30 vs. EKU (NCAA)* 5-9 2-2 0-1 0-4-4 2 12 7 2 0 1 33 vs. Mich St (NCAA)* 2-10 0-3 0-1 2-5-7 2 4 4 1 1 3 32	vs. Tennessee	5-9	1-3	3-4	1-0-1	3			4	0	1	24	
High Point* 3-6	Ohio State*	3-6	1-1	6-12	1-1-2	3	13	5	0	0	1	22	
UNC Asheville* 3-7 0-2 0-1 0-3-3 2 6 8 1 0 2 26 Florida Atlantic* 5-6 0-0 1-2 0-0-0 0 111 8 3 0 4 19 at Saint Louis* 4-11 2-3 2-2 1-7-8 1 12 8 2 1 1 33 Rutgers* 2-6 0-2 2-3 0-4-4 0 6 9 0 1 2 25 Dayton* 2-4 0-1 1-3 1-2-3 1 5 7 1 0 3 19 Penn* 2-4 0-1 1-3 1-2-3 1 5 7 1 0 3 19 Fenn* 2-4 0-1 0-0 0-1-1 1 4 2 1 0 2 22 Florida State* 2-6 0-0 0-0 0-3-3 3 4 4 2 0 4 26 Virginia* 2-3 1-2 5-7 0-2-2 4 10 3 2 0 2 20 at Virginia Tech* 6-10 2-3 2-3 3-0-3 4 16 6 4 0 3 24 at Clemson* 1-4 0-1 0-0 1-0-1 4 2 3 7 0 2 22 Georgia Tech* 2-5 1-2 2-5 0-5-5 2 7 4 4 0 1 26 at Wake Forest* 5-8 2-4 3-4 0-1-1 3 15 5 3 1 3 21 at Alziona * 8-14 1-5 1-2 1-2-3 1 18 8 1 0 4 30 Miami* 5-8 3-5 0-0 0-0-0 3 21 7 1 0 1 31 at Duke* 6-12 0-2 3-4 2-6-8 3 15 4 3 0 1 25 Wake Forest* 3-7 1-2 0-0 0-2-2 1 7 6 2 0 0 20 Virginia Tech* 6-14 1-4 0-2 1-2-3 3 13 3 4 0 0 20 at NC State* 8-12 2-4 3-4 0-0-0 3 21 7 1 0 1 31 at Duke* 6-12 0-2 3-4 2-6-8 3 15 4 3 0 1 25 Wake Forest* 3-7 1-2 0-0 0-2-2 1 7 6 2 0 0 21 Virginia Tech* 6-14 1-4 0-2 1-2-3 3 13 5 1 0 0 39 at Boston College* 4-6 1-2 4-4 1-5-6 3 13 7 3 0 1 33 NC State* 2-5 1-2 0-1 2-2-4 3 5 5 1 0 1 20 at Manyland* 3-7 1-2 0-1 2-2-4 3 5 5 1 0 0 1 20 at Manyland* 3-7 1-2 0-1 2-2-4 3 5 5 1 0 1 20 at Manyland* 3-7 1-2 0-1 1-4-5 4 7 9 1 0 0 23 at Georgia Tech 2-6 0-2 2-2 1-1-2 3 6 8 3 0 1 25 Duke 4-8 0-1 4-5 0-1-1 5 12 5 1 0 1 29 vs. FSU (ACC)* 4-8 0-2 6-6 0-4 4 1 14 8 2 0 3 29 vs. EKU (NCAA)* 5-9 2-2 0-1 0-4-4 2 12 7 2 0 1 23 vs. Mich St (NCAA)* 5-9 2-2 0-1 0-4-4 2 12 7 2 0 1 23 vs. Mich St (NCAA)* 6-10 3-5 5-6 2-3-5 2 20 8 1 1 0 1 36	Kentucky*	1-2	1-2	2-2	0-0-0	5	5	7	2	0	2	27	
Florida Atlantic* 5-6 0-0 1-2 0-0-0 0 11 8 3 0 4 19 at Saint Louis* 4-11 2-3 2-2 1-7-8 1 12 8 2 1 1 33 Rutgers* 2-6 0-2 2-3 0-4-4 0 6 9 0 1 2 25 Dayton* 2-4 0-1 1-3 1-2-3 1 5 7 1 0 3 19 Penn* 2-4 0-1 1-3 1-2-3 1 5 7 1 0 2 22 Florida State* 2-6 0-0 0-0 0-1-1 1 4 2 1 0 2 22 Elorida State* 2-6 0-0 0-0 0-3-3 3 4 4 2 0 4 26 20 20 at Virginia* 2-3 1-2 5-7 0-2-2 4 10 3 2 0 2 20 at Virginia Tech* 6-10 2-3 2-3 3-0-3 4 16 6 4 0 3 24 at Clemson* 1-4 0-1 0-0 1-0-1 4 2 3 7 0 2 22 22 22 23 23 2-3 3-0-3 4 16 6 4 0 3 24 at Clemson* 1-4 0-1 0-0 1-0-1 4 2 3 7 0 2 22 22 24 34 4 1-5 1-2 1-2-3 1 18 8 1 0 4 30 30 Miami* 5-8 3-5 0-0 0-0-0 3 13 3 4 0 0 20 21 21 24 3-4 0-1-1 3 3 3 4 0 0 20 21 22 34 26-8 3 15 4 3 0 1 25 33 34 35 34 35 35 35 3	High Point*	3-6	0-2	5-6	0-2-2	2	11	6	2	0	1	27	
at Saint Louis*	UNC Asheville*	3-7	0-2	0-1	0-3-3	2	6	8	1	0	2	26	
Rutgers* 2-6 0-2 2-3 0-4-4 0 6 9 0 1 2 25 Dayton* 2-4 0-1 1-3 1-2-3 1 5 7 1 0 3 19 Penn* 2-4 0-1 0-0 0-1-1 1 4 2 1 0 2 22 Florida State* 2-6 0-0 0-0 0-3-3 3 4 4 2 0 0 4 26 Virginia* 2-3 1-2 5-7 0-2-2 4 10 3 2 0 2 20 at Virginia Tech* 6-10 2-3 2-3 3-0-3 4 16 6 4 0 3 24 at Clemson* 1-4 0-1 0-0 1-0-1 4 2 3 7 0 2 22 Georgia Tech* 2-5 1-2 2-5 0-5-5 2 7 4 4 0 1 26 at Wake Forest* 5-8 2-4 3-4 0-1-1 3 15 5 3 1 3 21 at Arizona* 8-14 1-5 1-2 1-2-3 1 18 8 1 0 4 30 Miami* 5-8 3-5 0-0 0-0-0 3 21 7 1 0 1 31 at Duke* 6-12 0-2 3-4 2-6-8 3 15 4 3 0 1 25 Wake Forest* 3-7 1-2 0-0 0-2-2 1 7 6 2 0 0 20 At NC State* 3-7 1-2 0-0 0-2-2 1 7 6 2 0 0 20 At NC State* 3-7 1-2 0-0 0-2-2 1 7 6 2 0 0 23 At NC State* 3-7 1-2 0-1 0-2-2 1 7 6 2 0 0 23 At Boston College* 4-6 1-2 4-4 1-5-6 3 13 7 3 0 1 33 NC State* 2-5 1-2 0-1 2-2-4 3 5 5 1 0 1 20 At Manyland* 3-7 1-2 0-1 1-4-5 4 7 9 1 0 0 23 At Maryland* 3-7 1-2 0-1 1-4-5 4 7 9 1 0 0 23 At Maryland* 3-7 1-2 0-1 1-4-5 4 7 9 1 0 0 23 At Georgia Tech 2-6 0-2 2-2 1-1-2 3 6 8 3 0 1 25 Duke 4-8 0-1 4-5 0-1-1 5 12 5 1 0 1 29 vs. FSU (ACC)* 4-9 0-3 2-2 2-2-4 1 10 8 1 0 1 30 vs. EKU (NCAA)* 5-9 2-2 0-1 0-4-4 2 12 7 2 0 1 23 vs. Mich St (NCAA)* 5-9 2-2 0-1 0-4-4 2 12 7 2 0 1 23 vs. Mich St (NCAA)* 5-9 2-2 0-1 0-4-4 2 12 7 2 0 1 23 vs. Mich St (NCAA)* 5-9 2-2 0-1 0-4-4 2 12 7 2 0 1 23 vs. Mich St (NCAA)* 5-9 0-2 0-0 0-1 2-5-7 2 4 4 4 1 1 3 32	Florida Atlantic*	5-6	0-0	1-2	0-0-0	0		8		0	4	19	
Dayton*	at Saint Louis*	4-11	2-3	2-2	1-7-8	1	12	8	2	1	1	33	
Dayton*	Rutgers*	2-6	0-2	2-3	0-4-4	0	6	9	0	1	2	25	
Penn*		2-4	0-1	1-3	1-2-3	1	5	7	1	0	3	19	
Virginia* 2-3 1-2 5-7 0-2-2 4 10 3 2 0 2 20 at Virginia Tech* 6-10 2-3 2-3 3-0-3 4 16 6 4 0 3 24 at Clemson* 1-4 0-1 0-0 1-0-1 4 2 3 7 0 2 22 Georgia Tech* 2-5 1-2 2-5 0-5-5 2 7 4 4 0 1 26 at Wake Forest* 5-8 2-4 3-4 0-1-1 3 15 5 3 1 3 21 at Alizona* 8-14 1-5 1-2 1-2-3 1 18 8 1 0 4 30 Miami* 5-8 3-5 0-0 0-0-0 3 21 7 1 0 1 31 at NC State* 8-12 2-4 3-4 0-0-0 3 <t< td=""><td></td><td>2-4</td><td>0-1</td><td>0-0</td><td>0-1-1</td><td>1</td><td>4</td><td>2</td><td>1</td><td>0</td><td>2</td><td>22</td></t<>		2-4	0-1	0-0	0-1-1	1	4	2	1	0	2	22	
Virginia* 2-3 1-2 5-7 0-2-2 4 10 3 2 0 2 20 at Virginia Tech* 6-10 2-3 2-3 3-0-3 4 16 6 4 0 3 24 at Clemson* 1-4 0-1 0-0 1-0-1 4 2 3 7 0 2 22 Georgia Tech* 2-5 1-2 2-5 0-5-5 2 7 4 4 0 1 26 at Wake Forest* 5-8 2-4 3-4 0-1-1 3 15 5 3 1 3 21 at Arizona* 8-14 1-5 1-2 1-2-3 1 18 8 1 0 4 30 Miami** 5-8 3-5 0-0 0-0-0 3 21 7 1 0 1 31 at Duke* 6-12 0-2 3-4 2-6-8 3 1	Florida State*	2-6	0-0	0-0	0-3-3	3	4	4	2	0	4	26	
at Clemson* 1-4 0-1 0-0 1-0-1 4 2 3 7 0 2 22 Georgia Tech* 2-5 1-2 2-5 0-5-5 2 7 4 4 0 1 26 at Wake Forest* 5-8 2-4 3-4 0-1-1 3 15 5 3 1 3 21 at Arizona* 8-14 1-5 1-2 1-2-3 1 18 8 1 0 4 30 Mismi* 5-8 3-5 0-0 0-0-0 3 13 3 4 0 0 20 at NC State* 8-12 2-4 3-4 0-0-0 3 21 7 1 0 1 31 at Duke* 6-12 0-2 3-4 2-6-8 3 15 4 3 0 1 25 Wake Forest* 3-7 1-2 0-0 0-2-2 1 7 6 2 <td>Virginia*</td> <td>2-3</td> <td>1-2</td> <td>5-7</td> <td>0-2-2</td> <td>4</td> <td>10</td> <td>3</td> <td>2</td> <td>0</td> <td>2</td> <td>20</td>	Virginia*	2-3	1-2	5-7	0-2-2	4	10	3	2	0	2	20	
at Clemson* 1-4 0-1 0-0 1-0-1 4 2 3 7 0 2 22 Georgia Tech* 2-5 1-2 2-5 0-5-5 2 7 4 4 0 1 26 at Wake Forest* 5-8 2-4 3-4 0-1-1 3 15 5 3 1 3 21 at Arizona* 8-14 1-5 1-2 1-2-3 1 18 8 1 0 4 30 Mismi* 5-8 3-5 0-0 0-0-0 3 13 3 4 0 0 20 at NC State* 8-12 2-4 3-4 0-0-0 3 21 7 1 0 1 31 at Duke* 6-12 0-2 3-4 2-6-8 3 15 4 3 0 1 25 Wake Forest* 3-7 1-2 0-0 0-2-2 1 7 6 2 <td>at Virginia Tech*</td> <td>6-10</td> <td>2-3</td> <td>2-3</td> <td>3-0-3</td> <td>4</td> <td>16</td> <td>6</td> <td>4</td> <td>0</td> <td>3</td> <td>24</td>	at Virginia Tech*	6-10	2-3	2-3	3 -0-3	4	16	6	4	0	3	24	
at Wake Forest* 5-8 2-4 3-4 0-1-1 3 15 5 3 1 3 21 at Arizona * 8-14 1-5 1-2 1-2-3 1 18 8 1 0 4 30 Miami* 5-8 3-5 0-0 0-0-0 3 13 3 4 0 0 20 at NC State* 8-12 2-4 3-4 0-0-0 3 21 7 1 0 1 31 at Duke* 6-12 0-2 3-4 2-6-8 3 15 4 3 0 1 25 Wake Forest* 3-7 1-2 0-0 0-2-2 1 7 6 2 0 0 21 Virginia Tech* 6-14 1-4 0-2 1-2-3 3 13 5 1 0 0 39 at Boston College* 4-6 1-2 4-4 1-5-6 3		1-4	0-1	0-0	1-0-1	4	2	3	7	0	2	22	
at Wake Forest* 5-8 2-4 3-4 0-1-1 3 15 5 3 1 3 21 at Arizona * 8-14 1-5 1-2 1-2-3 1 18 8 1 0 4 30 Miami* 5-8 3-5 0-0 0-0-0 3 13 3 4 0 0 20 at NC State* 8-12 2-4 3-4 0-0-0 3 21 7 1 0 1 31 Wake Forest* 3-7 1-2 0-0 0-2-2 1 7 6 2 0 0 25 Wake Forest* 3-7 1-2 0-0 0-2-2 1 7 6 2 0 0 25 Wirginia Tech* 6-14 1-4 0-2 1-2-3 3 13 5 1 0 0 39 at Boston College* 4-6 1-2 4-4 1-5-6 3	Georgia Tech*	2-5	1-2	2-5	0-5-5	2	7	4	4	0	1	26	
Miami* 5-8 3-5 0-0 0-0-0 3 13 3 4 0 0 0 20 at NC State* 8-12 2-4 3-4 0-0-0 3 21 7 1 0 1 31 at Duke* 6-12 0-2 3-4 2-6-8 3 15 4 3 0 1 25 Wake Forest* 3-7 1-2 0-0 0-2-2 1 7 6 2 0 0 21 Virginia Tech* 6-14 1-4 0-2 1-2-3 3 13 5 1 0 0 39 at Boston College* 4-6 1-2 4-4 1-5-6 3 13 7 3 0 1 33 NC State* 2-5 1-2 0-1 2-2-4 3 5 5 1 0 1 20 at Maryland* 3-7 1-2 0-1 1-4-5 4 7 9 1 0 0 23 at Georgia Tech 2-6 0-2 2-2 1-1-2 3 6 8 3 0 1 25 Duke 4-8 0-1 4-5 0-1-1 5 12 5 1 0 1 29 vs. FSU (ACC)* 4-8 0-2 6-6 0-4-4 1 14 8 2 0 3 29 vs. BC (ACC)* 4-9 0-3 2-2 2-2-4 1 10 8 1 0 1 31 vs. NC State (ACC)* 5-10 0-1 3-4 1-3-4 2 13 4 1 0 1 30 vs. EKU (NCAA)* 5-9 2-2 0-1 0-4-4 2 12 7 2 0 1 23 vs. Mich St (NCAA)* 5-9 2-2 0-1 0-4-4 2 12 7 2 0 1 23 vs. Mich St (NCAA)* 2-10 0-3 0-1 2-5-7 2 4 4 1 1 3 3 2		5-8	2-4	3-4	0-1-1	3	15	5	3	1	3	21	
at NC State* 8-12 2-4 3-4 0-0-0 3 21 7 1 0 1 31 at Duke* 6-12 0-2 3-4 2-6-8 3 15 4 3 0 1 25 Wake Forest* 3-7 1-2 0-0 0-2-2 1 7 6 2 0 0 21 Virginia Tech* 6-14 1-4 0-2 1-2-3 3 13 5 1 0 0 39 at Boston College* 4-6 1-2 4-4 1-5-6 3 13 7 3 0 1 33 NG State* 2-5 1-2 0-1 2-2-4 3 5 5 1 0 0 20 at Maryland* 3-7 1-2 0-1 1-4-5 4 7 9 1 0 0 23 at Georgia Tech 2-6 0-2 2-2 1-1-2 3	at Arizona *	8-14	1-5	1-2	1-2-3		18		1	0	4	30	
at Duke* 6-12 0-2 3-4 2-6-8 3 15 4 3 0 1 25 Wake Forest* 3-7 1-2 0-0 0-2-2 1 7 6 2 0 0 21 Virginia Tech* 6-14 1-4 0-2 1-2-3 3 13 5 1 0 0 39 at Boston College* 4-6 1-2 4-4 1-5-6 3 13 7 3 0 1 33 NC State* 2-5 1-2 0-1 2-2-4 3 5 5 1 0 1 20 at Maryland* 3-7 1-2 0-1 1-4-5 4 7 9 1 0 0 20 at Georgia Tech 2-6 0-2 2-2 1-1-2 3 6 8 3 0 1 25 Duke 4-8 0-1 4-5 0-1-1 5 12 </td <td>Miami*</td> <td>5-8</td> <td>3-5</td> <td>0-0</td> <td>0-0-0</td> <td>3</td> <td>13</td> <td>3</td> <td>4</td> <td>0</td> <td>0</td> <td>20</td>	Miami*	5-8	3-5	0-0	0-0-0	3	13	3	4	0	0	20	
Wake Forest* 3-7 1-2 0-0 0-2-2 1 7 6 2 0 0 21 Virginia Tech* 6-14 1-4 0-2 1-2-3 3 13 5 1 0 0 39 at Boston College* 4-6 1-2 4-4 1-5-6 3 13 7 3 0 1 33 NC State* 2-5 1-2 0-1 2-2-4 3 5 5 1 0 1 20 at Maryland* 3-7 1-2 0-1 1-4-5 4 7 9 1 0 0 23 at Georgia Tech 2-6 0-2 2-2 1-1-2 3 6 8 3 0 1 25 Duke 4-8 0-1 4-5 0-1-1 5 12 5 1 0 1 29 vs. ESU (ACC)* 4-8 0-2 6-6 0-4-4 1 <td< td=""><td>at NC State*</td><td>8-12</td><td>2-4</td><td>3-4</td><td>0-0-0</td><td>3</td><td>21</td><td>7</td><td>1</td><td>0</td><td>1</td><td>31</td></td<>	at NC State*	8 -12	2-4	3-4	0-0-0	3	21	7	1	0	1	31	
Virginia Tech* 6-14 1-4 0-2 1-2-3 3 13 5 1 0 0 39 at Boston College* 4-6 1-2 4-4 1-5-6 3 13 7 3 0 1 33 NC State* 2-5 1-2 0-1 2-2-4 3 5 5 1 0 1 20 at Maryland* 3-7 1-2 0-1 1-4-5 4 7 9 1 0 0 23 at Georgia Tech 2-6 0-2 2-2 1-1-2 3 6 8 3 0 1 25 Duke 4-8 0-1 4-5 0-1-1 5 12 5 1 0 1 29 vs. ESU (ACC)* 4-8 0-2 6-6 0-4-4 1 14 8 2 0 3 29 vs. BC (ACC)* 4-9 0-3 2-2 2-2-24 1	at Duke*	6-12	0-2	3-4	2-6-8	3	15	4		0	1		
at Boston College* 4-6 1-2 4-4 1-5-6 3 13 7 3 0 1 33 NC State* 2-5 1-2 0-1 2-2-4 3 5 5 1 0 1 20 at Maryland* 3-7 1-2 0-1 1-4-5 4 7 9 1 0 0 23 at Georgia Tech 2-6 0-2 2-2 1-1-2 3 6 8 3 0 1 25 Duke 4-8 0-1 4-5 0-1-1 5 12 5 1 0 1 29 vs. FSU (ACC)* 4-8 0-2 6-6 0-4-4 1 14 8 2 0 3 29 vs. BC (ACC)* 4-9 0-3 2-2 2-2-4 1 10 8 1 0 1 30 vs. ISC (MCAC)* 5-10 0-1 3-4 1-3-4 2	Wake Forest*	3-7	1-2	0-0	0-2-2	1	7	6	2	0	0	21	
NC State* 2-5 1-2 0-1 2-2-4 3 5 5 1 0 1 20 at Maryland* 3-7 1-2 0-1 1-4-5 4 7 9 1 0 0 23 at Georgia Tech 2-6 0-2 2-2 1-1-2 3 6 8 3 0 1 25 Duke 4-8 0-1 4-5 0-1-1 5 12 5 1 0 1 29 vs. FSU (ACC)* 4-8 0-2 6-6 0-4-4 1 14 8 2 0 3 29 vs. BC (ACC)* 4-9 0-3 2-2 2-2-4 1 10 8 1 0 1 31 vs. NC State (ACC)* 5-10 0-1 3-4 1-3-4 2 13 4 1 0 1 30 vs. EKU (NCAA)* 5-9 2-2 0-1 0-4-4 2 12 7 2 0 1 23 vs. Mich St (NCAA)* 6-10 3-5 5-6 2-3-5 2 20 8 1 0 1 36 vs. USC (NCAA)* 2-10 0-3 0-1 2-5-7 2 4 4 1 1 3 32	Virginia Tech*	6-14		0-2						0	0		
at Maryland* 3-7 1-2 0-1 1-4-5 4 7 9 1 0 0 23 at Georgia Tech 2-6 0-2 2-2 1-1-2 3 6 8 3 0 1 25 Duke 4-8 0-1 4-5 0-1-1 5 12 5 1 0 1 25 vs. FSU (ACC)* 4-8 0-2 6-6 0-4-4 1 14 8 2 0 3 29 vs. BC (ACC)* 4-9 0-3 2-2 2-2-4 1 10 8 1 0 1 31 vs. NC State (ACC)* 5-10 0-1 3-4 1-3-4 2 13 4 1 0 1 30 vs. Mich St (NCAA)* 6-9 2-2 0-1 0-4-4 2 12 7 2 0 1 36 vs. Mich St (NCAA)* 6-10 3-5 5-6 2-3-5 <t< td=""><td>at Boston College*</td><td>4-6</td><td>1-2</td><td>4-4</td><td>1-5-6</td><td>3</td><td>13</td><td>7</td><td>3</td><td>0</td><td>1</td><td>33</td></t<>	at Boston College*	4-6	1-2	4-4	1-5-6	3	13	7	3	0	1	33	
at Georgia Tech 2-6 0-2 2-2 1-1-2 3 6 8 3 0 1 25 Duke 4-8 0-1 4-5 0-1-1 5 12 5 1 0 1 29 vs. FSU (ACC)* 4-8 0-2 6-6 0-4-4 1 14 8 2 0 3 29 vs. BC (ACC)* 4-9 0-3 2-2 2-2-4 1 10 8 1 0 1 31 vs. NC State (ACC)* 5-10 0-1 3-4 1-3-4 2 13 4 1 0 1 30 vs. EKU (NCAA)* 5-9 2-2 0-1 0-4-4 2 12 7 2 0 1 30 vs. Mich St (NCAA)* 6-10 3-5 5-6 2-3-5 2 20 8 1 0 1 36 vs. USC (NCAA)* 2-10 0-3 0-1 2-5-7 <	NC State*	2-5	1-2	0-1	2-2-4	3	5	5	1	0	1	20	
at Georgia Tech 2-6 0-2 2-2 1-1-2 3 6 8 3 0 1 25 Duke 4-8 0-1 4-5 0-1-1 5 12 5 1 0 1 29 vs. FSU (ACC)* 4-8 0-2 6-6 0-4-4 1 14 8 2 0 3 29 vs. BC (ACC)* 4-9 0-3 2-2 2-2-4 1 10 8 1 0 1 31 vs. NC State (ACC)* 5-10 0-1 3-4 1-3-4 2 13 4 1 0 1 30 vs. EKU (NCAA)* 5-9 2-2 0-1 0-4-4 2 12 7 2 0 1 36 vs. Mich St (NCAA)* 6-10 3-5 5-6 2-3-5 2 20 8 1 0 1 36 vs. USC (NCAA)* 2-10 0-3 0-1 2-5-7 <	at Maryland*	3-7		0-1	1-4-5		7			0	0		
vs. FSU (ACC)* 4-8 0-2 6-6 0-4-4 1 14 8 2 0 3 29 vs. BC (ACC)* 4-9 0-3 2-2 2-2-4 1 10 8 1 0 1 31 vs. NC State (ACC)* 5-10 0-1 3-4 1-3-4 2 13 4 1 0 1 30 vs. EKU (NCAA)* 5-9 2-2 0-1 0-4-4 2 12 7 2 0 1 36 vs. Mich St (NCAA)* 6-10 3-5 5-6 2-3-5 2 2 20 8 1 0 1 36 vs. USC (NCAA)* 2-10 0-3 0-1 2-5-7 2 4 4 1 1 3 32		2-6	0-2	2-2	1-1-2	3		8	3	0	1	25	
vs. BC (ACC)* 4-9 0-3 2-2 2-2-4 1 10 8 1 0 1 31 vs. NC State (ACC)* 5-10 0-1 3-4 1-3-4 2 13 4 1 0 1 30 vs. EKU (NCAA)* 5-9 2-2 0-1 0-4-4 2 12 7 2 0 1 36 vs. Mich St (NCAA)* 6-10 3-5 5-6 2-3-5 2 20 8 1 0 1 36 vs. USC (NCAA)* 2-10 0-3 0-1 2-5-7 2 4 4 1 1 3 32	Duke	4-8	0-1	4-5	0-1-1	5	12	5	1	0	1	29	
vs. BC (ACC)* 4-9 0-3 2-2 2-2-4 1 10 8 1 0 1 31 vs. NC State (ACC)* 5-10 0-1 3-4 1-3-4 2 13 4 1 0 1 30 vs. EKU (NCAA)* 5-9 2-2 0-1 0-4-4 2 12 7 2 0 1 36 vs. Mich St (NCAA)* 6-10 3-5 5-6 2-3-5 2 20 8 1 0 1 36 vs. USC (NCAA)* 2-10 0-3 0-1 2-5-7 2 4 4 1 1 3 32	vs. FSU (ACC)*	4-8	0-2	6 -6	0-4-4	1	14	8	2	0	3	29	
vs. NC State (ACC)* 5-10 0-1 3-4 1-3-4 2 13 4 1 0 1 30 vs. EKU (NCAA)* 5-9 2-2 0-1 0-4-4 2 12 7 2 0 1 23 vs. Mich St (NCAA)* 6-10 3-5 5-6 2-3-5 2 20 8 1 0 1 36 vs. USC (NCAA)* 2-10 0-3 0-1 2-5-7 2 4 4 1 1 3 32	vs. BC (ACC)*	4-9	0-3	2-2	2-2-4	1	10	8	1	0	1	31	
vs. Mich St (NCAA)* 6-10 3-5 5-6 2-3-5 2 20 8 1 0 1 36 vs. USC (NCAA)* 2-10 0-3 0-1 2-5-7 2 4 4 1 1 3 32	vs. NC State (ACC)*	5-10	0-1	3-4	1-3-4	2	13	4	1	0	1	30	
vs. Mich St (NCAA)* 6-10 3-5 5-6 2-3-5 2 20 8 1 0 1 36 vs. USC (NCAA)* 2-10 0-3 0-1 2-5-7 2 4 4 1 1 3 32		5-9	2-2	0-1	0-4-4	2	12	7	2	0	1	23	
vs. USC (NCAA)* 2-10 0-3 0-1 2-5-7 2 4 4 1 1 3 32		6-10		5-6	2-3-5	2	20	8	1	0	1	36	
vs. G'town (NCAA)* 2-9 1-4 0-0 0-0-0 3 5 6 5 0 1 40		2-10	0-3	0-1	2-5-7	2	4	4	1	1	3	32	
	vs. G'town (NCAA)*	2-9	1-4	0-0	0-0-0	3	5	6	5	0	1	40	








Player Profiles Tv Lawson







McDonald's and Parade All-America selection • Had 17 points and six assists in Nike Hoop Summit • Also played soccer for one year at Oak Hill • Most Valuable Player at Oak Hill in 2005 • Most Valuable Player at World Juniors Tournament in France in June 2005 • Attended Bishop McNamara High School in Forestville, Md., for two



2006-07 ACC ASSIST/TURNOVER RATIO LEADERS

	Player	Ast.	TO	Ratio
	1. Ty Lawson, Fr., UNC	213	83	2.6
L	2. Cliff Hammonds, Jr., Clem.	147	59	2.5
	3. Jamon Gordon, Sr., VT	154	77	2.0
P	4. Eric Hayes, Fr., Md.	132	72	1.8
d	5. Denis Clemente, So., UM	89	50	1.8
	1.0			

Jim Hawkins/IC



PERSONALITY PROFILE

Hobbies: Basketball and shopping Favorite video game: Grand Theft Auto Favorite food: Fettuccini Alfredo

The best-tasting food I make is: Spaghetti Favorite TV shows: Spongebob and The

resh Prince of Bel Air

Nobody can believe I watch: Entourage
Favorite website: Boxden.com

Favorite movie: Love Don't Cost a Thing
Favorite musical performers: Lil' Wayne
Number of songs on my iPod: Over 1,000
Nobody can believe I listen to: Paula

f I could spend three hours doing anything, it would be: Chilling with friends at

My best friend on another college team: Joel Barkers

If I could play another sport at Carolina, it would be: Soccer

chose my jersey number because: Marcus Ginyard has No. 1

The best player I've ever guarded: LeBron

My greatest sports moment: When we wor

Favorite shot I've hit in a game: Whenever

pretended to be (this player) as a kid:

got started playing basketball: At age 8 pecause of my dad.

Favorite NBA player: LeBron James

Favorite NBA team: Phoenix Suns
Favorite former Carolina basketball player:

Shammond Williams
This summer I worked on this part of my

game: Shooting
To get ready for games, I like to: Listen to

Paula Deana

did this for fun this summer: Chilled with

my best friend, KD

My favorite class: Psychology, because the

professor is funny
Talent I have outside of basketball: Every-

Non-basketball skill (or activity) I wish I

could do better: Rapping
Person in history I'd most like to meet: Ben Franklin...Always wondered what he was

Person I admire the most and why: My

The best advice I ever received: "It's my

world." - KD

My most prized possession is: Everything

Post-school ambitions: NBA and being


My SportsCenter dream highlight would be: Dunking on somebody, shattering the glass and then running into the crowd. Then the announcer starts to play, "Superman Dat," and everybody starts to do the dance.

The best thing about going to school at Carolina is: The fans

The best part about being a Tar Heel bas-ketball player is: Being a part of tradition The best thing about Coach Williams is: His awkward comedy

2006-07 ACC ALL-FRESHMAN TEAM

Player Team Brandan Wright UNC UNC Tv Lawson Javaris Crittenton Ga. Tech **Brandon Costner** NC State Jon Scheyer Duke








Alex Stepheson





ALEX STEPHESON

Forward | 6-9 | 235 | Sophomore Stephen Los Angeles, Calif. | Harvard-Westlake HS









THE STEPHESON FILE

Full Name:
Arthur Alex Stepheson
Born:

Aug. 7, 1987, in Los Angeles, Calif. *Parents:*

Art & Diane Stepheson
Prep Coach:
Greg Hilliard
Major:
Undeclared

NOTING STEPHESON

Impressive young player who should see a significant increase in playing time this year • Solid defender, rebounder and shot blocker • Working to become as comfortable on the offensive end as on the defensive end of the floor.

FRESHMAN SEASON (2006-07)


Played in all 36 games • Averaged 6.4 minutes per contest • Scored in 21 games • Scored eight points against Penn and UNC Asheville • Made 4 of 6 shots from the floor against UNCA • Followed that outing with six points and five rebounds against Florida Atlantic • Scored six first-half points in a span of four minutes against Rutgers • Had six rebounds and two blocks against Dayton • Had eight points and two blocks vs. Penn • Had a season-high six rebounds against

Gardner-Webb, UNC Asheville and Dayton • Had five rebounds in the win at Clemson • Grabbed a season-high eight rebounds and scored three points in win at Wake Forest • Scored a season-high 10 points on 5 of 7 shooting from the floor in the win at Arizona • Scored eight of his 10 points in the opening half as the Tar Heels built an 18-point lead • Added six rebounds • Season-high three blocked shots

against Wake Forest on Feb. 10 • Had six rebounds in eight minutes in the NCAA regional final vs. Georgetown • That was his best rebounding effort since the Arizona game and his longest stint since Feb. 10.

PREP/ PERSONAL

Grabbed 20 or more rebounds in 16 games as a senior at Harvard-Westlake High School in North Hollywood • Fourthteam Parade All-America selection • Averaged 20.4 points and 17.8 rebounds as a







						STEPHES	ON'S CA	REER STA	ATISTIC	s									
YEAR	GP-GS	MIN	AVG	FGM-A	PCT	3FGM-A	PCT	FTM-A	PCT	OFF	DEF	REB	AVG	Α	TO	В	S	PTS	AVG
2006-07	38-0	242	6.4	30-60	50.0	0-0	_	18-35	51.4	30	54	84	2.2	3	16	12	1	78	2.1
						STEPHESON	i'S CARI	ER ACC S	STATIST	TICS									
YEAR	GP-GS	MIN	AVG	FGM-A	PCT	3FGM-A	PCT	FTM-A	PCT	OFF	DEF	REB	AVG	Α	TO	В	S	PTS	AVG
2006-07	16-0	87	5.4	6-16	37.5	0-0	_	3-8	37.5	8	21	29	1.8	2	5	5	0	15	0.9





Player Profiles Alex Stepheson








ALEX STEPHESON, GAME-BY-GAME 2006-07 3FG REB PTS vs. Sacred Heart vs. Winthrop 0-0 0-1-1 Gardner-Webb 1-5-6 0-0 0-1-1 vs. Gonzaga 0-0 vs. Tennessee Ohio State 0-0 0-1-1 0-0-0 Kentucky High Point 2-2-4 **3**-1-4 0-2 2-4 0-0 UNC Asheville Florida Atlantic 4-6 0-0 **3**-3-6 2-3-5 0-0-0 at Saint Louis 0-0 1-2 0-0 Rutgers 3-4 2-4 2-2-4 2-4-6 Dayton 0-0 2-2 0-0 0-0 1-0-1 Penn Florida State 0-0 1-1-2 1-0-1 Virginia at Virginia Tech at Clemson 0-0 0-0 0-0 0-1-1 0-5-5 Georgia Tech at Wake Forest 0-1 0-0 0-0 2-**6-8** 2-4-6 1-3-4 0-0 1-2 0-0 at Arizona Miami 10 at NC State 0-0 0-0-0 0-0 0-0 0-0 at Duke 0-0-0 0-0 0-0 1-3-4 0-0-0 Wake Forest Virginia Tech at Boston College NC State 0-0 0-0 0-0-0 0-1-1 at Maryland 1-0-1 0-0 0-0-0 at Georgia Tech 0-0 0-0 Duke vs. FSU (ACC) 0-0 0-0-0 1-1-2 0-0 0-0 vs. BC (ACC) vs. NC State (ACC) vs. EKU (NCAA) 0-0 0-0 0-0 0-0-0 0-0 0-0 0-0 0-1-1 0-1-1 0-0 vs. Mich St (NCAA) vs. USC (NCAA) 0-0 0-1 vs. G'town (NCAA)

Chicago after he had 15 points and six rebounds • Averaged 17.0 points, 14.4 rebounds and 3.9 blocks as a junior • Led Harvard-Westlake to 26-4 mark and Califor-

nia Southern Sectional title in 2005
• Lost in 2005 state title game by a single point • Last name is pronounced STEEVIS-son.

STEPHESON PERSONALITY PROFILE
Hobbies: Table tennis, texting and bowling
Favorite video games: Table Tennis and MLB 2007
Favorite food: Mom's pork chops
The best-tasting food I make is: T.V. dinners
Favorite TV shows: WWE, Meerkat Manor, Reno 911, Cops and Secrets of the Croc
Nobody can believe I watch: The Justice League
Favorite website: youtube.com
Favorite movie: Above the Rim
Favorite musical performers: The Game, Dr. Dre and Xzibit
Number of songs on my iPod: The max you can have
If I could spend three hours doing anything, it would be: Watching Animal Planet
My best friend on another college team: Bryce Taylor (Oregon)
If I could play another sport at Carolina, it would be: Football
I chose my jersey number because: 32 is a great number
The best player I've ever guarded: Dwight Howard
My greatest sports moment: Ninth grade game winning shot
I pretended to be (this player) as a kid: Kevin Garnett
I got started playing basketball: At 4, my dad got me started
Favorite NBA player: Amare Stoudemire
Favorite NBA team: The Clippers
Favorite former Carolina basketball player: Rasheed Wallace
This summer I worked on this part of my game: Jumpers, post moves and defense
To get ready for games, I like to: Be alone
I did this for fun this summer: Sleep
Talents I have outside of basketball: Video games, texting, and eating
Non-basketball skill (or activity) I wish I could do better: Table tennis
People I admire the most: My parents
The best advice I ever received: Work hard
My most prized possessions are: Basketball and video games
Post-school ambitions: Basketball, race car driving and WWE wrestler
My SportsCenter dream highlight would be: Dunking on Shaq
The best thing about going to school at Carolina is: The baskeball
The best thing about Coach Williams is: He's motivating








4-TIME
NGAA
CHAMPS
38





DEON THOMPSON

Forward | 6-8 | 240 | Sophomore Torrance, Calif. | Torrance HS











Jim Hawkins

THE THOMPSON FILE

Full Name:
Deon Marshall Thompson
Born:

Sept. 16, 1988, in Torrance, Calif.

Mother:
Pat Thompson

Prep Coach:

George Tachibana *Major:*Undeclared

FRESHMAN SEASON (2006-07)


Made 14 of his last 19 shots from the floor over the last six games • Shot 55.8 percent from the floor • Eleven of his last 16 rebounds came on the offensive glass • Scored in double figures twice – 14 at Arizona and in the NCAA

Tournament vs. Georgetown • Scored nine points against High Point, his highest output off the bench until the Georgetown game • Scored six points in nine minutes (3 of 4 from the floor) in the win over Ohio State, then the No. 1 ranked team in the coaches poll • Grabbed five rebounds in the win

over Tennessee • Had eight points and three assists against Florida Atlantic • Had seven points and three rebounds against Rutgers • Blocked two shots and had two steals against Dayton • Scored eight points, including six straight UNC points in a key second-half run, in the win over Virginia • The Cavaliers led 46-41 before Thompson scored three straight UNC bas-

NOTING THOMPSON

Powerful young big man with an array of offensive skills • Still a relative newcomer to the game of basketball • Expected to play a big role along the Tar Heel frontline • Working hard to become more of a defensive presence • Should team with Tyler Hansbrough and Alex Stepheson to form a formidable frontcourt • Played for Team USA this past summer in the Under 19 World Championships in Serbia, where he was the team's third-leading scorer (10.0 ppg) and the leading rebounder (6.1) • Had 18 points and 13 rebounds in the semifinal win over France, 17 points in an earlier game against Lithuania and 16 in the gold medal loss to host Serbia • Led the team in scoring in the last two medal-round games • Shot 56.3 percent from the floor in the nine games, eight of which the USA won.



				_															
						THOMPSO	N'S CA	REER ST	ATISTI	CS									
YEAR	GP-GS	MIN	AVG	FGM-A	PCT	3FGM-A	PCT	FTM-A	PCT	OFF	DEF	REB	AVG	Α	то	В	S	PTS	AVG
2006-07	38-1	473	12.4	77-138	55.8	0-0		24-37	64.9	40	53	93	2.4	16	36	17	18	178	4.7
					TH	IOMPSON'	S CARE	ER ACC	STATIS	STICS									
YEAR	GP-GS	MIN	AVG	FGM-A	PCT	3FGM-A	PCT	FTM-A	PCT	OFF	DEF	REB	AVG	Α	TO	В	S	PTS	AVG
2006-07	16-0	203	12.7	30-61	49.2	0-0	_	7-13	53.8	15	19	34	2.1	6	12	8	11	67	4.2





Player Profiles **Deon Thompson**








DEON THOMPSON, GAME-BY-GAME

2006-07	
Game FG 3FG FT REB PF PTS A TO BLK STL	MP
vs. Sacred Heart 0-3 0-0 0-0 1-2-3 1 0 1 2 0 0	7
vs. Winthrop 2-3 0-0 0-0 0-1-1 0 4 0 0 0 0	7
Gardner-Webb 2-4 0-0 1-2 1-3-4 2 5 1 2 1 0	11
vs. Gonzaga 1-2 0-0 2-2 2-1-3 0 4 0 0 0 0	8
vs. Tennessee 1-2 0-0 0-0 1-4-5 1 2 0 2 0 0	10
Ohio State 3-4 0-0 0-0 1-1-2 1 6 0 1 1 0	9
Kentucky 2-5 0-0 0-0 2-2-4 1 4 0 0 0 0	11
High Point 2-2 0-0 5-6 0-2-2 1 9 0 1 0 0	16
UNC Asheville 2-5 0-0 0-0 2-1-3 2 4 1 0 0 0	15
Florida Atlantic 3-4 0-0 2-2 0-2-2 3 8 3 3 0 1	21
at Saint Louis 2-3 0-0 0-0 0-0-0 0 4 0 1 0 0	7
Rutgers 3-6 0-0 1-2 1-2-3 3 7 1 0 1 1	14
Dayton 0-2 0-0 2-2 0-2-2 4 2 1 4 2 2	14
Penn 2-3 0-0 2-3 1-1-2 3 6 0 1 0 0	12
Florida State 1-1 0-0 2-2 0-0-0 2 4 0 1 0 1	16
Virginia 4-8 0-0 0-0 3-1-4 0 8 0 1 2 2	13
at Virginia Tech 3-3 0-0 0-2 0-0-0 2 6 0 0 0 0	10
at Clemson 3-6 0-0 1-1 1-1-2 1 7 2 0 0 1	13
Georgia Tech 1-2 0-0 0-0 2-0-2 0 2 1 2 1 3	13
at Wake Forest 1-1 0-0 0-0 0-1-1 3 2 0 0 0 0	14
at Arizona* 7-8 0-0 0-1 1-5-6 4 14 0 0 1 1	23
Miami 3-4 0-0 0-0 0-4-4 1 6 0 0 1 0	15
at NC State 1-2 0-0 0-0 0-1-1 2 2 0 2 0 1	12
at Duke 0-1 0-0 0-0 0-0-0 2 0 0 1 2 0	8
Wake Forest 3-8 0-0 0-2 3-4- 7 3 6 1 2 0 1	20
Virginia Tech 1-2 0-0 2-2 0-2-2 2 4 0 0 0 0	13
at Boston College 2-6 0-0 1-2 3-0-3 2 5 1 2 0 1	12
NC State 3-6 0-0 0-0 3-2-5 0 6 0 0 1 0	12
at Maryland 2-4 0-0 0-0 0-0-0 4 4 0 1 1 0	11
at Georgia Tech 1-3 0-0 1-2 0-1-1 0 3 1 0 0 0	8
Duke 1-4 0-0 0-0 0-2-2 1 2 0 0 0 1	13
FSU (ACC) 1-1 0-0 0-2 2-1-3 4 2 1 3 0 0	14
BC (ACC) 1-1 0-0 0-0 2-0-2 2 2 0 0 0 0	10
NC State (ACC) 2-2 0-0 0-0 0-2-2 1 4 0 1 0 1	14
EKU (NCAA) 2-2 0-0 0-0 0-0-0 0 4 0 0 0	5
Mich St (NCAA) 2-4 0-0 0-0 3-0-3 2 4 0 0 0 0	13
vs. USC (NCAA) 1-4 0-0 0-0 1-1-2 2 2 0 0 1 0	9
vs. G'town (NCAA) 6-7 0-0 2-2 4-2-6 1 14 0 1 2 1	21

two steals in an active 13-minute stint • Scored six points on 3 for 3 from the floor in the loss at Virginia Tech • Scored all seven of his points in the first half in UNC's

win at 14th-ranked Clemson • Added two assists and a steal • Had two points, two offensive boards and three steals vs. Georgia Tech • Made his first collegiate start at

> Arizona in place of Brandan Wright (who was sick) and responded with season highs of 14 points and six rebounds Made 7 of 8 shots from the floor • Played a season-high 23 minutes • Had six points and a season-high seven rebounds in 104-67 win over Wake Forest • Scored six points and had five rebounds in home win over NC State • Was 2 for 2 from the floor in the ACC Tournament finals vs. NC State • Scored four points against both EKU and Michigan State • Had three offensive rebounds in 13 minutes against the Spartans • Was outstanding in the East Regional final vs. Georgetown as he scored 14 points on 6 of 7 shooting from the



THOMPSON'S CAREER HIGHS

Points: 14 at Arizona (1/27/07) & Georgetown (3/25/07)

Field Goals: 7 at Arizona (1/27/07) Free Throws Made: 5 vs. High Point

Offensive Rebounds: 4 vs. Georgetown (3/25/07)

Rebounds: 7 vs. Wake Forest

(2/10/07)

Assists: 3 vs. Florida Atlantic (12/19/06)

Turnovers: 4 vs. Dayton (12/31/06)

Blocks: 2 four times (latest: vs.

Georgetown 3/25/07)

Steals: 3 vs. Georgia Tech (1/20/07)

floor and had six rebounds (four offensive) in 21 minutes.

PREP/PERSONAL

Scored 30 or more points five times and had 20 or more rebounds on six occasions as a senior at Torrance High School • Had a foot injury early in his senior season • Played for head coach George Tachibana • Torrance Daily Breeze 2006 Player of the Year • Averaged 21.5 points, 13.8 rebounds and 4.6 blocked shots as a senior and 19.4 points, 11.3 boards and 4.6 blocks in 2005 • Senior scoring high of 36 points against Reno • Had 22 points and 22 rebounds in playoff win over South Torrance and 27 points, 16 rebounds and six blocks in regional loss to Hoover • Led Torrance to California Division II-A finals in 2006 and quarterfinals in 2005 • Had 28 points and 10 rebounds in upset win over No. 2 seed Paso Robles in 2006 Division II-A semifinals • Pioneer League co-MVP in 2005.

PERSONALITY PROFILE

Hobbies: Texting, sleeping, listening to music Favorite video games: NBA 2K7 and Tony Hawk Pro Skater

Favorite food: Ice cream

The best-tasting food I make is: Eggs avorite TV show: L.A. Ink

Nobody can believe I watch: The Hills

avorite website: YouTube avorite movie: 300

Number of songs on my iPod: 500

Nobody can believe I listen to: Cartel If I could spend three hours doing any-

thing, it would be: Sleeping
My best friend on another college team:

Reggie Richardson

If I could play another sport at Carolina, it would be: Baseball

chose my jersey number because: Kevin

The best player I've ever guarded: Marvin

My greatest sports moment: Winning the

Favorite shot I've hit in a game: Winning

shot against North Torrance
pretended to be (this player) as a kid:

Michael Jordan

Favorite NBA player: Amare Stoudemire

Favorite NBA team: Phoenix Suns
Favorite former Carolina basketball players: Donald Williams and Rasheed Walla This summer I worked on this part of my

game: My outside skills To get ready for games, I like to: Listen to

I did this for fun this summer: Went to Las

√egas Talent I have outside of basketball: Beat

poxing Person in history I'd most like to meet:

Martin Luther King Jr. People I admire the most and why: My

mother and grandmother The best advice I ever received: "Be the

best with hard work" - Marvin Williams My most prized possession is: My Sidekick Post-school ambition: Take care of my fam-

My SportsCenter dream highlight would be: MVP of the Final Four

The best thing about going to school at

Carolina is: All the nice people
The best part about being a Tar Heel basketball player is: Wearing that blue jersey
The best thing about Coach Williams is:

The way he pushes you to be better
The funniest thing Coach Williams says all the time is: "It's a wonderful day in the neigh














Player Profiles Will Graves 2007 | 08





VILL GRAVE:

Guard/Forward | 6-6 | 245 | Freshman (redshirt) Greensboro, N.C. | Dudley HS





THE GRAVES FILE

Full Name: William Thomas Graves

Born: May 15, 1988, in Greensboro, N.C. Parents:

William & Gloria Graves Prep Coach: David Price Major: Undeclared

NOTING GRAVES

Redshirted the 2006-07 season to work on his game and his conditioning • Has dropped approximately 30 pounds since first coming to Carolina • Can play the 2, 3 or 4 positions.

PREP/PERSONAL

Led Greensboro Dudley to backto-back state 3-A championships (both won at the Smith Center) • Had 28 points and eight rebounds and was named Most Outstanding Player of the 2006 state title game • 2006 North Carolina High School Player of the Year and leading vote-getter on the all-state team by the AP • Was a second-team allstate pick in 2004 and 2005 • Had 24 points and nine rebounds and was named MVP of the 2006 N.C. East-West All-Star Game • Coached by David Price • Scored a record 30 points vs. South Carolina in the Carolina All-Stars Classic • Led Dudley to a 25-4 record as a senior • Averaged 25.1 points, 10.6 rebounds and 3.7 assists in 2006 and 20.8 points, 8.8 rebounds and 3.4 assists in 2005 • Shot 44 percent from three-point range as a senior • Had a season-high 48 points in conference tournament win over Western Guilford • Hit six three-pointers en route to 42 points against Northwest Guilford.



PERSONALITY PROFILE

Hobbies: Jet skis, paintball ... anything that

involves fun activity avorite video games: NBA Live, Madden

and Fight Night

Favorite food: Bacon, egg and cheese sand

The best-tasting food I make is: Bacon,

egg and cheese sandwich
Favorite TV shows: Martin, Boondocks

Navans Brothers

Favorite movie: He Got Game

avorite musical performer: T.I

Number of songs on my iPod: 250
Nobody can believe I listen to: Paula

If I could play another sport at Carolina, it would be: Football

chose my jersey number because: It's my nother's favorite number

My greatest sports moment: Winning back to back high school state championships

avorite shot I've hit in a game: Half-court pretended to be (this player) as a kid:

. Michael Jordan got started playing basketball: At age four - I liked basketball because I thought I would

become better, and all my friends played. Favorite NBA player: Tracy McGrady
Favorite former Carolina basketball player

avorite non-basketball athlete to watch: Figer Woods

This summer I worked on this part of my

To get ready for games, I like to: Listen to

did this for fun this summer: Worked on ny body

My favorite class (and why): Math, be-

cause I'm quick with numbers

Non-basketball skill (or activity) I wish I

could do better: Ping pong skills

Person in history I'd most like to meet: Muhammad Ali

Person I admire the most and why: Gilbert Arenas, because when people told him he

ouldn't, he succeeded anyway. The best advice I ever received: "Don't let anyone stop you from becoming what you

my grandfather vant to be. My most prized possession is: My basket-

Post-school ambitions: NBA and law school My SportsCenter dream highlight would e: On stage after winning the national championship

The best thing about going to school at Carolina is: I've always been a fan, and it's

The best part about being a Tar Heel bascetball player is: Being a part of the tradition The best thing about Coach Williams is: straightforward

The funniest thing Coach Williams says all he time is: "It's a wonderful day in the neigh



41

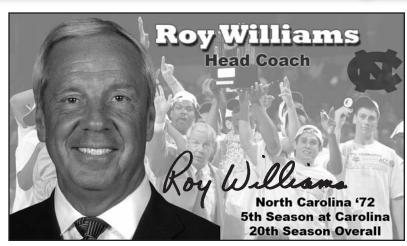


Coaching Staff **Rov Williams**









Numbers often paint a picture, especially in a competitive cauldron such as major college basketball. For a Hall of Fame coach like Roy Williams, numbers can summarize a career. Wins, championships, honors ... all tell the story of what makes a coach stand out among his peers.

In Williams' case, few have numbers as distinguished as his -524 wins in 19 seasons, a win percentage that is fourth-best in history, a national championship, 11 regular-season conference titles, five Final Fours, 16 first-round draft picks and so on.

But if you ask Williams, the number that may mean the most would be 23. That is the number of players - both from Kansas and Carolina - who joined Williams, his family and close friends in September at the 2007 Naismith Memorial Basketball Hall of Fame Induction Ceremony in Springfield, Mass.

Not only was it one of the largest turnouts for a coach that Hall of Fame observers ever recall seeing, it brought together some of the finest college basketball players of the last 25 years. For that weekend, players like Paul Pierce, Sean May, Jacque Vaughn, Raymond Felton, Raef LaFrentz, Marvin Williams and Kirk Hinrich weren't just Jayhawks and they weren't just Tar Heels. They were Roy's boys.

coach or player from Carolina to be enshrined in the Naismith Hall of Fame, joining an elite group that includes Dean Smith, Larry Brown, Billy Cunningham, James Worthy, Bob McAdoo, Frank McGuire and Ben Carnevale.

Over the last six seasons, Williams has won as many games as any coach in the country and led his teams to three Final Fours and two national championship contests. Williams and Duke's Mike Krzyzewski both have won 169 games in that time, most nationally. On Dec. 9, 2006, Carolina defeated High Point for his 500th win as a head coach, a mark Williams reached in fewer seasons than any coach in history.

And he's not ready to ride off into an extended Hawaiian golf vacation any time soon. In the spring, Williams inked a four-year contract extension that runs through the 2014-15 season.

"This (the Hall of Fame) will fuel my competitiveness even more to make those people that chose me to be in the Hall of Fame feel they made the right decision," Williams told ESPN's Andy Katz.

The Asheville, N.C., native has led the Tar Heels to a 106-30 record, the 2005 national championship, two ACC regular-season titles, an ACC Tournament crown and two NCAA No. 1 seeds in the last four years.

But as gaudy as his coaching

NATIONAL COACH-OF-THE-YEAR HONORS

1990 (USBWA) 1991 (Los Angeles Times) 1992 (AP) 1997 (Naismith, The Sporting News)

2005 (New York Athletic Club)

2006 (AP, USBWA, Rupp)

CONFERENCE COACH-OF-THE-YEAR HONORS

1990 (Big Eight - AP/UPI) 1992 (Big Eight - AP) 1995 (Big Eight - coáches co-winner)

1996 (Big Eight - coaches co-winner)

1997 (Big 12 - AP/coaches) 2002 (Big 12 - AP/coaches) 2003 (Big 12 - AP/coaches) 2006 (ACC)

numbers are, Williams is quick to say he coaches for the relationships with his players and staff, the journey and the opportunity to compete. Two of his former players at the induction ceremony one who played at Kansas and another who was a Tar Heel described what Williams

"Coach Williams helped me become a man," says Marvin Williams, who was the ACC Rookie of the Year at UNC in 2005 and the second


THE WILLIAMS FILE

Career: 524-131 (19 seasons) UNC: 106-30 (four seasons)

- Has the highest winning percentage (80.0) of any active head coach in the nation with 10 years experience, ranking fourth all-time
- Has led his teams to five Final Fours in 19 seasons, including the 2005 NCAA championship
- Was an assistant to head coach Dean Smith at Carolina for 10 seasons from
- Born: August 1, 1950, in Asheville, N.C.
- Education: North Carolina, 1972; 1973 Master's)
- Playing experience: UNC freshman team, 1968-69
- Previous head coaching experience:

Kansas (1988-2003) Owen High School (1973-78)

- Previous assistant coaching experience: North Carolina (1978-88)
- Family: Wife Wanda; Has a son, Scott, (30), and a daughter, Kimberly (27)



Williams became the eighth

"Williams has become a sports celebrity, but he doesn't big-time anyone. There's still a lot of Barbeque Roy from Asheville in him. He doesn't change putters or put on airs. It's an attitude that helps him communicate with the often unpredictable young men who ultimately have a loud say-so in his won-loss record."

> Raleigh News & Observer columnist Caulton Tudor, Sept. 7, 2007







Coaching Staff Roy Williams



LD Lyon Ir

ROY WILLIAMS BY THE NUMBERS

	HIGHEST WINNIN	IG PERCENTAGE, AC	TIVE COACHES			
(minimum 10 years as a Division I head coach)						
80.0	Roy Williams	North Carolina	524-131			
77.9	Bruce Pearl	Tennessee	363-103			
76.9	Bo Ryan	Wisconsin	525-158			
74.8	Mike Krzyzewski	Duke	775-261			
74.2	Rick Majerus	Saint Louis	422-147			

HIGHEST WINNING PERCENTAGE, ALL-TIME

	(minir	num 10 years as a head coach)	
82.6	Clair Bee	Rider, Long Island	412-87
82.2	Adolph Rupp	Kentucky	876-190
80.4	John Wooden	Indiana State, UCLA	664-162
80.0	Roy Williams	Kansas, North Carolina	524-131
79.7	John Kresse	College of Charleston	560-143

MOST WINS AFTER 19 SEASONS AS A HEAD COACH

524	Roy Williams	Kansas, North Carolina	
473	Jerry Tarkanian	Long Beach State, UNLV	
463	Denny Crum	Louisville	
456	Nolan Richardson	Tulsa, Arkansas	
454	.lim Boeheim	Syracuse	

CONSECUTIVE 20-WIN SEASONS

27	Dean Smith	North Carolina	1971-97
20	Lute Olson	Arizona	1988-
14	Roy Williams	Kansas	1990-2003
14	Jim Boeheim	Syracuse	1983-96
14	Tubby Smith	Tulsa Georgia Kentucky	1994-

30-WIN SEASONS

9	Mike Krzyzewski	Duke
7	Roy Williams	Kansas, North Carolina
6	Jim Calhoun	Connecticut
4	Bob Knight	Indiana, Texas Tech
4	Rick Pitino	Kentucky, Louisville

CONSECUTIVE NCAA TOURNAMENT APPEARANCES

23	Dean Smith	North Carolina	1975-97
23	Lute Olson	Arizona	1985-
18	Roy Williams	Kansas, North Carolina	1990-
23 23 18 15	Bob Knight	Indiana	1986-2000
14 14	John Thompson	Georgetown	1979-92
14	Bob Huggins	Cincinnati	1992-2005
14	Tubby Smith	Tulsa, Georgia, Kentucky	1994-

ALL-TIME NCAA TOURNAMENT WINS

68	Mike Krzyzewski, Duke
65	Dean Smith, North Carolina
47	John Wooden, UCLA
46	Lute Olson, Iowa, Arizona
45	Roy Williams, Kansas, North Carolina
45	Bob Knight, Indiana, Texas Tech

ACTIVE NCAA TOURNAMENT WINNING PERCENTAGE

(minimur	m 10 games)
77.5	Mike Krzyzewski, Duke (68-20)
75.9	Billy Donovan, Florida (22-7)
74.4	Rick Pitino, Louisville (32-11)
73.7	Steve Fisher, San Diego State (14-5)
72.7	Tom Izzo, Michigan State (24-9)
72.6	Roy Williams, North Carolina (45-17)
70.9	Jim Calhoun, Connecticut (39-16)
69.0	Tubby Smith, Kentucky (29-13)
68.4	Ben Howland, UCLA (13-6)
66.7	Thad Matta, Ohio State (12-6)

	FINAL FOUR APPEARANCES
12	John Wooden, UCLA
11	Dean Smith, North Carolina
10	Mike Krzyzewski, Duke
6	Denny Crum, Louisville
6	Adolph Rupp, Kentucky
6 6 5 5 5 5	Roy Williams, Kansas, North Carolina
5	Rick Pitino, Providence, Kentucky, Louisville
5	Bob Knight, Indiana
5	Guy Lewis, Houston
5	Lute Olson, Iowa, Arizona
(source:	NCAA)



Williams, with his wife, Wanda, flashes his Hall of Fame ring and 2005 NCAA title ring at his Hall of Fame induction.

player selected in that year's NBA Draft. "He always held me accountable for my actions on the court. He's a father figure and he's my coach. He'll always be my coach."

Wayne Simien, who played two seasons for Williams at Kansas and was on the team that Williams left for Chapel Hill, echoes those thoughts: "Coach means so much to me. He's been not only a coach, but a positive role model and a father figure, as well."

"As a coach, I remember him as just an easygoing guy," Michael Jordan told Tar Heel Monthly in a recent interview. "You could definitely sit down and talk to him and he wasn't intimidating at all. He seemed like a guy right down the street.

"My father and he really connected," says Jordan. "I think it was Roy's down-homeness. It was his whole background and his understanding for where we were coming from. He made the transition so much easier. At that time I was totally unknown. Coach Williams was the best educator about what we were going through.

"His willingness to understand the athlete and get the best out of the athlete is what makes Roy a Hall of Famer," adds Jordan. "His patience, his knowledge for the game, his effort and diligence to understand the game and understand the player and how they can co-exist. To me, that's a Hall of Fame-type guy, someone who makes adjustments according to the personnel rather than forcing his way of thinking on a team or a player. That's not Coach Williams. He will make adjustments and do it within the confinement of what the game represents. He holds high standards for the game and doesn't believe in a lot of things that deteriorate the game. I respect that. I'm sure those are things he learned from Coach Smith and other coaches."

A September 16, 2007, editorial in the Lawrence (Kan.) Journal-World stated: "Williams is a winner, not only on the basketball court but also as a person. Collegiate sports need more coaches such as Williams, men and women who set an example for others to try and match."

A poignant moment in the Hall of Fame speech was when Williams apologized to Jayhawk players from the mid-90s for not leading them to a Final Four, de-





Coaching Staff ROY Williams







spite winning almost 33 games a year from 1996-98.

"That tells you the type person he is," said Pierce, a KU All-America and current NBA All-Star with the Boston Celtics.

"He didn't fail me, he aided me," added All-America and 10-year NBA veteran Raef LaFrentz. "That's him in a nutshell. He's always thinking about his players. He was the biggest aid I can think of. He got me to where I am at."

Williams enters 2007-08 with a career mark of 524-131, averaging more than 27 wins per season. His win percentage of 80.0 is the best among active coaches with at least 10 seasons as a head coach and stands behind only Clair Bee, Adolph Rupp and John Wooden in history.

He is the only coach to win a game in 18 consecutive NCAA Tournaments and is third all-time behind Dean Smith and Lute Olson for most consecutive years playing in the NCAA Tournament.

He is second all-time in 30-win seasons (seven), tied for fifth in NCAA Tournament victories (45) and tied for sixth in Final Four appearances (five). Combining his 10 seasons as an assistant at Carolina and 19 years as head coach, Williams has been part of 799 wins and just 192 defeats.

In four seasons at the helm of his alma mater, Williams has led the Tar Heels to a 45-19 record in ACC regular-season action, the most wins ever by a coach in his first four years competing in the ACC.

Williams has been a college head coach for 19 years, the first 15 at Kansas from 1988-2003. He won 418 games and is the Jayhawks' second-winningest coach behind only KU legend Phog Allen. He has won more games than any coach after eight, nine, 10, 11, 12, 13, 14, 15, 16, 17, 18 and 19 seasons as a head coach.

He has won national coach of the year honors in six of his 19 seasons, conference coach of the year eight times and was the 2003 recipient of the John Wooden Legends of Coaching award.

Last year, Williams led the Tar Heels to a 31-7 record. Carolina won a share of the ACC regularseason title and won the ACC Tournament, the fourth conference postseason title of his career. UNC was a No. 1 seed in the NCAA East Regional and came within an overtime of advancing to another Final Four.

Tyler Hansbrough was a consensus first-team All-America, Brandan Wright became the third Tar Heel in as many years to win ACC Rookie of the Year honors and Ty Lawson and Wayne Ellington joined Wright on the ACC All-Tournament Team. That marked the first time in ACC history more than one freshman made the prestigious all-tournament team.

Carolina led the ACC and was second in the nation in scoring at 85.7 points per game. That was the fifth time in the last six years Williams' teams at Kansas and UNC have been in the Top four na-

tionally in scoring (first in 2002 and 2005, second in 2007, third in 2003 and fourth in 2004). His teams have averaged 80 points or more in 16 of 19 seasons and have averaged 83.8 points in his four years at UNC.

Williams earned National and ACC Coach of the Year honors in 2005-06, leading the youngest team in Carolina history to 23 wins, a second-place finish in the ACC, a win at topranked Duke and a No. 3 regional seed in the NCAA Tournament. What made that year so unexpected was the fact Carolina was defending its national championship after losing its top seven scorers, unprecedented in ACC history, and started



Jeffrev Camarat

ROY WILLIAMS YEAR-BY-YEAR

AS A HEAD COACH											
		O	/erall		Big	g 8/1	2	Big 8/12	NCAA	AP	Coaches
Year	School	W	L	Pct.	W	L	Finish	Tournament	Tournament	Poll	Poll
1988-89	Kansas	19	12	61.3	6	8	6th	1st Round	_	NR	NR
1989-90	Kansas	30	5	85.7	11	3	T-2nd	Semifinals	2nd Round	5	5
1990-91	Kansas	27	8	77.1	10	4	T-1st	Semifinals	Final Four, 2nd	12	12
1991-92	Kansas	27	5	84.4	11	3	1st	Champions	2nd Round	2	2
1992-93	Kansas	29	7	80.6	11	3	1st	Semifinals	Final Four, T-3rd	9	8
1993-94	Kansas	27	8	77.1	9	5	3rd	Semifinals	Sweet 16	13	12
1994-95	Kansas	25	6	80.8	11	3	1st	Semifinals	Sweet 16	5	10
1995-96	Kansas	29	5	85.3	12	2	1st	Finals	Final Eight	4	5
1996-97	Kansas	34	2	94.4	15	1	1st	Champions	Sweet 16	1	5
1997-98	Kansas	35	4	89.7	15	1	1st	Champions	2nd Round	2	8
1998-99	Kansas	23	10	69.7	11	5	T-2nd	Champions	2nd Round	22	23
1999-00	Kansas	24	- 10	70.6	11	5	5th	Semifinals	2nd Round	NR	NR
2000-01	Kansas	26	7	78.8	12	4	T-2nd	Semifinals	Sweet 16	12	7
2001-02	Kansas	33	4	89.2	16	0	1st	Finals	Final Four, T-3rd	2	2
2002-03	Kansas	30	8	78.9	14	2	1st	Semifinals	Final Four, 2nd	6	2

		Ove	rall		AC	С		ACC	NCAA	AP	Coaches
Year	School	W	L	Pct.	W	L	Finish	Tournament	Tournament	Poll	Poll
2003-04	UNC	19	11	63.3	8	8	5th	Quarterfinals	2nd Round	18	22
2004-05	UNC	33	4	89.2	14	2	1st	Semifinals	Champions	2	1
2005-06	UNC	23	8	74.2	12	4	2nd	Semifinals	2nd Round	10	14
2006-07	UNC	31	7	81.6	11	5	T-1st	Champions	Final Eight	4	T-5

Career	19 seasons	524	131 .800	
at Kansas	15 seasons	418	101.805	175 49
at UNC	four seasons	106	30 .779	45 19

AS AN ASSISTANT COACH

		Ove	rall		ACC	:		ACC	NCAA	AP	Coaches
Year	School	W	L	Pct.	W	L	Finish	Tournament	Tournament	Poll	Poll
1978-79	UNC	23	6	79.3	9	3	T-1st	Champions	1st Round	9	3
1979-80	UNC	21	8	72.4	9	5	T-2nd	Semifinals	1st Round	15	15
1980-81	UNC	29	8	78.4	10	4	2nd	Champions	Final Four, 2nd	6	6
1981-82	UNC	32	2	94.1	12	2	T-1st	Champions	Champions	1	1
1982-83	UNC	28	8	77.8	12	2	T-1st	Semifinals	Final Eight	8	8
1983-84	UNC	28	3	90.3	14	0	1st	Semifinals	2nd Round	1	1
1984-85	UNC	27	9	75.0	9	5	T-1st	Finals	Final Eight	7	7
1985-86	UNC	28	6	82.4	10	4	3rd	Quarterfinals	Sweet 16	8	8
1986-87	UNC	32	4	88.9	14	0	1st	Finals	Final Eight	2	3
1987-88	UNC	27	7	79.4	11	3	1st	Finals	Final Eight	7	8
Totals	10 seasons	275	61	81.8	110	28					













two and sometimes three freshmen

Sports Illustrated predicted Carolina would miss the NCAA Tournament and the Tar Heels were picked by the media to finish sixth in the ACC. However, the inexperienced Tar Heels turned heads with an early win at 10th-ranked Kentucky, went 7-1 on the road in conference play, finished the year 12-4 in the ACC and were No. 10 in the final Associated Press ranking.

Despite a lineup that scored one point in the 2005 NCAA title game against Illinois, Carolina led the ACC in field goal percentage defense, assists and rebounding, and was second-best in the league in field goal shooting and scoring.

The Associated Press, the United States Basketball Writers Association of America, ESPN.com, SI.com and the Commonwealth Club of Kentucky named Williams the 2005-06 National Coach of the Year.

Carolina's performance, set against the backdrop of losing juniors Raymond Felton, Sean May and Rashad McCants and freshman Marvin Williams to the 2005 NBA Draft, did not go unappreciated:

"UNC's starting lineup consists of two true freshmen, two former walk-ons and a guy who wasn't

		ROY WILLIAMS'	MILESTONE WINS
Win	Date	Score, Opponent	Note
1	11/25/88	94-81, Alaska-Anchorage	First win as college head coach
75	3/23/91	93-81, Arkansas	Advances to first Final Four
76	3/30/91	79-73, North Carolina	Advances to national championship game
100	3/13/92	84-66, Colorado	100th win in 129 games
102	3/15/92	66-57, Oklahoma State	First Big 8 Tournament championship
132	3/27/93	83-77, Indiana	Beats No. 1 ranked Hoosiers to reach 2nd Final Four
200	1/28/96	88-73, Nebraska	8th-fastest ever to 200 wins
285	11/21/98	91-67, Fort Hays State	Last of school-record 62 straight home wins
300	2/20/99	60-50, Oklahoma	Tied for 3rd-fastest to 300 behind Bee, Rupp
304	3/7/99	53-47, Oklahoma State	Third straight Big 12 Tournament title
388	3/24/02	104-86, Oregon	Returns Kansas to Final Four
400	1/15/03	98-70, Wyoming	4th fastest to 400 wins
417	3/29/03	78-75, Arizona	Earns second straight trip to Final Four
418	4/5/03	94-61, Marquette	Last win at Kansas, advances to national title game
419	11/22/03	90-64, Old Dominion	First win as head coach at North Carolina
463	3/6/05	75-73, Duke	Clinches outright ACC regular-season title
468	3/27/05	88-82, Wisconsin	Wins NCAA Syracuse Regional, 5th Final Four
470	4/4/05	75-70, Illinois	Beats No. 1-ranked Illinois for NCAA championship
500	12/9/06	94-69, High Point	Fastest to 500 wins
521	3/11/07	89-80, NC State	Wins first ACC Tournament title
Overall	Record: 524-1	31	Against No. 1-Ranked Teams: 6-4
Confer	ence Record: 2	20-68	In Conference Tournament: 29-14
Home I	Record: 257-24		In NCAA Tournament: 45-17
Against Ranked Teams: 96-66			In Overtime: 11-13

even first-team all-state in high school," wrote David Glenn at ACCSports.com. "All of this is a tribute to the players, of course, but it's an even bigger tribute to their leader. Williams wasn't the only coach in America who lost all five starters from last season. He's the only one who's winning big anyway."

"Roy's really a bright man," says Dean Smith. "He has the whole package of what you want as a college head coach. You want somebody who knows basketball,

can judge talent, is a competent leader and can teach it in practice, makes good decisions in the game, is highly organized, and also is honest in recruiting.

"He's like Tiger Woods in golf – they have the whole package," Smith adds. "I don't know anyone else who does. I certainly consider him to be the best college coach in the country."

Williams became the UNC head coach on April 14, 2003, 10 days after leading Kansas to the NCAA championship game against Syra-

cuse.

"Roy Williams is one of the select few of the greatest coaches in the entire game of basketball," says Bill Walton, NBA Hall of Fame player and TV analyst. "His move to North Carolina ensures for the foreseeable future excellence both on and off the court. The championships will now fall time after time to Chapel Hill. More importantly Coach Williams' impact on young people's lives throughout this great land will change the course of history. We love Coach



Coaching Staff ROV Williams







Williams and admire and respect everything that he does – except for the fact that he's not coaching at UCLA."

Williams led the Tar Heels to their fourth NCAA championship as UNC defeated the Illini, 75-70, on April 4, 2005.

"Coach Williams allowed me to be successful – he put me in positions to be successful," says May, the MVP of the 2005 Final Four. "He pulled out my strengths, hid my weaknesses and taught me how to run the floor. I never wanted to run until I came here, now I love it."

The 2005 national championship capped a season in which the Tar Heels went 33-4, including a 14-2 mark in the ACC. Carolina finished first in the ACC regular-season standings for the first time since 2001 and won the league outright for the first time in 12 years.

Carolina went 15-0 at home – Williams' seventh unbeaten home record. The Tar Heels won the Maui Invitational by an average of 21 points per game; led the nation in scoring average, scoring margin and assists; scored 100 or more points six times and 90 or more points on 16 occasions; went 9-3 against ranked teams; and became the third team in history to lead the nation in scoring and win the NCAA championship.

"We all wanted to win for the seniors, but I especially wanted a national championship for Coach Williams," May said. "He's a great person and a great coach and I wanted to be on his first national championship team. I know he's going to win more, but we can always say we were on his first."

Williams takes great pride in his teams playing unselfish basketball, taking the best shots available, hitting the boards and playing tenacious, man-to-man defense. The 2005 Tar Heels exhibited all of those traits.

To wit: five different players averaged double-figure scoring, despite just one player averaging more than 30 minutes played per game; the Tar Heels averaged 19.1 assists per game; UNC shot 50 percent or better from the floor 20 times (and won all 20 games) and held the opposition to less than 40



Kimberly, Roy, Wanda, Scott and Katie Williams at the Naismith Basketball Hall of Fame induction ceremony in September 2007.

percent shooting 20 times; the Tar Heels went 28-1 in games in which they out-rebounded the opponents; and Carolina held Michigan State and Illinois under 40 percent shooting from the floor in three of four halves played at the Final Four.

"Winning the national championship means all the preparation we had done to get to that point paid off," said McCants. "You sit back and think, all the things we did in practice every day were perfect for us. You have to commend a coach to understand that – he just designed something perfect for a bunch of players who had never won anything and for us to do everything that we've done in this short period of time is amazing."

Williams, whose teams are 257-24 at home (91.5), has established himself as one of the top coaches and premier program builders in America. He is one of the most respected men in college basketball among coaches, players, parents, administrators and media. It was evident by the number of wellwishes, congratulatory calls and letters Williams received before and after winning the national championship and being elected to the Naismith Hall of Fame, including many from former Kansas players and parents.

"I know so much more about basketball," said Marvin Williams. "Coach Williams has so much knowledge about the game it is unbelievable. He is a great coach and he loves to teach. He's taught me so much about basketball, especially the little things. I didn't know little things made that big of a difference in a basketball game."

Williams has taken five teams to the Final Four, including 1991, 1993, 2002 and 2003 at Kansas and 2005 at Carolina. He is one of 12 coaches to lead two schools to the Final Four and the third (with Larry Brown and Frank McGuire) to direct two schools to the championship game.

"I have so much respect for him and I am so glad that he's our coach," says former Tar Heel All-America and NBA All-Star Jerry Stackhouse. "I really feel with him the tradition that we all felt when I played here. He has a discipline he learned from Coach Smith and that discipline is back here now. That's why we were able to have success [in 2005] and win the national championship."

"I always thought if Coach Williams came back to Carolina he was going to get us a national championship," says George Lynch, captain of the 1993 NCAA champions and a 13-year NBA veteran. "He has a great personality and he's fair to his players. He tells them like it is. He came back and got guys to play the right way and come together as a team."

"He's the best coach in college basketball," says Antawn Jamison. "He reminds me a lot of Coach Smith. Not just in terms of basketball, but as far as knowing the importance of having good people, caring about making sure they are

Roy Williams & the NBA

(player, last year under Williams) Rick Calloway, 1990 Kevin Pritchard, 1990 Mark Randall, 1991 Adonis Jordan 1993 Rex Walters, 1993 Darrin Hancock, 1994 Greg Ostertag, 1995 Scot Pollard, 1997 Jacque Vaughn, 1997 *Raef LaFrentz, 1998 *Paul Pierce, 1998 Ryan Robertson, 1999 Eric Chenowith, 2001 *Drew Gooden, 2002 *Nick Collison, 2003 *Kirk Hinrich, 2003 Wayne Simien, 2003 *Marvin Williams, 2005 *Raymond Felton, 2005 Sean May. 2005 *Rashad McCants, 2005 *Jackie Manuel, 2005 *David Noel, 2006 *Brandan Wright, 2007 (*indicates active NBA player)

Roy Williams' First-Round NBA Draft Picks

Mark Randall, 1991 Rex Walters, 1993 Greg Ostertag, 1995 Scot Pollard, 1997 Jacque Vaughn, 1997 Raef LaFrentz, 1998 Paul Pierce 1998 Drew Gooden, 2002 Kirk Hinrich, 2003 Nick Collison, 2003 Marvin Williams, 2005 Raymond Felton, 2005 Sean May, 2005 Rashad McCants, 2005 Wayne Simien, 2005 Brandan Wright, 2007

successful after basketball. He'll have a big influence over every player that comes through the program, preparing them for life. That's what it's all about. It's not just about being a coach, but being like a father figure."

Williams has won 20 or more games 17 times in 19 years (winning 19 in his first seasons at Kansas and Carolina), including 14 straight seasons at Kansas, a streak that equals the third longest in NCAA history.

"Coach Williams is a great coach," says Jackie Manuel, who twice earned ACC All-Defensive Team honors and now plays with the Boston Celtics. "He's going to teach you the fundamentals of the game and off the court he cares about his kids. He wants the best for his kids. He's going to push you; he's trying to bring the best out of you. If I have a son, I would definitely let him play for Coach




4-TIME NCAA CHAMPS





Coaching Staff Roy Williams





"His willingness to understand the athlete and get the best out of the athlete is what makes Roy a Hall of Famer. His patience, his knowledge for the game, his effort and diligence to understand the game and understand the player and how they can co-exist.

"To me, that's a Hall of Fame type guy, someone who makes adjustments according to the personnel rather than forcing his way of thinking on a team or a player. That's not Coach Williams.

"He will make adjustments and do it within the confinement of what the game represents. He holds high standards for the game and doesn't believe in a lot of things that deteriorate the game. I respect that. I'm sure those are things he learned from Coach Smith and other coaches"

– Former Tar Heel Michael Jordan

Williams."

In 2003-04, Williams led the Tar Heels to a 19-11 record, with a win over No. 1-ranked and eventual national champion Connecticut. Carolina returned to the NCAA Tournament for the first time in three years and beat Air Force in the opening round before falling to Texas, 78-75. Carolina averaged 80.2 points per game, an increase of 10.0 points from the previous year and UNC's highest scoring average since 1994-95.

"Roy is as good as it gets in a person," says Hall of Fame guard and NBA executive Jerry West. "There's nothing deceptive about him. He is what he is – a wonderful person and a great coach. If you watch his teams, you know they've been coached. If you go to his practices, you know why his teams are successful. His players play the right way. They're team-oriented. They play a fun way offensively. They're aggressive. He changes defenses. He does it all. He's just a wonderful coach."

Williams spent 10 seasons as an assistant coach under Smith at Carolina. From 1978-88, he helped coach such Tar Heel standouts as Mike O'Koren, Al Wood, James Worthy, Sam Perkins, Matt Doherty, Michael Jordan, Brad Daugherty, Kenny Smith, Joe Wolf, Steve Hale, Jeff Lebo, J.R. Reid and Scott Williams.

The Tar Heels played in the NCAA Tournament in each of Williams' 10 seasons as an assistant. Carolina won the NCAA title in 1982, finished second in 1981 and won or shared six Atlantic Coast Conference regular-season titles and three ACC Tournament championships (1979, 1981, 1982).

"When I think of him, I think of his honesty, integrity and tremendous work ethic," says Daugherty, a five-time NBA All-Star with the Cleveland Cavaliers. "He is a classy, classy individual. But he is also one of the toughest people I have ever met in my life. No one is tougher than Roy Williams, but he is fair. That's why the kids love him so much. When you have played four years for him he will be a friend for life and you will be a better man, and appreciate every ounce of the experience when you are

gone

"If I had to go to war, I'd grab him for my foxhole without question."

Williams was named head coach at Kansas on July 8, 1988, replacing another former Tar Heel, Larry Brown. The pair teamed together to coach Team USA to a bronze medal at the 2004 Summer Olympics in Athens, Greece.

"He's as good a coach as our sport has," says Brown. "If you ask people around the country, they'll say there's no better college coach than Roy Williams."

In addition to his 2006 national coaching honors, he earned National Coach of the Year honors at Kansas in 1990, 1991, 1992 and 1997 and was Big Eight/Big 12 Coach of the Year seven times (1990, 1992, 1995, 1996, 1997, 2002 and 2003). The New York Athletic Club presented him with its National Coach of the Year award in 2005.

Williams coached a number of the finest Kansas players in history, including Mark Randall, Adonis Jordan, Rex Walters, Greg Ostertag, Scot Pollard, Jacque Vaughn, Raef LaFrentz, Paul Pierce, Drew Gooden, Nick Collison, Kirk Hinrich and Wayne Simien.

The Jayhawks went 94-18 in conference play over his last seven years and averaged 27.9 wins per season with a high of 35 in 1997-98. He also won 30 in 1989-90, 34 in 1996-97, 33 in 2001-02 and 30 in 2002-03.

He led Kansas to the Final Four in 1991, 1993, 2002 and 2003. The Jayhawks reached the Sweet 16 nine times and the Final Eight on five occasions.

Kansas went 30-8 in 2002-03, his final year in Lawrence. Led by Collison, the NABC National Player of the Year, and Hinrich, another All-America, the Jayhawks beat Duke, Arizona and Marquette en route to the national championship game. It was KU's first back-to-back appearance in the Final Four since 1952-53.

Kansas won nine regular-season conference championships over his last 13 years. In seven years of Big 12 Conference play, his teams went 94-18, capturing the regular-season title in 1997, 1998, 2002 and 2003





Coaching Staff ROY Williams

















and the postseason tournament crown in 1997, 1998 and 1999. In 2001-02, KU became the first Big 12 team to go 16-0 in league play. From 1995-98, Kansas was a combined 123-17 – an average of 30.8 wins per season.

He was hired just months after the Danny Manning-led Jayhawks won the 1988 NCAA championship. Weeks after taking the position, KU was placed on probation for violations that took place prior to his arrival.

Williams' teams went 201-17 (92.2) in Allen Fieldhouse, and won 62 consecutive games in Allen from February 1994 to December 1998.

Kansas was a regular in the Associated Press Top 25 from 1991 to 1999, placing in the AP poll for 145 consecutive weeks. Williams' teams were ranked in the Top 10 in 194 AP polls since 1990.

Williams had Kansas in the AP Top 25 in 242 of 268 weekly polls. Kansas reached the No. 1 ranking in the country in six different seasons and was ranked at least No. 2 in the nation in 11 of the 15 seasons

The Tar Heels finished 2004-05 ranked No. 1 in the coaches' poll and No. 2 in the Associated Press poll. The 2005-06 Tar Heels began the year out of the Top 25, but finished the year ranked No. 10. Last year, Carolina was fourth in the final media poll, the 12th time in 19 years his teams have finished in the Top 10 in the AP poll.

Williams has coached 22 players to first-team all-conference honors, including five Tar Heels in the past four years. McCants was the ACC's leading vote getter in 2003-

04, May and Felton were selected in 2004-05, and Hansbrough was a unanimous selection in both 2005-06 and 2006-07. Hansbrough became the first freshman in league history to be unanimously selected to the All-ACC team.

Five Jayhawks won conference player-of-the-year honors and May was named the 2005 ACC Male Athlete of the Year.

Hansbrough became the first UNC freshman to ever earn first-

team All-America honors after leading the Tar Heels in scoring, rebounding, field goal percentage and steals in 2005-06. Hansbrough then became the fifth sophomore in Carolina history to earn consensus first-team All-America honors and was a finalist for National Player of the Year honors.

Hansbrough's second honor was the 10th first-team All-America selection by one of Williams' players and it marked the third straight year that Carolina's top inside threat earned first-team All-America honors (also May in 2005).

Two players – Gooden and Collison – were voted the best player in the country by the NABC. He coached four KU players to consensus first-team All-America honors – LaFrentz in 1997 and 1998, Pierce in 1998, Gooden in 2002 and Collison in 2003.

"I was just coming (to Kansas) to play basketball for a man I knew I

ROY WILLIAMS FAST FACTS

- ✓ No.1 in the country in win percentage among active coaches with 10 years experience (80.0)
- ✓ Fourth all-time in win percentage behind Clair Bee, Adolph Rupp and John Wooden
- ✓ Reached 500 wins in fewer seasons than any coach in history
- ✓ Inducted into the Naismith Hall of Fame in September 2007
- ✓ Tied for sixth all-time in Final Four appearances with five
- ✓ Tied for fifth all-time in NCAA Tournament wins with 42.
- ✓ Third all-time in consecutive NCAA Tournament appearances (18) behind only Dean Smith (23) and Lute Olson (23)
- ✓ Only coach to win an NCAA Tournament game in each of the last 18 seasons (an NCAA record)
- ✓ Sixth among active coaches in NCAA Tournament win percentage (72.6)
- ✓ Third coach in history to lead two schools to the NCAA championship game
- ✓ His teams have been a No. 1 seed in the NCAA Tournament seven times
- ✓ Won regular-season conference titles 11 times
- ✓ 31 wins in 2007 marked his seventh 30-win season, second-most all-time
- ✓ Won 20 or more games 17 times (and 19 or more in all 19 years)
 - ✓ Averaged 80 points or more per game 16 times



in 19 years

- ✓ Unbeaten home record seven times
 ✓ Second-winningest coach in Kansas history
- ✓ Has won more games than any coach after eight, nine, 10, 11, 12, 13, 14, 15, 16, 17, 18 and 19 seasons as a head coach
- ✓ One of three UNC coaches (with Frank McGuire and Dean Smith) to win an NCAA title
- ✓ 29-year record as assistant and head coach 799 wins, 192 losses
- ✓ Served as a 2004 United States Olympic Team assistant coach
- ✓ National Coach of the Year in 1990, 1991, 1992, 1997, 2005 and 2006
- ✓ Conference Coach of the Year eight times
- ✓ Received the John Wooden Legends of Coaching Award from the Los Angeles Athletic Club in 2003
- ✓ Home record (at Allen Fieldhouse and Dean E. Smith Center) of 257-24, a win rate of 91.5 percent
- ✓ Teams have been ranked No. 1 in the nation in eight seasons and at least No. 2 in the country in 13 of 19 seasons
- ✓ Has coached two National Players of the Year, 10 first-team All-Americas, six conference player or athletes of the year, 22 first-team all-conference players and 33 academic all-conference selections
 - ✓ Has coached 16 first-round NBA Draft picks







Coaching Staff Roy Williams




could trust and a man I hoped would make my dreams a reality," said LaFrentz, a two-time Big 12 Player of the Year. "Thanks to Coach Williams for doing that. Thanks to him for always being there, for always being an example for every player who has come into his program and, most importantly, thanks for being a friend."

Sixteen of his players have been selected in the first round of the NBA Draft, including the four Tar Heels who were selected in the first 14 picks in the 2005 draft: Randall (1991), Walters (1993), Ostertag (1995), Pollard (1997), Vaughn (1997), LaFrentz (1998), Pierce (1998), Gooden (2002), Hinrich (2003), Collison (2003),Marvin Williams (2005), Felton (2005), May (2005), McCants (2005), Simien (2005) and Wright (2007).

Kansas led the nation in field goal percentage and scoring in 2002 and in scoring margin in 2003; held opponents to the lowest field goal percentage in the country in 2001 (37.8 percent); led the nation in winning percentage in 1997 and 2002; shot better than 50 percent from the floor seven times and led the country in field goal percentage in 1990 at 53.3 percent and in 2002 at 50.6 percent; shot a combined 49.4 percent from the floor in 15 seasons: led the nation in assists in 2001 and 2002 and was seventh in the nation in 2003; scored 100 or more points 71 times (once every 13 games); averaged 82.7 points per game in 15 years; averaged 90 or more points in two seasons (92.1 in 1990 and 90.9 in 2002).

Academic priority is an important characteristic of Williams' program. Each Carolina senior in his tenure has either received his degree or is on track to do so. Two players — Byron Sanders and Melvin Scott — have earned Academic All-ACC honors.

Three Kansas players were named first-team Academic All-America—Ryan Robertson in 1999, Vaughn and Jerod Haase in 1997 and Vaughn in 1996 – and 31 Jayhawks earned first-team academic all-conference honors.



"He will win with class and dignity because that's what the man is about," says Joe Posnanski, who covered the Jayhawks for the Kansas City Star. "He will have the Tar Heels running fast and scoring in bunches, and he will build on the legacy of the man he admires most."

Williams grew up outside of Asheville, N.C., in the small community of Biltmore. He attended T. C. Roberson High School, where he earned letters in basketball and baseball for four seasons. In basketball, playing for Coach Buddy Baldwin, he was named all-county and all-conference for two years (1967 and 1968), all-western North Carolina in 1968 and served as captain in the North Carolina Blue-White All-Star Game.

Much of Williams' coaching style comes from spending so many years observing and then coaching with Smith. Williams played on Carolina's freshman team in 1968-69 under Guthridge.

Williams often sat in on Smith's varsity practice sessions taking notes and furthering his knowledge of the game, notes Williams maintains even today. Williams' practices are intense, instructive and precise

"Practices are very intense, you

get a lot done in a small amount of time," says 2005 Tar Heel tri-captain Jawad Williams. "When you put fun and hard work together, that's very nice. We get a lot more accomplished."

Roy Williams earned two degrees from Carolina — a bachelor's degree in education in 1972 and an M.A.T. in 1973.

In 1973, Williams began his coaching career at Owen High School in Swannanoa, N.C. He coached basketball and boys' golf for five years, ninth-grade football for four years and served as athletic director for two years.

He joined Smith's staff as an assistant coach in 1978, adding to his income by traveling all over the state selling basketball team calendars and delivering Smith's weekly TV show to affiliates. While a member of Smith's staff, the Tar Heels went 275-61.

Williams has been active in international circles, as well. The 2004 U.S. Olympic Team assignment was his fourth with USA Basketball. In 1991, Williams worked under P.J. Carlesimo at the World University Games in Sheffield, England, where the USA won the gold medal. In 1992, he helped coach the United States Olympic Development Team, a squad of

eight college all-stars who scrimmaged the first U.S. Olympic Dream Team. In 1993, Williams served as head coach of the USA Under-22 Team in a qualifying tournament in Argentina. He also served as a lecturer and camp director for the West German National Junior Team.

He served on the board of directors of the National Association of Basketball Coaches, and was president in 2001-02. In addition, Williams served on the NCAA basketball rules committee for six years, chairing the committee in 2000-01.

Several of Williams' assistants have gone on to head coaching positions, including Neil Dougherty (in his sixth year at TCU), Kevin Stallings (in his ninth season at Vanderbilt), Mark Turgeon (in his eighth year overall and first at Texas A&M), Matt Doherty

(formerly the head coach at Notre Dame, Carolina and Florida Atlantic, now in his second year at SMU), Steve Robinson (at Tulsa and Florida State) and Jerry Green (at Oregon and Tennessee).

Williams (born August 1, 1950) and his wife, Wanda, a 1972 Carolina graduate, have a son, Scott, and a daughter, Kimberly. The Williams family has contributed \$200,000 to the Carolina Covenant, an initiative at UNC that allows low-income students to attend the University debt free. Roy and Wanda serve as honorary co-chairs of a \$10 million campaign to endow the program.

Scott earned a business degree from UNC and played point guard under Bill Guthridge on the basketball team in 1997-98 and 1998-99. He and his wife, Katie (Wolford), live in London. Katie is a 2001 Carolina graduate and former cheerleader. She earned a doctorate in physical therapy from Boston University. Kimberly, who lives in Charlotte, is a 2002 Carolina graduate with a degree in English and a former member of the UNC dance team.





Coaching Staff 2007 | 08 Joe Holladay









Joe Holladay is in his fifth year as an assistant coach with the Tar Heels and his 15th as a member of Roy Williams' coaching staff. He has a combined record of 418-101 (.805) on the bench with Williams.

Carolina won the 2007 Atlantic Coast Conference Tournament after also capturing a share of the conference regular season title. It was the eighth time Holladay's teams have finished first in the conference race.

In 2005-06, the Tar Heels posted a pair of Top-10 road wins at Duke and Kentucky and finished second in the ACC, despite having the most inexperienced team in school history. The surprise success earned Williams ACC and national coaching honors.

The Tar Heels won the 2004-05 ACC regular-season title and the NCAA championship, marking the third time in four years Holladay was a member of a Final Four squad. The Tar Heels were No. 1 in the nation in scoring, assists and scoring margin, fifth in field goal percentage and eighth in rebound-

Holladay came to Carolina prior to the 2003-04 season and helped the Tar Heels return to the NCAA Tournament. UNC improved its scoring production by 10 points from the previous season and knocked off No. 1 ranked and eventual national champion Connecticut.

Holladay's responsibilities include recruiting, scouting and dayto-day basketball operations. He oversees the academic progress of the student-athletes. Byron Sanders and Melvin Scott have earned ACC All-Academic honors.

Including Tar Heels Brandan Wright, Marvin Williams, Raymond Felton, Sean May and Rashad McCants, 13 of Holladay's players have been selected in the first round of the NBA Draft. Four of his student-athletes earned firstteam academic All-America honors and he has coached 26 first-team academic all-conference honorees in the last 12 years.

Holladay joined Williams at the University of Kansas prior to the 1993-94 season after 23 highly successful years as a high school coach, teacher and administrator. The Jayhawks posted a cumulative record of 312-71 (.815), and won six conference regular-season championships and three Big 12 Tournament titles during his tenure. Kansas played in the 2002 and 2003 NCAA Final Fours, including the 2003 national championship game.

At Kansas, Holladay coached National Players of the Year Drew Gooden and Nick Collison and first-team All-Americas Jacque

Vaughn, Raef La-Frentz, Paul Pierce and Kirk Hinrich.

Kansas finished the year ranked in the Top 10 in the Associated Press poll six times, including No. 1 in 1997 and No. 2 in 1998 and 2002.

A 1969 University of Oklahoma graduate with a degree in history, Holladay was a standout guard for the Sooners from 1966-69. As a senior, he served as team captain.

Holladay earned a master's degree in counseling in 1975 from East Central State University in Okla-

He went to Kansas after working 13 years as head coach and eight years as athletics director at Jenks (Okla.) High School. Holladay previously served as a prep coach in the Oklahoma towns of Norman, Bart-lesville, Tulsa, and Lindsay.

In 1998, Holladay was inducted into the Okla-

homa High School Coaches Association Hall of Fame, and in 2002, he was inducted into the inaugural 20-member group of the Oklahoma Basketball Coaches Association Hall of Fame.

One of his top players at Jenks High School, Steve Hale, played at North Carolina from 1982-86 under then-assistant coach Roy Williams.

Holladay was an outstanding prep baseball player. He was selected by the Chicago White Sox in the Major League Baseball Draft.

Holladay and his wife, Roi, a former schoolteacher, have a daughter, Heather, who is in television commercial production. Their son, Mathew Holladay, is a graduate of the U.S. Military Academy who also is a 2007 MBA graduate from UNC.



THE HOLLADAY FILE

- · Named one of the top 25 recruiters in the nation in 2007
- · Duties at UNC include recruiting, scouting, academic oversight and bench coaching
- · Is in his 15th year as a member of Roy Williams' staff
- Born: September 14, 1947
- Education: Oklahoma, 1969; East Central State, 1975 (Master's)
- Playing experience: Oklahoma (1966-69)
- · Previous head coaching experience: Jenks (Okla.) HS, 13 seasons; also served as a prep head coach in the Oklahoma towns of Bartlesville, Tulsa and Lindsay
- · Previous assistant coaching experience: Kansas (1993-2003); North Carolina (2004-present)
- Family: Wife Roi; Has a daughter, Heather (35), and a son, Mathew








Coaching Staff Steve Robinson





Steve Robinson is in his fifth year as an assistant coach at the University of North Carolina and his 13th as a member of Roy Williams' coaching staff. He has been named one of the top 25 recruiters in college basketball three times in four seasons at Carolina.

His primary responsibilities include scouting, recruiting and bench coaching. He helped recruit future NBA Draft Lottery picks Marvin Williams, Brandan Wright and Paul Pierce to Carolina and Kansas.

Last season, the Tar Heels went 31-7 and won the Atlantic Coast Conference Tournament after earning a share of the conference regular season title. UNC ranked second in the nation in scoring offense at 85.7 points per game, the 11th time in as many years that Robinson has teamed Williams to coach a squad averaging 80 or more points.

In 2005-06, Carolina played three freshmen in the starting lineup for much of the season, but won 23 games and earned a No. 3 seed in the NCAA Tournament. Forward Tyler Hansbrough received unprecedented honors at the national and ACC level for a freshman and Williams was the conference and NCAA Coach of the Year.

In 2004-05, the Tar Heels went 33-4, won the ACC regular-season title and beat the No. 1 ranked team in the nation to win the NCAA championship. Robinson helped coach four players who were selected in the first round of the 2005 NBA Draft, including Final Four MVP Sean May and ACC Rookie of the Year Marvin Williams. Raymond Felton won the Bob Cousy

Award as the top point guard in the country.

It was only the second time in NBA history one school had four players chosen in the top 14 selections of one draft.

The Tar Heels were No. 1 in the nation in scoring and assists, fifth in field goal accuracy and seventh in three-point shooting.

In 2003-04, Robinson coached three different Tar Heels who led the ACC in scoring, rebounding and assists.

Robinson was head coach at the University of Tulsa for two years (1995-97) and at Florida State University for five years (1997-2002).

As head coach at Florida State, he led the Seminoles to the second round of the 1998 NCAA Tournament, becoming the first coach in school history to qualify for the NCAA Tournament in his first season. The Seminoles went 18-14, beat No. 5-ranked Arizona, the defending national champions, and upset fifth-seeded TCU in the first round of the NCAA Tournament.

Robinson was head coach at Tulsa in 1995-96 and 1996-97. He led the Golden Hurricane to a 46-18 record and back-to-back appearances in the **NCAA** Tournament. In his first year, Tulsa won 22 games and won the Missouri Valley Tournament for the first time in 10 years. In 1996-97, Tulsa went 24-10 and advanced to the second round of the NCAA Tournament. For his efforts, Robinson was named the Coach of the Year in the WAC Mountain Division. The 24 wins were the second-most in Tulsa history. Robinson coached future NBA players Michael Ruffin and Shea

Seals while at Tulsa.

Robinson has a record of 297-81 (.786) on the bench with Williams.

He was an assistant at Kansas from 1988-95 and in 2002-03, during which the Jayhawks posted a combined record of 214-59. The Jayhawks won five Big Eight Conference regular-season titles and made Final Four appearances in 1991 and 1993. He was the team's academic coordinator; nine players made the Big

Eight All-Academic Team and 37 had grade point averages of 3.0 or better.

He coached a number of Kansas standouts, including first-team All-Americas Jacque Vaughn and Raef LaFrentz, All-Big Eight selections Kevin Pritchard, Mark Randall, Adonis Jordan and Rex Walters and Big Eight Newcomer of the Year Jerod Haase.

Before joining Williams in 1988, Robinson spent two years as an assistant coach at Cornell and three seasons at his alma mater, Radford. In 1988, Cornell won the Ivy League title and advanced to the NCAA Tournament for the first time in 35 years.

A native of Roanoke, Va., Robinson graduated from William Fleming High School, and attended Ferrum Junior College, where he played basketball for two seasons. He was one of three student-athletes to receive Radford's first athletic scholarships, and was team captain in 1980 and 1981. He earned his bachelor's degree in health and physical education in 1981 and his master's degree in counseling in 1985, both from Radford.




THE ROBINSON FILE

- Has been named one of the top 25 recruiters in the nation three times
- Duties at UNC include recruiting, scouting and bench coaching
- Has seven years of head coaching experience, including two at Tulsa (1995-97) and five at Florida State (1997-2002)
- Born: October 29, 1957
- Education: Radford, 1981; Radford, 1985 (Master's)
- Playing experience: Ferrum JC (1976-78); Radford (1978-80)
- Previous head coaching experience: Tulsa (1995-97), Florida State (1997-2002)
- Previous assistant coaching experience: Kansas (1988-95; 2002-2003), Cornell (1986-88), Radford (1983-86); North Carolina (2004-present)
- Family: Wife Lisa; Has two sons, Tarron (19) and Denzel (16), and two daughters, Shauna (28) and Kiaya (15)

He is a member of both the Ferrum Junior College and Radford University Halls of Fame.

Robinson was born Oct. 29, 1957. He and his wife, Lisa, have four children – daughters, Shauna and Kiaya, and sons, Tarron and Denzel. Tarron is a freshman at Carolina who will be a pitcher for the Tar Heel baseball team beginning in the Spring of 2008.







Coaching Staff Jerod Haase









Jerod Haase, a Naismith and Wooden Award candidate while playing shooting guard at the University of Kansas, is in his fifth year at North Carolina and his ninth season as a member of Roy Williams' staff.

In addition to his bench duties, Haase is in his third year as the head coach of UNC's junior varsity program.

Last season, Haase helped Carolina to a 31-7 record, a share of the Atlantic Coast Conference regular season title and the 2007 ACC Tournament championship.

In 2005-06, Haase's second as a bench assistant, the Tar Heels 23-8, won at Kentucky and Duke and won seven of eight ACC road games, went 12-4 in the ACC and were a No. 3 seed in the NCAA Tournament. He helped Williams win ACC and National Coach-of-the-Year honors.

Three years ago, Haase helped lead the Tar Heels to a 33-4 record and 2005 NCAA championship.

That was the third Final Four Haase has been part of as a member of Williams' staff. While at Kansas, the Jayhawks played in the 2002 Final Four and the 2003 national championship game.

Kansas and Carolina have combined to win 219 of 278 games (79 percent) in his eight years on Williams' staff.

Haase attended the University of California in 1992-93, and then transferred to Kansas. He helped lead the Jayhawks to three consecutive conference titles and finished his career ranked in the Top 10 among school leaders in assists, three-point field goals and steals.

He started 99 of 101 games at

Kansas and scored 1,264 points, an average of 12.5 per game. Haase scored in double figures 74 times, including 20 or more points 13 times.

In his three years, the Jayhawks went 89-13 and were ranked No. 5, 4 and 1 in the nation in the final media poll, respectively. As a senior, Haase started with Jacque Vaughn, Scot Pollard, Paul Pierce and Raef LaFrentz as Kansas went 34-2. He averaged 12.0 points despite playing with a broken wrist.

He scored a career-high 30 points against Temple as a junior. That year he was named to the Big Eight All-Defensive Team. He scored 16 points, including the game-winning three-point field goal, to beat Arizona, 83-80, in the 1996 NCAA regional semi-final.

As a sophomore in 1994-95, the South Lake Tahoe, Calif., native was named the Big Eight Conference Newcomer of the Year and was a second-team all-conference selection. He led Kansas with 15.0 points a game, including a season-high 26 against Missouri and 20 against No. 2-ranked Connecticut.

He started 23 games in 1992-93 as a freshman at Cal, where he teamed in the backcourt with Jason Kidd. Haase scored 13 points in the Bears' NCAA second round win over Duke.

In 1995, Haase teamed with Tim Duncan, Allen Iverson and Kerry Kittles to win the gold medal at the World University Games.

A 1997 Kansas graduate in business administration, Haase was a first-team GTE Academic All-America as a senior. He was also a second-team Academic All-America in 1996 and was academic all-conference for three years. He earned a Master's of Science degree in business at KU in 2000.

Haase, who roomed with C.B. McGrath in college, co-wrote *Floor*

Burns, detailing the 1996-97 season, which sold more than 30,000 copies. Floor burns are a statistic the Kansas stat crew created in honor of Haase, who had 165 of them as a junior. He also produced a basketball instructional video.

Born April 1, 1974, Haase is one of five brothers and sisters to play intercollegiate sports. He was married to the former Mindy Meidinger of Lenexa, Kan., in 1999. The couple had a son, Gavin, born in September 2006.

\sum_{i}

THE HAASE FILE

- Also served as an assistant coach in 2003-04 and 2005-06 and Director of Basketball Operations in 2004-05 and 2006-07
- In his third year as head coach of the UNC junior varsity team
- Was a Naismith and Wooden Award candidate as a player at Kansas
- Was a first-team Academic All-America as a senior in 1997 at Kansas with a degree in business administration
- Born: April 1, 1974
- Education: Kansas, 1997; Kansas, 2000 (Master's)
- Playing experience: California, 1992-93; Kansas, 1994-97
- Previous coaching experience: Kansas (Administrative Assistant, 1999-2003); North Carolina (Assistant Coach, 2003-04 and 2005-06; Administrative Assistant, 2004-05; Director of Basketball Operations, 2006-07)
- Family: Wife Mindy; Has a son, Gavin, born in September 2006.







NGAA Champs





Basketball Staff C.B. McGrath





C.B. McGrath is in his fifth year at the University of North Carolina and his ninth season as a member of Roy Williams' basketball staff. McGrath played point guard for Williams at Kansas. He was a team captain in 1997-98 and lettered in four seasons.

In addition to his administrative duties, McGrath oversees the Roy Williams Carolina Basketball Camp and the high school coaches clinic.

Last season, McGrath helped guide Carolina to a 31-7 record, a share of the Atlantic Coast Conference regular season title and the 2007 ACC Tournament championship.

In 2005-06, McGrath helped Williams win ACC and National Coach-of-the-Year honors as the Tar Heels went from unranked in the preseason polls to No. 10 in the nation in the final rankings.

McGrath was an assistant coach for the first time in 2004-05 as the Tar Heels went 33-4, won the ACC regular-season title with a 14-2 record and claimed the 2005 NCAA championship with a 75-70 win over Illinois. Point guard Raymond Felton earned first-team All-ACC and All-NCAA Final Four honors and was the winner of the Bob Cousy Award as the top point guard in the nation.

In his eight years on Williams'

staff at Kansas and Carolina, those teams have a combined record of 219-59 and played in three Final Fours.

McGrath earned a scholarship prior to the start of his freshman season at Kansas. He was the top reserve behind first-team All-America Jacque Vaughn in 1994-95 and Ryan Robertson as a senior

During his playing career, the Jayhawks won four Big Eight or Big 12

regular-season championships and the Big 12 Tournament championship in 1997 and 1998. Kansas went 123-17 and was ranked No. 5, 4, 1 and 2 in the nation, respectively, in the final Associated Press polls.

The Jayhawks were a perfect 58-0 at Allen Fieldhouse in McGrath's career.

In 1997-98, McGrath was a tricaptain, along with Raef LaFrentz and Billy Thomas. McGrath also teamed with Greg Ostertag, Scot Pollard and Paul Pierce and roomed with current Tar Heel assistant coach Jerod Haase.

McGrath played in 112 career games, scored 82 points, had 113 assists and 35 steals. He had a better than 2:1 assist to turnover ratio,



- Also served as an assistant coach in 2004-05 and 2006-07 and Director of Basketball Operations in 2003-04 and 2005-06
- Has served the head coach of the Carolina junior varsity team for two seasons
- Supervises the administrative aspects of the Roy Williams Carolina Basketball Camp
- Was a member of two NCAA Final Four teams at Kansas
- Began his career as a walk-on but earned a scholarship prior to his freshman season
- Born: November 21, 1975
- Education: Kansas, 1998; Kansas, 2000 (Master's)
- Playing experience: Kansas,
- Previous coaching experience: Kansas (Administrative Assistant, 1999-2003); North Carolina (Administrative Assistant, 2003-04; Director of Basketball Operations, 2005-06; Assistant Coach 2004-05 and 2006-
- Family: Wife Kris; Has twin daughters, Kate and Addison, born in August 2006

including 61 assists and just 24 turnovers as a senior. He scored his first basket as a freshman — a three-pointer — at NC State's Reynolds Coliseum.

He was a two-time Academic All-Big 12 selection.

Colin Bryan (C.B.) McGrath was born Nov. 21, 1975, in Indianapolis, Ind. He is one of 20 members of his family who have attended the University of Kansas.

McGrath attended Topeka West High School, where he earned 13 varsity letters in basketball, cross country, track and golf. He was the Kansas High School Player of the Year in basketball as a senior and placed in the top 10 in the state in cross country and golf.

He earned a B.A. in human biology and a master's degree in education. McGrath's wife, Kris played tennis at KU, where she was the Big 12 Player of the Year. The couple had twin daughters, Kate and Addison, in August 2006.





Robert Crawford



53



Basketball Staff Basketball Staff







MARC DAVIS Head Athletic Trainer/ Physical Therapist



Marc Davis is the head athletic trainer and physical therapist for the University of North Carolina men's basketball team, a position he has held since the 1977-78 season. He has been a part of Tar Heel national championship

teams in each of the last three decades.

Davis received his Bachelor of Science degree in physical therapy from the University of North Carolina in 1974. After graduating from Carolina, he worked as a physical therapist at Danville Memorial Hospital in Danville, Va., from October 1974 to May 1975. He began his current tenure on the sports medicine staff at Carolina in July of 1975.

The 56-year-old Davis, a native of Wilmington, N.C., and alumnus of New Hanover High School, is a member of the American Physical Therapy Association and the National Athletic Trainers Association.

He was the recipient of the award for the outstanding physical therapist of the year for 1998 by the North Carolina Physical Therapy Association.

Davis' duties at Carolina consist of providing physical therapy and athletic training services to Carolina athletic teams. In addition to the men's basketball team, he also serves as head trainer for the men's and women's swimming and diving teams.

He also provides similar services to members of the general student body who are recommended to him by Student Health Service physi-

Davis is married to the former Paula Gee. They have an 18-year-old daughter, Irma Consuelo.

Kevin Cox/Getty Image



JONAS SAHRATIAN Strength & Conditioning Coordinator



Jonas Sahratian (pronounced suh-RAY-shun) is entering his fourth season as the strength and conditioning coordinator for the Tar Heel men's basketball program after serving in the same capacity at the

University of Kansas for five seasons.

Sahratian coordinates strength and conditioning for men's basketball and also works with the diving team.

He worked with Carolina head coach Roy Williams in Lawrence from January 1999 to April 2003. In 2003-04, he worked with KU basketball and also coordinated strength and conditioning for the volleyball, swimming and diving teams.

A native of Detroit, Mich., Sahratian graduated from Western Michigan University in 1997 with a bachelor of science degree in exercise science. In 2000, he received his master's in exercise physiology from Kansas.

In addition to working with Kansas athletics, Sahratian interned for two years at the Chicago Bulls/Vermeil's Sports and Fitness in Deerfield, Ill. He worked there during the Bulls' NBA championship seasons in 1996-97 and 1997-98.

He is a certified strength and conditioning specialist through the National Strength and Conditioning Association and a certified club coach through USA Weightlifting.

Sahratian and his wife, Grechen, reside in Durham.

Robert Crawford



WAYNE WALDEN Associate Director of the **Academic Support Center**



Wayne Walden enters his fifth season with the University of North Carolina academic advisory staff, having arrived in the summer of 2003 after spending 16 years in the student support services office at

the University of Kansas.

At Carolina, Walden coordinates academic support for men's basketball, volleyball and men's and women's swimming and diving. He oversees scheduling, registration, structured study halls, tutorial services and progress toward degrees for the student-athletes in those programs.

Walden was the Director of Degree and Career Counseling at Kansas and worked with the men's basketball, baseball, tennis and volleyball programs. He was also an instructor in KU's School of Education, where he taught a course designed to help seniors make the transition to post-college experiences.

Walden is a native of Topeka, Kan. He graduated from KU in 1984 with a degree in business administration and earned his master's in counseling psychology from Kansas in 1990.

ERIC HOOTS Video Coordinator



Eric Hoots is in his fourth season as video coordinator in the UNC Basketball office. His primary duties include taping Tar Heel games and practices, coordinating the exchange of scouting tape and supervising day-to-day

video needs.

Hoots, a 2004 UNC graduate with a degree in African-American Studies and Interpersonal Communications, was a three-year Tar Heel letterman as a varsity manager from 2001-2004. He served as head manager as a senior and also was a junior varsity manager for one season.

A native of Newton, N.C., Hoots attended Bandys High School in Catawba, where he played two years of varsity basketball.









Basketball Staff Basketball Staff





Preston Puckett Head Manager



Molly Brenner Manager



Bobby Cooper Manager



Brandon Rhodes Manager



Ryan Riedel Manager



Sean Stout Manager





Kaye Chase Office Staff



Cynthia Somers Office Staff



Catherine Frank Academic Support



Janet Huffstetler Academic Support



Dr. Tim Taft Director of Sports Medicine



Dr. Tom Brickner Team Physician



Angie Bitting Smith Center Managing Director



Clara Andrews Assistant to Smith Center Managing Director




Ronnie Sykes Smith Center Security



Smith Center Maintenance Staff (left to right): Chad Wade, Mitchell Kivett, Ron Pendleton, Randy Morris, Jonathan Guthrie, Chris Sparrow, Randy Young (Director), Danny Maddox, David Thomas















ACC CHAMPION TAR HEELS REACH NCAA FINAL EIGHT

The University of North Carolina men's basketball team in 2006-07 won 31 games and captured its 16th Atlantic Coast Conference championship. Carolina earned the No. 1 seed in the NCAA Tournament East Regional and advanced to the regional final before losing to Georgetown.

Carolina finished the season ranked No. 4 in the Associated Press poll and tied for No. 5 in the ESPN/USA Today Coaches poll.

HANSBROUGH NAMED TEAM MVP

Consensus first-team All-America Tyler Hansbrough was voted Most Valuable Player of the 2006-07 Carolina team. The Poplar Bluff, Mo., native averaged 18.4 points and 7.9 rebounds and was a unanimous first-team All-Atlantic Coast Conference selection for the second year in a row.

Sophomore swingman Marcus Ginyard was selected as the team's best defensive player, senior guard Dewey Burke was voted most inspirational player, freshman point guard Ty Lawson was named most improved player and freshman forward Brandan Wright was voted most outstanding freshman.

Lawson received the John Lotz Award for most assists on the team.

Seniors Reyshawn Terry and Wes Miller were elected permanent co-captains and Miller received the Burgess McSwain scholar-athlete award.

Statistical leaders included Wright (Mary Frances Andrews Award for field goal percentage), Danny Green (Martha Jordan Award for free throw percentage), Hansbrough (Benjamin and Oscar Vatz Award for rebounds) and Lawson (assists).

CAROLINA WINS ITS 16TH ACC TOURNAMENT

- Carolina won the 2007 ACC Tournament in Tampa, Fla. The Tar Heels beat Florida State, Boston College and NC State to win their 16th ACC Tournament championship.
- Prior to 2007, the last time UNC had won both a share of the ACC regular season title and the ACC Tournament in the same season was
- Freshman Brandan Wright became the fourth Tar Heel and the fifth player ever to be named MVP of the ACC Tournament. Fellow UNC stars Phil Ford, Sam Perkins and Jerry Stackhouse are the other Carolina freshmen to earn ACC Tournament MVP honors.

TAR HEELS SHARE ACC REGULAR SEASON TITLE

- The 2006-07 season was the 25th time Carolina has won at least a share of the ACC regular-season championship (and the second time under Roy Williams, joining 2004-05).
- Roy Williams has won or tied for 11 conference regular-season championships in 19 years as a head coach.

NCAA-RECORD 18 STRAIGHT YEARS WITH AN NCAA WIN **FOR WILLIAMS**

- When Carolina beat Eastern Kentucky in the first round of the 2007 NCAA Tournament in Winston-Salem, N.C., Roy Williams became the only coach in the nation to win at least one NCAA Tournament game in each of the last 18 seasons.
- The 18 consecutive years with at least one NCAA Tournament victory is a new NCAA record. Former UNC coach Dean Smith shared the previous record of 17 with Williams.

2006-07 Individual Honors

u Wayne Ellington

First-team All-ACC Tournament ACC Rookie of the Week (Dec. 4)

u Tyler Hansbrough

Naismith Trophy & Wooden Award Finalist USBWA National Player of the Year Finalist Consensus First-team All-America (Wooden Award. USBWA, NABC, The Sporting News, Rivals.com, National Collegiate Basketball Hall of Fame) Second-team All-America (AP, Basketball Times, SI.com)

First-team All-ACC (unanimous)

NCAA East Regional All-Tournament Team

USBWA District III Player of the Year NABC All-District 5 (first team)

NIT Season Tip-Off All-Tournament Team

u Ty Lawson

First-team All-ACC Tournament ACC All-Freshman Team Cousy Award finalist ACC Rookie of the Week (Jan. 29)

u Brandan Wright

All-Freshman Team (The Sporting News) First-team Freshman All-America (Rivals.com) NCAA East Regional All-Tournament Team ACC Player of the Week (March 12)

ACC Tournament MVP

First-team All-ACC Tournament (unanimous) Second-team All-ACC

ACC Rookie of the Year

ACC All-Freshman Team

Basketball Times All-District

NABC All-District 5 (first team)

Wooden Award Midseason All-America (top 30) ACC Rookie of the Week (Nov. 20, Nov. 27, Dec. 18,

Jan. 2, Jan. 8, Feb. 12 co-winner) NIT Season Tip-Off All-Tournament Team

Carolina in the Polls

ECDN/IICA Today

Date	AP	ESPN/USA Today
Preseason	2	2
Nov. 14	2	2
Nov. 21	2	2
Nov. 28	7	6
Dec. 5	3	3
Dec. 12	3	3
Dec. 19	2	2
Dec. 26	2	2
Jan. 2	2	2
Jan. 9	1	1
Jan. 16	4	4
Jan. 23	4	4
Jan. 30	3	3
Feb. 5	5	5
Feb. 12	4	4
Feb. 19	5	5
Feb. 26	8	8
March 5	8	8
March 12	4 (final)	4
Postseason	_	5 (tie)

Carolina in the 2007 NBA Draft

Brandan Wright: 1st round (eighth overall) Reyshawn Terry: 2nd round (44th overall)











The Tar Heels went 11-5 in ACC play in 2007, winning their 25th regular-season Atlantic Coast Conference championship by tying with Virginia. Carolina also won the 2007 ACC Tournament in Tampa, Fla.

UNC has won 15 regular-season championships outright, shared 10 others and won 16 ACC Tournament titles. Carolina's 25 regularseason titles are seven more than Duke and two more than the other 10 ACC teams combined.

ACC 50

The Tar Heels placed 12 on the ACC 50th Anniversary Team, more than any other school. Carolina's honorees included Lennie Rosenbluth, Billy Cunningham, Larry Miller, Charles Scott, Bobby Jones, Walter Davis, Phil Ford, James Worthy, Sam Perkins, Michael Jordan, Brad Daugherty and Antawn Jamison.

ACC Players of the Year

Ten different Tar Heels have been named ACC Player of the Year, including Larry Miller, who won the award in 1967 and 1968. Other Tar Heel recipients include Lennie Rosenbluth (1957), Pete Brennan (1958), Lee Shaffer (1960), Billy Cunningham (1965), Mitch Kupchak (1976), Phil Ford (1978), Michael Jordan (1984), Antawn Jamison (1998) and Joseph Forte (2001).

All-Americas

Forty-seven Tar Heels have earned All-America honors, including 33 first-team honorees. The most recent first-team selection was Tyler Hansbrough in both 2005-06 and 2006-07.

Phil Ford (1976-78), Mike O'Koren (1978-80) and Sam Perkins (1982-84) earned firstteam All-America honors on three occasions. Ford, O'Koren and Perkins and NC State's David Thompson and Virginia's Ralph Sampson are the only three-time, first-team All-Americas in ACC history.

Carolina is tied for second in NCAA history with 14 consensus first-team All-Americas. They include George Glamack (1940 and 1941), Lennie Rosenbluth (1957), Larry Miller (1968), Robert McAdoo (1972), Phil Ford (1977 and 1978), James Worthy (1982), Michael Jordan (1983 and 1984), Sam Perkins (1983 and 1984), Kenny Smith (1987), J.R. Reid (1988), Jerry Stackhouse (1995), Antawn Jamison (1998), Joseph Forte (2001) and Tyler Hansbrough (2007).

AII-ACC

Carolina has placed 66 players on the All-ACC first team, the most in league history. Duke is second with 54. Tyler Hansbrough was a unanimous selection in 2005-06 and 2006-07. Seven Tar Heels have earned first-team honRobert Crawford



ors three times – Lennie Rosenbluth (1956-58), York Larese (1959-61), Billy Cunningham (1963-65), Charles Scott (1968-70), Phil Ford (1976-78), Sam Perkins (1982-84) and Antawn Jamison (1996-98).

Draft Day

Carolina has had 92 players selected in the NBA Draft, including 36 players taken in the first round. The Tar Heels have had 17 players drafted in the first round in the last 19 years, including Lottery Pick Brandan Wright in 2007. In 2005, Marvin Williams (2nd), Raymond Felton (5th), Sean May (13th) and Rashad McCants (14th) became the first school to have four players taken in the NBA Draft Lottery.


James Worthy and Brad Daugherty were selected No. 1 overall in the draft. Worthy was selected in 1982 by the Lakers; Daugherty was taken No. 1 by Cleveland in 1986.

Michael Jordan was the third player selected in the 1984 Draft behind Hakeem Olajuwon (Houston) and Sam Bowie (Portland).

Final Four

Carolina has played in 16 Final Fours, tied with UCLA for most in the nation. The Tar Heels played in the Final Four in 1946, 1957, 1967, 1968, 1969, 1972, 1977, 1981, 1982, 1991, 1993, 1995, 1997, 1998, 2000 and 2005. The Tar Heels won the NCAA title in 1957, 1982, 1993 and 2005.

Rusty Clark (1967-69), Bill Bunting (1967-69) and Ed Cota (1997-98, 2000) are the only Tar Heels to start in three different Final Fours. Carolina holds the NCAA record for most play-



ers who have played in a Final Four with 135.

Final Four MVPs

Sean May had 26 points and 10 rebounds in Carolina's 75-70 win over Illinois in the 2005 NCAA championship game and was named the Most Outstanding Player of the Final Four. May is the third Tar Heel to win that award, along with James Worthy in 1982 and Donald Williams in 1993.

500 ACC Wins

The Tar Heels have won 548 regular-season ACC games, more than any other school in league history.

Freshmen

Carolina has had 13 players named to the ACC All-Freshman Team since its inception in 1992-93. Ty Lawson and Brandan Wright made the team in 2006-07, joining Tyler Hansbrough, Marvin Williams, Raymond Felton, Rashad Mc-Cants, Jawad Williams, Joseph Forte, Kris Lang, Ed Cota, Antawn Jamison, Jerry Stackhouse and Rasheed Wallace as All-ACC Freshman selections.

Eight Carolina players have been named ACC Rookie of the Year, including Sam Perkins (1981), Michael Jordan (1982), J.R. Reid (1987), Cota (1997), Forte (2000), Marvin Williams (2005), Hansbrough (2006) and Wright (2007).

Twenty-five Tar Heels have started their first game, the latest being Wayne Ellington and Brandan Wright in 2006-07.









Sally Sather

Hall of Famers

Eight Tar Heel coaches and players are members of the Naismith Basketball Hall of Fame, including 2007 inductee Roy Williams, who joined Larry Brown, coach Ben Carnevale, Billy Cunningham, Robert McAdoo, coach Frank McGuire, coach Dean Smith and James Worthy.

National Players of the Year

Nine different Tar Heels have won National Player of the Year honors, including consensus winners Phil Ford (1978), Michael Jordan (1984) and Antawn Jamison (1998). Other winners are Jack Cobb (1926), George Glamack (1940 and 1941), Lennie Rosenbluth (1957), James Worthy (1982), Kenny Smith (1987) and Jerry Stackhouse (1995). Jordan, named by eight organizations as a junior, also was The Sporting News' pick as a sophomore in 1983.

Associated Press (since 1961) - Jordan (1984), Jamison (1998)

Wooden Award (since 1977) – Ford (1978), Jordan (1984), Jamison (1998)

Naismith Award (since 1969) - Jordan (1984), Jamison (1998)

NABC (since 1975) - Ford (1978), Jordan (1984), Jamison (1998)

USBWA (since 1959) - Ford (1978), Jordan (1984), Jamison (1998)

NBA Champions

Michael Jordan won six NBA

In the late 1990s, the NBA selected its All-Time 50 Greatest Players. Former Tar Heels Billy Cunningham, Michael Jordan and James Worthy were named to the team. Carolina, Houston and LSU were the only schools to have three players on the team.

NCAA Tournament

Carolina is second in NCAA history with 39 appearances, 130 games played and 92 wins in the NCAA Tournament. The Tar Heels established an all-time record with 27 consecutive trips to the Tournament from 1975-2001. UNC has the third-best win percentage (.708) in Tournament history.

No. 1

Carolina has been ranked No. 1 in the nation

in the Associated Press poll in 16 different seasons since the AP began its rankings in 1948-49. Those seasons include 1957, 1958, 1959, 1978, 1982, 1983, 1984, 1986, 1987, 1988, 1993, 1994, 1995, 1998, 2001 and 2007.

The Tar Heels have been No. 1 on 85 occasions. Carolina is second in weeks ranked No. 1 in the country behind UCLA (128).

Carolina has been ranked in the

second-highest figure in NCAA basketball history. Carolina has appeared in the AP poll 722 times, more than any other school in history. Duke is second in ACC history, having been ranked 582 times.

Carolina is the only school in the country with 12 wins over the No. 1 ranked team in the AP poll, including a victory at Duke in 2006.

No. 1 vs. No. 2

Carolina has played in seven games involving the top two ranked teams in the country by the Associated Press poll and the Tar Heels are 7-0 in those games (4-0 as No. 1 and 3-0 as No. 2).

A list of those games:

March 23, 1957 - No. 1 UNC 54, No. 2 Kansas

Dec. 26, 1981 - No. 1 UNC 82, No. 2 Kentucky

Jan. 9, 1982 - No. 1 UNC 65, No. 2 Virginia 60 Feb. 4, 1986 - No. 1 UNC 78, No. 2 Ga. Tech 77

Feb. 3, 1994 - No. 2 UNC 89, No. 1 Duke 78

Feb. 5, 1998 - No. 2 UNC 97, No. 1 Duke 73

Apr. 4, 2005 - No. 2 UNC 75, No. 1 Illinois 70

1,000-Point Scorers

The Tar Heels have had 59 players reach 1,000 points. That figure is the most in the nation. Lousville is second with 57. Phil Ford (2,290), Sam Perkins (2,145), Lennie Rosenbluth (2,045), Al Wood (2,015) and Charles Scott (2,007) netted at least 2,000 points.


Wins

The Tar Heels have won 1,914 basketball games, the second-most in NCAA history. Carolina, Kentucky and Kansas are the only programs in the country with at least 1,900 wins.



championship rings. He is one of 13 former Tar Heels who have gone on to win NBA championship rings as players. Those 13 players have accounted for 29 rings. The rest of the ACC has a combined 21 players winning 34 rings.

















The 1946 Tar Heels, led by (I-r) John Dillon, Bob Paxton, Jim White and Jim Hayworth, made the first Final Four appearance in school history.

Jan. 27, 1910: Carolina defeats Virginia Christian, 42-21, in first game.

Feb. 20, 1915: Lynchburg YMCA wins 63-20, the most lopsided loss in UNC history (43 points).

Feb. 28, 1922: Cartwright Carmichael and Monk McDonald lead UNC to 40-26 win over Mercer for Southern Conference (SoCon) Tournament title.

March 4, 1924: 26-16 win over Alabama wins SoCon title and caps 26-0 season. Helms Foundation later selects Carolina as national champions.

Feb. 18, 1926: A 17-8 loss to NC State marks the fewest points in UNC history, but two weeks later, Carolina beats Mississippi State to win the SoCon Tournament.

Feb. 10, 1941: Two-time All-America George Glamack scores a record 45 points in 76-53 win over Clemson. Later that year, UNC loses to Pittsburgh and Dartmouth in first-ever NCAA Tournament appearance.

March 21, 1946: 57-49 win over NYU in Madison Square Garden is Carolina's first in the NCAA Tournament. Five days later, Oklahoma A&M beats UNC, 43-40, in NCAA championship game. "Hook" Dillon scores 16 for Tar Heels in title game, but Bob Kurland leads A&M with 23.

Dec. 3, 1951: 100-57 win over Furman marks the first of 169 games in which Carolina scores 100 or more points. The Tar Heels are

151-18 in those games.

Feb. 29. 1952: Duke's Dick Groat scores 48, Bernie Jernicki grabs 31 rebounds in 94-64 Blue Devil win.

Dec. 1, 1952: Frank McGuire Era begins with 70-50 win over The Citadel. McGuire would post a 164-58 record in nine seasons.

Dec. 12, 1953: 82-56 win over South Carolina is UNC's first ACC game and win.

Feb. 8, 1954: Virginia's Buzz Wilkinson scores 48 in 83-69 Wahoo win, most points ever vs.

UNC in an ACC game.

March 4, 1954: UNC loses first-ever ACC Tournament game, 52-51, to eventual champion NC State.

Dec. 14, 1955: Lennie Rosenbluth scores 29 as 16th-ranked Carolina beats fifth-ranked Alabama, 99-77, in UNC's first game as ranked team in AP poll.

Jan. 14, 1956: Rosenbluth ties UNC record with 45 points in a 103-99 win at Clemson. The Bronx native goes 15 for 23 from the floor and 15 for 24 from the line.

Feb. 24, 1956: Rosenbluth has 31 points and 14 boards in 73-65 win over Duke that clinches UNC's first-ever ACC regular-season title. Tar Heels, 11-3 in ACC, get first ACC Tournament win (over Virginia in quarterfinal), but are upset by No. 20 Wake Forest in semifinals.

Dec. 4, 1956: Rosenbluth sets UNC scoring record with 47 in season-opening win over Furman. Rosenbluth makes 20 of 37 shots from the floor and adds 17 rebounds.

Dec. 29, 1956: Carolina beats Wake Forest, 63-55, to win Dixie Classic for first time, one of four UNC wins that year over the Deacons (by a combined 18 points).

Jan. 30, 1957: Tar Heels beat Western Carolina, 77-59, in UNC's first-ever game as No. 1 ranked team in the nation (poll released Jan. 22).

Feb. 5-9, 1957: Rosenbluth scores eight of UNC's extra-session points in double-overtime win at Maryland followed by a 75-73 win over Duke as **Tommy Kearns** hits two free throws in the final minute to keep their unbeaten streak alive.

March 1, 1957: Rosenbluth scores 40 at Duke to cap perfect 14-0 ACC record. Rosenbluth, the National Player of the Year, sets UNC record averaging 28.0 points for the season.

March 7-9, 1957: Carolina wins first ACC Tournament title with wins over Clemson, Wake Forest and South Carolina, Rosenbluth has 45 in

	NCAA DIVISION I LEADERS IN ALL-TIME WINS (entering the 2007-08 season)										
No.	School	Season	Yrs.	Won	Lost	Tied	Pct.				
1.	Kentucky	1903	104	1,948	608	1	76.2				
2.	North Carolina	1911	97	1,914	696	0	73.3				
3.	Kansas	1899	109	1,906	782	0	70.9				
4.	Duke	1906	102	1,818	802	0	69.4				
5.	Syracuse	1901	106	1,704	782	0	68.5				
6.	Temple	1895	111	1,668	935	0	64.1				
7.	St. John's (N.Y.)	1908	100	1,659	831	0	66.6				
8.	Penn	1897	107	1,634	913	2	64.1				
9.	UCLA	1920	88	1,611	713	0	69.3				
10.	Indiana	1901	107	1,610	876	0	64.8				

NCAA DIVISION I LEADERS IN ALL-TIME WINNING PERCENTAGE (entering the 2007-08 season)

		(,		
No.	School	Season	Yrs.	Won	Lost	Tied	Pct.
1.	Kentucky	1903	104	1,948	608	1	76.2
2.	North Carolina	1911	97	1,914	696	0	73.3
3.	UNLV	1959	49	1,010	410	0	71.1
4.	Kansas	1899	109	1,906	782	0	70.9
5.	Duke	1906	102	1,818	802	0	69.4
6.	UCLA	1920	88	1,611	713	0	69.3
7.	Syracuse	1901	106	1,704	782	0	68.5
8.	Western Ky.	1915	88	1,548	764	0	67.0
9.	St. John's (N.Y.)	1908	100	1,659	831	0	66.6
10.	Utah	1909	99	1,595	833	0	65.7
(sou	rce: NCAA)						









CAROLINA'S FINAL NATIONAL POLL RANKINGS

	Media Poll	Coaches Poll
Year	(Started 1949)	(Started 1951)
1955-56	13th	11th
1956-57	1st	1st
1957-58	13th	12th
1958-59	9th	6th
1959-60	Not Ranked	14th
1960-61	5th	6th
1966-67	4th	3rd
1967-68	4th	4th
1968-69	4th	2nd
1970-71	13th	13th
1971-72	2nd	2nd
1972-73	11th	12th
1973-74	12th	8th
1974-75	9th	10th
1975-76	8th	6th
1976-77	5th	3rd
1977-78	16th	10th
1978-79	9th	3rd
1979-80	15th	15th
1980-81	6th	6th
1981-82	1st	1st
1982-83	8th	8th
1983-84	1st	1st
1984-85	7th	7th
1985-86	8th	8th
1986-87	2nd	3rd
1987-88	7th	8th
1988-89	5th	4th
1990-91	4th	4th
1991-92	18th	12th
1992-93	4th	1st
1993-94	1st	9th
1994-95	4th	3rd
1995-96	25th	24th
1996-97	4th	4th
1997-98	1st	3rd
1998-99	13th	18th
1999-00	Not Ranked	11th
2000-01	6th	10th
2003-04	18th	22nd
2004-05	2nd	1st
2005-06	10th	14th
2006-07	4th	tied 5th

first round over Tigers and hits three-point play to beat Deacs in semifinals. The 45 points stand today as the ACC Tournament single-game record

March 22, 1957: Pete Brennan sends national semifinal vs. Michigan State into second overtime with four seconds left and UNC wins, 74-70 in triple overtime. Rosenbluth (31) and Bob Cunningham (19) lead the Tar Heels.

March 23, 1957: No. 1 Carolina beats No. 2 Kansas, 54-53, in another triple overtime classic. Kearns jumps center against 7-0 All-America center Wilt Chamberlain. Rosenbluth scores 20, but fouls out in regulation. UNC center **Joe Quigg** hits the winning free throws with six seconds left in the third OT and Carolina caps perfect 32-0 season as national champions.

Dec. 21, 1957: Jerry West leads eighthranked West Virginia to 75-64 win over No. 1 Carolina in the finals of the Kentucky Invitational, ending UNC's 37-game win streak.

Jan. 14, 1958: Third-ranked UNC beats No. 1 NC State, 72-68, the first of an NCAA record 11 wins over No. 1 ranked teams.

Dec. 29, 1959: York Larese sets ACC record in 75-53 win over Duke by making 21 free throw attempts.

Dec. 2, 1961: Bryan McSweeney and Jim Hudock each score 20 and Larry Brown has 12 points and eight rebounds as Carolina beats Virginia, 80-46, in **Dean Smith's** first game as head

Dec. 17, 1962: Yogi Poteet scores 17 and Billy Cunningham grabs 17 rebounds in Dean

Smith's first of 13 wins against Kentucky (against only three losses), a 68-66 victory in Lexington.

Jan. 13, 1964: Cunningham scores 40 and has 28 rebounds in 97-88 win over Maryland, one of the Kangaroo Kid's 40 consecutive double-doubles.

Dec. 7, 1964: Bob Lewis and Cunningham score 23 and 22 points, respectively, and Carolina beats 11th-ranked Kentucky, 82-67, in Charlotte, Dean Smith's first win over a ranked opponent.



Jan. 13, 1964: Billy Cunningham has 40 points and 28 rebounds against Maryland, one of his 40 double-doubles in a row.

Dec. 4, 1965: UNC beats William and Mary, 82-68, in the first game played at Carmichael Auditorium.

Dec. 16, 1965: Lewis scores a UNC-record 49 points in 115-80 win over Florida State, a mark that stands today. Lewis goes 18 of 25 from the floor and 13 of 16 from the line and adds seven boards and five assists. He averages 27.4 points that year, second-best ever by a Tar Heel.

March 4, 1966: Mike Lewis hits a free throw to break a 20-all tie and give second-ranked Duke a 21-20 win in the ACC semifinals. **John Yokley** and Duke's Steve Vacendak share game-scoring honors with six points. Only a combined 36 field goal attempts are taken in a classic delay game. The Blue Devils led 7-5 at halftime.

March 11, 1967: Carolina had won the ACC regular-season title for the first time under Dean Smith, then beat Duke for the third time, 82-73, to win Smith's first ACC Tournament crown. MVP **Larry Miller** had 32 points and Lewis added 26.

March 17, 1967: Fourth-ranked Carolina beats No. 5 Princeton for Dean Smith's first NCAA Tournament win. Lewis earns regional MVP honors as UNC beats Boston College the next day to advance to the Final Four, where they lose to Dayton in the national semifinal.




March 23, 1957: Fans celebrate in Chapel Hill after Carolina wins its first NCAA title.

arolina Basketball History









March 15, 1969: Charles Scott hits a gamewinning jump shot to beat Davidson and send Carolina to a second of three straight Final Fours.



Feb. 25, 1978: Phil Ford races off the court in celebration of his career-high 34 points in his final home game, an 87-83 win that clinched a third consecutive ACC regular-season title for Carolina.

Feb. 21, 1968: Rusty Clark sets UNC record with 30 rebounds in 83-60 win over Maryland.

March 2, 1968: Thirdranked UNC had already clinched its second straight ACC regular-season title, but lose in triple overtime at 10th-ranked Duke, 87-86. Miller plays all 55 minutes and has 15 points and 15 rebounds.

March 9, 1968: Miller (21 points) earns his second ACC Tournament MVP in a row as Carolina beats NC State, 87-50, still the largest margin in ACC championship game.

March 15-16, 1968:

Fourth-ranked Tar Heels beat No. 3 St. Bonaventure and No. 8 Davidson behind regional MVP Clark to advance to Final Four. Clark has 22 points and 17 rebounds in regional final. Tar Heels beat Ohio State in Final Four, but fall to Lew Alcindor and UCLA, 78-55, for national title in Los Angeles Sports Arena.

Feb. 26, 1969: Bill **Bunting** leads balanced effort with 14 points as Tar

Heels beat South Carolina in Columbia to wrap up third straight ACC regular-season title.

March 8, 1969: Charles Scott scores 40 points, 29 in the second half, as Carolina beats Duke, 85-74 in ACC title game. Duke leads by nine at the half, but Scott sets ACC championship game scoring record and wins MVP honors.

March 15, 1969: Scott hits the game-winning jumper at the buzzer to beat Lefty Driesell's Davidson Wildcats, 87-85, to win NCAA East Regional and advance to third consecutive Final Four. Carolina loses to Purdue behind Rick Mount's 36 points.

Jan. 17, 1970: Scott scores 43 in 91-90 loss to Wake Forest. Later that year, the ACC's leading scorer and co-Male Athlete of the Year scores 41 points in ACC Tournament loss to Virginia. Scott averages 27.1 points, the third-highest

FOUR-YEAR STARTERS (since 1972-73)

Player	Seasons
Walter Davis	1974-77
Phil Ford	1975-78
Mike O'Koren	1977-80
Sam Perkins	1981-84
Brad Daugherty	1983-86
Kenny Smith	1984-87
Jeff Lebo	1986-89
Ademola Okulaja	1996-99
Jason Capel	1999-2002
Kris Lang	1999-2002

FIRST-GAME STARTERS (since 1972-73)

The following Carolina players started their first game as freshmen:

their first game as fresh	nmen:
Name	Season
Phil Ford	.1974-75
Mike O'Koren	.1976-77
James Worthy	.1979-80
Michael Jordan	.1981-82
Kenny Smith	.1983-84
J.R. Reid	.1986-87
Pete Chilcutt	.1987-88
Rick Fox	.1987-88
Vince Carter	.1995-96
Antawn Jamison	.1995-96
Ed Cota	.1996-97
Brendan Haywood	.1997-98
Jason Capel	.1998-99
Kris Lang	.1998-99
Joseph Forte	
Adam Boone	.2000-01
Jawad Williams	.2001-02
Raymond Felton	.2002-03
Sean May	.2002-03
Rashad McCants	.2002-03
Quentin Thomas	.2004-05
Bobby Frasor	.2005-06
Marcus Ginyard	.2005-06
Tyler Hansbrough	.2005-06
Wayne Ellington	.2006-07
Brandan Wright	.2006-07

mark by a Tar Heel.

March 13, 1971: South Carolina beats UNC, 52-51, on a Tom Owens lay-up at the buzzer in the ACC championship game. Owens' basket followed a jump ball with just three seconds to play. Lee Dedmon shared MVP honors as a member of the second-place team.

March 27, 1971: Bill Chamberlain scores 34 points and had 10 rebounds as UNC beats Georgia Tech, 84-66, to win the NIT. The Tar Heels also beat Julius Erving and Massachusetts in the first round, Providence and Duke (in the semifinal), all in Madison Square Garden.

Jan. 29, 1972: A 92-72 win over Maryland is Carolina's 1,000th victory. The Terps won the rematch in overtime, but Carolina won the rubber match, 73-59, to win the ACC Tournament. MVP **Robert McAdoo** averaged 15 points in the Tournament and **Dennis Wuycik** scored 24 in the championship game.

March 18, 1972: Second-ranked Carolina beats

No. 3 Penn, 73-59, to advance to the Final Four. Wuycik (18), McAdoo (17) and **George Karl** (16) lead Carolina past the Quakers. McAdoo has 24 points and 15 rebounds in Final Four loss to Florida State, but fouled out with 13 minutes to play. McAdoo declares for the NBA after his junior year, his only year as a Tar Heel, and was selected No. 1 in the NBA Draft.

Jan. 19, 1974: All-America **Bobby Jones** steals the ball and drives the length of the floor for a game-winning lay-up as time expires in 73-71 win at Duke.

March 2, 1974: Freshman Walter Davis banks in a 35-footer at the buzzer to send the game to overtime, where the Tar Heels beat Duke, 96-92. Carolina trails the Blue Devils by eight points with 17 seconds to play in regulation, but UNC rallies behind Jones, who had four points and a steal.









MILESTONE WINS IN CAROLINA BASKETBALL HISTORY Victory No. Opponent Score Virginia Christian, Jan. 27, 1911 42-21 100 29-23 at Duke, March 7, 1922 Salisbury YMCA, Dec. 10, 1927 200 45-14 300 24-23 at Virginia, Jan. 29, 1934 400 42-38 at Asheboro McCrary Eagles, Dec. 30, 1939 NC State in Southern Conf. Tournament, Feb. 22,1945 500 55-28 600 64-42 South Carolina, Jan. 18, 1950 700 63-55 Wake Forest in Dixie Classic, Dec. 29, 1956 800 100-71 Virginia at Greensboro, N.C., Jan. 13, 1962 900 82-54 Georgia Tech at Charlotte, N.C., Jan. 27, 1968 1,000 92-72 Maryland, Jan. 29, 1972 Georgia Tech at Charlotte, N.C., Feb. 6, 1976 <u>1,100</u> 79-74 1,200 73-70 (OT) Rutgers at Madison Square Garden, Feb. 14,1980 1,300 64-51 St. John's at Madison Square Garden, Dec. 29, 1983 1,400 96-80 Clemson, Feb. 21, 1987 1,500 92-70 N.C. State, Feb. 7, 1991 1,600 90-67 Pittsburgh, Nov. 29, 1994 1,700 60-45 Virginia, Feb. 11, 1998 1,800 68-65 Connecticut, Jan. 18, 2003 1,900 77-61 Georgia Tech, Jan. 20, 2007 1st ACC Win 82-56 South Carolina, Dec. 12, 1953 1st ACC Tournament Win 81-77 Virginia at Raleigh, N.C., March 1, 1956 South Carolina at Raleigh, N.C., March 9, 1957 1st Win in ACC Final 95-75 1st NCAA Tournament Win 57-49 NYU at Madison Square Garden, March 21, 1946 1st NCAA championship 54-53 (3 OT) Kansas at Kansas City, Mo., March 23, 1957 1st win under Dean Smith 80-46 Virginia, Dec. 2, 1961 1st NCAA championship 54-53 (3 OT) Kansas at Kansas City, Mo., March 23, 1957 Boston College at College Park, Md., March 18, 1967 1st Final Four under Dean Smith 96-80 1st NCAA championship 63-62 Georgetown at New Orleans, March 29, 1982 under Dean Smith 90-79 Last win in Carmichael Auditorium NC State, Jan. 4, 1986 1st win in Smith Center 95-92 Duke, Jan. 18, 1986 Michigan at New Orleans, April 5, 1993 2nd NCAA championship 77-71 under Dean Smith 877th win under Dean Smith 73-56 Colorado at Winston-Salem, N.C., March 15, 1997 1st win under Bill Guthridge 84-56 Middle Tennessee State, Nov. 14, 1997 500th ACC win 61-60 Florida State, Feb. 8, 2003 1st win under Roy Williams 90-64 Old Dominion, Nov. 22, 2003 1st Final Four under Roy Williams Wisconsin at Syracuse, N.Y., March 27, 2005 88-82 1st NCAA championship 75-70 Illinois at St. Louis, Mo., April 4, 2005 under Roy Williams 16th ACC Tournament title 89-80 NC State at Tampa, Fla., March 11, 2007

March 6-8, 1975: Phil Ford becomes first freshman to win ACC Tournament MVP honors after leading Carolina to the title with 70-66 victory over defending NCAA champion NC State and David Thompson. Tar Heels beat Wake Forest, 101-100, in overtime in the quarterfinal after trailing by eight points with 50 seconds to play. **Brad Hoffman** sends the game into overtime with a 12-foot jumper with two seconds to play. Ford scores 29 and UNC needs overtime again to knock out Clemson in semifinals, then scores 24 in championship game win over Norm Sloan's Wolfpack.

Feb. 14, 1976: Mitch Kupchak has 35 points and 21 rebounds and Davis has 26 points, 11 boards and six steals as Carolina works four overtimes to beat Tulane, 113-106, in the Louisiana Superdome. It is the longest game in Carolina history.

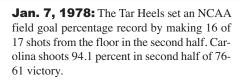
March 8, 1976: Wally Walker scores 21 points to lead sixth-seeded Virginia to 67-62 win over regular-season champion UNC in ACC championship game.

March 5, 1977: Ford scores 26 and freshman **Mike O'Koren** adds 21 as Carolina returns the favor from a year before, beating Virginia, 75-69, in the ACC final. Tournament MVP **John Kuester** handles the ball after Ford fouls out with 5:45 to play and goes 6 for 6 from the line. Ford scores 19 of his 26 in the first half. **Bruce Buckley** gives UNC the lead for good, breaking a 67-all tie.

March 17, 1977: Ford hyper-extends his right elbow, but scores 29 points, including the winning free throw with two seconds left in 79-77 win over Notre Dame (on St. Patrick's Day) in the NCAA East Regional semifinal.

March 19, 1977: Davis, playing with a broken finger on his shooting hand, scores 21 points as fifth-ranked UNC beats No. 13 Kentucky, 79-72, to reach the Final Four.

March 26, 1977: O'Koren scores 31 as Tar Heels edge No. 4 UNLV, 84-83, in national semifinal. Carolina loses a second-half lead and the championship two days later to Al McGuire's Marquette Warriors, 67-59.



Feb. 25, 1978: Ford scores a career-high 34 points on 13 of 19 shooting from the floor in his final game at Carmichael Auditorium, an 87-83 win over Duke. Ford clinches third straight ACC regular-season title with two free throws with six seconds left.

Dec. 16, 1978: O'Koren's 18 points and six assists out-duels "Magic" Johnson's 18 points, six assists and eight turnovers in UNC's 70-69 win over No. 3 Michigan State. The Spartans went on to win the 1979 NCAA title.

Jan. 17, 1979: Dudley Bradley steals the ball from Clyde Austin and dunks home the game-winner with seconds to play in a 70-69 win over NC State in a game that stuns the Reynolds Coliseum crowd. Carolina led 40-19, but the Pack came back to take the lead before Bradley's heroics.

Feb. 24, 1979: Carolina holds the ball in the first half and fails to score as Duke leads, 7-0, at intermission. The Tar Heels wait 12:25 into the game before attempting a shot. Both teams score 40 in the second half and Duke wins, 47-40, in one of the most famous delay games ever played.

March 3, 1979: One week after the 47-40 game in Durham, No. 7 Carolina beats No. 5 Duke, 71-63, in ACC Tournament finals. Bradley, the MVP, had 16 points, seven steals and four assists and O'Koren led with 18 points.

March 11, 1979: ACC champion Tar Heels, ranked No. 3 in the nation, are upset by Penn, 72-71, in Raleigh in the NCAA Tournament. Quaker forward Tony Price scores 25. Duke loses to St. John's the same day in what was dubbed "Black Sunday."

Jan. 12, 1980: Al Wood scores 20 and **Dave Colescott** adds 18 as 15th-ranked Tar Heels knock off No. 1 Duke at Cameron.

Feb. 28, 1981: Gene Banks hit a turnaround baseline jumper to beat Carolina, 66-65, in overtime. Banks scored 25 points. Freshman **Sam Perkins** led UNC with 24.

March 7, 1981: Carolina overcomes a 36-32 halftime deficit by shooting 63 percent in the second half and beats Maryland, 61-60, in the ACC championship game. **James Worthy** leads with 19. **Jimmy Black's** steal and lay-up gives



Carolina Basketball Histo







Carolina the lead for good. Perkins scores 22 in quarterfinal vs. NC State and 18 in semifinal vs. Wake Forest and becomes the second freshman to earn ACC Tournament MVP honors.

March 28, 1981: Senior forward Wood, who was the West Regional MVP after a 21-point, 17-rebound effort in Final 8 win over Kansas State, torches Virginia for 39 points in the Final Four. Wood sets a national semifinal scoring record by making 14 of 19 from the floor and 11 of 13 from the line. Perkins holds National Player of the Year Ralph Sampson to three field goals and 11 points.

March 30, 1981: Isiah Thomas has 23 points, five assists and four steals to lead Indiana past UNC, 63-50, in the NCAA championship game in Philadelphia. Wood leads Carolina with 18 points. The game tips off less than eight hours after an assassination attempt on President Ronald Reagan. The game is almost postponed due to the events in Washington, D.C.

Nov. 28, 1981: Michael Jordan scores 12 points in his debut with the top-ranked Tar Heels, a 74-67 win over Kansas.

Dec. 26, 1981: Worthy (26), Perkins (21) and Jordan (19) combine for 66 points as No. 1 Carolina beats No. 2 Kentucky, 82-69, in the N.J. Meadowlands. It's the first and only time the two schools that rank 1-2 in all-time victories will play as the top two ranked teams in the AP poll.

Jan. 9, 1982: In another 1 vs. 2 match-up, top-rated Carolina edges Virginia, 65-60, despite Sampson's 30 points and 19 rebounds. Worthy and Jordan combine for 33 points.

March 7, 1982: Leading 44-43 with 7:34 to play, Carolina spreads the floor and beats the Cavaliers, 47-45, for the ACC championship. Matt Doherty makes three of four free throws in the final 28 seconds to secure the win and the ACC title. Virginia shoots 67 percent from the floor, but only gets 33 field goal attempts. Worthy leads UNC with 16 points.

March 27, 1982: Perkins scores 25 points and grabs 10 rebounds and Jordan drops in 18 as UNC beats Houston, 68-63, in the Final Four semifinal in New Orleans. The Tar Heels shoot 59 percent from the floor.

March 29, 1982: Final Four MVP Worthy scores a game-high 28 points and Michael Jordan hits the game-winning shot from the left wing with 17 seconds to play as Carolina beats Georgetown, 63-62, in one of the Final Four's greatest championship games ever played. Worthy makes 13 of 17 shots from the floor and has three steals, including one at the end of the game

NCAA CHAMPIONSHIPS	
School	Titles
UCLA	11
Kentucky	7
Indiana	5
North Carolina	4
Duke	3
Cincinnati	2
Connecticut	2
Kansas	2
Louisville	2
Michigan State	2
NC State	2
Oklahoma State	2
San Francisco	2
Florida	2



Note: With the exception of Rodl, all other UNC players and coaches have represented the United States.

Allen Dean Steele/Daily Tar Heel



March 29, 1982: Freshman Michael Jordan hit this game-winning jump shot to lift the Tar Heels to a 63-62 win over Georgetown in the 1982 NCAA championship game in New Orleans.

that seals the victory. Jordan scores 16, and Georgetown's freshman center Patrick Ewing has 23 points and 11 rebounds. The win gives Dean Smith his first of two NCAA championships. The Tar Heels trail, 32-31, at halftime, but shoot 61 percent in the second half (11 of 18).

Nov. 30, 1982: Defending NCAA champs drop their first two games against St. John's and Missouri and avoid an 0-3 start when Jordan comes up with a steal and a spinning, 24-foot jumper at the buzzer to send Tulane game into overtime. Tar Heels prevail, 70-68 in triple OT.

Jan. 15, 1983: Perkins scores 36 in Charlottesville and Tar Heels knock off secondranked Virginia, 101-95.

Feb. 10, 1983: Top-ranked Carolina trails No. 3 Virginia by 16 points in the second half and by 10 with 4:12 to play, but pulls out an improbable 64-63 win, one of the most memorable ever in Carmichael Auditorium. Jordan's offensive rebound basket pulls the Tar Heels to within a point, then Jordan strips Rick Carlisle of the ball and slams home the go-ahead basket.

Dec. 3, 1983: Second-ranked Carolina wins at Stanford, 88-75, to give Dean Smith his 500th victory.

Feb. 12, 1984: Joe Klein scores 20 as Eddie Sutton's Arkansas Razorbacks upset No. 1 Carolina, 66-65, in Pine Bluff, Ark. Jordan scores 21 in defeat.











March 3, 1984: Playing his final home game, Doherty hits a runner in the lane that ties the game at the end of regulation and the Tar Heels beat Duke in two overtimes, 96-83, to preserve a perfect 14-0 mark in the ACC. Jordan and Perkins, also playing in their Carmichael finales, score 25 apiece and Steve Hale has 13 assists.

March 22, 1984: Freshman guard Steve Alford scores 27 points to lead unranked Indiana to a 72-68 win over No. 1 Carolina in the NCAA second round in Atlanta. Perkins scores 26 in his final game as a Tar Heel and finishes his career first at UNC in rebounding and second in scoring. Jordan battles foul trouble and an injured finger, scoring 13 points in just 26 minutes before fouling out. The Hoosiers shoot 69 percent (11 for 16) in the second half and 65 percent for the game.

Dec. 27, 1985: Ranzino Smith and Kevin Madden both score 17 points to lead nine players in double figures as Carolina scores a schoolrecord 129 points in 129-45 win over Manahattan in Miami.

Jan. 4, 1986: Brad Daugherty scores 28 points in 90-79 win over NC State in the final regular-season game played in Carmichael Auditorium. The Tar Heels conclude play there with a 169-20 record.

Jan. 18, 1986: Hale scores 28 and Daugherty adds 23 and 11 rebounds as No. 1 Carolina beats No. 3 Duke, 95-92, in first game played in the Smith Center.

Feb. 4, 1986: Daugherty's 22 points and Joe Wolf's 14 points, 13 rebounds lead No. 1 UNC past No. 2 Georgia Tech, 78-77, in overtime in Atlanta.

Feb. 20, 1986: Len Bias scores 35 points to lead Maryland to 77-72, overtime win, UNC's first defeat in the Smith Center.

March 7, 1987: Joe Wolf scores 27 and Jeff Lebo nets 22 in 84-82, double-overtime win over Virginia in the ACC semifinals. The next day, sixth-seeded NC State goes 14 for 14 from the line and beats the top-seeded Tar Heels, 67-66, for the ACC title.

March 21, 1987: No. 2 ranked Carolina is upset by No. 10 Syracuse, 79-75, in the NCAA East Regional final. Rony Seikaly leads the Orange with 26 points. Kenny Smith has 25 points and seven assists in his final game as a Tar Heel.

Nov. 21, 1987: In a rematch of the previous year's regional final, Carolina beats No. 1 ranked Syracuse, 96-93, in overtime in the Hall of Fame Classic. Playing without a suspended **J.R. Reid**,



March 12, 1989: Steve Bucknall's late three-point play in the finals led UNC to the 1989 ACC Tournament championship.

the Tar Heels rally from an 11-point halftime deficit. Ranzino Smith (21), Lebo (20) and freshmen Rick Fox (15) and Pete Chilcutt (14) lead UNC.

March 19, 1988: Carolina shoots a schoolrecord 79.0 percent from the floor (49 of 62) in 123-97 rout over Loyola Marymount in NCAA Tournament second round. Ranzino Smith makes 11 of 14 shots en route to 27 points. UNC has 36 assists on 49 baskets. Carolina has 26 turnovers, 20 more than Loyola, and wins by 26.

Nov. 18, 1988: Lebo sets school record with 17 assists in 111-84 win over Chattanooga in Preseason NIT.

Jan. 18, 1989: Playing without Lebo, who was injured in 106-83 loss at Virginia the previous game, UNC beats No. 1 and unbeaten Duke, 91-71, in Cameron. Scott Williams scores 22 to lead the Tar Heels.

March 12, 1989: Steve Bucknall's threepoint play with 1:46 left breaks a 66-all tie and Tournament MVP Reid leads with 14 points as UNC beats Duke, 77-74, in Atlanta to win Carolina's first ACC championship in seven years. The game is one of the most intense in ACC history. Carolina commits 26 turnovers, but holds Duke to 39 percent shooting, including 3 of 23 from three-point range.

Nov. 24, 1989: King Rice's bank shot at the buzzer beats James Madison, 80-79, in the first round of the Maui Invitational. Carolina rallies from a 79-70 deficit with less than a minute to

Dec. 27, 1989: Rice (22) and Fox (20) lead seven Tar Heels in double figures as UNC beats Kentucky, 121-110, in Louisville. It is the highest scoring, non-overtime game in UNC history.

March 17, 1990: Fox banks in the gamewinner as time expires and eighth-seeded Carolina beats No. 1 ranked and top-seed Oklahoma, 79-77, in the NCAA second round.

Jan. 9, 1991: Hubert Davis scores 25 in a 105-73 win over Maryland, Dean Smith's 700th win. He is the first ACC coach to win 700 games.

Feb. 7, 1991: Carolina beats NC State, 92-70, in Chapel Hill. The night before, the same teams play in Raleigh, a 97-91 Wolfpack win. The Feb. 7 game, which is also Carolina's 1500th victory, is re-scheduled from Jan. 15, 1991, because of the outbreak of the Gulf War.

March 10, 1991: Tournament MVP Fox scores 25, Davis adds 17 and Rice has seven assists and no turnovers as Carolina routs Duke, 96-74, in ACC championship game. Duke had won both regular-season games.

March 24, 1991: NCAA East Regional MVP Fox and Davis each score 19 points as Carolina holds off Mark Macon and Temple, 75-72, to advance to the Final Four for the first time since 1982. Macon scores 31 and narrowly misses a long three-pointer at the buzzer that would sent the game to overtime.

March 30, 1991: Davis leads all scorers with 25 points, but Carolina shoots 38 percent for the game (3 of 18 from three-point range) and falls to Kansas, 79-73, in Indianapolis in the Final Four. The Jayhawks are coached by former UNC assistant Roy Williams.

Feb. 2, 1992: Derrick Phelps sets UNC record for steals with nine in 86-76 win at Georgia Tech.

Feb. 5, 1992: In a game most remembered for blood streaming down the back of Eric Montross' head, UNC beats defending NCAA champion and No. 1 Duke, 75-73, causing the students to rush the floor for the first time ever at the Smith Center.


Feb. 8, 1992: Carolina trails Wake Forest by 22 points, but rallies for an 80-78 win on Brian Reese's buzzer-beating jumper. The Deacons led by 11 with 6:17 to play, before a 10-0 run by











April 5, 1993: Donald Williams is named Final Four MVP as Carolina downs Michigan 77-71 for Dean Smith's second national championship.

UNC. Davis leads the Tar Heels with 30.

Dec. 29, 1992: Jalen Rose's offensive rebound basket at the buzzer gives No. 6 Michigan a 79-78 win over No. 5 Carolina in the semifinals of the Rainbow Classic in Honolulu. The teams would meet again later that season.

Jan. 27, 1993: Florida State leads by 17 at halftime and 73-54 with less than nine minutes to play. Carolina reels off 15 straight points, however, and takes the lead for good on a George Lynch steal and dunk with just under two minutes to play. Donald Williams seals the win at the free throw line as UNC outscores the Seminoles, 28-4, over the last nine minutes.

March 28, 1993: Cincinnati's Nick Van Exel scores 21 first-half points and the Bearcats lead Carolina by as many as 15 in the first half. Then Derrick Phelps clamps down on Van Exel and East Regional MVP Lynch scores 21 and grabs 14 rebounds in 75-68 overtime win to send Carolina to the Final Four. Lynch had 22 against Arkansas in the regional semifinal. Williams had 22 and 20 in the two regional games.

April 5, 1993: Final Four MVP Williams score 25 points for the second Final Four game in a row, Montross scores 16 and Lynch posts his fourth straight double-double as Carolina avenges earlier loss to Michigan with 77-71 victory. The win gives Dean Smith his second NCAA championship. Williams hits 5 of 7 threepointers in both Final Four games, including a 78-68 win over Roy Williams-led Kansas in the semifinal.

Feb. 3, 1994: Carolina prevails, 89-78, in the first-ever meeting against Duke in which the schools are ranked 1-2 in the country. Secondranked Tar Heels get 18 points, six assists and no turnovers from Phelps.

March 12, 1994: ACC Tournament classic as UNC erases five-point deficit late in regulation and beats Wake Forest, 86-84 in overtime. Dante Calabria send the game to overtime and Jerry Stackhouse wins it. It is Dean Smith's 800th win.

March 20, 1994: No. 1 Carolina is knocked out of the NCAA Tournament in the second round, 75-72, by Boston College.

Feb. 2, 1995: Stackhouse (25), Rasheed Wallace (25) and Williams (24) combined for 74 points and Carolina beats Duke, 102-100, in double overtime. Blue Devil guard Jeff Capel sends the game into second overtime with a halfcourt three-pointer, but a Jeff McInnis steal and basket provides the winning margin for UNC.

March 11-12, 1995: Wallace scores 33 in overtime win over Maryland in ACC semifinals, then sprains an ankle late in the championship game against Wake Forest. The Deacons, led by 37 points from Randolph Childress, beat Carolina, 82-80, in overtime.

March 25, 1995: No. 4 Carolina beats No. 2 Kentucky, 74-61, in Birmingham to advance to Final Four. Regional MVP Stackhouse has 18 points, 12 rebounds, six assists, two steals and two blocks. UNC falls to Arkansas in the Final Four, in part due to a leg injury Stackhouse suffers 12 seconds into the national semifinal.

Jan. 8, 1997: Carolina leads Maryland in Chapel Hill by 22, but the Terps outscore UNC, 41-9, to win 85-75. UNC would begin ACC play 0-3 and avoids an 0-4 start by outscoring NC State 12-0 in the final two minutes of a 59-56 win on Jan. 15.

Feb. 12, 1997: Ed Cota's baseline floater with 4.5 seconds to play gives Carolina a 45-44 win at NC State. It is the fewest points ever by Carolina in a Dean Smith victory.

March 8-9, 1997: ACC Tournament MVP Shammond Williams scores 24 in semifinals vs. Wake Forest and 23 in championship vs. NC State as Carolina wins ACC Tournament for 13th and final time under Dean Smith.

March 15, 1997: Carolina beats Colorado, 73-56, in NCAA Tournament second round in Winston-Salem. The news of the day is the win is Dean Smith's 877th, breaking Adolph Rupp's all-time record for coaches.

March 23, 1997: Shammond Williams scores 22 and Vince Carter adds 18 as Carolina beats Louisville, 97-74, to send Dean Smith to his 11th Final Four. Smith would coach his final game, a 66-58 loss to Arizona, in Indianapolis on March 29, 1997.

Oct. 9, 1997: Dean Smith retires after 36 years as head coach. Bill Guthridge, Smith's assistant for 30 years, is named head coach. Guthridge leads UNC to a 34-4 record, ACC title and Final Four berth, and is named National Coach of the Year.


Feb. 5, 1998: Antawn Jamison, the 1998 National Player of the Year, scores 35 points as No. 2 Carolina beats No. 1 Duke, 97-73.

Feb. 8, 1998: Shammond Williams scores 42 in 107-100 double overtime win at Georgia Tech.

Feb. 11, 1998: Carolina wins its 1700th game, a 60-45 victory at Virginia.

March 8, 1998: Jamison shakes off a leg injury and earns ACC Tournament MVP honors with 22 points and 18 rebounds. The Tar Heels score last 15 points in 83-68 win over top-ranked Duke in ACC Tournament championship. Carolina later advances to Final Four as the topranked team with a 75-64 win over Connecticut, but is upset by 7th-ranked Utah, 65-59.

March 19, 2000: Joseph Forte scores 17 points and Cota has 10 assists to lead No. 8 seed Carolina to a 60-53 win over top seed Stanford in



March 25, 1995: Dean Smith, Rasheed Wallace and No. 4 Carolina beat No. 2 Kentucky to advance to the Final Four.











the NCAA second round.

March 24-26. 2000: Wins over Tennessee and Tulsa send Guthridge to his second Final Four in three years as head coach. Freshman Forte scores 28 in 59-55 regional final win over Tulsa. Guthridge retires in June 2000 with a three-year record of 80-28.

Nov. 10-11, 2000: Carolina beats Winthrop, 66-61, in Matt Doherty's first game as head coach. The next night, Forte drops 38 on Tulsa to set the Smith Center scoring record.

Dec. 4/17, 2000: Brendan Haywood and Jason Capel post triple-doubles in wins over Miami and Buffalo, respectively.

Feb. 1, 2001: Haywood hits two free throws with one second to play to give UNC an 85-83 win at Duke. Forte is sensational with 24 points, 16 rebounds, six assists and three steals.

Jan. 9, 2002: Juan Dixon scores 29 as Maryland beats UNC, 112-79, the most points ever allowed by Carolina in a regulation game. The Tar Heels would finish the year 8-20, missing the NCAA Tournament for the first time since 1974.

Nov. 18, 2002: Rashad McCants scores 28 points in his freshman debut and starts with Raymond Felton and Sean May - the first time in history the Tar Heels start three freshmen - in 85-55 win over Penn State.

Nov. 27, 2002: McCants scores 25 as Tar Heels upset Roy Williams and No. 2 Kansas, 67-56, in Preseason NIT semifinals. UNC knocks off Stanford two nights later to win the title.

Jan. 18, 2003: McCants scores 27 as UNC upsets No. 6 Connecticut, 68-65. The win is Carolina's 1,800th, making UNC only the second school to have 1,800 wins.

Feb. 8, 2003: Jawad Williams scores 20 in 61-60 win over Florida State, making UNC the first school with 500 ACC victories.

March 14, 2003: Three weeks after losing by 40 points at Maryland, Carolina upsets the Terps, 84-72, in ACC quarterfinals behind 25 points from Jawad Williams and 20 points, 10 assists from Felton.

Nov. 22, 2003: Carolina beats Old Dominion, 90-64, in Roy Williams' first game as head coach. Williams took over the program on April 14, 2003, two weeks after Doherty resigned. Doherty went 53-43 in three seasons.



Apr. 4, 2005: Sean May and Carolina top Illinois 75-70 for Roy Williams' first national championship.

Dec. 7, 2003: Felton sets a UNC record with 18 assists against George Mason.

Dec. 20, 2003: Wake Forest tops Carolina, 119-114 in triple overtime, in one of the ACC's most memorable regular-season games ever played.

Jan. 17, 2004: No. 9 Carolina beats No. 1 Connecticut, 86-83, as McCants scores 27, including UNC's final 10 points. His three-pointer with six seconds to play beats the Huskies, who later that year win the NCAA title.

March 6, 2005: Marvin Williams' threepoint play with 17 seconds left gives Carolina a 75-73 win over Duke as the Tar Heels clinch first in the ACC regular-season standings outright for the first time since 1993. May has a game-high 26 points and 24 rebounds, the most ever by a player in the Smith Center.

March 27, 2005: May earns Syracuse Regional MVP honors with 29 points and 12 rebounds in an 88-82 win over Wisconsin that sends Roy Williams to the Final Four for the first time as UNC's head coach. McCants hits a goahead three-pointer late and blocks a Badger three attempt to preserve the win.

April 2, 2005: Senior captain Jawad Williams scores 20 points and the Tar Heels hold Michigan State to 29 percent shooting from the floor in the second half in an 87-71 UNC win in the national semifinals.

April 4, 2005: Marvin Williams tips in the game-winner with 1:17 to play, Final Four MVP Sean May has a game-high 26 points and Raymond Felton makes key plays down the stretch as No. 2 Carolina beats No. 1 Illinois, 75-70, to win UNC's fourth NCAA title and the first for Coach Roy Williams. Felton hits a three to break a 65-all tie, then adds a steal and three clutch free throws in the final minute. The Illini, who had been ranked No. 1 since early December and had just one loss all year, went 12 for 40 from threepoint range.

June 28, 2005: Carolina becomes the first school to have four lottery selections in one NBA Draft as Marvin Williams (2), Felton (5), May (13) and McCants (14) go in the first 14

Feb. 15, 2006: Tyler Hansbrough scores an ACC-freshman-record 40 points in an 82-75 win over Georgia Tech in the Smith Center.

March 4, 2006: Carolina beats No. 1 Duke 83-76 on Senior Night in Durham. The Tar Heels' four freshmen (Bobby Frasor, Marcus Ginyard, Danny Green and Hansbrough) outscored Duke's four seniors (including first-team All-Americas J.J. Redick and Shelden Williams), 55-51.

Dec. 9, 2006: Hansbrough scores 24 and Carolina routs High Point, 94-69, to give Roy Williams his 500th win as a college head coach. Williams reached the mark in his 19th season, faster than any coach in history.


March 11, 2007: Brandan Wright becomes the fifth freshman to win ACC Tournament MVP honors after leading UNC to its first ACC title since 1998 and record-tying 16th overall. Wright had 20 points in the semifinals and 16 in the championship against NC State. Seniors Wes Miller and Reyshawn Terry hit two three-pointers apiece in the finals.











36 Seasons 879-254 (77.6 pct.)

EDUCATION

B.A., Communications Kansas '53

- ✓ Smith retired with more wins (879) than any other coach in NCAA Division I history. Bob Knight now owns that record.
- ✓ In 36 years, Smith coached Carolina to 11 Final Fours, two national titles and 13 ACC Tournament Championships.
- ✓ More than 96 percent of Smith's lettermen graduated
- ✓ From 1981 to 1989, Carolina was ranked in the final Top 10 of both the Associated Press and coaches' poll each year.
- ✓ Smith was named the second-best coach in college basketball history (behind John Wooden) by the NABC in 2000.
- ✓ Smith was inducted into the Naismith Memorial Basketball Hall of Fame in Springfield, Mass., in 1983. He was also inducted into the North Carolina Hall of Fame in 1981. In 2006, he was named to the inaugural class of the National Collegiate Basketball Hall of Fame (along with James Naismith, John Wooden. Oscar Robertson and Bill Russell). He was inducted into the FIBA Hall of Fame in
- ✓ Smith was voted ACC Coach of the Year eight times - in 1967, 1968, 1971, 1976, 1977, 1979, 1988 and 1993.

When ESPN's award-winning SportsCentury program selected the greatest coaches of the 20th Century, it came to no surprise that Carolina basketball coach Dean Smith was among the top seven of all-time. Smith joined other legends Red Auerbach, Bear Bryant, George Halas, Vince Lombardi, John McGraw and John Wooden as the preeminent coaches in sports history.

Smith's tenure as Carolina's basketball coach from 1960-97 is a record of remarkable achievement and consistency. In 36 seasons at UNC, Smith's teams had a record of 879-254. His teams won more games than those of any other Division I men's basketball college coach in history, a record broken in 2007 by Bob Knight.

- Smith coached Carolina to the 1982 and 1993 NCAA championships and the 1971 NIT title.
- Under Smith, the Tar Heels won at least 20 games for 27 straight years and 30 of his final 31. No coach in history has ever produced that many consecutive 20-win seasons.
- Carolina was ranked in the final Top 10 of both the Associated Press and coaches' polls each year from 1981-89. That nine-year run is the second-longest streak of Top 10 finishes in history, exceeded only by UCLA's 13-year string from 1967 to 1979.
- The Tar Heels were ranked among the nation's final Top 15 teams in 28 of his last 31 seasons, missing only in 1970, 1990 and 1996, and were among the Top 10 on 23 occasions during that period. Smith's teams finished the season ranked No. 1 in at least one of the two major polls four times (1982, 1984, 1993 and 1994).
- Smith's teams were also the dominant force in the ACC. The Tar Heels under Smith had a record of 364-136 in ACC regular-season play, a winning percentage of .728.
- The Tar Heels finished at least third in the ACC regular-season standings for 33 successive seasons. In that span, Carolina finished first 17 times, second 11 times and third



Dean Smith was named the 1997 Sports Illustrated Sportsman of the Year.

five times.

- Smith's teams finished in the ACC upper division all but one time. That was in 1964, when Caolina was fifth and had its only losing record in ACC regular-season play under Smith at 6-8.
- Carolina won 13 ACC Tournaments under Smith. Mike Krzyzewski of Duke ranks second in ACC Tournament titles with 10.
- His teams played in 11 Final Fours, second in number only to Wooden, who had 12.
- Smith's teams made 23 consecutive appearances in the NCAA Tournament.
- In his last 31 years, Smith led the Tar Heels into the NCAA Tournament 27 times.
- Carolina reached the Sweet 16 of NCAA play each season from 1981-93. That 13-year streak is the second-longest in Tournament history to a 14-year stretch by UCLA from 1967 to 1980.

The awards and accolades continue to be given to Smith, even after he stepped down as Carolina's head coach on October 9, 1997. Smith was named Sportsman of the Year by Sports Illustrated, Honorary Coach of the Year by the United States Olympic Committee, received the Arthur Ashe Award for Courage at the annual ESPY Awards, and was honored with special awards for contributions to basketball by the Atlanta Tipoff Club and New York Athletic Club. He was inducted into the FIBA Hall of Fame in 2007.

In 2006, he was named to the inaugural class of the National Collegiate Basketball Hall of Fame (along with James Naismith, John Wooden, Oscar Robertson and Bill Russell).

Smith also became the first recipient of the Mentor Award for Lifetime Achievement, given by the University of North Carolina Committee on Teaching Awards for "a broader range of teaching beyond the classroom."

He's recognized throughout the sports world for his character, his innovations to the game and his ability to have established Carolina's program as one of the greatest in college basketball. Smith's players consistently produce on the floor, in the classroom and in life.

When Smith broke Rupp's record in 1997, his coaching peers had this to say.

John Wooden: "What's more impressive to me about Dean than the record is how good he is as a teacher of basketball. I've always said he's a better teacher of basketball than anyone else. I couldn't begin to teach players the things Dean has taught them. I've admired him because there's more to him than just wins."

Bob Knight: "Let me say some things that he won't say. He's going to say an awful lot about teams and that's the way it should be. But let me put it in perspective. His being able to do that and do it at a single institution, do it through all the years without ever having a problem with any kind of recruiting violation or probation, is a very singular accomplishment in college basketball. I think it's a great achievement, indicative of a guy who really knows how to coach and has decided from day one that things are going to be done the absolute right way. He's not going to tell you, but just take my word for it. That's a great, great accomplishment for a coach."

Mike Krzyzewski: "It's singularly such a tremendous accomplishment. Whatever is written about him in a positive sense he justly deserves. I know he'll give credit, as we all









WINNINGEST NCAA MEN'S BASKETBALL COACHES BY VICTORIES ENTERING THE 2007-08 SEASON

Coach (Teams Coached)	Yrs	Wins
Bob Knight* (Army, Indiana, Texas Tech)	41	890
2. Dean Smith (North Carolina)	36	879
3. Adolph Rupp (Kentucky)	41	876
4. Don Meyer* (Hamline, Lipscomb, Northern St.)	35	862
5. Herb Magee* (Philadelphia Univ.)	40	833
6. Jim Phelan (Mt. St. Mary's)	49	830
7. Clarence "Big House" Gaines (Winston-Salem State)	47	828
8. Jerry Johnson (LeMoyne-Owen)	47	821
9. Eddie Sutton (Creighton, Arkansas, Kentucky, Oklahoma St.)	36	798
10. "Lefty" Driesell (Davidson, Maryland, James Madison, Ga. St.)	41	786
*indicates active coach in 2007-08		
(source: NCAA)		

would, to the players who have played for us, but in this situation the praise for him should rise well above that for the players who played for him."

Roy Williams: "He has a basketball program, he doesn't have a team. And when you have a program, you're concerned about the kids' entire lives, their entire existence ... and what they're going to do after they leave you and what kind of effect you can have on them as they mature."

Dave Odom: "What boggles the mind about him, at least to me, are the numbers of nights he's gone into the arena and been ready to compete on every single possession. I've not done it anywhere close to half as often and there are nights when it seems the season will never end. And yet, he's there, ready to go, always figuring out a way to beat you. Whenever I think about it, I shake my head in wonder."

Terry Holland: "He has been a target for all of us who coached in the ACC to shoot for. It is not always the most pleasant position to be in. The Carolina program was the measuring stick to everybody who came into the league. He has been willing to be the measuring stick. He helped create national exposure not only for North Carolina, but also for the other ACC teams as well and made us all improve our programs."

Perhaps his greatest form of praise on a worldwide level came when a group of his peers, including Hall of Fame coaches Henry Iba, Pete Newell and Auerbach, chose Smith to coach the U.S. Olympic basketball team in the 1976 Montreal Games. The Americans finished a controversial second to the Soviet Union at Munich in 1972. Smith was given the challenge of

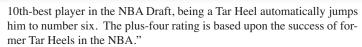
trying to develop a team to regain the Gold Medal against a group of improving international teams.

He named his long-time assistant, Bill Guthridge, and Georgetown's John Thompson, to be his assistants on the Olympic Team staff. Smith's teaching skills were put to one of their toughest tests.

Smith molded a group of college all-stars into a cohesive unit during a few short weeks in that summer of 1976 and led them to the gold medal, sweeping through the Games undefeated and beating Yugoslavia in the championship game. Emphasizing a tough pressure defense and a fast-breaking, attacking style on offense, the Americans returned to the top of the international game.

Just as Smith used his talents to develop that 1976 all-star team into an Olympic champion, he has prepared a host of players for successful careers in the NBA.

"UNC is a plus-four school," Orlando Magic Vice President of Basketball Operations-Player Personnel John Gabriel said about Smith's teams, "meaning that if I rate a player as the



The Miami Heat's Pat Riley, who coached former Tar Heel standout James Worthy to three world titles with the Los Angeles Lakers, is another believer in Smith's program.

"We always look for players from North Carolina," said Riley. "If we could draft players every year from North Carolina, we'd do it. You know they know how to play. The players are so full of character like James and Michael Jordan. I have a lot of respect for Coach Smith. I'm the beneficiary of a man who has taught all these guys how to play the game. When they come to the pros, they're refined. They're ready to step right in."

During his last 31 seasons, since Smith's Tar Heels won their first ACC title in 1967, the Tar Heels had a record of 813-207, winning 79.7 percent of their games.

In 23 of those 31 seasons, Carolina won either the ACC regular-season, tournament or both. Most schools are happy just to win 20 games in a season. At Carolina, it became a habit. No school in the country won more total games in that 31-year period than Carolina. UCLA was second with 751. The Tar Heels also had the most wins over his last 20 seasons with 539, and over his last 10 years with 268.

For Smith and his players, the word "class" applied to the team's exemplary sportsmanship on the court, to its excellent academic performance and to Smith's belief that basketball involves many complexities that must be learned over the course of time — that coaching and playing the game is a classroom situation in its own right.

Smith's teams have won championships at every level. There were NCAA titles in 1982 and 1993 and the NIT in 1971. His gold medal-winning team at the 1976 Summer Olympic Games makes Smith one of only three men in history to coach teams to that troika of an NCAA title, NIT championship and Olympic victory. The others are Pete Newell and Bob Knight.

Smith's coaching skills and dedication to playing with class are the reasons he was inducted into the Naismith Memorial Basketball Hall of Fame in Springfield, Mass., in 1983. He was also inducted into the North Carolina Sports Hall of Fame in 1981.

A key to Smith's success was his ability to change Carolina's style to fit his personnel. He favored an offense which used the fast break whenever

possible and featured a quick passing attack. But, he was also comfortable in a more disciplined style of play. He liked to play multiple defenses to confuse opponents. However, his preference was a pressure, man-to-man to speed up the action.

The fast-breaking attack, great teamwork in a set offense and steals produced by the defense resulted in a number of easy baskets. Along with good shot selection, those things have helped Carolina annually rank among the best shooting teams in the nation. Carolina failed to hit at least 50 percent from the field just four time in his last 27 years. Even in those four seasons, Carolina topped the ACC in field goal shooting each year.

Among Smith's many innovations were the run-and-jump defense, the scramble defense out of man-to-man pressure defense, the point zone, team huddles at the foul line, double-teaming the screen-and-roll, the free-lance passing game and multiple screens against zone defenses.

Born February 28, 1931, in Emporia, Kan., Dean Edwards Smith grew up as the son of public school teachers. He graduated from Topeka High School in 1949 and went to the University



Rich Clarkson







of Kansas on an academic scholarship. He played varsity basketball and baseball and freshman football for the Jayhawks. He was a member of Jayhawk basketball teams that won the NCAA title in 1952 and finished second in 1953.

Smith was an assistant coach at Kansas to Phog Allen and Dick Harp, then served in the U.S. Air Force as a lieutenant. While in the service, he played and coached basketball in Germany. Smith served for three years as an assistant basketball coach under Bob Spear, recognized by his peers as one of the outstanding coaches in the history of the game, and one year each as head baseball and head golf coach at the United States Air Force Academy. In 1958, the late Frank McGuire asked him to join his staff at Carolina as an assistant coach. Smith served as an assistant under McGuire for three years before McGuire resigned to become head coach of the NBA's Philadelphia Warriors in the summer of 1961. At that time, Carolina Chancellor William Aycock tapped the 30-year-old Smith to become UNC's head coach.

Smith shared his knowledge of the game with a talented group of assistants. Many of his assistants went on to head coaching jobs, including Larry Brown, Roy Williams, John Lotz, Kenny Rosemond, Eddie Fogler, Randy Wiel and Bill Guthridge.

Smith's talents do not lie solely in tutoring quality college coaches as is evidenced by the number of outstanding players who have gone on to professional careers after their days in Chapel Hill. In Smith's 36-year tenure, more than 50 of his players went on to play pro basketball in the NBA or ABA and more played in other professional leagues both in the United States and overseas.

Six of Smith's players won rookie of the year awards in either the NBA or ABA, including Charlie Scott, Robert McAdoo, Walter Davis, Phil Ford, Michael Jordan and Vince Carter.

"Coach taught me the game, when to apply speed, how to use your quickness, when to use that first step, or how to apply certain skills in cer-

ACC TOURNAMENT TITE

Frank McGuire (N. Carolina & S. Carolina)

ACC REGULAR-SEASON TITLES WON BY COACH

Name, School Dean Smith (North Carolina)

Name, School(s) Dean Smith (North Carolina)

Mike Krzyzewski (Duke)

Everett Case (NC State)

Mike Krzyzewski (Duke)

Vic Bubas (Duke)

Vic Bubas (Duke)

ES WON BY COACH

Titles

Titles

17

11

13

Years in ACC

Years in ACC

36

27

10

11

36

27

tain situations," says Jordan. "Dean Smith gave me the knowledge to score 37 points a game and that's something people don't understand."

Smith coached players who went on to become doctors, lawyers and businessmen. Better than 95 percent of his lettermen earned their degrees.

NBA head coach George Karl: "I don't think any of the lettermen can really express the family atmosphere that he's built, the tradition that he's built of loyalty and cama-

raderie. It's a fraternity that's very much admired by basketball people in the world."

Michael Jordan: "The camaraderie that he has with his players goes a long way. He's taught a lot of us similar traits and we've accepted that and we've moved on as players and people. That's something we treasure more so than maybe our basketball experience — the things that we learned away from the game.

"He's like a second father to me. When I first left school I was unsure, nervous, scared, going into a situation I wasn't really comfortable with and I didn't know if I was ready for it. He calmed me down with a fatherly attitude, taking me under his wing and teaching me a lot of things about being an adult."

Phil Ford: "My first impression of Coach Smith was honesty. He didn't promise me playing time. In fact, he told me I might have to play on the junior varsity my first year. That kind of set me back. But my mom really liked that because she said, 'Phil, if he's not out here promising you that you will start, that means you go there and work hard and do the best that

YEAR-BY-YEAR WITH DEAN SMITH AT NORTH CAROLINA

Year	Overall W-L	Pct.	ACC W-L	ACC Regular Season Finish	ACC Tournament Finish		nal Polls a Coaches	Post-Season Finish
1961-62	8-9	47.1	7-7	Tied 4th	Quarterfinalist			
1962-63	15-6	71.4	10-4	3rd	Semifinalist			
1963-64	12-12	50.0	6-8	5th	Semifinalist			
1964-65	15-9	62.5	10-4	Tied 2nd	Quarterfinalist			
1965-66	16-11	59.3	8-6	Tied 3rd	Semifinalist			
1966-67	26-6	81.3	12-2	1st	Champion	4th	3rd	NCAA 4th Place
1967-68	28-4	87.5	12-2	1st	Champion	4th	4th	NCAA Finalist
1968-69	27-5	84.4	12-2	1st	Champion	4th	2nd	NCAA 4th Place
1969-70	18-9	66.7	9-5	Tied 2nd	Quarterfinalist			NIT Final 16
1970-71	26-6	81.3	11-3	1st	Finalist	13th	13th	NIT Champion
1971-72	26-5	83.9	9-3	1st	Champion	2nd	2nd	NCAA 3rd Place
1972-73	25-8	75.8	8-4	2nd	Quarterfinalist	11th	12th	NIT 3rd Place
1973-74	22-6	78.6	9-3	Tied 2nd	Semifinalist	12th	8th	NIT Final 16
1974-75	23-8	74.2	8-4	Tied 2nd	Champion	9th	10th	NCAA Final 16
1975-76	25-4	86.2	11-1	1st	Finalist	8th	6th	NCAA Final 32
1976-77	28-5	84.8	9-3	1st	Champion	5th	3rd	NCAA Finalist
1977-78	23-8	74.2	9-3	1st	Semifinalist	16th	10th	NCAA Final 32
1978-79	23-6	79.3	9-3	Tied 1st	Champion	9th	3rd	NCAA Final 32
1979-80	21-8	72.4	9-5	Tied 2nd	Semifinalist	15th	15th	NCAA Final 32
1980-81	29-8	78.4	10-4	2nd	Champion	6th	6th	NCAA Finalist
1981-82	32-2	94.1	12-2	Tied 1st	Champion	1st	1st	NCAA Champion
1982-83	28-8	77.8	12-2	Tied 1st	Semifinalist	8th	8th	NCAA Final 8
1983-84	28-3	90.3	14-0	1st	Semifinalist	1st	1st	NCAA Final 16
1984-85	27-9	75.0	9-5	Tied 1st	Finalist	7th	7th	NCAA Final 8
1985-86	28-6	82.4	10-4	3rd	Quarterfinalist	8th	8th	NCAA Final 16
1986-87	32-4	88.9	14-0	1st	Finalist	2nd	3rd	NCAA Final 8
1987-88	27-7	79.4	11-3	1st	Finalist	7th	8th	NCAA Final 8
1988-89	29-8	78.4	9-5	Tied 2nd	Champion	5th	4th	NCAA Final 16
1989-90	21-13	61.8	8-6	Tied 3rd	Quarterfinalist			NCAA Final 16
1990-91	29-6	82.9	10-4	2nd	Champion	4th	4th	NCAA Final 4
1991-92	23-10	69.7	9-7	3rd	Finalist	18th	12th	NCAA Final 16
1992-93	34-4	89.5	14-2	1st	Finalist	4th	1st	NCAA Champion
1993-94	28-7	80.0	11-5	2nd	Champion	1st	9th	NCAA Final 32
1994-95	28-6	82.3	12-4	Tied 1st	Finalist	4th	3rd	NCAA Final 4
1995-96	21-11	65.6	10-6	3rd	Quarterfinalist	25th	24th	NCAA Final 32
1996-97	28-7	80.0		Tied 2nd	Champion	4th	4th	NCAA Final 4
36 Years	879-254	77.6	364-1 (72.8		13 ACC titles			2 NCAA titles 11 Final Fours

you can do, then he won't be out promising your job to another high school player.' And if you think about it, that made a lot of sense."

Larry Brown: "Nobody's done it better over a longer period of time than he has. He won in the '60s, '70s, '80s and '90s and if you look at his

teams, they've always been innovative, he hasn't been lost or left behind. He's always stayed ahead. He's kept young. He's learned to deal with all kinds of athletes and the changes we've all faced."

Smith was the winningest coach in the history of the NCAA Tournament with 65 victories (currently second). In 36 ACC Tournaments, he had a coaching record of 58-23, a winning percentage of .716.

Smith, who played for the legendary Phog Allen at Kansas in the early 1950s, is one of

only two men to both play on and coach an NCAA championship team. Smith was a member of the Jayhawk squad that won college basketball's top prize in 1952. He then coached the Tar Heels to national titles in 1982 and 1993. Knight is the other person to accomplish the feat. Bob Knight played on Ohio State's 1960 championship team and then coached Indiana to three titles.

After taking Carolina to the NCAA championship game in 1977, Smith was named National Coach of the Year by the NABC. He received similar honors from the U.S. Basketball Writers Association and Basketball Weekly in 1979 and from Medalist in 1982. He was named the Naismith National Coach of the Year in 1993 after leading the Tar Heels to the national crown.

In 1993, the Atlantic Coast Sportswriters Association named Smith the ACC Coach of the Year, an honor he received on seven other occasions as well—1967, 1968, 1971, 1976, 1977, 1979 and 1988.



Frank McGuire & Bill Guthridge



HEAD COACHING RECORD

EDUCATION

✓ B.S., Mathematics

COACHING HIGHLIGHTS

✓ Won more games (58) in his

NCAA history and shares the

three-year coach (80).

as a head coach.

head coach.

first two years than any coach in

NCAA record for most wins by a

✓ Was just the second coach in

history to lead teams to two Final

Fours in his first three seasons

✓ Was the consensus national

✓ Was a part of 14 Final Fours,

including one as a player, 11 as

an assistant coach and two as a

coach of the year in 1997-98.

Kansas State '60

/ M A Education







EDUCATION

schools.

Hall of Fame

NCAA championship

coach of the year.

UNC COACHING RECORD

COACHING HIGHLIGHTS ✓ Is the only coach in history to

win ACC titles at two different

✓ Is a member of the Naismith

✓ Was a three-time national

Coached Carolina to the 1957

Frank McGuire

Frank McGuire came to Chapel Hill prior to the 1952-53 season after five seasons at St. John's. His 1952 team had reached the NCAA championship game before losing to Kansas.

> finished first or tied for first place in the Atlantic Coast Conference standings five times in this period.

> With his many contacts among New York high school coaches, he developed a pipeline of top talent for Carolina. This "underground railroad" brought players like Lennie Rosenbluth, Tommy Kearns, Pete Brennan, Joe Quigg and Bob Cunningham to Chapel Hill. They were the starters on McGuire's greatest team — the 1957 squad that went 32-0 and swept the NCAA title.

Carolina.

The highlight of McGuire's Tar Heel career was the 1957 season. Rosenbluth was one of the national scoring leaders, averaging 28.0 olina's 32 victories, 13 were by 10 points or

The 1957 Final Four in Kansas City is regarded as one of the played. Carolina topped Michigan State, 74-40, in a triple-overtime semifinal game. The

next game the Tar Heels had to go three overtimes again before outlasting Kansas, featuring Wilt Chamberlain, 54-53.

McGuire hired Dean Smith to be his top assistant prior to the 1958-59 season. Smith replaced McGuire when he moved to the NBA in 1961.

As coach of the Philadelphia Warriors, he led his team to a 49-31 record. The Warriors—with Hall of Famers Paul Arizin, Tom Gola and Chamberlain—lost to the Boston Celtics in the Eastern Conference finals.

McGuire returned to the college ranks for the 1964-65 season at South Carolina. He compiled a 283-142 record in 16 seasons with the Gamecocks. That gave him a career record of 549-236 in 30 years. He led South Carolina to its only ACC regular-season title in 1970 and only ACC Tournament championship in 1971.

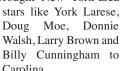
McGuire, a member of the Naismith Hall of Fame, was the first coach in history to win 100 games at three schools and also to take two schools to the NCAA championship game. He remains the only man in history to win ACC titles at two schools.

He was named national coach of the year three times—in 1952 at St. John's, 1957 at Carolina and 1970 at South Carolina.



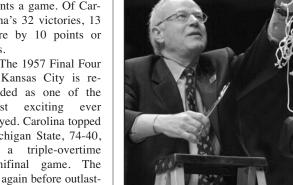
His nine-year record was 164-58. Carolina

McGuire also brought New York-area



points a game. Of Carless.

most exciting



Tom Copeland/News & Record

Bill Guthridge

Bill Guthridge led the Tar Heels to two Final Fours in three years as head coach and was consensus National Coach of the Year in 1998. He won more games than any college head coach in history after two sea-

sons and tied Everett Case for most coaching victories after three years. He played or coached in 14 Final Fours, more than any person in NCAA history. That includes two as a head coach at Carolina, 10 as a Tar Heel assistant coach, and one each as a player and assistant coach at his alma mater, Kansas State.

Guthridge was Dean Smith's assistant for 30 years. He joined the UNC staff in 1967 after five years as assistant to Tex Winter at Kansas State. In his 33 seasons at Carolina, the Tar Heels won two NCAA championships (1982 and 1993), played in 12 Final Fours, won the ACC Tournament championship 13 times and played in the ACC Tournament championship game a total of 22 times. The Tar Heels finished first or tied for first in the ACC regular season 16 times, finished second or tied for second in the ACC regular season 11 times, and finished third or tied for

third in the ACC regular season


He was a part of 867 wins in 33 seasons at Carolina and 960 college coaching victories overall, including 93 wins on the staff at Kansas State. He was on the sidelines for a record 73 NCAA Tournament victories, including 71 at Carolina and two at Kansas State.

The Parsons, Kan., native posted an 80-28 record in three seasons as Carolina's head coach. Guthridge led the 1998 and 2000 UNC teams to the Final Four. He joined Ohio State's Fred Taylor as just the second man in history to lead

teams to two Final Fours in his first three seasons as a head coach. He was named National Coach of the Year in 1997-98 by the National Association of Basketball Coaches, the Atlanta Tipoff Club (Naismith Award), CBS/Chevrolet, the Columbus (Ohio) Touchdown Club and The Sporting News. That year, UNC went 34-4 and Guthridge set the NCAA record for wins by a first-year head coach with 34. He directed UNC to the 1998 Atlantic Coast Conference Tournament championship and was named the ACC Coach of the Year.

He coached 1997-98 National Player of the Year Antawn Jamison and 1998-99 NBA Rookie of the Year Vince Carter, both of whom entered the NBA Draft after their junior seasons. In his tenure at UNC, he coached five National Players of the Year, six ACC Players of the Year, five ACC Rookies of the Year and 28 first-team All-ACC players. He also coached 66 players who were selected in the NBA and/or ABA Drafts.

Guthridge was an assistant coach along with Hall of Famer John Thompson under Dean Smith in 1976 when the United States won the Olympic gold medal in Montreal.



Heels to the 1957 NCAA title.









History & Record Book



NCAA TOURNAMENT RECORDS

ALL-TIME APPEARANCES

leam	NO.
Kentucky	48
North Carolina	39
UCLA	39
Kansas	36
Indiana	34

ALL-TIME CONSECUTIVE APPEARANCES

Team	No.
North Carolina, 1975-2001	27
Arizona, 1985-present	23
Indiana, 1986-2003	18
Kansas, 1990-present	18
Kentucky, 1992-present	16

ALL-TIME TOURNAMENT GAMES

Team	No.
Kentucky	141
North Carolina	130
UCLA	121
Duke	113
Kansas	112

ALL-TIME TOURNAMENT WINS

Team	No.
Kentucky	98
North Carolina	92
UCLA	89
Duke	85
Kansas	76

TOURNAMENT WINNING PERCENTAGE

Team	Pct. (Record)
Duke	75.2 (85-28)
UCLA	73.6 (89-32)
North Carolina	70.8 (92-38)
UNLV	69.8 (30-13)
Kentucky	69.5 (98-43)



NCAA Tournament Appearances (39)

1941, 1946, 1957, 1959, 1967, 1968, 1969, 1972, 1975, 1976, 1977, 1978, 1979, 1980, 1981, 1982, 1983, 1984, 1985, 1986, 1987, 1988, 1989, 1990, 1991, 1992, 1993, 1994, 1995, 1996, 1997, 1998, 1999, 2000, 2001, 2004, 2005, 2006, 2007

NCAA Championships (4)

1957, 1982, 1993, 2005

NCAA Championship Game Appearances (8)

1946, 1957, 1968, 1977, 1981, 1982, 1993, 2005

NCAA Final Four Appearances (16)

1946, 1957, 1967, 1968, 1969, 1972, 1977, 1981, 1982, 1991, 1993, 1995, 1997, 1998, 2000, 2005

NCAA Elite Eight Appearances (22)

1941, 1946, 1957, 1967, 1968, 1969, 1972, 1977, 1981, 1982, 1983, 1985, 1987, 1988, 1991, 1993, 1995, 1997, 1998, 2000, 2005, 2007

NCAA Sweet 16 Appearances (27)

1946, 1957, 1967, 1968, 1969, 1972, 1975, 1977, 1981, 1982, 1983, 1984, 1985, 1986, 1987, 1988, 1989, 1990, 1991, 1992, 1993, 1995, 1997, 1998, 2000, 2005, 2007















CAROLINA VS. OPPONENTS IN THE NCAA TOURNAMENT

CAROLIN	IA V3. U	PPONENT
Opponent	Record	Last Played
Air Force	1-0	2004
Alabama-Birmingham	1-0	1986
Alabama	2-1	1992
Arizona	0-2	1997
Arkansas	1-2	1995
Auburn	1-0	1985
Boston College	2-1	1994
California	1-0	1997
Canisius	1-0	1957
Cincinnati	1-0	1993
Colorado	1-0	1997
Connecticut	1-0	1998
Dartmouth	0-1	1941
Davidson	2-0	1969
Dayton	0-1	1967
Drake	0-1	1969
Dusquene	1-0	1969
East Carolina	1-0	1993
Eastern Kentucky	1-0	2007
Eastern Michigan	1-0	1991
Fairfield	1-0	1997
Florida	0-1	2000
Florida State	0-1	1972
George Mason	0-1	2006
Georgetown	2-1	2007
Georgia	0-1	1983
Houston	1-1	1992
Illinois	1-0	2005
Indiana	0-2	1984
Iowa State	2-0	2005
James Madison	2-0	1983
Kansas	2-1	1993
Kansas State	1-0	1981
Kentucky	2-0	1995
Liberty	1-0	1994
Louisville	2-1	1997
Loyola Marymount	1-0	1988
Marguette	0-1	1977
Miami (Ohio)	1-0	1992
Michigan	3-1	1993
Michigan State	4-0	2007
Middle Tennessee State	1-0	1985

Missouri	1-0	2000
Murray State	2-0	2006
Navy	1-1	1998
New Mexico State	1-0	1975
New Orleans	1-0	1996
New York	1-0	1946
North Texas	1-0	1988
Northeastern	1-0	1991
Notre Dame	3-0	1987
Oakland	1-0	2005
Ohio State	3-1	1992
Oklahoma	1-0	1990
Oklahoma A&M	0-1	1946
Pennsylvania	2-1	1987
Penn State	0-1	2001
Pittsburgh	1-1	1981
Princeton	2-0	2001
Purdue	1-1	1977
Rhode Island	1-0	1993
San Francisco	0-1	1978
South Carolina	1-0	1972
Southern	1-0	1989
Southern California (USC)	1-0	2007
St. Bonaventure	1-0	1968
Southwest Missouri St.	1-0	1990
Stanford	1-0	2000
Syracuse	1-2	1987
Temple	2-0	1991
Tennessee	1-0	2000
Texas	0-1	2004
Texas A&M	0-1	1980
Texas Tech	0-1	1996
Tulsa	1-0	2000
UCLA	1-1	1989
UNC Charlotte	1-0	1998
UNLV	1-0	1977
<u>Utah</u>	2-1	1998
Villanova	3-1	2005
Virginia	1-0	1981
Weber State	0-1	1999
Wisconsin	1-0	2005
Yale	1-0	1957
Total	92-38	





Future NFL star Julius Peppers helped lead the Tar Heels to the 2000 Final Four.



Carolina reached its fourth Final Four in six years in 1972.

HOW UNC PERFORMS (by seed)						
Seed	W-L	Year(s)				
1	37-8	1979, 1982, 1984, 1987, 1991,				
		1993, 1994, 1997, 1998, 2005,				
		2007				
2	19-7	1981, 1983, 1985, 1988, 1989,				
		1995, 2001				
3	3-4	1980, 1986, 1999, 2006				
4	2-1	1992				
6	2-2	1996, 2004				
8	6-2	1990, 2000				

UNC VS. SEEDS IN NCAA TOURNAMENT PLAY

Seed	W-L	Last Faced (opponent)
1	7-2	2005 (Illinois)
2	3-5	2007 (Georgetown)
3	4-5	2004 (Texas)
4	4-4	2000 (Tennessee)
5	6-1	2007 (USC)
6	5-1	2005 (Wisconsin)
7	4-1	2001 (Penn State)
8	4-1	1998 (UNC Charlotte)
9	8-2	2007 (Michigan State)
10	4-0	1991 (Temple)
11	3-1	2006 (George Mason)
12	1-0	1991 (Eastern Michigan)
13	1-0	1992 (Miami of Ohio)
14	2-1	2006 (Murray State)
15	5-0	2001 (Princeton)
16	8-0	2007 (E. Kentucky)

UNC'S WON-LOSS RECORD AT NCAA TOURNAMENT SITES

Site	Record	Last
Atlanta, Ga.	3-2	1989
Austin, Texas	4-0	2000
Birmingham, Ala.	5-1	2000
Charlotte, N.C.	7-0	2005
Cincinnati, Ohio	2-0	1992
College Park, Md.	6-0	1977
Dallas, Texas	0-1	1990
Dayton, Ohio	1-2	2006
Denton, Texas	0-1	1980
Denver, Colo.	1-1	2004
East Rutherford, N.J.	6-2	2007
El Paso, Texas	1-0	1981
Greensboro, N.C.	3-0	1998
Hartford, Conn.	2-0	1998
Houston, Texas	0-1	1986
Indianapolis, Ind.	0-3	2000
Kansas City, Mo.	2-0	1957
Landover, Md.	1-1	1994
Lexington, Ky.	0-2	1992
Los Angeles, Calif.	2-2	1972
Louisville, Ky.	0-4	1969
Madison, Wis.	0-2	1941
Morgantown, W.Va.	2-0	1972
New Orleans, La.	5-1	2001
New York, N.Y.	3-2	1959
Ogden, Utah	2-0	1986
Philadelphia, Pa.	3-1	1981
Providence, R.I.	1-1	1975
Raleigh, N.C.	5-1	1982
Richmond, Va.	1-1	1996
St. Louis, Mo.	2-0	2005
Salt Lake City, Utah	4-0	1988
San Antonio, Texas	0-1	1998
Seattle, Wash.	1-3	1999
South Bend, Ind.	2-0	1985
Syracuse, N.Y.	7-1	2005
Tallahassee, Fla.	2-0	1995
Tempe, Ariz.	0-1	1978
Winston Salem, N.C.	6-0	2007
Totals	92-38	





NCAA Tournament Results 2007

Hugh Morton

1941 (0-2)

■ Eastern Regional Semifinal, Mar. 21 at Wisconsin Field House, Madison, Wis.

Pittsburgh L, 20-26 Att.: 12,500

■ Eastern Regional Third Place, Mar. 22 at Wisconsin Field House, Madison, Wis.

Dartmouth L, 59-60 Att.: 13,000

1946 (2-1)

■ Eastern Regional Semifinal, Mar. 21 at Madison Square Garden, New York, N.Y.

NYU W, 57-49 Att.: 18,000

■ Eastern Regional Final, Mar. 23 at Madison Square Garden, New York, N.Y.

Ohio State W, 60-57* Att.: 18,400

■ Championship, Mar. 26 at Madison Square Garden, New York,

Oklahoma A&M L, 40-43 Att.: 18.479

1957 (5-0)

■ East Regional First Round, Mar. 12 at Madison Square Garden, New York,

W, 90-74 Att: 16,589 Yale

- East Regional Semifinal, Mar. 15 at The Palestra, Philadelphia, Pa. W, 87-75 Att: 9 114 Canisius
- East Regional Final, Mar. 16 at The Palestra, Philadelphia, Pa. W, 67-58 Syracuse Att: 6.431 All-Regional Team: Pete Brennan, Lennie Rosenbluth, Tommy Kearns
- Final Four Semifinal, Mar. 22 at Municipal Auditorium. Kansas City,

Michigan State W, 74-70*** Att: 10,100

■ NCAA Championship, Mar. 23 at Municipal Auditorium, Kansas City, Mο

W, 54-53*** Att.: 10,500 Kansas All-Final Four Team: Pete Brennan, Lennie Rosenbluth

1959 (0-1)

■ East Regional First Round, Mar. 10 at Madison Square Garden, New York, N.Y.

L, 63-76 Att.: 14,562 Navy

1967 (2-2)

- East Regional Semifinal, Mar. 17 at Cole Field House, College Park, Md. W, 78-70* Att.: 13,043 Princeton
- East Regional Final, Mar. 18 at Cole Field House, College Park, Md. Boston College W, 96-80 Att.: 13,043 All-Regional Team: Bob Lewis (MOP), Larry Miller
- Final Four Semifinal, Mar. 24 at Freedom Hall, Louisville, Ky. L, 62-76 Att.: 18,889 Dayton
- National Third Place, Mar. 25 at Freedom Hall, Louisville, Ky. Att.: 17,755 Houston L. 62-84



James Worthy and his parents after winning the 1982 NCAA title.

1968 (3-1)

- East Regional Semifinal, Mar. 15 at Reynolds Coliseum, Raleigh, N.C. St. Bonaventure W, 91-72 Att.: 12,600
- East Regional Final, Mar. 16 at Reynolds Coliseum, Raleigh, N.C. W, 70-66 Att.: 12,600 All-Regional Team: Rusty Clark (MOP), Larry Miller, Charles Scott
- Final Four Semifinal Mar 22 at Sports Arena, Los Angeles, Calif. Ohio State W, 80-66 Att.: 14,991
- NCAA Championship, Mar. 23 at Sports Arena, Los Angeles, Calif. L, 55-78 Att.: 14,438 UCLA All-Final Four Team: Larry Miller

1969 (2-2)

- East Regional Semifinal, Mar. 13 at Cole Field House, College Park, Md. Duquesne W, 79-78 Att.: 13,112
- East Regional Final, Mar. 15 at Cole Field House, College Park, Md. Davidson W, 87-85 Att.: 13,166 All-Regional Team: Charles Scott (MOP), Bill Bunting
- Final Four Semifinal, Mar. 20 at Freedom Hall, Louisville, Ky. L, 65-92 Att.: 18,889 Purdue
- National Third Place, Mar. 22 at Freedom Hall, Louisville, Ky. Drake L, 84-104 All-Final Four Team: Charles Scott

1972 (3-1)

- East Regional Semifinal, Mar. 16 at W. Virginia Univ. Coliseum, Morgantown, W.Va. South Carolina W, 92-69 Att.: 10,430
- East Regional Final, Mar. 18 at W. Virginia Univ. Coliseum, Morgantown, W.Va.

W, 73-59 Att.: 10,078 Pennsylvania All-Regional Team: Dennis Wuycik (MOP), George Karl, Robert McAdoo

- Final Four Semifinal Mar 23 at Sports Arena, Los Angeles, Calif. Florida State L, 75-79 Att.: 13,756
- National Third Place, Mar. 25 at Sports Arena, Los Angeles, Calif. Louisville W 105-91 Att.: 13.262 All-Final Four Team: Robert McAdoo

1975 (2-1)

- East Regional First Round, Mar. 15 at Charlotte Coliseum, Charlotte, N.C. New Mexico State W, 93-69 Att.: 11.666
- East Regional Semifinal, Mar. 20 at Providence Civic Center, Providence, RΙ Svracuse L, 76-78 Att.: 10,981
- East Regional Third Place, Mar. 22 at Providence Civic Center, Providence,

Boston College W, 110-90 Att.: 9,295 All-Regional Team: Brad Hoffman, Mitch Kupchak

1976 (0-1)

■ Mideast Regional First Round, Mar. 13

at University of Dayton Arena, Dayton, Ohio Alabama L, 64-79 Att.: 13,458

1977 (4-1)

- East Regional First Round, Mar. 12 at Reynolds Coliseum, Raleigh, N.C. W, 69-66 Att.: 12,400
- East Regional Semifinal, Mar. 17 at Cole Field House, College Park, Md. Notre Dame W. 79-77 Att.: 14.500
- East Regional Final, Mar. 19 at Cole Field House College Park, Md. W, 79-72 Att.: 14,500 All-Regional Team: John Kuester (MOP), Walter Davis
- Final Four Semifinal, Mar. 26 at The Omni, Atlanta, Ga. Nevada-Las Vegas W. 84-83 Att.: 16,086
- NCAA Championship, Mar. 28 at The Omni, Atlanta, Ga. Marguette L, 59-67 Att.: 16,086 All-Final Four Team: Walter Davis, Mike O'Koren

1978 (0-1)

■ West Regional Second Round, Mar. at University Activity Center, Tempe, Ariz. San Francisco L, 64-68 Att.: 11,213

1979 (0-1)

No. 1 Seed in the East Regional ■ East Regional Second Round, Mar.

at Reynolds Coliseum, Raleigh, N.C.

(9) Pennsylvania L. 71-72 Att.: 12,400

1980 (0-1)

No. 3 Seed in the Midwest Regional

■ Midwest Regional Second Round, Mar. 9

at North Texas Coliseum, Denton, Texas (6) Texas A&M L, 61-78** Att.: 9,885

1981 (4-1)

- No. 2 Seed in the West Regional ■ West Regional Second Round, Mar.
- at Special Events Center, El Paso, Texas
- (10) Pittsburgh W, 74-57 Att : 8 500
- West Regional Semifinal, Mar. 19 at Special Events Center, Salt Lake City, Utah
- (3) Utah W, 61-56 Att.: 15,429
- West Regional Final, Mar. 21 at Special Events Center, Salt Lake City, Utah

(8) Kansas State W, 82-68 Att.: 15,429

All-Regional Team: Al Wood (MOP), Sam Perkins, James Worthy

- Final Four Semifinal, Mar. 28 at The Spectrum, Philadelphia, Pa. (1) Virginia W, 78-65 Att.: 18,276
- NCAA Championship, Mar. 30 at The Spectrum, Philadelphia, Pa. (3) Indiana L, 50-63 Att.: 18,276 All-Final Four Team: Al Wood

1982 (5-0)

- No. 1 Seed in the East Regional ■ East Regional Second Round, Mar. 13 at Charlotte Coliseum, Charlotte, N.C. W, 52-50 (9) James Madison
- East Regional Semifinal, Mar. 19 at Reynolds Coliseum, Raleigh, N.C. W, 74-69 Att.: 12,400 (4) Alabama

Att.: 11.400

- East Regional Final, Mar. 21 at Reynolds Coliseum, Raleigh, N.C. (3) Villanova W, 70-60 Att.: 12,400 All-Regional Team: James Worthy (MOP), Jimmy Black, Sam Perkins
- Final Four Semifinal Mar 27 at Louisiana Superdome, New Orleans, La. Houston W, 68-63 Att.: 61,612
- NCAA Championship, Mar. 29 at Louisiana Superdome, New Orleans, lα

W, 63-62 Att.: 61,612 Georgetown All-Final Four Team: James Worthy (MOP), Michael Jordan, Sam Perkins

1983 (2-1)

No. 2 Seed in the East Regional ■ East Regional Second Round, Mar. 19 at Greensboro Coliseum, Greensboro,

N.C.

(10) James Madison W, 68-49





08 NCAĂ Tournament Results









Sam Perkins was MVP of the 1981 NCAA West Regional.

N.R.H. 42 HOLIA

Jerry Stackhouse led Carolina to the 1995 Final Four.



Vince Carter celebrates Dean Smith's 877th career victory in the 1997 NCAA Tournament against Colorado.

Att.: 14,865

(8) Temple

■ East Regional Semifinal, Mar. 25 at The Carrier Dome, Syracuse, N.Y. (3) Ohio State W, 64-51 Att.: 23,286

■ East Regional Final, Mar. 27 at The Carrier Dome, Syracuse, N.Y. (4) Georgia L, 77-82 Att.: 22,984 All-Regional Team: Michael Jordan

1984 (1-1)

W, 77-66 Att.: 11,666

No. 1 Seed in the East Regional
■ East Regional Second Round, Mar.
17
at Charlotte Coliseum, Charlotte, N.C.

■ East Regional Semifinal, Mar. 22 at The Omni, Atlanta, Ga. vs. (4) Indiana L, 68-72 Att.: 16,723 All-Regional Team: Sam Perkins

1985 (3-1)

No. 2 Seed in the Southeast Regional

■ Southeast Regional First Round, Mar. 14 at Joyce Athletic and Convocation Center, South Bend, Ind. (15) Middle Tenn. St. W, 76-57 Att.: 10,751

■ Southeast Regional Second Round, Mar. 16 at Joyce Athletic and Convocation Center, South Bend, Ind.

(7) Notre Dame W, 60-58 Att.: 10.751

■ Southeast Regional Semifinal, Mar. 22 at Birmingham-Jefferson Coliseum,

Birmingham, Ala. (11) Auburn W, 62-56 Att.: 16,843

■ Southeast Regional Final, Mar. 24 at Birmingham-Jefferson Coliseum, Birmingham, Ala. (8) Villanova L, 44-56 Att.: 9,407 All-Regional Team: Brad Daugherty, Kenny Smith

1986 (2-1)

No. 3 Seed in the West Regional

■ West Regional First Round, Mar. 13
at Dee Events Center, Ogden, Utah
(14) Utah

W, 84-72 Att.: 11,531

■ NCAA West Regional Second Round, Mar. 15 at Dee Events Center, Ogden, Utah (6) Ala.-Birmingham W, 77-59 Att.: 11,234

■ NCAA West Regional Semifinal, Mar. 20

at The Summit, Houston, Texas
(2) Louisville L, 79-94 Att.: 10,936 **All-Regional Team:** Brad Daugherty

1987 (3-1)

No. 1 Seed in the East Regional
■ East Regional First Round, Mar. 12
at Charlotte Coliseum, Charlotte, N.C.
(16) Pennsylvania W, 113-82Att.:
11,232

■ East Regional Second Round, Mar.

14
at Charlotte Coliseum, Charlotte, N.C.
(9) Michigan W, 109-97 Att.: 10,936

■ East Regional Semifinal, Mar. 19 at Brendan Byrne Arena, East Rutherford, N.J.

(5) Notre Dame W, 74-68 Att.: 19,532

■ East Regional Final, Mar. 21 at Brendan Byrne Arena, East Rutherford, N.J. (2) Syracuse L, 75-79 Att.: 19,552 All-Regional Team: J.R. Reid

1988 (3-1)

No. 2 Seed in the West Regional

■ West Regional First Round, Mar. 17
at Jon M. Huntsman Center, Salt Lake
City, Utah
(15) North TexasW, 83-65 Att.: 12,514

■ West Regional Second Round, Mar.

at Jon M. Huntsman Center, Salt Lake City, Utah (10) Loyola Marymount W, 123-97

(10) Loyola Marymount W, 123-9 Att.: 14,062

■ West Regional Semifinal, Mar. 25 at The Kingdome, Seattle, Wash. (3) Michigan W, 78-69 Att.: 23,229

■ West Regional Final, Mar. 27 at The Kingdome, Seattle, Wash. (1) Arizona L, 52-70 Att.: 22,470 All-Regional Team: J.R. Reid

1989 (2-1)

No. 2 Seed in the Southeast Regional
■ Southeast Regional First Round, Mar.
17
at The Omni, Atlanta, Ga.
(15) Southern W, 93-79 Att.: 12,297

■ Southeast Regional Second Round, Mar. 19 at The Omni, Atlanta, Ga. (7) UCLA W, 88-81 Att.: 12,821

■ Southeast Regional Semifinal, Mar. 23 at Rupp Arena, Lexington, Ky. vs. (3) Michigan L, 87-92 Att.: 22,314 All-Regional Team: J.R. Reid

1990 (2-1)

No. 8 Seed in the Midwest Regional

■ Midwest Regional First Round, Mar.
15
at Frank Erwin Special Events Center,
Austin, Texas
(9) SW Missouri State

W. 83-70

(9) SW Missouri State Att.: 10,705

■ Midwest Regional Second Round, Mar. 17 at Frank Erwin Special Events Center, Austin, Texas (1) Oklahoma W, 79-77 Att.: 15,844

■ Midwest Regional Semifinal, Mar. 22 (4) Arkansas L, 73-96 Att.: 16,413 at Reunion Arena, Dallas, Texas

1991 (4-1)

No. 1 Seed in the East Regional
■ East Regional First Round, Mar. 15
at The Carrier Dome, Syracuse, N.Y.
(16) Northeastern W, 101-66Att.:

■ East Regional Second Round, Mar. 17 at The Carrier Dome, Syracuse, N.Y. (9) Villanova W, 84-69 Att.: 17,523

■ East Regional Semifinal, Mar. 22 at Brendan Byrne Arena, East Rutherford, N.J.

(12) Eastern Michigan W, 93-67 Att.: 19,544

■ East Regional Final, Mar. 24 at Brendan Byrne Arena, East Rutherford, N.J.

(10) Temple W, 75-72 Att.: 19,601 All-Regional Team: Hubert Davis, Rick Fox

■ Final Four Semifinal, Mar. 30 at Indiana Hoosier Dome, Indianapolis, Ind.

(3) Kansas L, 73-79 Att.: 47,100

1992 (2-1)

No. 4 Seed in the Southeast Regional
■ Southeast Regional First Round, Mar.
19

at Riverfront Coliseum, Cincinnati, Ohio (13) Miami (Ohio) W, 68-63Att.: 16,000

■ Southeast Regional Second Round, Mar. 21 at Riverfront Coliseum, Cincinnati, Ohio

(5) Alabama W, 64-55 Att.: 16,000 ■ Southeast Regional Semifinal, Mar.

at Rupp Arena, Lexington, Ky. (1) Ohio State L, 73-80 Att.: 23,124 All-Regional Team: Eric Montross

1993 (6-0)

No. 1 Seed in the East Regional

■ East Regional First Round, Mar. 18
at Joel Veterans Memorial Coliseum,
Winston-Salem, N.C.
(16) East Carolina W, 85-65

Att.: 14,366

■ East Regional Second Round, Mar. 20

at Joel Veterans Memorial Coliseum, Winston-Salem, N.C.

(8) Rhode IslandW, 112-67 Att.: 14,366

■ East Regional Semifinal, Mar. 26 at Brendan Byrne Arena, East Rutherford, N.J. (4) Arkansas W, 80-74 Att.: 19,761

■ East Regional Final, Mar. 28 at Brendan Byrne Arena, East Rutherford, N.J.

(2) Cincinnati W, 75-68* Att.: 19,761 **All-Regional Team:** George Lynch (MOP), Eric Montross, Donald Williams

■ Final Four Semifinal, Apr. 3 at Louisiana Superdome, New Orleans.La.

(2) Kansas W, 78-68 Att.: 64,151

■ NCAA Championship, Apr. 5 at Louisiana Superdome, New Orleans, La.

(1) Michigan W, 77-71 Att.: 64,151 **All-Final Four Team:** Donald Williams (MOP), George Lynch, Eric Montross

1994 (1-1)

No. 1 Seed in the East Regional

■ East Regional First Round, Mar. 18 at USAir Arena, Landover, Md.

(16) Liberty W, 71-51 Att.: 18,922



106

NCAA Tournament Results 2007





■ East Regional Second Round, Mar. 20 at USAir Arena, Landover, Md. (9) Boston College Att.: 18,922

1995 (4-1)

No. 2 Seed in the Southeast Regional ■ Southeast Regional First Round, Mar. 17

at Tallahassee/Leon County Civic Center, Tallahassee, Fla.

(15) Murray State W, 80-70 Att.: 10,981

■ Southeast Regional Second Round, Mar. 19 at Tallahassee/Leon County Civic Cen-

ter, Tallahassee, Fla. (7) Iowa State W, 73-51 Att.: 8.740

■ Southeast Regional Semifinal, Mar. 23

at Birmingham-Jefferson Civic Center, Birmingham, Ala.

(6) Georgetown W, 74-64 Att.: 17,458

■ Southeast Regional Final, Mar. 25 at Birmingham-Jefferson Civic Center, Birmingham, Ala.

(1) Kentucky W, 74-61 Att.: 17,721

■ Final Four Semifinal, Apr. 1 at The Kingdome, Seattle, Wash. Att.: 38,540 L, 68-75 (2) Arkansas

1996 (1-1)

No. 6 Seed in the East Regional

■ East Regional First Round, Mar. 15 at Richmond Coliseum, Richmond, Va. (11) New Orleans W. 83-62 Att: 11,859

■ East Regional Second Round, Mar.

at Richmond Coliseum, Richmond, Va. (3) Texas Tech L, 73-92 Att: 11,859

1997 (4-1)

No. 1 Seed in the East Regional

■ East Regional First Round, Mar. 13 at Lawrence Joel Coliseum, Winston-Salem, N.C.

(16) Fairfield W, 82-74 Att.: 14,368 ■ East Regional Second Round, Mar. 15

at Lawrence Joel Coliseum, Winston-

Salem, N.C. W, 73-56 Att.: 14,368 (9) Colorado

■ East Regional Semifinal, Mar. 21 at Carrier Dome, Syracuse, N.Y. W, 63-57 Att.: 30,617 (5) California

■ East Regional Final, Mar. 23 at Carrier Dome, Syracuse, N.Y. (6) Louisville W, 97-74 Att.: 30,230 All Regional Team: Shammond Williams (MOP), Antawn Jamison, Vince Carter, Ed Cota.

■ Final Four Semifinal, Mar. 29 at RCA Dome, Indianapolis, Ind. L, 66-58 Att.: 47,028 (4) Arizona

1998 (4-1)

No. 1 Seed in the East Regional

■ East Regional First Round, Mar. 12 at Hartford Civic Center, Hartford, Conn. (16) Navy W, 88-52 Att.: 16,105 ■ East Regional Second Round, Mar.

at Hartford Civic Center, Hartford, Conn. (8) UNC Charlotte W, 93-83* Att.: 16,105

■ East Regional Semifinal, Mar. 19 at Greensboro Coliseum, Greensboro,

(4) Michigan State Att.: 23,235

W, 73-58

■ East Regional Final, Mar. 21 at Greensboro Coliseum, Greensboro,

(2) Connecticut W, 75-64 Att.: 23,235 All Regional Team: Antawn Jamison (MOP), Vince Carter, Ed Cota, Shammond Williams

■ Final Four Semifinal, Mar. 28 at Alamodome, San Antonio, Texas (2) Utah L, 59-66 Att.: 40,059

1999 (0-1)

No. 3 Seed in West Regional

■ West Regional First Round, Mar. 11 At KeyArena, Seattle, Wash. (13) Weber State L, 74-76 Att: 15,001

2000 (4-1)

No. 8 Seed in South Regional

■ South Regional First Round, Mar. 17 At Birmingham-Jefferson Civic Center, Birmingham, Ala.

W, 84-70 Att: 14,146 (9) Missouri

■ South Regional Second Round, Mar.

At Birmingham-Jefferson Civic Center, Birmingham, Ala.

(1) Stanford W, 60-53 Att: 14,000

■ South Regional Semifinal, Mar. 24 At Erwin Center, Austin, Texas (4) Tennessee W, 74-69 Att: 16.731

■ South Regional Semifinal, Mar. 26 At Erwin Center, Austin, Texas. (7) Tulsa W, 59-55 Att: 16,731 All Regional Team: Joseph Forte (MOP), Jason Capel, Ed Cota

■ Final Four Semifinal, Apr. 3 At RCA Dome, Indianapolis, Ind. (5) Florida L, 59-71 Att: 43,116

2001 (1-1)

No. 2 Seed in South Regional

■ South Regional First Round, Mar. 16 At Louisana Superdome, New Orleans,

(15) Princeton W, 70-48 Att: 12,107

■ South Regional Second Round, Mar.

At Louisana Superdome, New Orleans,

(7) Penn State L, 74-82 Att: 12,648

2004 (1-1)

No. 6 Seed in Atlanta Regional

■ Atlanta Regional First Round, Mar. 18 At Pepsi Center, Denver, Colo. (11) Air Force W. 63-52 Att: 19.405

■ Atlanta Regional Second Round, Mar.

At Pepsi Center, Denver, Colo. (3) Texas L, 75-78 Att: 19,405

2005 (6-0)

No. 1 Seed in Syracuse Regional ■ Syracuse Regional First Round, Mar.

`**

At Charlotte Coliseum, Charlotte, N.C. (16) Oakland W, 96-68 Att: 23,207

■ Syracuse Regional Second Round, Mar. 20

At Charlotte Coliseum, Charlotte, N.C. (8) Iowa State W, 92-65 Att: 23,207

■ Syracuse Regional Semifinal, Mar. 25 At Carrier Dome, Syracuse, N.Y. W, 67-66 Att: 30,916 (5) Villanova

■ Syracuse Regional Final, Mar. 27 At Carrier Dome, Syracuse, N.Y. (6) Wisconsin W, 88-82 Att: 30,132 All Regional Team: Sean May (MOP), Rashad McCants

■ Final Four Semifinal, Apr. 2 At Edward Jones Dome, St. Louis, Mo. (5) Michigan State W. 87-Att: 47,754

■ NCAA Championship, Apr. 4 At Edward Jones Dome, St. Louis, Mo. (1) Illinois W, 75-70 Att: 47,262 All-Final Four Team: Sean May (MOP), Raymond Felton, Rashad McCants

2006 (1-1)

No. 3 Seed in Washington D.C. Regional

■ Washington D.C. Regional First Round, Mar. 17 At University of Dayton Arena, Dayton, Ohio

(14) Murray State W. 69-65 Att: 12,945

■ Washington D.C. Regional Second Round, Mar. 19 At University of Dayton Arena, Dayton, Ohio L. 60-65

(11) George Mason Att: 12,945

2007 (3-1)

No. 1 Seed in East Regional ■ East Regional First Round, March 15 At Lawrence Joel Veterans Coliseum, Winston-Salem, N.C. W 86-65 (16) Eastern Kentucky

Att: 14.148

■ East Regional Second Round, March

At Lawrence Joel Veterans Coliseum, Winston-Salem, N.C.

(9) Michigan State W. 81-67 Att: 14,148

■ East Regional Semifinal, March 23 At Continental Airlines Arena, East Rutherford, N.J. (5) Southern California W 74-64

Att: 19,557 ■ East Regional Final, March 25 At Continental Airlines Arena, East

Rutherford, N.J. (2) Georgetown L, 84-96 (ot) Att: 19,557 All Regional Team: Tyler Hansbrough, Brandan Wright



Marvin Williams slams home two points in the 2005 NCAA championship game.



Reyshawn Terry dunks in the 2006 win over Murray State.



Wes Miller and Wayne Ellington celebrate a win during the 2007 **NCAA Tournament run.**



NCAA Tournament Records







TEAM PERFORMANCES

Points

123 vs. Loyola Marymount, 1988 (West 2nd Round)

113 vs. Pennsylvania, 1987 (East 1st Round)

112 vs. Rhode Island, 1993 (East 2nd Round)

110 vs. Boston College, 1975 (East 3rd Place)

109 vs. Michigan, 1987 (East 2nd Round)

Most Points by an Opponent 104 by Drake, 1969 (NCAA 3rd Place)

Field Goals

49 vs. Loyola Marymount, 1988 (West 2nd Round)

44 vs. Boston College, 1975 (East 3rd Place)

42 vs. Rhode Island, 1993 (East 2nd Round)

40 vs. Southern, 1989 (Southeast 1st Round) 39 vs. Northeastern, 1991 (East 1st Round)

Most Field Goals by an Opponent

45 by Drake, 1969 (NCAA 3rd Place)

Field Goals Attempted

91 vs. Ohio State, 1946 (East Finals)

88 vs. Michigan State, 1957 (NCAA Semifinals)

85 vs. Houston, 1967 (NCAA 3rd Place)

77 vs. Boston College, 1975 (East 3rd Place)

77 vs. Southern California, 2007 (East Semifinals)

Most Field Goals Attempted by an Opponent 103 by Loyola Marymount, 1988 (West 2nd Round)

Field Goal Percentage

79.0 vs. Loyola Marymount (49-62), 1988 (West 2nd Round)

65.8 vs. James Madison (25-38), 1983

(East 2nd Round)

65.4 vs. Notre Dame (34-52), 1987 (East Semifinals)

65.3 vs. Syracuse (32-49), 1975 (East Semifinals)

63.8 vs. Oakland (37-58), 2005 (East 1st Round)

Top Field Goal Percentage by an Opponent

66.7 by Notre Dame (30-45), 1977 (East Semifinals)

Free Throws Made

J.D. Lvon. Jr.

33 vs. Syracuse, 1957 (East Finals)

33 vs. Louisville, 1972 (NCAA 3rd Place)

33 vs. Kentucky, 1977 (East Finals)

33 vs. Pennsylvania, 1987 (East 1st Round)

Free Throw Percentage (at least 10 attempts)

Most Free Throws Attempted by an Opponent

91.7 vs. Kentucky (33-36), 1977 (East Finals) 90.0 vs. Ohio State (18-20), 1992 (Southeast

32 vs. Princeton, 1967 (East Semifinals)

45 vs. Syracuse, 1957 (East Finals)

40 vs. Yale, 1957 (East 1st Round)

30 by Texas A&M, 1980 (Midwest 2nd Round)

45 vs. Pennsylvania, 1987 (East 1st Round)

40 vs. South Carolina, 1972 (East Semifinals)

48 by Texas A&M, 1980 (Midwest 2nd Round)

44 vs. Louisville, 1972 (NCAA 3rd Place)

43 vs. Princeton, 1967 (East Semifinals)

Most Free Throws by an Opponent

Free Throws Attempted

Semifinals)

89.5 vs. Notre Dame (17-19), 1977 (East Semifinals)

88.2 vs. Georgia (15-17), 1983 (East Finals)

88.0 vs. Ohio State (22-25), 1983 (East Semifinals)

Top Free Throw Percentage by an Opponent 100.0 by Villanova (12-12), 1991 (East 2nd Round)

Rebounds

64 vs. Princeton, 1967 (East Semifinals)

57 vs. Navy, 1998 (East 1st Round)

56 vs. Loyola Marymount, 1988 (West 2nd Round)

55 vs. Missouri, 2000 (South 1st Round)

53 vs. St. Bonaventure, 1968 (East Semifinals)

53 vs. Ohio State, 1968 (NCAA Semifinals) 53 vs. Alabama-Birmingham, 1986 (West 2nd Round)

Most Rebounds by an Opponent

76 by Houston, 1967 (NCAA 3rd Place)

Personal Fouls

36 vs. Texas A&M, 1980 (Midwest 2nd Round)

27 vs. Florida State, 1972 (NCAA Semifinals)

27 vs. Indiana, 1984 (East Semifinals)

27 vs. Kansas, 1991 (NCAA Semifinals)

26 vs. Georgia, 1983 (East Finals) 26 vs. Louisville, 1986 (West Semifinals)

Most Personal Fouls by an Opponent

31 by Louisville, 1972 (NCAA 3rd Place)

Steals 16 vs. Alabama, 1976 (Mideast 1st Round)

15 vs. New Mexico State, 1975 (East 1st Round)

14 vs. Iowa State, 2005 (East 2nd Round)

13 vs. Villanova, 1991 (East 2nd Round)

12 vs. San Francisco, 1978 (West 1st Round)

12 vs. Louisville, 1997 (East Finals)

Most Steals by an Opponent

18 by Penn State, 2001 (South 2nd Round)

Turnovers

36 vs. Drake, 1969 (NCAA 3rd Place)

30 vs. Louisville, 1972 (NCAA 3rd Place)

27 vs. UNLV, 1977 (NCAA Semifinals)

26 vs. Purdue, 1969 (NCAA Semifinals)

26 vs. Florida State, 1972 (NCAA Semifinals) 26 vs. Loyola Marymount, 1988 (West 2nd Round)

Most Turnovers by an Opponent

28 by New Mexico State, 1975 (East 1st Round)

Fewest Turnovers

2 vs. Fairfield, 1997 (East 2nd Round)

7 vs. San Francisco, 1978 (West 1st Round)

7 vs. UCLA, 1989 (Southeast 2nd Round)


7 vs. Temple, 1991 (East Finals)

8 on eight occasions; latest: vs. Stanford, 2000 (South 2nd Round)

Fewest Turnovers by an Opponent

5 by Auburn, 1985 (Southeast Semifinals)

5 by Michigan State, 1998 (East Semifinals)



Jackie Manuel and the Tar Heels shot 63.8 percent in the 2005 win over Oakland.

Winning Margin

45 vs. Rhode Island (112-67), 1993 (East 2nd Round)

36 vs. Navy (88-52), 1998 (East 1st Round)

35 vs. Northeastern (101-66), 1991 (East 1st Round)

31 vs. Pennsylvania (113-82), 1987 (East 1st Round)

28 vs. Oakland (96-68), 2005 (East 1st Round)

Highest Winning Margin by an Opponent 27 by Purdue (92-65), 1969 (NCAA Semifinals)

Rebound Margin

25 vs. Missouri (55-30), 2000 (South 1st Round)

24 vs. Navy (57-33), 1998 (East 1st Round)

22 vs. Eastern Kentucky (38-16), 2007 (East 1st Round)

21 vs. Boston College (52-31), 1975 (East 3rd Place)

21 vs. Colorado (52-31), 1997 (East 2nd Round)

Highest Rebound Margin by an Opponent

24 by Houston (76-52), 1967 (NCAA 3rd Place)

Blocked Shots

11 vs. Georgetown, 1995 (Southeast Semifinals)

10 vs. Temple, 1984 (East 2nd Round)

10 vs. Middle Tennessee St., 1985

(Southeast 1st Round)

10 vs. George Mason, 2006 (East. 2nd Round)

9 vs. Tennessee, 2000 (South Semifinals)

Most Blocked Shots by an Opponent 11 by Georgetown, 2007 (East Finals)

Three-Point Field Goals Made

12 vs. Oakland, 2005 (Syracuse 1st Round)

10 on five occasions, most recently vs. George

Mason, 2006 (East 2nd Round) Most 3-Point Field Goals Made by an Opponent

14 by Weber State, 1999 (West 1st Round)

Three-Point Field Goal Attempts

30 vs. George Mason, 2006 (East 2nd Round)

28 vs. Arkansas, 1995 (NCAA Semifinals)

28 vs. Texas, 2004 (South 2nd Round)

26 vs. Texas Tech, 1996 (East 2nd Round)

25 vs. Iowa State, 2005 (Syracuse 2nd Round)

Most 3-Point Field Goal Attempts by an Opponent 40 by Illinois, 2005 (NCAA Final)

Three-Point Field Goal Percentage (at least 7 attempts)

71.4 vs. Kansas (5-7), 1993 (NCAA Semifinals) 70.0 vs. Oklahoma (7-10), 1990 (Midwest 2nd Round)

66.7 vs. Loyola Marymount (6-9), 1988 (West 2nd Round)

66.7 vs. Eastern Michigan (6-9), 1991 (East Semifinals)

63.2 vs. Oakland (12-19), 2005 (Syracuse 1st Round)

Highest 3-Point Field Goal Pct. by an Opponent 57.1 by Georgetown (8-14), 2007 (East Finals) -

min. 5 made 55.0 by Kansas (11-20), 1993 (NCAA Semifinals) min. 10 made





INDIVIDUAL PERFORMANCES

Points

39 by Lennie Rosenbluth vs. Canisius, 1957 (East Semifinals)

39 by Al Wood vs. Virginia, 1981 (NCAA Semifinals) 36 by Mitch Kupchak vs. Boston College, 1975

(East 3rd Place)

35 by Charles Scott vs. Drake, 1969 (NCAA 3rd Place) 33 by Tyler Hansbrough vs. Michigan State, 2007

(East 2nd Round)

32 by Charles Scott vs. Davidson, 1969 (East Finals) 32 by Shammond Williams vs. UNC Charlotte, 1998 (East 2nd Round)

Most Points by an Opponent

36 by Rick Mount, Purdue, 1969 (NCAA Semifinals) 36 by Harold Arceneaux, Weber State, 1999 (West 1st Round)

Rebounds

19 by Lennie Rosenbluth vs. Yale, 1957 (East 1st Round)

19 by Robert McAdoo vs. Louisville, 1972 (NCAA 3rd Place)

18 by Rusty Clark vs. Boston College, 1967

(East Semifinals) 18 by Mike O'Koren vs. Texas A&M, 1980 (Midwest 2nd Round)

17 on four occasions; latest: Sean May vs. Iowa State, 2005 (East 2nd Round)

Most Rebounds by an Opponent

20 by Jared Homan, Iowa State, 2005 (East 2nd Round)

Field Goals Made

16 by Charles Scott vs. Drake, 1969 (NCAA 3rd Place) 15 by Lennie Rosenbluth vs. Canisius, 1957

(East 1st Round)

15 by J.R. Reid vs. Notre Dame, 1987 (East Semifinals)

14 on four occasions; latest: Al Wood vs. Virginia, 1981 (NCAA Semifinals)

Most Field Goals Made by an Opponent

16 by Leon Douglas, Alabama, 1976 (Mideast 1st Round)

Field Goal Attempts

42 by Lennie Rosenbluth vs. Michigan State, 1957 (NCAA Semifinals)

30 by Lennie Rosenbluth vs. Canisius, 1957 (East 1st Round)

26 by Charles Scott vs. Drake, 1969 (NCAA 3rd Place) 23 on four occasions; latest: Rashad McCants vs.

Texas, 2004 (South 2nd Round)

Most Field Goal Attempts by an Opponent 28 by Rick Mount, Purdue, 1969 (NCAA Semifinals)

Free Throws Made

14 by Tyler Hansbrough vs. Georgetown, 2007 (East Finals)

14 by Tommy Kearns vs. Syracuse, 1957 (East Finals) 13 by Tyler Hansbrough vs. Michigan State, 2007

(East 2nd Round) 13 by John Kuester vs. Kentucky, 1977 (East Finals)

12 by Dick Grubar vs. Princeton, 1967

Most Free Throws by an Opponent

11 by Wilt Chamberlain, Kansas, 1957 (NCAA Finals) 11 by Sean Elliott, Arizona, 1988 (West Finals)

Free Throw Attempts

19 by Tommy Kearns vs. Syracuse, 1957 (East Finals)

(East Semifinals)

17 by Tyler Hansbrough vs. Michigan State, 2007 (East 2nd Round)

16 by Tyler Hansbrough vs. Georgetown, 2007 (East Finals)

16 by Dick Grubar vs. Princeton, 1967 (East Semifinals)

16 by Dennis Wuycik vs. Louisville, 1972 (NCAA 3rd Place)

Most Free Throw Attempts by an Opponent 16 by Wilt Chamberlain, Kansas, 1957 (NCAA Finals)

Three-Point Field Goals Made

6 by Shammond Williams vs. UNC Charlotte, 1998 (East 2nd Round)

5 on nine occasions; latest: Rashad McCants, 2004 (South 2nd Round)

Most 3-Point Field Goals Made by an Opponent 8 by Greg Francis, Fairfield, 1997 (East 1st Round)

Three-Point Field Goal Attempts

12 by Donald Williams vs. Arkansas, 1995

(NCAA Semifinals)

12 by Ademola Okulaja vs. Weber State, 1999

(West 1st Round) 12 by Rashad McCants vs. Texas, 2004

(South 2nd Round) 11 by Kenny Smith vs. Syracuse, 1987 (East Finals)

10 by Ranzino Smith vs. Arizona, 1988 (West Finals) 10 by Joseph Forte vs. Florida, 2000 (NCAA Semifinals)

Most 3-Point Field Goal Attempts by an Opponent

17 by Drew Neitzel, Michigan State, 2007 (East 2nd Round)

Assists

12 by Kenny Smith vs. Notre Dame, 1987

(East Semifinals)

11 by Kenny Smith vs. Pennsylvania, 1987 (East 1st Round)

11 by Steve Bucknall vs. UCLA, 1989

(Southeast 2nd Round)

11 by Jeff McInnis vs. New Orleans, 1996

(East 1st Round) 10 on seven occasions; latest: Ed Cota vs. Stanford,

2000 (South 2nd Round) Most Assists by an Opponent

11 by Willie McCarter, Drake, 1969 (NCAA 3rd Place)

Steals

6 by George Lynch vs. Cincinnati, 1993 (East Finals)

5 by Dave Hanners vs. Alabama, 1976

(Mideast 1st Round)

4 on seven occasions; latest: Makhtar Ndiaye vs. Navy, 1998 (East 1st Round)

Most Steals by an Opponent

6 by Vincent Rainey, Murray State, 1995

(Southeast 1st Round)

Blocked Shots

6 by Warren Martin vs. Middle Tennessee State, 1985 (Southeast 1st Round)


6 by Rasheed Wallace vs. Georgetown, 1995 (Southeast Semifinals)

5 by George Lynch vs. Oklahoma, 1990 (Midwest 1st Round)

4 on nine occasions, latest: David Noel, 2006 vs. George Mason (East 2nd Round)

Most Blocked Shots by an Opponent


6 by Roy Hibbert, Georgetown, 2007 (East 2nd Round)



Rasheed Wallace blocked five shots against Georgetown in the 1995 NCAA Sweet Six-



Kenny Smith tallied 12 assists in the 1987 East Semifinal win over Notre Dame.



Ed Cota dished out 10 assists in four different NCAA Tournament games.











North Carolina's march toward the NCAA championship in the 1957 Final Four provided legendary head coach Frank McGuire with the defining moment of his career and the Tar Heel faithful with more than a few tense moments.

Battle-torn and weary, the Tar Heels faced a seemingly insurmountable challenge as they headed into the third overtime period against Kansas in the national championship game.

Having already taken three overtime periods to defeat Michigan State in the semifinals, the Tar Heels found themselves without national player of the year Lennie Rosenbluth, who had fouled out in the waning moments of regulation. They were playing a Kansas team led by Hall of Famer Wilt Chamberlain in the not so friendly confines of Kansas City, Mo.

The Tar Heels fought on without

Rosenbluth and found themselves behind by one point in the final seconds of the third overtime. After a missed shot, the ball landed in the hands of junior center Joe Quigg near the top of the key. All that stood between him and the national title was Chamberlain.

Quigg drove the lane, drawing a foul from Chamberlain with six seconds remaining. After a Carolina time out, Quigg, a 72 percent free throw shooter, calmly stepped to the line and drained both shots, securing a 54-53 victory and Carolina's second national championship. Carolina finished the season a perfect 32-0 en route to the Tar Heels' first NCAA championship.

Rosenbluth had 20 points and five rebounds in the championship game and Quigg scored 10 points and garnered nine rebounds.

Carolina had its fair share of overtime experience entering the Final Four, securing an overtime victory over South Carolina and a double over-

time victory over Maryland in the regular season.

That experience may have been the difference as the Tar Heels continually came through with clutch plays throughout the Final Four. In the semifinal, neither team was able to open more than a six-point lead as Michigan State tested Carolina's mettle throughout the game.

Junior forward Pete Brennan kept Carolina's championship hopes alive when he nailed a baseline jumper with three seconds remaining in the



Joe Quigg is mobbed by fans at Raleigh-Durham Airport as the Tar Heels returned after winning the 1957 championship.

tend the game to another period. Both teams struggled in the second overtime, scoring only one bucket each. Carolina finally pulled away in the third overtime period scoring the first six points and holding on to a 74-70 victory.

first overtime to ex-

SEVEN STANDING BUS STOP OF TOWN Kearns & Lennie Rosenbluth

THE PERFECT SEASON

1956 - 57

UNDEFEATED

NATIONAL CHAMPIONS

32 - 0

COACH FRANK McGUIRE

Rosenbluth was the star of the 1957 squad. His 27 points and 8.6 rebounds a game in regular season play led the Tar Heels to the ACC championship and the NCAA tournament berth. Four of the victories came over fellow Big Four and ACC team Wake Forest, with whom Carolina had developed an intense rivalry.

At the end of his senior season, Rosenbluth held on to every major Carolina basketball record except for free-throw percentage and total rebounds in a season.

The championship season was Carolina's only trip to the Final Four under the tutelage of Frank McGuire, who left in 1961 to coach in the NBA. He later went on to coach at South Carolina. In nine years, McGuire led the Tar Heels to three Top 10 finishes and six Top 20 finishes.

1957 NCAA CHAMPIONSHIP GAME NORTH CAROLINA 54, KANSAS 53 (30T)							
Municipa		larch 23, ium, Kan		, Mo., (7	778)		
Kansas King Elstun Chamberlain Parker Loneski Billings Johnson Totals	FG 3-12 4-12 6-13 2-4 0-5 0-0 0-1 15-47 .319	FT 5-6 3-6 11-16 0-0 2-3 0-0 2-2 23-33 .697	REB 4 4 14 0 3 0 0 28	PF 4 2 3 0 2 2 1 14	TP 11 11 23 4 2 0 2 53		
North Carolina Rosenbluth Cunningham Brennan Kearns Quigg Lotz Young Totals	FG 8-15 0-3 4-8 4-8 4-10 0-0 1-1 21-45 .467	FT 4-4 0-1 3-7 3-7 2-3 0-0 0-0 12-22 .545	5 5 11 1 9 2 3 42	PF 5 4 3 4 4 0 1 21	TP 20 0 11 11 10 0 2 54		
Kansas North Carolina	22 29	24 17		0 5 0 6	- 53 - 54		
Rebounds: Kar Officials: Conv			arolina 4	12			

1956-57 STATISTICAL LEADERS					
Player	PPG RPG				
Lennie Rosenbluth	8.8				
Pete Brennan	14.710.4				
Tommy Kearns	3.1				
Joe Quigg	8.6				
Bob Cunningham					





Every Carolina Basketball fan remembers "The Shot." It is the most famous play in Tar Heel history and one of the most famous in college athletics. It won Dean Smith his first national championship and launched Michael Jordan as the greatest player in the sport's history.

Eric "Sleepy" Floyd had just hit a jumper in the lane to give Georgetown a 62-61 lead as 61,612 fans looked on at the New Orleans Superdome. Carolina called a timeout with 32 seconds remaining. Smith instructed point guard Jimmy Black to draw the Hoya zone defense to one side of the court and look to get the ball inside to James Worthy. But Black couldn't get the ball to Worthy. Smith had designed the play so that if that happened, Black could swing the ball to an open man on the far side of the court. Black found that open man, freshman Michael Jordan.

Jordan stood 16 feet to the left of the basket. Catch-jump-shoot. No hesitation. The ball found the bottom of the net. Carolina 63, Georgetown 62. Fifteen seconds remained on the clock.

Georgetown's Fred Brown got the ball near mid-court and looked for an open teammate. He passed the ball in Floyd's direction, but instead found Worthy, who raced downcourt with the ball to seal the victory. It

was appropriate that Worthy clinched the win, since he had already muscled and finessed his way through the Hoya defense en route to five dunks and 28 points.

Worthy was not intimidated by the tenacious defense of Hoya freshman center Patrick Ewing, who logged two blocked shots and three steals to go with his 23 points and 11 rebounds. Throughout the game, Worthy challenged the Hoyas frontline and hit 13 of his 17 field goal attempts.

Carolina advanced to the title game with a 68-63 semifinal vic-


1982 NCAA CHAMPIONSHIP GAME NORTH CAROLINA 63, GEORGETOWN 62

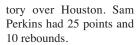
March 29, 1982 Superdome, New Orleans, La. (61,612)

Georgetown	FG	FT	REB	Α	PF	BS	ST	TP
Smith, E.	6-8	2-2	3	5	5	0	0	14
Hancock	0-2	0-0	0	0	1	0	0	0
Ewing	10-15	3-3	11	1	4	2	3	23
Brown	1-2	2-2	2	5	4	0	2	4
Floyd	9-17	0-0	3	5	2	0	4	18
Spriggs	0-2	1-2	1	0	2	0	2	1
Jones	1-3	0-0	0	0	0	0	0	2
Martin	0-2	0-0	0	0	1	0	0	0
Smith, G.	0-0	0-0	0	0	1	0	0	0
Totals	27-51	8-9	22	16	20	2	11	62
	.529	.889						
North Carolin	a FG	FT	REB	Α				
					PF	BS	ST	
Doherty	1-3	2-3	3	1	0	0	0	4
Doherty Worthy	1-3 13-17	2-3 2-7	3 4	1	0 3	0	0	4 28
Doherty Worthy Perkins	1-3 13-17 3-7	2-3 2-7 4-6	3 4 7	1 0 1	0 3 2	0 0 1	0 3 0	4 28 10
Doherty Worthy Perkins Black	1-3 13-17 3-7 1-4	2-3 2-7 4-6 2-2	3 4 7 3	1 0 1 7	0 3 2 2	0 0 1 0	0 3 0 1	4 28 10 4
Doherty Worthy Perkins Black Jordan	1-3 13-17 3-7 1-4 7-13	2-3 2-7 4-6 2-2 2-2	3 4 7 3 9	1 0 1 7 2	0 3 2 2 2	0 0 1 0 0	0 3 0 1 2	4 28 10 4 16
Doherty Worthy Perkins Black	1-3 13-17 3-7 1-4 7-13 0-3	2-3 2-7 4-6 2-2	3 4 7 3	1 0 1 7 2	0 3 2 2 2 0	0 0 1 0 0	0 3 0 1	4 28 10 4
Doherty Worthy Perkins Black Jordan Peterson Braddock	1-3 13-17 3-7 1-4 7-13 0-3 0-0	2-3 2-7 4-6 2-2 2-2 0-0 0-0	3 4 7 3 9 1	1 0 1 7 2 1	0 3 2 2 2 0 1	0 0 1 0 0 0	0 3 0 1 2 1 0	4 28 10 4 16 0
Doherty Worthy Perkins Black Jordan Peterson	1-3 13-17 3-7 1-4 7-13 0-3 0-0 0-0	2-3 2-7 4-6 2-2 2-2 0-0 0-0 1-2	3 4 7 3 9	1 0 1 7 2 1 1	0 3 2 2 2 0 1	0 0 1 0 0 0	0 3 0 1 2 1 0	4 28 10 4 16 0 0
Doherty Worthy Perkins Black Jordan Peterson Braddock	1-3 13-17 3-7 1-4 7-13 0-3 0-0 0-0 25-47	2-3 2-7 4-6 2-2 2-2 0-0 0-0 1-2 13-22	3 4 7 3 9 1	1 0 1 7 2 1	0 3 2 2 2 0 1	0 0 1 0 0 0	0 3 0 1 2 1 0	4 28 10 4 16 0
Doherty Worthy Perkins Black Jordan Peterson Braddock Brust	1-3 13-17 3-7 1-4 7-13 0-3 0-0 0-0	2-3 2-7 4-6 2-2 2-2 0-0 0-0 1-2	3 4 7 3 9 1 0	1 0 1 7 2 1 1	0 3 2 2 2 0 1	0 0 1 0 0 0	0 3 0 1 2 1 0	4 28 10 4 16 0 0
Doherty Worthy Perkins Black Jordan Peterson Braddock Brust Totals	1-3 13-17 3-7 1-4 7-13 0-3 0-0 0-0 25-47	2-3 2-7 4-6 2-2 2-2 0-0 0-0 1-2 13-22 .591	3 4 7 3 9 1 0	1 0 1 7 2 1 1 1 1	0 3 2 2 2 0 1	0 0 1 0 0 0	0 3 0 1 2 1 0	4 28 10 4 16 0 0
Doherty Worthy Perkins Black Jordan Peterson Braddock Brust	1-3 13-17 3-7 1-4 7-13 0-3 0-0 0-0 25-47 .532	2-3 2-7 4-6 2-2 2-2 0-0 0-0 1-2 13-22	3 4 7 3 9 1 0	1 0 1 7 2 1 1	0 3 2 2 2 0 1	0 0 1 0 0 0	0 3 0 1 2 1 0	4 28 10 4 16 0 0

Turnovers: Georgetown 12 (Brown 4); North Carolina 13 (Doherty, Worthy, Jordan 3)


Officials: Dabrow, Dibbler, Nichols





UNC began and finished the year ranked No. 1 in the country in the Associated Press poll. In fact, Carolina held the No. 1 ranking for all but five weeks in 1981-82.

The Tar Heels posted a 32-2 record, losing only to Wake Forest at home when Perkins was sick and did not play and at Virginia. Carolina did beat the Cavaliers, 47-45, in the ACC Tournament championship game in Greensboro. Worthy had 16 points and Matt Doherty had 11 points and four assists. Carolina led 34-31 at the half, but the game is most remembered for the Tar Heels using a



delay game in the second half. Leading 44-43 with 7:34 to play, Carolina held the ball. Doherty hit three free throws in the last 28 seconds to win the game.

Top-ranked and top-seeded Carolina then survived a scare from James Madison in the first round of the NCAA Tournament, beating the Dukes, 52-50, in Charlotte. A 74-69 win over Alabama and a 70-60 triumph over Villanova in Raleigh's Reynolds Coliseum sent the Tar Heels to New Orleans for the Final Four.

Senior guard Jimmy Black was one of five starters in double figures in the regional final win over Villanova. Black had 11 points and 10 assists.

Dean Smith on 1982 — "We had three starters back from the year before, plus Matt Doherty, who I counted as a co-starter in 1981. Two of our best games all year were in New Orleans against Houston and Georgetown. Jordan had his best game as a freshman in the final, but Worthy was the obvious MVP. His play gets overshadowed because of Michael's shot. And Perkins was a true hero for his play against Olajuwon in the semifinals. He was sensational.

"The play was No. 1 to post up Worthy, then have Perkins come in behind him. Or you could go crosscourt to the wing for Michael and he was wide open from 17-18 feet. It looked good, I was right in line with him. Then we we put on our scramble defense. Worthy was out of position, but Jordan stopped the pass that made Fred Brown throw it away."

_			\mathbf{a}		ICAL			,,,	•
и	L.	7. W F		4 4 4			,,=	1.4	

Player		RPG
James Worthy	15.6	6.3
Sam Perkins	14.3	7.8
Michael Jordan	13.5	4.4
Matt Doherty	9.3	3.0
Jimmy Black	7.6	1.7
Assist leader: Jimmy Black, 213		









Dean Smith had been there before. The last time his Tar Heels walked on the Superdome floor, they walked off as NCAA champions.

Now, after a grueling ACC season that included five other Top 25 teams; after a tough road through the East Regional bracket that required an overtime victory to escape the final; after defeating a Roy Williamscoached Kansas squad that had beaten the Tar Heels just two years prior in the national semifinal - Carolina was back on the Superdome floor playing for the national championship.

The 1993 Tar Heels were ready. Center Eric Montross and senior forward George Lynch anchored the team and shooting guard Donald Williams provided the spark from the outside. Point guard Derrick Phelps ran the offense and a handful of role players brought everything together in typical Dean Smith fashion.

Michigan was ready too, though. The raucous Wolverines, led by vocal center Chris Webber and the rest of the "Fab Five," had lost the championship game in 1992 and were hungry to redeem themselves. They won a hard-fought overtime battle against Jamal Mashburn and the Kentucky Wildcats in the national semifinal, 81-78, and were confident they would return to Ann Arbor with a championship.

The styles of the two teams couldn't have been any farther apart. The Tar Heels were a traditional Dean Smith team — talented, disciplined and focused. The Wolverines had brought a brash, new feel to the game, famous for their black shoes, baggy shorts and playground style of play.

The teams battled back and forth throughout the game. Michigan led by 10 in the first half, but Carolina rallied for a 42-36 lead at intermission. The Wolverines built a 67-63 lead with 4:30 left to play, but the Tar Heels scored nine unanswered points to take a 72-67 lead with 1:03 to play.

Trailing by four, Williams began the 9-0 run with a three-pointer, then Phelps hit a fastbreak layup to give UNC the lead with 3:07 to play. Baskets by Lynch and Montross upped the lead to five with a minute to go.

Michigan responded with a Ray Jackson jump shot and a Chris Webber put-back to bring the Wolverines back to within 72-71 with 36 seconds to play.

Carolina junior forward Pat Sullivan was fouled with 20 seconds left and went to the line for a one-and-one. Sullivan connected on the first, but missed the second and Webber got the rebound with the Wolverines trailing 73-71.


Webber stumbled and appeared to travel, but the officials made no call. He then dribbled past halfcourt and found himself surrounded by the Tar Heels and called a timeout. However, Michigan did not have any

timeouts remaining and the officials called a technical foul on the Michigan bench.

Williams hit two free throws and Carolina marched on to a 77-71 victory. It was only appropriate that Williams stood at the line at the end of the game, as he dominated the Final Four en route to Most Outstanding Player honors. Williams made five of seven three pointers and scored 25 points in both the national semifinal and championship games.

in the ACC Tournachampionship ment game. The Tar Heels played that game without Phelps, who injured his back when he was fouled from behind on a layup attempt in the ACC semifinal against Virginia.

Despite the loss to the Yellow Jackets, Carolina was No. 1 in the East Regional. Wins over East Carolina, Rhode Island and Arkansas setup a regional championship



against Cincinnati in the Meadowlands. The Bearcats had played in the Final Four in 1992.

Nick Van Exel hit six three-pointers in the first half and the Bearcats built a 29-14 lead with 7:08 left in the opening half, but the Tar Heels rallied to pull within one at halftime.

> In the second half, Phelps clamped down on Van Exel, limiting him to just one field

Carolina led late in regulation, but Tarrance Gibson's driving layup with 35 seconds to play tied the game. The Tar Heels had a a chance to win at the buzzer, but Brian Reese's dunk attempt after an out-of-bounds play with 0.8 seconds left ricocheted off the back iron.

Williams starred in overtime, hitting backto-back three-pointers and the Tar Heels hung on for a 75-68 win.

Lynch was the heart and soul of the team and recorded double-doubles in each of the last four NCAA Tournament victories.

Dean Smith on 1993 — "We had a such great leader in George Lynch and our team had a lot of confidence. We were very poised. I know I had a lot of confidence in Derrick Phelps and Lynch. The last four games all were close games. Arkansas went down to the wire, Cincinnati we should have won in regulation, but won in overtime. Michigan was a great game with Donald Williams hitting key shots. So many of those games could have gone either way."

1992-93 STATISTICAL LEADERS

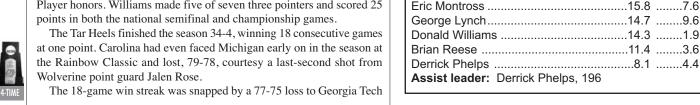
1993 NCAA CHAMPIONSHIP GAME NORTH CAROLINA 77, MICHIGAN 71

Monday, April 5, 1993 Superdome, New Orleans, La. (64,151)

North Carolin Reese Lynch Montross Phelps Williams Sullivan Salvadori Rodl Calabria Wenstrom Cherry Totals	FG 2-7 6-12 5-11 4-6 8-12 1-2 0-0 1-4 0-0 0-1 0-0 27-55	3FG 0-1 0-0 0-0 0-1 5-7 0-0 0-0 0-2 0-0 0-0 0-0 0-0 5-11	FT 4-4 0-0 6-9 1-2 4-4 1-2 2-2 0-0 0-0 0-0 0-0 18-23 .783	REB 5 10 5 3 1 1 4 0 0 0 0 29	A 3 1 0 6 1 1 0 0 0 1 3	PF 1 3 2 0 1 2 1 0 0 0 0 10	BS 0 2 1 0 0 0 1 0 0 0 4	ST TP 0 8 1 12 0 16 3 9 1 25 0 3 0 2 2 2 0 0 0 0 7 77
Michigan Webber Jackson Howard Rose King Riley Pelinka Talley Voskuil Totals North Carolir Michigan	FG 11-18 2-3 3-8 5-12 6-13 1-3 2-4 0-0 0-1 30-62 na 42 36	3FG 0-1 0-0 2-6 1-5 0-0 2-3 0-0 0-0 5-15	FT 1-2 2-2 1-1 0-0 2-2 0-0 0-0 0-0 0-0 6-7	REB 11 1 7 1 6 3 2 0 0 0 3 3 7 77	A 1 1 3 4 4 1 1 1 1 1 7	PF 2 5 3 3 2 1 1 1 0 18	BS 3 0 0 0 0 1 0 0 0 4	ST TP 1 23 1 6 0 7 0 12 1 15 1 2 0 6 0 0 0 0 4 71

Turnovers: North Carolina 10 (Phelps 5); Michigan 14 (Rose 6) Officials: Hightower, Harrington, Stupin

Player





SCAROLIN CAROLIN

It began with an upset loss to Santa Clara and ended by beating No. 1 ranked Illinois in St. Louis. Along the way, the Tar Heels went 33-4, won the ACC regular-season title with a 14-2 record and defied the experts who said

they were too selfish to win a national title.

Instead, led by seniors Jawad Williams, Jackie Manuel and Melvin Scott, and under the tutelage of second-year head coach Roy Williams, the Tar Heels became the best team in the nation. Carolina led the country in scoring and assists and held the opposition to 40 percent shooting.

Center Sean May arguably became the finest player in the country, racking up eight straight double-doubles and averaging 17.5 points and 10.7 rebounds.

Point guard Raymond Felton joined May on the All-ACC first team and won the Bob Cousy Award as the best point guard in the country. He led the ACC in assists and hit 44 percent from three-point range.

Carolina lost at Wake Forest and Duke, but clinched its first outright conference title since 1993 with a 75-73 win over the Blue Devils in the regular-season finale. May had 26 points and 24 rebounds and Marvin Williams capped a rally from nine points behind with a three-point play with 17 seconds remaining.

UNC survived a first round scare in the ACC Tournament from Clemson in large part thanks to Felton's career-high 29 points. But Georgia Tech bounced the Tar Heels from in the semifinals behind Will Bynum's 35 points.

Carolina earned a No. 1 seed and opened NCAA play against Oakland in front of a raucous crowd in Charlotte. UNC took out any lingering frustrations from the ACC Tournament in the first half, shooting 73 percent from the floor en route to a 59-33 advantage. Marvin Williams and Sean May combined for 39 points and 16 rebounds and Carolina opened its title run with a 96-68 win.

Iowa State was next in round two. Leading 36-33, UNC closed the first half with nine unanswered points. Iowa State never came within single digits in the second half. May had 24 points and 17 rebounds and Marvin Williams added 20 points and 15 boards.

Fifth-seeded Villanova gave Carolina a stern test in Syracuse in the Sweet 16. The Wildcats went to a four-guard offense and built a 21-9 lead midway through the first half behind Randy Foye's hot shooting. May scored 12 of UNC's 29 points as the Tar Heels clawed to within four at the break. UNC took the lead for good on a McCants three with 7:20 to play and extended its lead to 10 points with 3:45 remaining.

But Felton fouled out with 2:13 to play and the Wildcats pulled to within 64-62 with 40 seconds left. Scott, who took over the point, canned two free

2004-05 STATISTIC	AL LEADEI	RS
Player	PPG	RPG
Sean May	17.5	10.7
Rashad McCants	16.0	3.0
Jawad Williams	13.1	4.0
Raymond Felton	12.9	4.3
Marvin Williams	11.3	6.6
Assist leader: Raymond Felton,		

2005 NCAA CHAMPIONSHIP GAME NORTH CAROLINA 75, ILLINOIS 70

Monday, April 4, 2005 Edward Jones Dome, St. Louis, Mo. (47,262)

Reb.

FG 3FG FT

UNC

	MP	M-A	M-A	M-A	O-D-T	Α	В	S	Pts.	
J. Williams*	22	3-6	3-4	0-0	1-4-5	0	1	1	9	
McCants*	31	6-15	2-5	0-0	1-1-2	1	0	1	14	
May*	34	10-11	0-0	6-8	2-8-10	2 7	1	0	26	
Felton*	35	4-9	4-5	5-6	0-3-3		0	2	17	
Manuel*	18	0-1	0-0	0-2	0-3-3	2	0	0	0	
Scott	13	0-2	0-1	0-0	0-2-2	0	0	0	0	
Terry	2	0-0	0-0	0-0	0-0-0	0	0	0	0	
Thomas	1	0-0	0-0	0-0	0-1-1	0	0	0	0	
M. Williams	24	4-8	0-1	0-1	3-2-5	0	0	0	8	
Noel	20	0-0	0-0	1-2	1-2-3	0	0	0	1	
		27-52	9-16		8-26-34	12	2	4	75	
		.519	.563	.632						
UI		FG	3FG	FT	Reb.					
UI	MP	FG M-A	3FG M-A	FT M-A	Reb. O-D-T	Α	В	s	Pts.	
	MP 9					A 0	B	S	Pts.	
Augustine* Powell*		M-A	M-A	M-A	O-D-T	0				
Augustine*	9	M-A 0-3	M-A 0-0	M-A 0-0	O-D-T 1-1-2	0 1 3	0	0	0	
Augustine* Powell*	9 38	M-A 0-3 4-10	M-A 0-0 1-2	M-A 0-0 0-0	O-D-T 1-1-2 8-6-14	0	0	0	0 9	
Augustine* Powell* Head*	9 38 37	M-A 0-3 4-10 8-21	M-A 0-0 1-2 5-16	M-A 0-0 0-0 0-0	O-D-T 1-1-2 8-6-14 1-4-5	0 1 3	0 0 1	0 1 2	0 9 21	
Augustine* Powell* Head* Williams*	9 38 37 40 38 2	M-A 0-3 4-10 8-21 7-16	M-A 0-0 1-2 5-16 3-10	M-A 0-0 0-0 0-0 0-2	O-D-T 1-1-2 8-6-14 1-4-5 0-4-4	0 1 3 7	0 0 1 0	0 1 2 1	0 9 21 17	
Augustine* Powell* Head* Williams* Brown*	9 38 37 40 38	M-A 0-3 4-10 8-21 7-16 4-10	M-A 0-0 1-2 5-16 3-10 2-8	M-A 0-0 0-0 0-0 0-2 2-2	O-D-T 1-1-2 8-6-14 1-4-5 0-4-4 0-4-4	0 1 3 7 7	0 0 1 0	0 1 2 1 3	0 9 21 17 12	
Augustine* Powell* Head* Williams* Brown* McBride	9 38 37 40 38 2	M-A 0-3 4-10 8-21 7-16 4-10 0-0	M-A 0-0 1-2 5-16 3-10 2-8 0-0	M-A 0-0 0-0 0-0 0-2 2-2 0-0	O-D-T 1-1-2 8-6-14 1-4-5 0-4-4 0-4-4 0-0-0	0 1 3 7 7 0	0 0 1 0 0	0 1 2 1 3 0	0 9 21 17 12 0	
Augustine* Powell* Head* Williams* Brown* McBride Carter	9 38 37 40 38 2 5	M-A 0-3 4-10 8-21 7-16 4-10 0-0 0-1	M-A 0-0 1-2 5-16 3-10 2-8 0-0 0-1	M-A 0-0 0-0 0-0 0-2 2-2 0-0 0-0	O-D-T 1-1-2 8-6-14 1-4-5 0-4-4 0-0-0 1-0-1	0 1 3 7 7 0 0	0 0 1 0 0 0	0 1 2 1 3 0 1	0 9 21 17 12 0	
Augustine* Powell* Head* Williams* Brown* McBride Carter Smith	9 38 37 40 38 2 5	M-A 0-3 4-10 8-21 7-16 4-10 0-0 0-1 0-0 4-9	M-A 0-0 1-2 5-16 3-10 2-8 0-0 0-1 0-0 1-3	M-A 0-0 0-0 0-0 0-2 2-2 0-0 0-0 0-0 2-2	O-D-T 1-1-2 8-6-14 1-4-5 0-4-4 0-0-0 1-0-1 0-0-0 5-2-7 1-1-2	0 1 3 7 7 0 0 0	0 0 1 0 0 0 0	0 1 2 1 3 0 1 0 0	0 9 21 17 12 0 0 0	
Augustine* Powell* Head* Williams* Brown* McBride Carter Smith Ingram	9 38 37 40 38 2 5	M-A 0-3 4-10 8-21 7-16 4-10 0-0 0-1 0-0	M-A 0-0 1-2 5-16 3-10 2-8 0-0 0-1 0-0 1-3	M-A 0-0 0-0 0-0 0-2 2-2 0-0 0-0 0-0 2-2	O-D-T 1-1-2 8-6-14 1-4-5 0-4-4 0-0-0 1-0-1 0-0-0 5-2-7	0 1 3 7 7 0 0	0 0 1 0 0 0 0	0 1 2 1 3 0 1 0	0 9 21 17 12 0 0	

Turnovers: UNC 10 (four with 2); UI 8 (Head 4) Attendance: 47,262 Officials: Ed Corbett, John Cahill, Verne Harris

UI 38 33 - 71 UNC 33 54 - 87

throws for a four-point lead. Villanova made one free throw and had a chance to tie, but Allen Ray was whistled for a travel with nine seconds to play.

May dominated the re-

gional final against Wisconsin with 29 points and 12 rebounds. The game was tied at 44 at halftime, but UNC went on a 14-0 run early in the second half. McCants had a key block and three-pointer in the final three minutes to secure the win.


Michigan State led UNC by five at halftime in the national semifinals, but UNC outscored the Spartans, 54-33, in the second half to post an 87-71 win. May scored 22 and Jawad Williams had 20. The Tar Heels held Michigan State to 34 percent shooting.

No. 2-ranked Carolina squared off against top-ranked Illinois in the championship. The Illini had been ranked No. 1 since Dec. 6th. But the Tar Heels built a 40-27 halftime lead behind 14 points from McCants and eight points and six assists from Felton.

The Illini made 5 of 19 threes in the first half, but got hot and tied the game at 65-65 with 5:34 to play. Felton knocked home a long three moments later, but the game was tied again at 70 with 2:40 to play.

The Tar Heels took the lead for good with 1:27 to play as Marvin Williams tipped in a missed shot. Illinois missed a pair of three-pointers; then Felton stole a pass. Felton hit three free throws in the final seconds to give Carolina a 75-70 win and Roy Williams his first NCAA title. May, the Final Four MVP, had 26 points and 10 rebounds.

Roy Williams on 2005 — "I had watched *One Shining Moment* for so many years, and I had always wanted to watch it from the arena, from the floor, when it was about my team. It was a moment where I reached up to wipe a tear away because as a coach, that is the moment. That's what you dream about."














"Bones" McKinney grabs a rebound in the 1946 NCAA title game. Carolina has been to at least one Final Four in each of the last seven decades.

1946

Carolina finished first in Southern Conference play with a 13-1 record, but was beaten by Wake Forest in the SoCon Tournament semifinals. Duke won the postseason title, but the NCAA Committee selected Carolina to represent District 3 in the NCAA Tournament at New York's Madison Square Garden.

NYU was favored to beat UNC in the East Regional semifinal, but 27-year-old Bones McKinney scored 11 points to lead Carolina to a 57-49 win. McKinney originally played at NC State, but enrolled at Carolina in January 1946 after being discharged from the U.S. Army.

John "Hook" Dillon, a sophomore from Georgia and Carolina's leading scorer with 12.9 points per game, and Bob Paxton led Carolina past Ohio State in the East Regional final. The Buckeyes led by five with less than three minutes to play, but Paxton sent the game into overtime with a jump shot with under 20 seconds to play. Dillon scored the key shot in overtime as UNC held on for a 60-57 win.

Defending national champion Oklahoma A&M beat Carolina, 43-40, in the championship game, despite Dillon's 16 points. Seven-foot center Bob Kurland had 23 points to lead the Aggies.

1967

Junior forward Larry Miller, the ACC Player of the Year, and five heralded sophomores led the Tar Heels to a 22-6 record, an ACC title and first Final Four under head coach Dean Smith.

Carolina reached the Final Four with a 96-80 victory over Boston College in the Eastern Re-

FINAL FOUR APPEARANCES

Team	Appearances
North Carolina	16
UCLA	16
Duke	14
Kentucky	13
Kansas	12

gional final. Senior forward Bob Lewis earned regional MVP honors after scoring 31 points in the championship game. Miller added 22 points and center Rusty Clark posted a double-double with 18 points and 18 rebounds.


The Tar Heels lost to Dayton, 76-62, in the national semifinals in Louisville, Ky. Flyer forward Don May scored 34 points and grabbed 15 rebounds. Clark had 19 points and 11 rebounds and Miller scored 13 points and grabbed 13 rebounds.

"The big thing is we had to win the ACC Tournament before we could even go to the NCAA Tournament," says Coach Smith. "I was concerned about how we would do in the NCAAs in overcoming the excitement of winning the ACC Tournament. We did go to the Final Four with three sophomore starters that year. That was a thrilling time."

1968

Carolina beat Ohio State, 80-66, to advance to the national championship game. Junior forward Bill Bunting had 17 points and 12 rebounds and Miller logged 20 points and six rebounds. Miller had earned All-America honors and was the MVP at the ACC Tournament for the second year in a row.

Carolina played defending champion UCLA



Charles Scott played on Final Four teams at Carolina in 1968 and 1969.

for the championship in the Los Angeles Sports Arena. National Player of the Year Lew Alcindor scored 34 points and pulled down 16 rebounds to lead the Bruins to a 78-55 win, their fourth title in five years. Miller led the Tar Heels with 14 points and six rebounds.

"We were ready this time for the NCAAs, based on the year before," says Coach Smith. "We were great against undefeated St. Bonaventure with Bob Lanier in the opening round. The field was not seeded in those days. We faced Lew Alcindor and UCLA in the championship game. I do think that was the best college team I had ever seen to that date."




The Tar Heels won the first of three straight ACC and NCAA regional titles in 1967.









Robert McAdoo was the 1972 ACC Tournament MVP and later had 24 points and 15 rebounds in the Final Four vs. Florida State.

1969

First-team All-America Charles Scott led Carolina with 22.3 points and 7.1 rebounds per game. Carolina advanced to the NCAA Tournament with a stellar comeback victory over Duke in the ACC finals. Led by Scott, who scored 40 points and nabbed five rebounds, the Tar Heels rallied from a nine-point halftime deficit to defeat the Blue Devils, 85-74.

Scott had 22 points, nine rebounds and six assists against Duquesne and 32 points, six rebounds and four assists against Davidson in the regional final. He hit the game-winner as time expired to give the Tar Heels the 87-85 win over Lefty Driesell's Wildcats to send Carolina to the Final Four.

The Boilermakers' Rick Mount scored 36 and Bill Keller added 20 to lead Purdue to a 92-65 victory in the national semifinals.

1972

The Tar Heels earned an NCAA bid with a 73-64 victory over Maryland in the ACC Championship, avenging an earlier 79-77 overtime loss to the Terps.

George Karl had 18 points and Dennis Wuycik added 16 to lead UNC to a 92-69 rout of South Carolina in the opening round of the NCAA Tournament. Wuycik (18), Robert McAdoo (17) and Karl (16) led UNC to a 73-59 win over Penn in the regional final.


Carolina lost to Florida State, 79-75, in the Final Four. McAdoo had 24 points and 15 rebounds, but his teammates made 19 of 51 shots from the floor, and the Tar Heels could not overcome a 13-point halftime deficit. Ron King led



Phil Ford, Dean Smith and the Tar Heels reached the 1977 NCAA championship game.

Florida State with 22 points.

"This was one of our great teams," says Coach Smith. "We played extremely well to get to the Final Four, paying back South Carolina for beating us in the ACC Tournament the year before. We beat a very good Penn team. We were ranked No. 2 in the nation and UCLA was No.1. I think we looked past Florida State ahead to UCLA. McAdoo fouled out with 13 minutes to play."



Al Wood scored a Final Four-record 39 points in the 1981 win over Virginia.

1977

Injuries dominated the storylines in the incredible run to the championship game.

In the second round, Phil Ford scored 27 points to lead the Tar Heels, playing without an injured Walter Davis, to a 69-66 win over Purdue. On St. Patrick's Day, the Tar Heels trailed Notre Dame by 14 in the second half, but John Kuester had 14 points, eight assists and seven steals and Ford scored 29 points, including two free throws with two seconds remaining, to earn a 79-77 win.

Davis, despite a broken finger, scored 21 points as the Tar Heels beat Kentucky, 79-72, in the East Regional final.

The Tar Heels trailed UNLV, 49-43, at the half, in the national semifinals, but the Tar Heels prevailed, 84-83, behind freshman Mike O'Koren's 31 points and eight rebounds. Davis made all seven of his field goal attempts and finished with 19 points.

In the championship, Al McGuire's Warriors built a 39-27 lead, but Carolina surged ahead in the second half. However, Butch Lee (19), Bo Ellis and Jim Boylan (14 apiece) led Marquette to the title.

"Coach Guthridge called that our most amazing year," says Coach Smith. "We had more huggers that year – that means when the game is over we are all hugging in the dressing room. We lost our All-America center Tom LaGarde in February; then we had a great run. Walter couldn't shoot against Notre Dame, but Phil happened to make free throws even with his hyper-extended elbow. We held the ball against Kentucky in the second half to go to the Final Four. Then O'Koren came on and was great against UNLV.











Senior Rick Fox led the 1991 Tar Heels to the Final Four.

We lost to a really good Marquette team. Jimmy Boylan was terrific against us in the final – he once called wanting to transfer to Carolina, but I suggested he call Coach McGuire instead."

1981

The Tar Heels swept through the West Regional with little trouble, beating Pittsburgh, Utah and Kansas State. Sam Perkins had 15 points, 11 rebounds and four blocks in the regional semifinals and 16 points and 11 boards

in the regional final against Kansas State. Wood was outstanding against the Wildcats, scoring 21 points and pulling down 17 rebounds.

The national semifinal was a clash between the ACC regular season champion Virginia and ACC Tournament champion UNC.

This time, the Tar Heels kept Ralph Sampson in check. Sampson scored only 11 points and Virginia could not find an answer for Wood, who scored 39 points and added 10 rebounds. The game was tied at 27 at halftime, but Carolina outscored Virginia, 51-38, in the second half to earn a 78-65 victory.

Bob Knight's Indiana Hoosiers beat the Tar Heels 63-50 in the national championship game. The game was played only hours after an assassination attempt on President Ronald Reagan. Isiah Thomas led the Hoosiers with 23 points. Wood and Perkins combined for 29 points for UNC.

1991

Toronto-born and Bahamas-raised Rick Fox was joined in the starting lineup by seniors Pete Chilcutt (center) and King Rice (point guard), junior guard Hubert Davis and sophomore forward George Lynch.

Carolina cruised to the East Regional final, beating Northeastern, Villanova and Eastern Michigan, all by double-digits, then beat Temple, 75-72, in the New Jersev Meadowlands to return to the Final Four for the first time since 1982. Davis and Fox each scored 19 points and Rice added 12 points and seven assists to get by the Owls. Temple guard Mark Macon scored 31 points, but missed a 30footer at the buzzer that would have sent the game into overtime.

Kansas, coached by former UNC assistant Roy Williams, beat the Tar

Heels, 79-73, in the national semifinals in the Hoosier Dome in Indianapolis. Davis led all scorers with 25 points, but Carolina shot just 38.4 percent for the game. Adonis Jordan led the Jayhawks with 16 points and seven assists.

"We were glad to get back to the Final Four in 1991," says Coach Smith. "We had great leadership with King Rice, Rick Fox and Pete Chilcutt. We didn't play well in Indianapolis against Kansas. We hadn't been to the Final

Four in a while and I think we went back to being happy to be there."

1995

UNC earned the No. 2 seed in the Southeast Region after losing in overtime to Randolph Childress, Tim Duncan and Wake Forest in the ACC championship game. Carolina trailed Murray State by a point at halftime in the first round, but won 80-70 behind Jerry Stackhouse's 25 points, 11 rebounds and five assists. Wins over Iowa State and Allen Iverson-led Georgetown set up a regional final between No. 2 UNC and No. 1 Kentucky in Birmingham, Ala., the heart of SEC country.

Stackhouse was brilliant with 18 points, 12 boards and six assists as Carolina won, 74-61. Donald Williams had 18 points, Rasheed Wallace added 12 and the Tar Heels held Kentucky to 28 percent shooting from the floor (7 of 36 from three-point range).

Defending NCAA champion Arkansas beat the Tar Heels, 75-68, in the national semifinals in Seattle. Stackhouse scored 18 points, but could only play 28 minutes due to a deep thigh bruise, an injury he suffered 12 seconds into the game.

"That was a special year," says Coach Smith.
"We lost five seniors and were not deep, but
Stackhouse and Wallace were a year older and
very talented. Before the regional final, we told
the team Kentucky had their celebration party

scheduled, and Stackhouse held up his hand and said, 'Yeah, I'm going to go to it and celebrate.' He was so fired up. What a great competitor. Kentucky was very good. It was tough winning in Birmingham. But I was really worried about stopping Allen Iverson and beating Georgetown. You never know what would have happened if Stackhouse had not gotten hurt against Arkansas."

1997

Carolina began ACC play with three consecutive losses for the first time ever. The second of those losses was a Smith Center debacle in which Carolina led Maryland by 22 in the second half but lost by 10.

However, the Tar Heels ran off an improbable 16-game win streak, won the ACC Tournament and earned another trip to the Final Four.

After sneaking by Fairfield in the first round, the Tar Heels beat Colorado, 73-56, in Winston-Salem to give Smith his 877th



Rasheed Wallace helped lead UNC to the 1995 Final Four.

Getty Image







win, breaking Adolph Rupp's all-time record.

All-America forward Antawn Jamison scored 21 points and grabbed eight rebounds in the East Region semifinal against California. Shammond Williams scored 22 points and Vince Carter notched 18 points and seven rebounds against Louisville in the East Regional final.

Carolina shot poorly in Indianapolis in the Final Four, connecting on a season-low 31.1 percent from the floor, and was beaten by Arizona, 66-58. Carter had 21 points and Jamison had 18 points and 11 rebounds. Arizona guards Miles Simon and Mike Bibby scored 24 and 20, respectively.

"Fairfield was a remarkable game," says Smith. "That was probably our best offensive game since Loyola Marymount (1988), but they kept making threes. There was too much going on about the number of wins and the record. I thought it could affect us against Colorado. Then I was really impressed with our team against Louisville. We had a big lead and they cut it to six and I took a timeout. I said, 'We could let them have it, we've had a pretty good year,' and Ademola Okulaja spoke up and said 'What do you mean?' And we went on to beat them pretty badly."

1998

Most of the players from the 1997 Final Four squad returned, including All-America candidates Jamison, Carter and Williams and ACC assist leader Ed Cota.

Although the players were the same, Bill Guthridge was in his rookie season as head coach. Dean Smith resigned in October and turned over the reins to Guthridge, who was an

assistant under Smith for the previous 30 years.

Jamison averaged 22.9 points and 10.2 rebounds to win ACC and National Player of the Year honors. Carolina was No. 1 in the country for eight weeks and regained the top spot in the final poll after an 83-68 win over Duke in the ACC Tournament championship game.

Carolina beat UNC Charlotte in overtime in the second round behind Williams' 32 points, then toppled rising powers Michigan State and Connecticut in Greensboro by double-digit margins.

Utah built a 13-point halftime lead in the national semifinal and Carolina could never pull even, despite Carter's 21 points. The Tar Heels shot just 39.1 percent in the game, and Jamison was held to 14 points in his final collegiate contest.

"The ACC Tournament championship was rewarding, particularly because we beat the three teams that had beaten us in the regular season – NC State, Maryland and Duke," says Guthridge. "I knew we had a great team, and that was evident when Connecticut and Michigan State – the teams we beat to get to the Final Four – won the next two national championships."

2000

The Tar Heels entered NCAA Tournament play as a No. 8 seed after a disappointing season that included a four-game losing streak and a first-round exit in the ACC Tournament. The No. 8 seed equaled the lowest in UNC history.

Center Brendan Haywood scored a career high 28 points and grabbed 15 rebounds to lead the Tar Heels to an 84-70 victory over Missouri in the first round.

Carolina, led by forward Jason Capel, stymied third-ranked and No. 1 seed Stanford in the second round, holding the Cardinal to 34 percent shooting. Freshman Joseph Forte led all scorers with 17 points.

Forte scored 22 points and Carolina overcame a seven-point deficit with Haywood on the bench to beat Tennessee, 74-69, in Austin, Texas, in the regional semifinal. Cota scored key late baskets and Carolina got stellar post play off the bench from Julius Peppers.


Forte had 28 points and eight rebounds in the regional final to beat Tulsa.

Carolina lost to Florida in the national semifinals in Indianapolis despite Haywood's 20 points and 12 rebounds. The Tar Heels overcame a 15-point deficit to take the lead in the second half, but fell behind after Cota went to the bench with four fouls.


"This was a determined group of players," says Guthridge. "They overcame a lot of adversity in the form of injuries, illness, and some tough losses, to get to the Final Four. I couldn't have been happier or prouder than I was for that group of players to make it to Indianapolis. We beat a good Missouri team and the top seed Stanford in Birmingham and that gave us great confidence to beat Tennessee and an outstanding Tulsa team."



Makhtar Ndiaye played on Tar Heel Final Four teams in 1997 and '98.



National Player of the Year Antawn Jamison was the MVP of the 1998 East Regional.



Jason Capel and Kris Lang celebrate the 2000 Final Four berth.



Carolina in the ACC Tournament







✓ North Carolina has won 16 Atlantic Coast Conference Tournament championships and played in the championship game a record 27 times.

✓ The Tar Heels have a 80-37 record and are tied with Duke for the most wins and titles in ACC Tournament history.

✓ Dean Smith won 13 Tournament titles, more than any other coach in history. Smith's teams were 58-23 and played in the championship game 21 times.

✓ The Tar Heels have been the No. 1 seed 20 times, including 2007 when Carolina won the Tournament in Tampa, Fla.

✓ Carolina is one of only two schools that have won three consecutive ACC regular-season titles and ACC Tournament championships. UNC accomplished that feat in 1967-68-69.

✓ UNC has been seeded lower than No. 5 just two times and has been seeded lower than No. 3 only five times since 1966 (No. 4 in '89, '90 and 2000 and No. 7 in 2002 and 2003). UNC won the tournament as the No. 4 seed in 1989.

✓ A Tar Heel has won the Most Valuable Player award 17 times. The MVPs include: Lennie Rosenbluth (1957), Larry Miller (1967, 1968), Charles Scott (1969), Lee Dedmon (1971), Robert McAdoo (1972), Phil Ford (1975), John Kuester (1977), Dudley Bradley (1979), Sam Perkins (1981), James Worthy (1982), J.R. Reid (1989), Rick Fox (1991), Jerry Stackhouse (1994), Shammond Williams (1997), Antawn Jamison (1998) and Brandan Wright (2007).

1957

Frank McGuire's eventual national champions ran the table in the regular season, winning all 14 games. That year marked the first time UNC reached the conference tournament final since the 1947 Southern Conference Tournament. The Tar Heels held off Wake Forest, 61-59, in the semifinal and defeated South Carolina by 20 to earn their first ACC championship. In the semifinal, Wake Forest took a one-point lead with less than a minute to play, but National Player of the Year Lennie Rosenbluth hit a hook shot from the circle and a free throw for a three-point play and the win.

Rosenbluth made 8 of 11 shots from the floor in the championship, scored 38 points and was named MVP.

CAROLINA'S ACC TOURNAMENT LEDGER

Record in:	
Quarterfinals:	36-12
Semifinals:	28-13
Championship:	16-12
Record as a:	
#1 seed:	39-11
#2 seed:	24-8
#3 seed:	11-7
#4 seed:	4-5
#5 seed:	1-4
#7 seed:	1-2
Record vs.:	
#1 seeds:	2-7
#2 seeds:	10-5
#3 seeds:	9-4
#4 seeds:	12-7
#5 seeds:	9-6
#6 seeds:	8-5
#7 seeds:	11-3
#8 seeds:	15-0
#9 seeds:	3-0
#10 seeds:	1-0
Record at:	
Atlanta:	8-3
Charlotte:	18-7
Greensboro:	32-13
Landover:	6-2
Raleigh:	12-11
Tampa:	3-0
Washington, D.C.	1-1
Overall Record:	80-37



Carolina won its 16th ACC Tournament championship in 2007.

1967

The Tournament moved to the Greensboro Coliseum for the first time and was the site of Dean Smith's first title. Fittingly, Carolina won the title by sweeping its in-state rivals, beating NC State by three points, Wake Forest by 10 and Duke by nine in the title match. Larry Miller was selected MVP

after scoring 25.7 points and grabbing 8.3 rebounds per game. Bob Lewis (18.0 points, 5.0 rebounds) joined Miller on the first-team all-tournament squad.

1968

The Tournament moved again in 1968 for the first year of a three-year stay in Charlotte. UNC's semifinal game against South Carolina was a fierce battle. The Gamecocks sent the game into overtime with an 18-4 run to tie the score at 74. The Tar Heels came from behind in overtime and won on baskets by Grubar and Gerald Tuttle.

In the championship, Carolina led NC State by only five at the half, but the final tally was a lopsided 87-50 victory. Miller (25.3 points, 8.7 rebounds) became the second player ever (Len Chappell of Wake Forest) to repeat as MVP. Grubar (13.3 points, 4.7 rebounds) was also a first-team selection.

The 37-point margin of victory is the largest in championship game history.

1969

Carolina entered as the No. 1 seed for the third year in a row. Carolina's Charles Scott battled Wake's Charlie Davis in the semifinals. Davis won the first half, as the Deacons led 37-29 at intermission. Scott took over in the second stanza, enabling UNC to win, 80-72. Scott and Grubar led the Tar Heels with 23 points apiece.

Carolina and Duke squared off in the championship game. The Blue Devils led by nine at halftime and the Tar Heels lost Grubar to a first-half knee injury. The second half featured one of the most memorable performances in ACC history as Scott scored 25 of his game-high 40

	CAROLINA'S 16 ACC	TOURNAMENT CHAMPIONSHIPS
Year	Tournament Site	Championship Game Result
1957	Raleigh, N.C.	North Carolina 95, South Carolina 75
1967	Greensboro, N.C.	North Carolina 82, Duke 73
1968	Charlotte, N.C.	North Carolina 87, N.C. State 50
1969	Charlotte, N.C.	North Carolina 85, Duke 74
1972	Greensboro, N.C.	North Carolina 73, Maryland 64
1975	Greensboro, N.C.	North Carolina 70, N.C. State 66
1977	Greensboro, N.C.	North Carolina 75, Virginia 69
1979	Greensboro, N.C.	North Carolina 71, Duke 63
1981	Landover, Md.	North Carolina 61, Maryland 60
1982	Greensboro, N.C.	North Carolina 47, Virginia 45
1989	Atlanta, Ga.	North Carolina 77, Duke 74
1991	Charlotte, N.C.	North Carolina 96, Duke 74
1994	Charlotte, N.C.	North Carolina 73, Virginia 66
1997	Greensboro, N.C.	North Carolina 64, N.C. State 54
1998	Greensboro, N.C.	North Carolina 83, Duke 68
2007	Tampa, Fla.	North Carolina 89, NC State 80











Phil Ford accepts the 1975 ACC Tournament MVP award after averaging 26 points in three Tournament games.

points on 12 of 13 shooting. Carolina won its third straight ACC title, 85-74, and Scott earned MVP honors.

1972

South Carolina's departure from the ACC left only seven teams, and Carolina received a bye into the semifinal against Duke. Four Tar Heels scored in double figures, led by Bobby Jones, who carded a double-double (14 points, 11 rebounds) as the Tar Heels won, 63-48.

Carolina was in the championship game for the fifth time in six years. Maryland was in the finals for the first time since 1958. Robert McAdoo (15 points, 7.5 rebounds per game) became the fifth Tar Heel in six years to earn the MVP award as Carolina held on for a 73-64 win. Dennis Wuycik (17.5 points, 5 rebounds) and George Karl (13 points, 2.5 rebounds) joined McAdoo on the all-tournament first team.

1975

The Tar Heels trailed Wake Forest in the quarterfinal by eight points with 50 seconds left. Freshman point guard Phil Ford (44 seconds to play), Mitch Kupchak (36 seconds), Walter Davis (30 seconds) and Brad Hoffman (two seconds) hit jump shots and the Deacs missed a pair of free throws to force overtime. In the extra session with the game tied at 96 Carolina took possession with 58 seconds to play. UNC went Four Corners and drew a technical against Wake Forest with 29 seconds to play for not forcing UNC to take action. Ford hit the free throw and another free throw six seconds later as Carolina triumphed, 101-100. Davis (31 points, 12 rebounds), Kupchak (16 points, 14 rebounds) and Ford (25 points) led the Tar Heels.


Clemson came back from 11 down at the half to force overtime in the semifinals. A tip-in by Kupchak gave Carolina an overtime lead it would not relinquish. Ford led UNC with 29, making 15 of 18 from the free throw line.

Ford was outstanding in the championship game against

defending NCAA champion NC State. Carolina took the lead, 56-55, on a jumper by Davis with nine minutes left and then went into its delay offense. Ford hit two baskets in the next two and one-half minutes, and NC State did not score during a 5:18 stretch, leading to a 70-66 Tar Heel victory. Ford (26 points per game) was the MVP and was joined on the first-team by Kupchak (13.7 points, 13.7 rebounds). Davis netted 19 points and grabbed 7.7 rebounds over the three games.

1977

No. 1 seed Carolina met No. 7 Virginia in the finals in a rematch of the 1976 final won by the Cavaliers. Ford scored 19 points in the first half, but the Cavaliers led by one at the break. Virginia led 64-56 with 7:08 remaining, but over the next 5:03 the Tar Heels outscored the Wahoos, 15-1. Freshman Mike O'Koren and John Kuester led the final charge after Ford fouled out with 5:45 to play and Virginia still holding a 64-61 advantage. A layup by Bruce Buckley with 3:37 to play broke a 67-all tie and gave UNC the lead for good. Kuester's take-charge attitude and perfect free throw shooting earned him MVP honors after the Tar Heel title.



The 1977 Tar Heels won the ACC Tournament and ad-Hugh Morton vanced to the NCAA championship game.

ACC **TOURNAMENT** SERIES RECORDS

Boston College	1-1
Clemson	13-1
Duke	8-11
Florida State	3-0
Georgia Tech	4-4
Maryland	12-3
NC State	11-4
South Carolina	4-2
Virginia	11-3
Wake Forest	13-8
Total	80-37

1979

Duke defeated UNC in the final game of the regular season to share the regular-season title, but the Tar Heels won the draw for the tournament's top seed and first-round bye. Carolina defeated Maryland, 102-79, in the semifinals, as five Tar Heels scored in double figures. Al Wood led with 19 points on 8 of 10 shooting.

Carolina beat Duke in the fi-

nals, 71-63. Dudley Bradley scored 16 points with seven steals and four assists and earned MVP honors. O'Koren had 18 points and eight rebounds and was 10 for 11 from the free throw line. The Tar Heels turned the ball over just seven times and forced 14 Duke miscues. O'Koren and Dave Colescott, who averaged 15 and 12.5 points per game in the tournament, respectively, also were first-team selections.

1981

UNC beat Wake Forest, 58-57, in one semifinal as Mike Pepper nailed a 16-foot jumper with eight seconds to play. Sam Perkins scored 18 points and pulled down 15 rebounds and James Worthy added 12 points and 11 rebounds. The Deacons led 53-46 but Pepper and Perkins each hit two baskets. The second basket by Perkins gave UNC a 56-55 lead with 4:12 to play. Alvis Rogers hit an 11-foot jumper to give Wake the lead back with 1:30 to play, but Pepper hit the game-winner with eight seconds to

Carolina and Maryland met in the final in the Capital Centre in Landover, Md. The game was tied seven times in the second half, but the Tar Heels went ahead for good with 2:53 to play on a Jimmy Black steal and lay-up. Wood scored twice in the final two minutes to secure a 61-60

triumph.

Perkins (17.7 points, 8.3 rebounds) became just the second freshman ever, and first since Ford, to be named MVP. Worthy (13 points, 7.7 rebounds) joined Perkins as a first-team all-tournament selection.

1982

No. 1-ranked Carolina led No. 2 Virginia, 34-31, at halftime behind Worthy's 16 points. Michael Jordan scored four of the Tar Heels' first five field goals in the second half. His fourth straight field goal, with 8:44 to play, was Carolina's last of the game. Leading 44-43 with 7:34 remaining, Carolina spread the floor and held the ball. Virginia fouled six times over the next 7:06, finally putting Matt Doherty on the foul line for 1-and-1 with 28 seconds left. Doherty hit the first for a



History & Record Book Carolina in the ACC Tournament







Date			Seeds				
3/4/1964 RAL 5-4 NC State L 51-52 Quarterfinals 3/4/1966 RAL 2-7 Virginia W 81-77 Quarterfinals 3/4/1966 RAL 2-3 Wake Forest L 56-77 Semifinals 3/4/1966 RAL 2-3 Wake Forest L 56-77 Semifinals 3/4/1967 RAL 1-4 Clemson W 81-61 Quarterfinals 3/4/1967 RAL 1-4 Wake Forest W 61-59 Semifinals 3/4/1967 RAL 1-4 Wake Forest W 61-59 Semifinals 3/4/1966 RAL 3-2 NC State W 64-58 Semifinals 3/4/1966 RAL 3-2 NC State W 64-58 Semifinals 3/4/1966 RAL 2-7 Clemson W 93-75 Championship 3/6/1959 RAL 3-2 NC State W 64-58 Semifinals 3/6/1959 RAL 2-7 Clemson W 93-69 Quarterfinals 3/4/1960 RAL 2-1 NC State L 56-80 Championship 3/4/1960 RAL 1-8 Virginia W 84-63 Quarterfinals 3/4/1960 RAL 1-8 Virginia W 84-63 Quarterfinals 3/4/1960 RAL 1-8 Virginia W 84-63 Quarterfinals 3/4/1960 RAL 4-5 South Carolina L 55-57 Quarterfinals 3/6/1964 RAL 3-2 Wake Forest L 55-56 Semifinals 3/6/1964 RAL 3-2 Wake Forest L 55-56 Semifinals 3/4/1966 RAL 4-5 South Carolina W 80-63 Quarterfinals 3/4/1966 RAL 4-5 Wake Forest L 56-92 Quarterfinals 3/4/1966 RAL 4-5 Wake Forest L 76-92 Quarterfinals 3/4/1966 RAL 4-1 Duke L 20-21 Semifinals 3/4/1967 RAL 4-1 Duke L 20-21 Semifinals 3/4/1967 RAL 4-1 Duke W 8-780 Quarterfinals 3/4/1967 RAL 4-1 Duke W 8-780 Quarterfinals 3/4/1967 RAL 4-1 Duke W 8-790 Quarterfinals 3/4/1967 RAL 4-1 Duke W 8-790 Quarterfin	Date	Site		Opponent	W/I	Score	Round
31/11956							
32/1966							
37/1957 RAL 1-8 Clemson W 81-61 Quarterfinals Semifinals Semifina				•			
3/6/1958 RAL 3-6 Clemson W 95-75 Championship 3/6/1958 RAL 3-6 Clemson W 63-51 Quarterfinals Significals RAL 3-2 NC State W 64-58 Semifinals Significals RAL 3-2 NC State W 64-58 Semifinals Significals RAL 3-4 Maryland L 74-86 Championship Championship RAL 2-7 Clemson W 93-69 Quarterfinals 3/6/1959 RAL 2-3 Duke W 74-71 Semifinals 3/6/1959 RAL 2-1 NC State L 56-80 Championship Championship RAL 2-1 NC State L 56-80 Championship Significals Signi							
3/6/1958 RAL 3-6 Clemson W 63-51 Quarterfinals 3/7/1958 RAL 3-2 NC State W 64-58 Semifinals 3/7/1958 RAL 3-4 Maryland L 74-86 Championship 3/5/1959 RAL 2-7 Clemson W 93-69 Quarterfinals 3/5/1959 RAL 2-3 Duke W 74-71 Semifinals 3/7/1959 RAL 2-1 NC State L 56-80 Championship 3/3/1960 RAL 1-8 Virginia W 84-63 Quarterfinals 3/3/1960 RAL 1-8 Virginia W 84-63 Quarterfinals 3/3/1960 RAL 1-4 Duke L 69-71 Semifinals 3/3/1962 RAL 4-5 South Carolina L 55-57 Quarterfinals 3/3/1962 RAL 3-6 South Carolina W 93-76 Quarterfinals 3/3/1964 RAL 3-6 South Carolina W 80-63 Quarterfinals 3/3/1964 RAL 5-4 South Carolina W 80-63 Quarterfinals 3/3/1964 RAL 5-1 Duke L 49-65 Semifinals 3/3/1966 RAL 4-5 Wake Forest L 76-92 Quarterfinals 3/3/1966 RAL 4-5 Wake Forest L 76-92 Quarterfinals 3/3/1966 RAL 4-5 Wake Forest W 82-73 Quarterfinals 3/3/1966 RAL 4-1 Duke L 20-21 Semifinals 3/3/11967 GR 1-8 NC State W 82-73 Quarterfinals 3/3/11967 GR 1-8 NC State W 82-73 Championship 3/3/11968 CH 1-8 Wake Forest W 83-70 Quarterfinals 3/3/11968 CH 1-8 Wake Forest W 83-70 Quarterfinals 3/3/11969 CH 1-8 South Carolina W 82-79 CT Semifinals 3/3/11969 CH 1-8 Clemson W 94-70 Quarterfinals 3/3/11971 GR 1-5 Wake Forest W 80-72 Quarterfinals 3/3/11971 GR 1-5 Wake Forest W 80-74 Quarterfinals 3/3/11971 GR 1-5 Wake Forest W 80-74 Quarterfinals 3/3/1971 GR 1-5 Wake Forest W 80-74 Quarterfinals 3/3/1971 GR 1-5 Wake Forest W 80-74 Quarterfinals 3/3/1971 GR 1-2 Maryla							
3/3/1958 RAL 3-2 NC State W 64-58 Semifinals 3/3/1958 RAL 3-4 Maryland L 74-86 Championship Cham							
3/8/1958 RAL 3-4 Maryland L 74-86 Championship 3/6/1959 RAL 2-7 Clemson W 93-69 Quarterfinals 3/6/1959 RAL 2-3 Duke W 74-71 Semifinals 3/7/1959 RAL 2-1 NC State L 56-80 Championship 3/7/1959 RAL 2-1 NC State L 56-80 Championship 3/7/1959 RAL 1-8 Virginia W 84-63 Quarterfinals 3/4/1960 RAL 1-4 Duke L 69-71 Semifinals 3/4/1960 RAL 1-4 Duke L 69-71 Semifinals 3/4/1962 RAL 4-5 South Carolina L 55-57 Quarterfinals 3/4/1962 RAL 3-6 South Carolina W 93-76 Quarterfinals 3/4/1963 RAL 3-2 Wake Forest L 55-56 Semifinals 3/6/1964 RAL 5-4 South Carolina W 80-63 Quarterfinals 3/6/1964 RAL 5-4 South Carolina W 80-65 Semifinals 3/4/1965 RAL 4-5 Wake Forest L 76-92 Quarterfinals 3/4/1965 RAL 4-5 Wake Forest L 76-92 Quarterfinals 3/4/1966 RAL 4-5 Wake Forest L 76-92 Quarterfinals 3/4/1966 RAL 4-1 Duke L 20-21 Semifinals 3/4/1966 RAL 4-1 Duke L 20-21 Semifinals 3/4/1966 RAL 4-1 Duke L 20-21 Semifinals 3/4/1966 RAL 4-1 Duke W 82-73 Championship 3/4/1966 RAL 4-1 Duke W 82-73 Championship 3/4/1966 RAL 4-1 Duke W 82-73 Championship 3/4/1968 CH 1-3 NC State W 83-70 Quarterfinals 3/4/1969 CH 1-8 Clemson W 94-70 Quarterfinals 3/4/1969 CH 1-8 Clemson W 94-70 Quarterfinals 3/4/1969 CH 1-3 Duke W 82-74 Championship 3/4/1977 CH 2-7 Virginia L 93-95 Quarterfinals 3/4/1977 CH 2-7 Virginia L 93-95 Quarterfinals 3/4/1977 CH 2-7 Virginia W 78-68 Semifinals 3/4/1977 CH 2-7 Virginia W 78-68 Semifinals 3/4/1977 CH 2-7 Virginia L 93-95 Quarterfinals 3							
NC State	3/5/1959						
NC State L 56-80 Championship	3/6/1959	RAL	2-3	Duke	W	74-71	
3/3/1960 RAL 1-8	3/7/1959				Ĺ		
3/4/1960 RAL	3/3/1960	RAL	1-8	Virginia	W		
3/11/1962 RAL 4-5 South Carolina L 55-57 Quarterfinals 2/28/1963 RAL 3-6 South Carolina W 93-76 Quarterfinals 3/11/1963 RAL 3-2 Wake Forest L 55-56 Semifinals 3/11/1964 RAL 5-4 South Carolina W 80-63 Quarterfinals 3/6/1964 RAL 5-1 Duke L 49-65 Semifinals 3/6/1964 RAL 5-1 Duke L 49-65 Semifinals 3/3/1966 RAL 4-5 Wake Forest L 76-92 Quarterfinals 3/3/1966 RAL 4-5 Wake Forest L 70-92 Quarterfinals 3/3/1966 RAL 4-1 Duke L 20-21 Semifinals 3/3/1966 RAL 4-1 Duke L 20-21 Semifinals 3/10/1967 GR 1-8 NC State W 56-53 Quarterfinals 3/10/1967 GR 1-8 NC State W 82-73 Championship 3/11/1967 GR 1-2 Duke W 82-73 Championship 3/11/1967 GR 1-2 Duke W 82-73 Championship 3/6/1968 CH 1-4 South Carolina W 82-79 (OT) Semifinals 3/8/1968 CH 1-3 NC State W 87-50 Championship 3/6/1969 CH 1-3 NC State W 80-72 Semifinals 3/8/1969 CH 1-3 Duke W 85-74 Championship 3/11/1971 GR 1-3 Duke W 85-74 Championship 3/11/1971 GR 1-5 Virginia L 93-95 Quarterfinals 3/12/1971 GR 1-5 Virginia L 93-95 Quarterfinals 3/12/1971 GR 1-5 Virginia W 78-68 Semifinals 3/11/1971 GR 1-2 South Carolina L 51-52 Championship 3/11/1972 GR 1-4 Duke W 63-48 Semifinals 3/11/1972 GR 1-5 Virginia W 78-68 Semifinals 3/11/1972 GR 1-2 South Carolina L 51-52 Championship 3/11/1972 GR 1-2 Maryland W 73-64 Championship 3/11/1972 GR 1-2 Maryland W 73-64 Championship 3/11/1973 GR 2-7 Wake Forest W 76-62 Quarterfinals 3/11/1973 GR 2-7 Wake Forest W 76-62 Quarterfinals 3/11/1973 GR 2-7 Wake Forest W 76-66 Championship 3/11/1973 GR 2-7 Wake Forest W 76-66 Championship 3/11/1973 GR 2-7 Wake Forest W 76-60 Championship 3/11/1973		RAL	1-4		Ĺ		
	3/1/1962						
South Carolina W 80-63 Quarterfinals Solid Semifinals Quarterfinals Quarterfin	2/28/1963		3-6		W		
South Carolina W 80-63 Quarterfinals Solid Semifinals Quarterfinals Quarterfin	3/1/1963	RAL	3-2	Wake Forest	L	55-56	Semifinals
3/4/1965 RAL 4-5 Wake Forest L 76-92 Quarterfinals 3/3/1966 RAL 4-5 Maryland W 77-70 Quarterfinals 3/3/1966 RAL 4-1 Duke L 20-21 Semifinals 3/3/1967 GR 1-8 NC State W 56-53 Quarterfinals 3/3/1967 GR 1-5 Wake Forest W 89-79 Semifinals 3/3/1967 GR 1-2 Duke W 82-73 Championship 3/7/1968 CH 1-8 Wake Forest W 83-70 Quarterfinals 3/8/1968 CH 1-4 South Carolina W 82-79 (OT) Semifinals 3/8/1968 CH 1-3 NC State W 87-50 Championship 3/8/1969 CH 1-5 Wake Forest W 80-72 Semifinals 3/8/1969 CH 1-5 Wake Forest W 85-74 Championship 3/8/1969 CH 1-3 Duke W 85-74 Championship 3/8/1969 CH 1-3 Duke W 85-74 Championship 3/11/1971 GR 1-8 Clemson W 78-68 Semifinals 3/13/1971 GR 1-5 Virginia L 93-95 Quarterfinals 3/13/1971 GR 1-5 Virginia W 78-68 Semifinals 3/13/1971 GR 1-2 South Carolina L 51-52 Championship 3/8/1973 GR 1-2 Maryland W 73-64 Championship 3/8/1973 GR 2-7 Wake Forest W 76-62 Quarterfinals 3/8/1974 GR 3-6 Wake Forest W 76-71 (OT) Semifinals 3/8/1975 GR 2-7 Wake Forest W 76-71 (OT) Semifinals 3/8/1975 GR 2-7 Wake Forest W 76-70 (CT) Quarterfinals 3/8/1975 GR 2-7 Wake Forest W 76-70 (CT) Semifinals 3/8/1975 GR 2-7 Wake Forest W 76-70 (CT) Semifinals 3/8/1975 GR 2-7 Wake Forest W 76-70 (CT) Semifinals 3/8/1975 GR 2-7 Wake Forest W 70-56 Semifinals 3/8/1975 GR 2-7 Wake Forest W 76-70 (CT) Semifinals 3/8/1975 GR 2-7 Wake Forest W 76-70 (CT) Semifinals 3/8/1975 GR 2-7 Wake Forest W 76-70 (CT) Semifinals 3/8/1975 GR 2-7 Wake Forest W 76-70 (CT) Semifinals 3/8/1977 GR 1-5 NC State W 70-56 Semifinals 3/8/1977 GR 1-5 NC State W 75-62 Quarterfinals 3/8/1977 GR 1-5 NC State W 75-62	3/5/1964						
3/4/1965 RAL 4-5 Wake Forest L 76-92 Quarterfinals 3/3/1966 RAL 4-5 Maryland W 77-70 Quarterfinals 3/3/1966 RAL 4-1 Duke L 20-21 Semifinals 3/3/1967 GR 1-8 NC State W 56-53 Quarterfinals 3/3/1967 GR 1-5 Wake Forest W 89-79 Semifinals 3/3/1967 GR 1-2 Duke W 82-73 Championship 3/7/1968 CH 1-8 Wake Forest W 83-70 Quarterfinals 3/8/1968 CH 1-4 South Carolina W 82-79 (OT) Semifinals 3/8/1968 CH 1-3 NC State W 87-50 Championship 3/8/1969 CH 1-5 Wake Forest W 80-72 Semifinals 3/8/1969 CH 1-5 Wake Forest W 85-74 Championship 3/8/1969 CH 1-3 Duke W 85-74 Championship 3/8/1969 CH 1-3 Duke W 85-74 Championship 3/11/1971 GR 1-8 Clemson W 78-68 Semifinals 3/13/1971 GR 1-5 Virginia L 93-95 Quarterfinals 3/13/1971 GR 1-5 Virginia W 78-68 Semifinals 3/13/1971 GR 1-2 South Carolina L 51-52 Championship 3/8/1973 GR 1-2 Maryland W 73-64 Championship 3/8/1973 GR 2-7 Wake Forest W 76-62 Quarterfinals 3/8/1974 GR 3-6 Wake Forest W 76-71 (OT) Semifinals 3/8/1975 GR 2-7 Wake Forest W 76-71 (OT) Semifinals 3/8/1975 GR 2-7 Wake Forest W 76-70 (CT) Quarterfinals 3/8/1975 GR 2-7 Wake Forest W 76-70 (CT) Semifinals 3/8/1975 GR 2-7 Wake Forest W 76-70 (CT) Semifinals 3/8/1975 GR 2-7 Wake Forest W 76-70 (CT) Semifinals 3/8/1975 GR 2-7 Wake Forest W 70-56 Semifinals 3/8/1975 GR 2-7 Wake Forest W 76-70 (CT) Semifinals 3/8/1975 GR 2-7 Wake Forest W 76-70 (CT) Semifinals 3/8/1975 GR 2-7 Wake Forest W 76-70 (CT) Semifinals 3/8/1975 GR 2-7 Wake Forest W 76-70 (CT) Semifinals 3/8/1977 GR 1-5 NC State W 70-56 Semifinals 3/8/1977 GR 1-5 NC State W 75-62 Quarterfinals 3/8/1977 GR 1-5 NC State W 75-62	3/6/1964						
3/3/1966 RAL 4-5 Maryland W 77-70 Quarterfinals 3/4/1966 RAL 4-1 Duke L 20-21 Semifinals 3/4/1967 GR 1-8 NC State W 56-53 Quarterfinals 3/10/1967 GR 1-5 Wake Forest W 89-79 Semifinals 3/10/1967 GR 1-5 Duke W 82-73 Championship 3/11/1967 GR 1-2 Duke W 82-73 Championship 3/11/1968 CH 1-8 Wake Forest W 87-50 Quarterfinals 3/9/1968 CH 1-4 South Carolina W 82-79 (OT) Semifinals 3/9/1968 CH 1-3 NC State W 87-50 Championship 3/6/1969 CH 1-8 Clemson W 94-70 Quarterfinals 3/8/1969 CH 1-5 Wake Forest W 80-72 Semifinals 3/8/1969 CH 1-3 Duke W 85-74 Championship 3/5/1970 CH 2-7 Virginia L 93-95 Quarterfinals 3/11/1971 GR 1-5 Virginia L 93-95 Quarterfinals 3/13/1971 GR 1-5 Virginia W 78-68 Semifinals 3/13/1971 GR 1-5 Virginia W 78-68 Semifinals 3/13/1972 GR 1-2 South Carolina L 51-52 Championship 3/6/1972 GR 1-4 Duke W 63-48 Semifinals 3/11/1972 GR 1-2 Maryland W 73-64 Championship 3/6/1975 GR 2-7 Wake Forest W 76-62 Quarterfinals 3/17/1974 GR 3-6 Wake Forest W 76-62 Quarterfinals 3/17/1975 GR 2-7 Wake Forest W 76-61 Quarterfinals 3/17/1975 GR 2-7 Wake Forest W 70-66 Championship 3/6/1975 GR 2-7 Wake Forest W 70-60 Championship 3/6/1975 GR 2-7 Wake Forest W 70-60 Championship 3/6/1976 CC 1-6 Virginia W 75-69 Championship 3/6/1976 CC 1-6 Virginia W 75-69 Championship 3/6/1976 GR 2-7 Wake Forest W 70-56 Semifinals 3/6/1977 GR 1-5 Wake Forest W 70-56 Semifinals 3/6/1977 GR 1-5 Wake Forest W 75-62 Quarterfinals 3/6/1977 GR 1	3/4/1965						
3/4/1966 RAL 4-1 Duke L 20-21 Semifinals 3/9/1967 GR 1-8 NC State W 56-53 Quarterfinals Side W 82-79 Semifinals Side Semifinals Side W 82-73 Championship Side Championship Side	3/3/1966						
3/9/1967 GR	3/4/1966			•			
3/11/1967 GR	3/9/1967		1-8	NC State	W		Quarterfinals
3/7/1968	3/10/1967	GR	1-5	Wake Forest	W	89-79	Semifinals
3/7/1968	3/11/1967	GR	1-2	Duke	W	82-73	Championship
3/9/1968	3/7/1968	CH	1-8	Wake Forest	W	83-70	
3/6/1969	3/8/1968	CH	1-4	South Carolina	W	82-79 (OT)	Semifinals
3/6/1969	3/9/1968	CH	1-3	NC State	W	87-50	Championship
3/8/1969 CH	3/6/1969	CH	1-8	Clemson	W	94-70	
3/5/1970	3/7/1969	CH	1-5	Wake Forest	W	80-72	Semifinals
3/11/1971 GR	3/8/1969	CH	1-3	Duke	W	85-74	Championship
3/12/1971 GR	3/5/1970	CH	2-7	Virginia	L	93-95	
South Carolina L 51-52 Championship	3/11/1971	GR	1-8	Clemson	W	76-41	Quarterfinals
3/10/1972 GR	3/12/1971	GR	1-5	Virginia	W	78-68	Semifinals
3/11/1972 GR	3/13/1971	GR	1-2	South Carolina	L	51-52	Championship
3/8/1973 GR 2-7 Wake Forest L 52-54 (OT) Quarterfinals 3/8/1974 GR 3-6 Wake Forest W 76-62 Quarterfinals 3/8/1974 GR 3-2 Maryland L 85-105 Semifinals 3/8/1975 GR 2-7 Wake Forest W 101-100 (OT) Quarterfinals 3/7/1975 GR 2-3 Clemson W 76-71 (OT) Semifinals 3/8/1975 GR 2-4 NC State W 70-66 Championship 3/8/1976 CC 1-4 Clemson W 82-74 Semifinals 3/6/1976 CC 1-6 Virginia L 62-67 Championship 3/4/1977 GR 1-5 NC State W 70-56 Semifinals 3/5/1977 GR 1-7 Virginia W 75-69 Championship 3/2/1978 GR 1-5 Wake Forest L 77-82 Semifinals	3/10/1972	GR	1-4	Duke	W	63-48	Semifinals
3/7/1974 GR 3-6 Wake Forest W 76-62 Quarterfinals 3/8/1974 GR 3-2 Maryland L 85-105 Semifinals 3/6/1975 GR 2-7 Wake Forest W 101-100 (OT) Quarterfinals 3/7/1975 GR 2-3 Clemson W 76-71 (OT) Semifinals 3/8/1975 GR 2-4 NC State W 70-66 Championship 3/6/1976 CC 1-4 Clemson W 82-74 Semifinals 3/6/1976 CC 1-6 Virginia L 62-67 Championship 3/6/1977 GR 1-5 NC State W 70-56 Semifinals 3/6/1977 GR 1-7 Virginia W 75-69 Championship 3/2/1978 GR 1-5 Wake Forest L 77-82 Semifinals 3/2/1979 GR 1-4 Maryland W 102-79 Semifinals	3/11/1972	GR	1-2	Maryland	W	73-64	Championship
3/8/1974 GR 3-2 Maryland L 85-105 Semifinals 3/6/1975 GR 2-7 Wake Forest W 101-100 (OT) Quarterfinals 3/6/1975 GR 2-3 Clemson W 76-71 (OT) Semifinals 3/6/1975 GR 2-4 NC State W 70-66 Championship 3/6/1976 CC 1-4 Clemson W 82-74 Semifinals 3/6/1977 GR 1-5 NC State W 70-56 Semifinals 3/6/1977 GR 1-5 NC State W 70-56 Semifinals 3/2/1978 GR 1-5 Wake Forest L 77-82 Semifinals 3/2/1979 GR 1-5 Wake Forest L 77-82 Semifinals 3/2/1979 GR 1-2 Duke W 70-63 Championship 2/28/1980 GR 2-7 Wake Forest W 75-62 Quarterfinals	3/8/1973	GR	2-7	Wake Forest	L	52-54 (OT)	Quarterfinals
3/6/1975 GR 2-7 Wake Forest W 101-100 (OT) Quarterfinals 3/6/1975 GR 2-3 Clemson W 76-71 (OT) Semifinals 3/8/1975 GR 2-4 NC State W 70-66 Championship 3/6/1976 CC 1-4 Clemson W 82-74 Semifinals 3/6/1976 CC 1-6 Virginia L 62-67 Championship 3/4/1977 GR 1-5 NC State W 70-56 Semifinals 3/6/1977 GR 1-5 WC State W 70-56 Semifinals 3/2/1978 GR 1-5 Wake Forest L 77-82 Semifinals 3/2/1979 GR 1-4 Maryland W 102-79 Semifinals 3/3/1979 GR 1-2 Duke W 71-63 Championship 2/28/1980 GR 2-7 Wake Forest W 75-62 Quarterfinals	3/7/1974	GR	3-6	Wake Forest	W	76-62	Quarterfinals
3/7/1975 GR 2-3 Clemson W 76-71 (OT) Semifinals 3/8/1975 GR 2-4 NC State W 70-66 Championship 3/6/1976 CC 1-4 Clemson W 82-74 Semifinals 3/6/1976 CC 1-6 Virginia L 62-67 Championship 3/4/1977 GR 1-5 NC State W 70-56 Semifinals 3/5/1977 GR 1-7 Virginia W 75-69 Championship 3/2/1978 GR 1-5 Wake Forest L 77-82 Semifinals 3/2/1979 GR 1-4 Maryland W 102-79 Semifinals 3/3/1979 GR 1-2 Duke W 71-63 Championship 2/28/1980 GR 2-7 Wake Forest W 75-62 Quarterfinals 3/5/1981 CC 2-7 NC State W 69-54 Quarterfinals	3/8/1974	GR		Maryland	L	85-105	Semifinals
3/8/1975 GR 2-4 NC State W 70-66 Championship 3/6/1976 CC 1-4 Clemson W 82-74 Semifinals 3/6/1976 CC 1-6 Virginia L 62-67 Championship 3/6/1977 GR 1-5 NC State W 70-56 Semifinals 3/5/1977 GR 1-7 Virginia W 75-69 Championship 3/2/1978 GR 1-5 Wake Forest L 77-82 Semifinals 3/2/1979 GR 1-4 Maryland W 102-79 Semifinals 3/2/1979 GR 1-2 Duke W 71-63 Championship 2/28/1980 GR 2-7 Wake Forest W 75-62 Quarterfinals 3/6/1981 CC 2-7 NC State W 69-54 Quarterfinals 3/6/1981 CC 2-3 Wake Forest W 58-57 Semifinals 3	3/6/1975	GR	2-7	Wake Forest	W	101-100 (OT)	Quarterfinals
3/5/1976 CC 1-4 Clemson W 82-74 Semifinals	3/7/1975	GR	2-3	Clemson	W	76-71 (OT)	Semifinals
3/6/1976 CC 1-6 Virginia L 62-67 Championship 3/4/1977 GR 1-5 NC State W 70-56 Semifinals 3/5/1977 GR 1-7 Virginia W 75-69 Championship 3/2/1978 GR 1-5 Wake Forest L 77-82 Semifinals 3/2/1979 GR 1-4 Maryland W 102-79 Semifinals 3/3/1979 GR 1-2 Duke W 71-63 Championship 2/28/1980 GR 2-7 Wake Forest W 75-62 Quarterfinals 3/5/1981 CC 2-7 NC State L 61-75 Semifinals 3/6/1981 CC 2-7 NC State W 69-54 Quarterfinals 3/7/1981 CC 2-3 Wake Forest W 58-57 Semifinals 3/7/1982 GR 1-8 Georgia Tech W 55-39 Quarterfinals	3/8/1975	GR	2-4	NC State	W	70-66	Championship
3/4/1977 GR 1-5 NC State W 70-56 Semifinals 3/6/1977 GR 1-7 Virginia W 75-69 Championship 3/2/1978 GR 1-5 Wake Forest L 77-82 Semifinals 3/2/1979 GR 1-4 Maryland W 102-79 Semifinals 3/3/1979 GR 1-2 Duke W 71-63 Championship 2/28/1980 GR 2-7 Wake Forest W 75-62 Quarterfinals 3/5/1981 CC 2-7 NC State W 69-54 Quarterfinals 3/6/1981 CC 2-7 NC State W 69-54 Quarterfinals 3/7/1981 CC 2-3 Wake Forest W 58-57 Semifinals 3/7/1982 GR 1-8 Georgia Tech W 55-39 Quarterfinals 3/7/1982 GR 1-4 NC State W 58-46 Semifinals	3/5/1976	CC	1-4	Clemson	W	82-74	Semifinals
3/5/1977 GR	3/6/1976	CC	1-6	Virginia	L	62-67	Championship
3/2/1978 GR 1-5 Wake Forest L 77-82 Semifinals 3/2/1979 GR 1-4 Maryland W 102-79 Semifinals 3/3/1979 GR 1-2 Duke W 71-63 Championship 2/28/1980 GR 2-7 Wake Forest W 75-62 Quarterfinals 3/5/1981 CC 2-7 NC State W 69-54 Quarterfinals 3/6/1981 CC 2-3 Wake Forest W 58-57 Semifinals 3/7/1981 CC 2-3 Wake Forest W 58-54 Quarterfinals 3/6/1981 CC 2-4 Maryland W 61-60 Championship 3/7/1982 GR 1-8 Georgia Tech W 55-39 Quarterfinals 3/6/1982 GR 1-4 NC State W 58-46 Semifinals 3/7/1982 GR 1-2 Virginia W 47-45 Championship	3/4/1977			NC State			Semifinals
3/2/1979 GR 1-4 Maryland W 102-79 Semifinals 3/3/1979 GR 1-2 Duke W 71-63 Championship 2/28/1980 GR 2-7 Wake Forest W 75-62 Quarterfinals 2/29/1980 GR 2-6 Duke L 61-75 Semifinals 3/5/1981 CC 2-7 NC State W 69-54 Quarterfinals 3/6/1981 CC 2-3 Wake Forest W 58-57 Semifinals 3/7/1981 CC 2-4 Maryland W 61-60 Championship 3/5/1982 GR 1-8 Georgia Tech W 55-39 Quarterfinals 3/6/1982 GR 1-4 NC State W 58-46 Semifinals 3/7/1982 GR 1-2 Virginia W 47-45 Championship 3/11/1983 OM 1-8 Clemson W 105-79 Quarterfinals <	3/5/1977						Championship
3/3/1979 GR 1-2 Duke W 71-63 Championship 2/28/1980 GR 2-7 Wake Forest W 75-62 Quarterfinals 3/5/1981 GR 2-6 Duke L 61-75 Semifinals 3/5/1981 CC 2-7 NC State W 69-54 Quarterfinals 3/6/1981 CC 2-3 Wake Forest W 58-57 Semifinals 3/7/1981 CC 2-4 Maryland W 61-60 Championship 3/5/1982 GR 1-8 Georgia Tech W 55-39 Quarterfinals 3/6/1982 GR 1-4 NC State W 58-46 Semifinals 3/7/1982 GR 1-2 Virginia W 47-45 Championship 3/11/1983 OM 1-8 Clemson W 105-79 Quarterfinals 3/9/1984 GR 1-8 Clemson W 78-66 Quarterfinals	3/2/1978						
2/28/1980 GR 2-7 Wake Forest W 75-62 Quarterfinals 2/29/1980 GR 2-6 Duke L 61-75 Semifinals 3/5/1981 CC 2-7 NC State W 69-54 Quarterfinals 3/6/1981 CC 2-3 Wake Forest W 58-57 Semifinals 3/7/1981 CC 2-4 Maryland W 61-60 Championship 3/5/1982 GR 1-8 Georgia Tech W 55-39 Quarterfinals 3/6/1982 GR 1-4 NC State W 58-46 Semifinals 3/7/1982 GR 1-2 Virginia W 47-45 Championship 3/11/1983 OM 1-8 Clemson W 105-79 Quarterfinals 3/9/1984 GR 1-8 Clemson W 78-66 Quarterfinals	3/2/1979			Maryland			Semifinals
2/29/1980 GR 2-6 Duke L 61-75 Semifinals 3/5/1981 CC 2-7 NC State W 69-54 Quarterfinals 3/6/1981 CC 2-3 Wake Forest W 58-57 Semifinals 3/7/1981 CC 2-4 Maryland W 61-60 Championship 3/5/1982 GR 1-8 Georgia Tech W 55-39 Quarterfinals 3/6/1982 GR 1-4 NC State W 58-46 Semifinals 3/7/1982 GR 1-2 Virginia W 47-45 Championship 3/11/1983 OM 1-8 Clemson W 105-79 Quarterfinals 3/9/1984 GR 1-8 Clemson W 78-66 Quarterfinals	3/3/1979						Championship
3/5/1981 CC 2-7 NC State W 69-54 Quarterfinals 3/6/1981 CC 2-3 Wake Forest W 58-57 Semifinals 3/6/1981 CC 2-4 Maryland W 61-60 Championship 3/5/1982 GR 1-8 Georgia Tech W 55-39 Quarterfinals 3/6/1982 GR 1-4 NC State W 58-46 Semifinals 3/7/1982 GR 1-2 Virginia W 47-45 Championship 3/11/1983 OM 1-8 Clemson W 105-79 Quarterfinals 3/12/1983 OM 1-4 NC State L 84-91 (OT) Semifinals 3/9/1984 GR 1-8 Clemson W 78-66 Quarterfinals	2/28/1980						
3/6/1981 CC 2-3 Wake Forest W 58-57 Semifinals 3/7/1981 CC 2-4 Maryland W 61-60 Championship 3/6/1982 GR 1-8 Georgia Tech W 55-39 Quarterfinals 3/6/1982 GR 1-4 NC State W 58-46 Semifinals 3/7/1982 GR 1-2 Virginia W 47-45 Championship 3/11/1983 OM 1-8 Clemson W 105-79 Quarterfinals 3/12/1983 OM 1-4 NC State L 84-91 (OT) Semifinals 3/9/1984 GR 1-8 Clemson W 78-66 Quarterfinals	2/29/1980	GR	2-6	Duke	L	61-75	Semifinals
3/7/1981 CC 2-4 Maryland W 61-60 Championship 3/5/1982 GR 1-8 Georgia Tech W 55-39 Quarterfinals 3/6/1982 GR 1-4 NC State W 58-46 Semifinals 3/7/1982 GR 1-2 Virginia W 47-45 Championship 3/11/1983 OM 1-8 Clemson W 105-79 Quarterfinals 3/12/1983 OM 1-4 NC State L 84-91 (OT) Semifinals 3/9/1984 GR 1-8 Clemson W 78-66 Quarterfinals	3/5/1981	CC	2-7			69-54	
3/5/1982 GR 1-8 Georgia Tech W 55-39 Quarterfinals 3/6/1982 GR 1-4 NC State W 58-46 Semifinals 3/7/1982 GR 1-2 Virginia W 47-45 Championship 3/11/1983 OM 1-8 Clemson W 105-79 Quarterfinals 3/12/1983 OM 1-4 NC State L 84-91 (OT) Semifinals 3/9/1984 GR 1-8 Clemson W 78-66 Quarterfinals	3/6/1981						
3/6/1982 GR 1-4 NC State W 58-46 Semifinals 3/7/1982 GR 1-2 Virginia W 47-45 Championship 3/11/1983 OM 1-8 Clemson W 105-79 Quarterfinals 3/12/1983 OM 1-4 NC State L 84-91 (OT) Semifinals 3/9/1984 GR 1-8 Clemson W 78-66 Quarterfinals	3/7/1981						Championship
3/7/1982 GR 1-2 Virginia W 47-45 Championship 3/11/1983 OM 1-8 Clemson W 105-79 Quarterfinals 3/12/1983 OM 1-4 NC State L 84-91 (OT) Semifinals 3/9/1984 GR 1-8 Clemson W 78-66 Quarterfinals	3/5/1982						
3/11/1983 OM 1-8 Clemson W 105-79 Quarterfinals 3/12/1983 OM 1-4 NC State L 84-91 (OT) Semifinals 3/9/1984 GR 1-8 Clemson W 78-66 Quarterfinals	3/6/1982						
3/12/1983 OM 1-4 NC State L 84-91 (OT) Semifinals 3/9/1984 GR 1-8 Clemson W 78-66 Quarterfinals	3/7/1982						Championship
3/9/1984 GR 1-8 Clemson W 78-66 Quarterfinals	3/11/1983						
	3/12/1983						
3/10/1984 GR 1-4 Duke L 75-77 Semifinals	3/9/1984						
	3/10/1984	GR	1-4	Duke	L	75-77	Semifinals

3/9/1985 OM 2-3 NC State W 57-51 Semiff 3/10/1985 OM 2-1 Georgia Tech L 54-57 Cham 3/7/1986 GR 3-6 Maryland L 75-85 Quart 3/6/1987 CC 1-8 Maryland W 82-63 Quart 3/8/1987 CC 1-4 Virginia W 84-82 (2OT) Semiff 3/8/1987 CC 1-6 NC State L 67-68 Cham 3/11/1988 GR 1-8 Wake Forest W 83-62 Quart 3/13/1988 GR 1-5 Maryland W 74-64 Semiff 3/10/1989 OM 4-5 Georgia Tech W 77-62 Quart 3/11/1989 OM 4-8 Maryland W 88-58 Semif	pionship erfinals erfinals
3/10/1985 OM 2-1 Georgia Tech L 54-57 Cham 3/7/1986 GR 3-6 Maryland L 75-85 Quarter 3/6/1987 CC 1-8 Maryland W 82-63 Quarter 3/7/1987 CC 1-4 Virginia W 84-82 (2OT) Semif 3/8/1987 CC 1-6 NC State L 67-68 Cham 3/11/1988 GR 1-8 Wake Forest W 83-62 Quarter 3/12/1988 GR 1-5 Maryland W 74-64 Semif 3/13/1988 GR 1-3 Duke L 61-65 Cham 3/10/1989 OM 4-5 Georgia Tech W 77-62 Quarter 3/11/1989 OM 4-8 Maryland W 88-58 Semif	pionship erfinals erfinals
3/7/1986 GR 3-6 Maryland L 75-85 Quart 3/6/1987 CC 1-8 Maryland W 82-63 Quart 3/7/1987 CC 1-4 Virginia W 84-82 (2OT) Semif 3/8/1987 CC 1-6 NC State L 67-68 Cham 3/11/1988 GR 1-8 Wake Forest W 83-62 Quart 3/12/1988 GR 1-5 Maryland W 74-64 Semif 3/10/1989 OM 4-5 Georgia Tech W 77-62 Quart 3/11/1989 OM 4-8 Maryland W 88-58 Semif	erfinals erfinals
3/6/1987 CC 1-8 Maryland W 82-63 Quarter 3/7/1987 CC 1-4 Virginia W 84-82 (2OT) Semif 3/8/1987 CC 1-6 NC State L 67-68 Cham 3/11/1988 GR 1-8 Wake Forest W 83-62 Quarter 3/12/1988 GR 1-5 Maryland W 74-64 Semif 3/10/1989 GR 1-3 Duke L 61-65 Cham 3/10/1989 OM 4-5 Georgia Tech W 77-62 Quarter 3/11/1989 OM 4-8 Maryland W 88-58 Semif	erfinals
3/7/1987 CC 1-4 Virginia W 84-82 (2OT) Semiff 3/8/1987 CC 1-6 NC State L 67-68 Cham 3/11/1988 GR 1-8 Wake Forest W 83-62 Quart 3/12/1988 GR 1-5 Maryland W 74-64 Semiff 3/13/1988 GR 1-3 Duke L 61-65 Cham 3/10/1989 OM 4-5 Georgia Tech W 77-62 Quart 3/11/1989 OM 4-8 Maryland W 88-58 Semif	
3/8/1987 CC 1-6 NC State L 67-68 Cham 3/11/1988 GR 1-8 Wake Forest W 83-62 Quarter 3/12/1988 GR 1-5 Maryland W 74-64 Semif 3/13/1988 GR 1-3 Duke L 61-65 Cham 3/10/1989 OM 4-5 Georgia Tech W 77-62 Quarter 3/11/1989 OM 4-8 Maryland W 88-58 Semif	inals
3/11/1988 GR 1-8 Wake Forest W 83-62 Quart 3/12/1988 GR 1-5 Maryland W 74-64 Semif 3/13/1988 GR 1-3 Duke L 61-65 Cham 3/10/1989 OM 4-5 Georgia Tech W 77-62 Quart 3/11/1989 OM 4-8 Maryland W 88-58 Semif	
3/12/1988 GR 1-5 Maryland W 74-64 Semif 3/13/1988 GR 1-3 Duke L 61-65 Cham 3/10/1989 OM 4-5 Georgia Tech W 77-62 Quart 3/11/1989 OM 4-8 Maryland W 88-58 Semif	pionship
3/13/1988 GR 1-3 Duke L 61-65 Cham 3/10/1989 OM 4-5 Georgia Tech W 77-62 Quart 3/11/1989 OM 4-8 Maryland W 88-58 Semif	
3/10/1989 OM 4-5 Georgia Tech W 77-62 Quart 3/11/1989 OM 4-8 Maryland W 88-58 Semif	
3/11/1989 OM 4-8 Maryland W 88-58 Semif	pionship
3/12/1989 OM 4-2 Duke W 77-74 Cham	
	pionship
	erfinals
	erfinals
3/9/1991 CH 2-6 Virginia W 76-71 Semif	
	pionship
	erfinals
3/14/1992 CH 3-2 Florida State W 80-76 Semif	
	pionship
· · · · · · · · · · · · · · · · · · ·	erfinals
3/13/1993 CH 1-5 Virginia W 74-56 Semif	
	pionship
3/11/1994 CH 2-7 Florida State W 83-69 Quarte	erfinals
3/12/1994 CH 2-3 Wake Forest W 86-84 (OT) Semif	inals
3/13/1994 CH 2-4 Virginia W 73-66 Cham	pionship
3/10/1995 GR 2-7 Clemson W 78-62 Quarte	erfinals
3/11/1995 GR 2-3 Maryland W 97-92 (OT) Semif	inals
3/12/1995 GR 2-1 Wake Forest L 80-82 (OT) Cham	pionship
3/8/1996 GR 3-6 Clemson L 73-75 Quarte	erfinals
3/7/1997 GR 3-6 Virginia W 78-68 Quarte	erfinals
3/8/1997 GR 3-2 Wake Forest W 86-73 Semif	inals
	pionship
3/6/1998 GR 2-8 NC State W 73-46 Quarte	erfinals
3/7/1998 GR 2-3 Maryland W 83-73 (OT) Semif	inals
3/8/1998 GR 2-1 Duke W 83-68 Cham	pionship
3/5/1999 CH 3-6 Georgia Tech W 78-49 Quarte	erfinals
3/6/1999 CH 3-2 Maryland W 86-79 Semif	inals
3/7/1999 CH 3-1 Duke L 73-96 Cham	pionship
3/10/2000 CH 4-5 Wake Forest L 52-58 Quarte	erfinals
3/9/2001 ATL 1-9 Clemson W 99-81 Quarte	erfinals
3/10/2001 ATL 1-5 Georgia Tech W 70-63 Semif	inals
3/11/2001 ATL 1-2 Duke L 53-79 Cham	pionship
3/8/2002 CH 7-2 Duke L 48-60 Quarte	erfinals
3/14/2003 GR 7-2 Maryland W 84-72 Quarte	erfinals
3/15/2003 GR 7-3 Duke L 63-75 Semifi	inals
3/12/2004 GR 5-4 Georgia Tech L 82-83 Quarte	erfinals
3/11/2005 DC 1-9 Clemson W 88-81 Quarte	erfinals
3/12/2005 DC 1-5 Georgia Tech L 75-78 Semifi	inals
3/10/2006 GR 2-7 Virginia W 79-67 Quarte	erfinals
3/11/2006 GR 2-3 Boston College L 82-85 Semifi	inals
	erfinals
3/10/2007 TAM 1-4 Boston College W 71-56 Semifi	inals
· · · · · · · · · · · · · · · · · · ·	pionship
	•

*UNC did not compete in the ACC Tournament in 1961

*UNC received Quarterfinals byes in 1972, '76, '77, '78, '79

Key to Sites: RAL=Reynolds Coliseum, Raleigh, N.C.; GR=Greensboro Coliseum, Greensboro, N.C.; CH=Charlotte Coliseum, Charlotte, N.C.; CC= Capital Centre, Landover, Md.; OM=The Omni, Atlanta; ATL=Georgia Dome, Atlanta; DC=MCI Center, Washington, D.C.; TAM=St. Pete Times Forum, Tampa, Fla.

two-point edge. Virginia turned the ball over with three seconds to play. Doherty hit two free throws and Ralph Sampson had an uncontested dunk with one second left as Carolina prevailed, 47-45. The field goal by Sampson was the first by the Cavaliers since the 7:34 mark.

Worthy (13.3 points, 8 rebounds), Perkins (9.7 points, 7.3 rebounds) and Jordan (11.7 points, 3 rebounds) were named to the first-team all-tournament team, and Worthy was named MVP.

1989

Carolina breezed to the championship game, recording a 15-point win over Georgia Tech and a 30-point rout of eighth-seeded Maryland, which had knocked off No. 1 seed NC State.

The 1989 ACC championship game was one of the most memorable and intense meetings ever between Carolina and Duke. Both teams had won regular-season games on the other's home floor.

Stifling defense by both teams led to 44 turnovers, 26 of which the Tar Heels committed. J.R. Reid had 14 points and nine rebounds and Steve Bucknall had 10 points and five as-

sists to lead UNC. The game was tied five times in the second half and Duke led just once, with 5:28 to play. Bucknall hit a driving basket and free throw with 1:46 remaining to break a 66-all tie. Bucknall and King Rice both went 4 for 4 from the line to clinch the win.

Reid (16.0 points, 8.0 rebounds per game) won MVP honors. Senior point guard Jeff Lebo (10.7 points, 3.0 assists) joined him on the first-team.














King Rice cuts the nets after the 1991 ACC championship-game win over Duke.

1991

After hard-fought victories over Clemson and Virginia, the Tar Heels met a Duke team in the championship game that had swept the regularseason series from UNC. Carolina raced out to a 15-4 lead and thrashed Duke, 96-74. Fox made 10 of 16 field goal attempts for 25 points and Hubert Davis netted 17. Rice had 12 points and seven assists and did not commit a turnover. Fox averaged 17.3 points and 9 rebounds over the three games and was named MVP. Davis averaged 13.7 points and hit nearly 64 percent from three-point range in the Tournament.

The win was the largest in the finals since Carolina beat NC State, 87-50, in 1968.

1994

Carolina faced Wake Forest in the semifinal in what proved to be one of the most exciting games in ACC Tournament history. Wake Forest led, 76-70, with 2:15 to play, but Derrick Phelps helped cut the deficit to three with 11 seconds left. Phelps then made the first of two free throws and rebounded his own miss on the second. He fed Dante Calabria who drove the lane and hit a twisting bank shot with three seconds remaining for a tie at 81.

Carolina led 84-81 in overtime, but a threepointer by Rusty LaRue tied the game with 39 seconds left. UNC freshman Jerry Stackhouse, the Tournament's MVP, hit the game-winner on a baseline drive with five seconds to play. Wake Forest guard Randolph Childress, who scored 31 points, just missed a long three-pointer as the clock expired.

Stackhouse had 14 points and seven rebounds and Eric Montross added 12 points and nine rebounds to lead Carolina past Virginia, 73-66, in the title game.

CAROLINA'S ACC TOURNAMENT MATRIX												
Opp. Seed		#1	#2	#3	#4	#5	#6	#7	#8	#9	#10	Total
	#1	_	4-2	2-1	8-3	7-2	1-3	1-0	12-0	3-0	1-0	39-11
UNC's	#2	2-3	_	7-2	3-0	0-0	1-1	10-2	1-0	0-0	_	24-8
Seed	#3	0-2	4-2	_	0-1	0-0	6-1	0-1	1-0	0-0	_	11-7
	#4	0-1	1-0	0-0	_	2-4	0-0	0-0	1-0	0-0	_	4-5
	#5	0-1	0-0	0-0	1-3	_	0-0	0-0	0-0	0-0	_	1-4
	#7	_	1-1	0-1	_	_	_	_	_	_	_	1-2
									Overa	II Reco	rd	80-37

1997

The Tar Heels lost their first three ACC regular-season games, but rallied to go 8-0 in the second half to finish tied for second place. Carolina then swept past Virginia, Wake Forest and NC State to claim its 14th Tournament title. Junior guard Shammond Williams earned MVP honors, averaging 20.0 points and 5.0 assists.

Antawn Jamison scored 24 points and grabbed 10 rebounds and point guard Ed Cota had 11 points and 10 assists in the 78-68 quarterfinal win over Virginia. Williams made eight of 11 shots, including four of seven three-pointers, in an 86-73 triumph over the Tim Duncanled Demon Deacons in the semifinals.


In the championship game, Williams again led Carolina with 23 points, nine of which came on a trio of three-point baskets in a 2:02 span midway through the second half. Jamison added 17 points and a game-high 11 rebounds. Carolina shot 59.0 percent from the floor, the third-highest percentage ever by the winning team in an ACC final.

1998

Carolina repeated as Tournament champions for the first time since 1981-82 with victories over NC State, Maryland and Duke. Those wins avenged regular-season losses against the same three opponents. Jamison injured a muscle in the overtime win over the Terrapins in the semifinal, and was questionable for Sunday's championship game. However, Jamison was relentless against the Blue Devils, sparking UNC to a 15-point win over the nation's topranked team with a 22-point, 18-rebound effort that ranks as one of the finest in championship game history.

Jamison had 25 points in the opening round win over the Wolfpack. The Tar Heels trailed throughout much of the second half against Maryland, but rallied behind Shammond Williams to force overtime. Williams added 10 points in the extra stanza to lead Carolina to an 83-73 triumph.

Carolina's win over Duke in the championship game was UNC's sixth in title game matchups against the Blue Devils. The game was tied at 57 with less than 11 minutes to play, but the Tar Heels reeled off the next 13 points. Carolina finished the game shooting 54.4 percent from the floor, while Duke hit on just 32.8 percent of its field goal attempts. Williams and Vince Carter had 19 and 16 points, respectively.



Shammond Williams and Carolina won their second straight ACC Tournament in 1998.

2007

Carolina won its 16th ACC Tournament in 2007 in Tampa, Fla., with wins over Florida State, Boston College and NC State. Prior to 2007, the last time UNC had won both a share of the ACC regular season title and the ACC Tournament in the same season was 1982.

As the Tournament's top seed, Carolina beat No. 9 seed Florida State in the quarterfinals. Wayne Ellington scored 18 points to lead four double-figure scorers in the win over the Seminoles. Brandan Wright scored 20 points to lead the top-seeded Tar Heels to a 71-56 win over No. 4 seed Boston College in the semifinals.

All five Tar Heel starters scored in double figures as Carolina beat NC State, 89-80, in the final. Reyshawn Terry scored eight consecutive points in a late-game stretch to capture the win.

Wright was named MVP, becoming the fifth freshman and fourth Tar Heel freshman to do so. Wright joined UNC's Phil Ford (1978), Sam Perkins (1981) and Jerry Stackhouse (1994) and Duke's Jason Williams (2000) as those to accomplish the feat. Wright, Ellington and Ty Lawson made the All-ACC Tournament team, the first time three freshmen from the same team ever earned that honor.

The 2007 championship was Roy Williams first as the Tar Heel head coach.





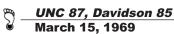






The Tar Heels had to pull out numerous close games to preserve their perfect 32-0 record and NCAA title. Win No. 17 was a 65-61 triumph over Maryland in double overtime. Tommy Kearns' free throws provided the winning margin in the 18th consecutive win, 75-73, over Duke. The Tar Heels beat Wake Forest for the fourth time in that one year in the ACC Tournament semifinals. Carolina trailed with less than a minute left, but squeaked out a 61-59 win.

Those close games were nothing compared to the drama that unfolded in the Final Four in Kansas City. The Tar Heels won back-to-back triple overtime games against Michigan State and Kansas to capture UNC's first NCAA championship. Pete Brennan's jumper against Michigan State was a key play that extended the game into the second overtime. Joe Quigg's two free throws with six seconds remaining in the third overtime gave Carolina a 54-53 win over Kansas and Wilt Chamberlain in the final. In 1999, Sports Illustrated selected the 1957 NCAA title game as its second-favorite game of all-time.



Charles Scott almost single-handedly carried the Tar Heels to victory in the NCAA East Regional final in College Park, Md. Scott connected on 10 of 14 field goal attempts in the second half. Davidson had the ball with 1:05 remaining and the score tied, 85-85, but Gerald Tuttle drew a charge for the Tar Heels. Scott hit a 20-footer with three seconds left and Carolina advanced to its third consecutive Final Four.

UNC 73, Duke 71 January 19, 1974

The Tar Heels defeated the Blue Devils on a last-second shot at Cameron Indoor Stadium. The Tar Heels rallied to tie the score and Duke had the ball at half-court with four seconds left. Bobby Jones stole the inbounds pass and hit an off-balance lay-up with one second left to give Carolina a 73-71 win.

*UNC 96, Duke 92 (OT)*March 2, 1974

In one of the most famous comebacks in college basketball, the Tar Heels rallied from eight points down with 17 seconds remaining against Duke to force overtime. Trailing 86-78, Bobby Jones made both ends of a one-and-one with just 17 seconds left. John Kuester cut the deficit to four with 13 seconds to play with a lay-up after Duke threw away the inbounds pass. The Blue Devils again lost the inbounds pass and Jones cut the deficit to two on a put-back off an Ed Stahl miss. Six seconds remained. The Tar Heels fouled Pete Kramer with four seconds left, and he missed the front end of the one-and-one. Stahl grabbed the rebound and called a timeout with



The UNC bench, including assistant coach Bill Guthridge (center, dark suit), jumps for joy as Charles Scott hits the game-winner as time expires, giving the Tar Heels an 87-85 win over Davidson in the 1969 NCAA East Regional Final.


three ticks left. Mitch Kupchak in-bounded the ball to Walter Davis, who launched a 25-foot shot as time expired. The shot banked off the glass to tie the score at 86-86. Carmichael Auditorium erupted and Carolina went on to win 96-92 in overtime.

UNC 101, Wake Forest 100 (OT) March 6, 1975

Carolina trailed Wake Forest, 90-82, with 50 seconds remaining in the ACC quarterfinals. Phil Ford hit a 20-footer with 43 ticks left and Mitch Kupchak followed a Deacon turnover with a driving layup with 34 secnds to play. Wake Forest's inbounds pass grazed the scoreboard, turning the ball back to Carolina. Walter Davis scored to make it 90-88 with 29 seconds left. The Deacons failed to convert two one-and-one opportunities before Brad Hoffman drove the baseline and nailed a 12-footer to tie the game with two seconds left. The Tar Heels pulled out the 101-100 win in overtime and went on to capture the ACC title two days later.

UNC 70, NC State 69 January 17, 1979

Carolina charged out to a 40-19 halftime lead and led by 17 with 10:30 to play, but the Wolfpack got hot. Kenny Matthews hit a jumper with 32 seconds left that gave State a 69-68 lead. Dudley Bradley missed a jumper for the Tar Heels and State grabbed the rebound with 16 seconds left. Reynolds Coliseum celebrated. But Bradley stole the ball from Clyde Austin at midcourt and drove in for the game-winning dunk and a 70-69 triumph.



Dudley Bradley's steal and dunk in the final seconds gave the Tar Heels a 70-69 win at NC State on January 17, 1979.





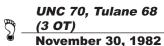







UNC 63, Georgetown 62 March 29, 1982

Michael Jordan hit a jumper from the left wing with 17 seconds to play to give Dean Smith his first national championship. Final Four MVP James Worthy had 28 points, but it was the freshman Jordan who took a pass from Jimmy Black and made the game-winning shot. Worthy stole an errant pass from Hoya forward Fred Brown in the final seconds to clinch the title.



John Williams made two free throws with eight seconds to play to give Tulane a 53-51 edge. Michael Jordan was whistled for an offensive foul with four seconds remaining, and it appeared the Tar Heels would start a season with three successive losses for the first time since 1928-29. However, Jordan stole the inbounds pass and hit a 24-foot prayer at the buzzer to tie the game. Carolina prevailed, 70-68, in triple overtime.



Walter Davis (No. 24) capped a furious, eight-point comeback in the final 17 seconds of regulation with this 25-foot shot at the buzzer on March 2, 1974. Carolina went on to defeat Duke, 96-92, in overtime.



UNC 64, Virginia 63 **February 10, 1983**

Carolina trailed second-ranked Virginia by 16 points in the second half and was down 63-53 with 4:12 remaining. Jimmy Braddock hit a three-pointer and Matt Doherty and Sam Perkins each converted one-and-ones to close the gap to 63-60 with 2:54 remaining. Virginia held the ball and Perkins was forced to foul Ralph Sampson with 1:20 left. The All-America center missed the front end of his one-and-one. Braddock missed a three-pointer, but Michael Jordan was there to put in the rebound. As Rick Carlisle dribbled up-court, Jordan stole the ball and slammed it home for a 64-63 Tar Heel lead. Carlisle missed a last-second shot and Jordan grabbed the rebound in front of a delirious Carmichael crowd.

UNC 75, Maryland 74 January 9, 1985

Lefty Driesell's Maryland Terrapins seemed poised to knock off Carolina at Carmichael Auditorium. The Terps led 72-69 with 23 seconds left and Keith Gatlin on the line for a one-andone. The 83 percent foul shooter missed the front end and UNC's Kenny Smith sank a jump shot with 16 seconds left. Adrian Branch, a 78 percent free-throw shooter, also missed. Dave Popson provided the winning points with a high-arcing jumper with nine seconds to play. Curtis Hunter's steal and free throws secured the

UNC 60, Notre Dame 58 March 16, 1985

In the second round of the NCAA Tournament, the higher-seeded Tar Heels had to play at Notre Dame. Tied at 58 with 1:38 left, the Irish held for the last shot. Irish point guard David Rivers lost control of the ball, enabling Curtis Hunter to scoop it up and make a lead pass to Kenny Smith. Smith slammed it home, then stole the inbounds pass to seal the win.

UNC 96, Syracuse 93 (OT) November 21, 1987

Undermanned Carolina faced top-ranked Syracuse in the Hall of Fame Tip-Off Classic and the Orange led by 14 with 15:39 to play. Carolina stormed back and sent the game into overtime when freshman Pete Chilcutt hit a turnaround jumper at the horn to tie the game at 85.

UNC 80, James Madison 79 November 24, 1989

The Tar Heels trailed Lefty Driesell's Dukes. 79-70, with less than a minute to play in the Maui Classic. An offensive rebound basket by Rick Fox and a steal and three-pointer by Hubert Davis cut the deficit to four with 48 seconds to play. Pete Chilcutt hit a three to pull within one with 10 ticks remaining. The Tar Heels had one

last chance after a JMU player stepped out of bounds and King Rice tossed an off-balance runner from the top of the key that banked in at the buzzer.



UNC 79, Oklahoma 77 March 17, 1990

The Tar Heels trailed No. 1 ranked Oklahoma, 74-73, with 55 seconds to play when Rick Fox nailed a three-pointer from 25 feet away. The Sooners answered with a conventional three-point play and led, 77-76, but King Rice was fouled with 10 seconds left. Rice hit the first shot, but missed the second. The rebound went out-of-bounds to Carolina with eight seconds to play. Fox hit a driving bank shot off the glass as time expired that gave the Tar Heels a 79-77 win and a 10th consecutive trip to the Sweet 16.



Wake Forest 78 **February 8, 1992**

Just three days after knocking off No. 1 Duke, Carolina rallied from 22 points behind to defeat Wake Forest, 80-78, on Brian

Reese's jumper at the buzzer. The comeback was the largest in Tar Heel history. UNC trailed by 20 with 14:49 to play and by 11 with 6:17 to go before a 10-0 run cut the Deacs lead to 75-74. Pat Sullivan tied the game at 78 with a pair of free throws with 38 seconds left. Reese set up the final possession with a steal with 16 seconds to go. He drove the lane and missed, but grabbed his own rebound and launched a 12-footer at the buzzer for the win.

UNC 82, Florida State 77 **January 27, 1993**

The Seminoles jumped out to a 45-28 advantage at the half and later extended the lead to as many as 21 points. Carolina trailed 73-54 with less than nine minutes to play. The Tar Heels, keyed by a pair of three-pointers by Henrik Rodl, then ran off 15 straight points and Eric Montross hit a jump hook with 1:59 left to cut the FSU lead to 77-76. George Lynch stole a crosscourt pass by Charlie Ward and slammed the ball home to give Carolina a 78-77 lead. Clutch foul shooting by Donald Williams sealed the 82-77 victory. The Tar Heels outscored the Seminoles 28-4 over the last nine minutes.









1993 NCAA Tournament

In the run to the national championship, the Tar Heels had to overcome double-digit deficits on three different occasions. Carolina trailed Arkansas, 25-14, more than 10 minutes into the first half of the East Regional semifinal. Sparked by George Lynch and Donald Williams, the Tar Heels went on a 14-3 run to tie the game at 28. Carolina fell behind 38-31 before knotting the score at 45 at halftime and eventually prevailing 80-74.

The Tar Heels trailed Cincinnati 29-14 in the regional final with less than seven minutes remaining in the first half. The Bearcats' Nick Van Exel hit his sixth three-pointer of the half with 4:50 remaining to chalk up his 21st point and a 33-20 lead. Led by Derrick Phelps' defense, Carolina cut the deficit to one by halftime, held Van Exel to only two points in the final 20 minutes and pulled out a 75-68 overtime win.

The Tar Heels fell behind Michigan, 23-13, in the national championship game. Carolina went on a 12-2 run to tie the game, capped off by a three-pointer by Donald Williams. Carolina took a 42-36 halftime lead and went on to win the title, 77-71. Williams finished with 25 points and hit four free throws in the final minutes to secure the win.

UNC 86, Wake Forest 84 (OT) March 12, 1994

The Tar Heels erased a five-point deficit in the final 1:15 of regulation to down the Demon Deacons, 86-84, in overtime in the ACC semifinals. Leading 81-78, Wake Forest chose to foul Derrick Phelps with 11.8 seconds left. Phelps made the first free throw and missed the second, but grabbed the rebound. He found Dante Calabria, whose baseline drive and basket with 3.8 ticks left tied the score at 81. Freshman Jerry Stackhouse took a pass from Phelps and hit a driving shot to win the game, 86-84. Carolina went on to win its 13th ACC title the next day with a 73-66 victory over Virginia.

UNC 62, Wake Forest 61 **January 28, 1995**

Winston-Salem was the stage for a battle between sophomore centers Rasheed Wallace and Tim Duncan. Duncan had 18 points, 17 rebounds and seven blocks, and Wallace countered with 17 points, 10 rebounds and three blocks. Carolina trailed Wake Forest 53-43 with 6:39 left. Strong inside play from Wallace and the three-point shooting of Jeff McInnis and Donald Williams brought UNC to within one at 61-60. Williams then hit a running one-hander from the right side of the lane with 5.5 seconds remaining for a 62-61 win.



Dante Calabria's tip-in gave the Tar Heels a 73-72 win over Duke on Jan. 31, 1996. Carolina trailed by 17 points in the first half.

UNC 102, Duke 100 (2 OT) **February 2, 1995**

The Tar Heels jumped out to a 26-9 lead on a spectacular reverse dunk by Jerry Stackhouse over two Blue Devils. Duke pulled within five at halftime and led by as many as 12 in the second half. UNC battled back from a nine-point deficit with 6:18 remaining to force overtime. The Tar Heels led by nine, but Duke made three threepointers, including a 30-footer from Jeff Capel at the buzzer, to knot the score at 95 and force a second overtime. Donald Williams hit a pair of 12-footers in the second OT and Jeff McInnis had a steal and lay-up with under a minute to play to give Carolina a 102-100 win. Stackhouse and Rasheed Wallace each had 25 points and Williams added 24 in one of the greatest college basketball games ever played.

UNC 73, Duke 72 January 31, 1996

The Blue Devils' lead was three when Ademola Okulaja grabbed an offensive rebound and scored to make it 69-68 with 1:55 to go. Steve Wojciechowski hit a three-pointer for a 72-68 Duke lead with 1:13 to play, but Shammond Williams countered with a three of his own 15 seconds later. Duke turned the ball over and the Tar Heels nearly returned the favor, but Williams forced a jump ball after a scramble. Possession favored UNC and Jeff McInnis drove into the lane and fed Serge Zwikker, whose shot was blocked by Greg Newton. Dante Calabria tipped the loose ball in for a 73-72 lead. Duke had one final chance to win, but Ricky Price's baseline jumper at the buzzer hit the front of the rim.

UNC 59, NC State 56 January 15, 1997

The Tar Heels began ACC play with three straight losses for the first time in history. Carolina led 36-28 at halftime, but did not score a field goal in the second half until the 8:09 mark and had just two baskets in the first 18 minutes of the second stanza. The Wolfpack led 56-47 with 2:00 to play, but the Tar Heels went on a 12-0 run to finish the game. Antawn Jamison began the rally by forcing a steal and Shammond Williams hit a lay-up to pull within seven. Williams hit a three-pointer and Jamison added a lay-up to pull within two points with 50 seconds to play. Trailing by one with 28 seconds left, Carolina fouled and State missed the front end of a one-and-one. The Tar Heels went ahead for good with 12 seconds to play as Ademola Okulaja fed Jamison on the low block for a layup. Vince Carter stole the inbounds pass after the go-ahead score to secure the win.

UNC 45, NC State 44 **February 12, 1997**

This was the lowest scoring output in a win during Dean Smith's 36 years as head coach. The Tar Heels trailed 28-19 at the half, but pulled within 42-41 with 7:25 to play. Neither team scored until a Damon Thornton basket with 2:03 left gave State a 44-41 advantage. Serge Zwikker scored for UNC to make it 44-43. With 12.3 seconds to play, Antawn Jamison forced a turnover and freshman point guard Ed Cota drove to the left baseline and lofted a floater which found the

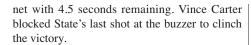


Freshman Ed Cota's running jumper with 4.5 seconds left to play lifted Carolina to a 45-44 win at NC State on Feb. 12, 1997.











UNC 107, Ga. Tech 100 (2 OT) **February 8. 1998**

The Tar Heels let a seven-point lead slip away in the final minute of regulation, but Shammond Williams put on an awesome three-point shooting display as Carolina prevailed, 107-100, in double-overtime in Atlanta. Williams forced a second overtime with a pair of free throws with six seconds left in the first extra period. In the second OT, Williams scored 12 of his careerhigh 42 points, including two three-pointers.



UNC 74, Tennessee 69 March 24, 2000

Carolina was unranked for the first time in 10 years and entered the NCAA Tournament as the No. 8 seed. The Tar Heels trailed 10th-ranked Tennessee, 39-36, at halftime of the regional semifinal. The Vols led by two when UNC center Brendan Haywood fouled out with 8:03 left and led, 64-57, with 4:48 to play. But freshman Joseph Forte hit a three-pointer and Jason Capel had a steal and lay-up to make it 64-62 with 3:41 left. Ed Cota tied the game on a driving lay-up and followed with a jumper to give UNC the lead with 1:59 left. Forte, Julius Peppers and Cota each hit two free throws in the final 0:34 to cap a 15-3 Tar Heel run and a 74-69 win.



UNC 70, Wake Forest 69 **January 6, 2001**

Brendan Haywood grabbed a loose ball in the lane and scored with 3.3 seconds to play to give the Tar Heels the win over No. 4-ranked and previously undefeated Wake Forest. Haywood finished with 24 points and 10 rebounds. His basket marked the fourth lead change in the final 1:22.



UNC 85, Duke 83 February 1, 2001

Joseph Forte had 24 points, 16 rebounds (a UNC record for guards), six assists and three steals. The Tar Heels blistered the Cameron Indoor Stadium nets by shooting 51.5 percent from the floor. Carolina led by as many as 13 in the first half, but Duke took the lead midway through the second half. Ronald Curry scored six straight points in 48 seconds to give the Tar Heels a 63-59 lead. UNC later built a seven-point lead, but the Blue Devils tied the score with three seconds left. On the ensuing inbounds play, Shane Battier fouled Brendan Haywood and the UNC seven-footer hit both free throws with one second left for the win.



UNC 86, Connecticut 83 January 17, 2004

Rashad McCants scored 27 points against the Huskies for the second straight year and for the second year in a row the Tar Heels upset Connecticut in the Smith Center. McCants scored the last 10 points of the game for Carolina, including a three-pointer with just over six seconds to play. The Huskies would go on to win the national championship. It was Roy Williams' first win as UNC's head coach over a No. 1 ranked team.



UNC 75, Duke 73 March 6, 2005

Carolina trailed, 73-64, after Blue Devil forward Lee Melchionni hit a three with 3:03 to play. But the Tar Heels outscored Duke, 11-0, the rest of the way to clinch the regular-season ACC title. Trailing by two with less than 30 seconds to play, David Noel stripped Daniel Ewing of the ball and Raymond Felton grabbed the loose ball and called timeout. On the ensuing possession, Felton hit the first of two free throws, Marvin Williams rebounded his missed second free throw and scored the go-ahead basket with 17 seconds to play. Sean May led UNC with 26 points and 24 rebounds.



UNC 75, Illinois 70 April 4, 2005

Final Four MVP Sean May led UNC with 26 points and 10 rebounds, while Raymond Felton's and Marvin Williams' late heroics gave Roy Williams his first NCAA title. Marvin Williams broke a 70-all tie with a tip-in basket with 1:27 to play. Leading 72-70, Felton, who earlier hit a three-pointer to break a 65-65 tie, stole an Illini pass with 31 seconds to play and hit three of four free throws to cap the win.



Rashad McCants hit a three-pointer with six seconds to play as UNC beat No. 1-ranked Connecticut on Jan. 17, 2004, in Chapel Hill.



Marvin Williams scored the game-winning three-point play in Carolina's 75-73 win over Duke on March 6, 2005.










Criteria

- ✓ **Retired:** National Player of the Year
- ✓ Honored: Olympic gold medalist, MVP of NCAA Tournament winning team, first- or second-team All-America on a generally recognized team



#35 Pete Brennan (1955-58)


Brooklyn, N.Y. **Honored:** First-team All-Americ

Scored 1,332 points (32nd in UNC history) and had 854 rebounds (11th) • Averaged 16.4 points, 10.5 rebounds and is one of seven Tar Heels to average a career double-double • Extended the 1957 national semifinal against Michigan State with a game-tying shot with four seconds left in the first overtime • First-team All-America and ACC Player of the Year in 1957-58 after leading UNC in scoring at 21.3 a game.

#11 Larry Brown (1960-63)

Long Beach, N.Y. **Honored:** Olympic gold medalist


First Tar Heel basketball player to play in the Olympics (1964 gold medalist in Tokyo) • Was leading scorer (16.5 ppg) in Dean Smith's first season as head coach • Earned All-ACC honors in 1962-63 as top setup man for Billy Cunningham • Assistant coach under Smith at Carolina from 1965-67 • Won an NCAA title as head coach at Kansas in 1988 and an NBA title with the Detroit Pistons in 2004 • Enshrined in the Naismith Basketball Hall of Fame in 2003.



Cartwright Carmichael (1921-24)

Durham, N.C. **Honored:** First-team All-America

The first Tar Heel to earn first-team All-America honors in any sport • Three-time All-Southern Conference selection and All-America in 1923 and 1924 • Led Carolina to a 56-7 record, two league titles and two league postseason championships • The 1924 team went 26-0 and was named national champions by the Helms Foundation.




#15 Vince Carter (1995-98)

Daytona Beach, Fla. **Honored:** First-team All-America,

Olympic Gold Medalist

First-team All-America selection in 1997-98 • Helped lead Carolina to ACC championships

and Final Four appearances in 1997 and 1998 • One of the most spectacular dunkers in Tar Heel history • First-team All-ACC as a junior after averaging 15.6 points and 5.1 rebounds per game and shooting an ACC-leading 59.1 percent from the field • Entered the NBA Draft after his junior season and was the fifth pick in the first round by the Toronto Raptors • Won NBA Rookie of the Year honors in 1999 and a gold medal with the U.S. Olympic Team in Australia in 2000.



#31 Bill Chamberlain (1969-72)

New York, N.Y.

Honored: Second-team All-America

Earned MVP honors in the 1971 NIT after scoring a career-high 34 points in the title game against Georgia Tech • Hit 13 of 18 shots from the field in the championship game and had 10 rebounds • Scored 24 points and held Massachusetts star Julius Erving to 13 in the NIT first round • Earned second-team All-America honors in 1972.

Jack Cobb (1923-26)

Durham, N.C.

Retired: National Player of the Year

UNC's first three-time All-America • Teamed with Cartwright Carmichael in 1924 to lead the


Smith Center Jersevs 200







Tar Heels to their first national championship • Named National Player of the Year in 1926 • Averaged 15 points per game in an era when the team averaged only 35 points per contest • Three-time all-conference selection • Led Carolina to three straight Southern Conference tournament and regular-season championships • Member of the Helms Hall of Fame and North Carolina Sports Hall of Fame.



#32 Billy Cunningham (1962-65)

Brooklyn, N.Y. Honored: First-team All-America

Kangaroo Kid led the ACC in rebounding three times • ACC Player of the Year in 1965 and a three-time All-ACC selection • USBWA All-America in 1964 and 1965 • Led the ACC in scoring in 1964 (26.0) and 1965 (25.4) • Averaged 24.8 points and 15.4 rebounds per game in his career • Holds UNC records with 60 career double-doubles, including 40 in a row • Academic All-America • NBA Rookie of the Year with Philadelphia • Played on a world championship team with the 76ers in 1967 and then coached Philadelphia to the NBA title in 1983 • Inducted into the Naismith Basketball Hall of Fame in 1985 and later was named one of the NBA's 50 greatest players of all time.

#42 Brad Daugherty (1982-86)

Black Mountain, N.C. Honored: First-team All-America

Set record (since broken) as Carolina's alltime leader in career field goal percentage at .620 • Consensus second-team All-America in 1986 • Was a USBWA first-team All-America in '86 •




Scored 1,912 points and had 1,003 rebounds • Is third at UNC in career field goal shooting, sixth in rebounding and eighth in points and blocks • UNC went 111-26 overall during his career • Led the ACC in scoring and rebounding in 1986 • Two-time All-ACC selection and finalist for the Wooden Award in 1986 • Was the first pick overall in the 1986 NBA Draft • Averaged 19.0 points in eight NBA seasons, was a five-time all-star and had his number retired by the Cleveland Cavaliers.

#24 Walter Davis (1973-77)

Pineville, N.C. Honored: Olympic gold medalist

Olympic gold medalist in 1976 • Scored 1,863 points, grabbed 670 rebounds and had 409 as-



sists as a Tar Heel • Still ninth in scoring and 12th in assists at UNC • Hit 35-footer at buzzer to cap famous comeback against Duke in 1974 • Scored 31 points in 1975 ACC quarterfinal against Wake Forest, then held NC State star David Thompson to 7 of 21 shooting in championship game • NBA Rookie of the Year with Phoenix in 1978 • Five-time NBA All-Star • Had his jersey retired by the Suns.

#13 John "Hook" Dillon (1945-48)

Savannah, Ga.

Honored: First-team All-America

Earned All-America honors in 1946 and 1947 and was the leading scorer on the 1946 squad, Carolina's first Final Four team • Had great performances in the 1946 NCAA Tournament in Madison Square Garden, scoring 16 points against NYU, 15 versus Ohio State and 16 in the finals against Oklahoma A&M • Played for the Tar Heels from 1945 through 1948 after playing three years in the Savannah (Ga.) Ice Delivery city league and Benedictine Military Academy.



#2 Raymond Felton (2002-05)

Latta, S.C.

Honored: MVP of NCAA champions

Won the 2005 Bob Cousy Award as the nation's top point guard • Voted by his teammates as co-MVP of 2005 Tar Heels • First-team All-ACC and All-Final Four in 2005 in leading the Tar Heels to an NCAA title • Scored 1,260 points and had 698 assists • Led the ACC in assists in 2004 and 2005 and led the league in three-point










accuracy (44.0 percent) as a junior • Tied NIT record with 17 assists against Wyoming in 2003 • Last-minute steal and free throws helped beat No. 1 ranked Illinois in 2005 NCAA final • Was MVP of the 2004 Maui Invitational • Started a UNC record 92 consecutive games • First Tar Heel to have 1,000 points, 600 assists, 300 rebounds, 100 steals and 100 three-pointers.




#12 Phil Ford (1974-78)

Rocky Mount, N.C.

Retired: National Player of the Year


Named one of the ACC's Top 10 Male Athletes in history • Carolina's all-time leading scorer with 2,290 points and third in assists with 753 • Ran the famed Four Corners • Averaged 18.6 points and 6.1 assists • First-team All-America in 1976, 1977 and 1978, ACC Male Athlete of the Year in 1977 and 1978 • ACC Player of the Year in 1978 • Directed Carolina to three straight first-place ACC regular-season finishes, ACC Tournament titles in 1975 and 1977 and NCAA championship game in 1977 • National Player of the Year in 1978 by the Wooden Award, USBWA, NABC and Sporting News • Olympic gold medalist in 1976 • ACC Tournament Most Valuable Player in 1975 when he led UNC to the title as a freshman • Scored careerhigh 34 points against Duke in his last game at Carmichael Auditorium • Led UNC to a 99-24 record • NBA Rookie of the Year in 1979 with the Kansas City Kings • Spent 12 years (1988-2000) as a Tar Heel assistant coach, leading UNC to six Final Fours • Now an assistant coach with Charlotte Bobcats.



#40 Joseph Forte (1999-2001)

Greenbelt, Md. **Honored:** First-team All-America

Co-ACC Player of the Year and consensus first-team All-America in 2001 • MVP of the NCAA South Regional as a freshman • ACC Rookie of the Year in 2000 after setting UNC freshman scoring record (16.7 ppg) • Averaged 20.9 points as a sophomore as he led UNC to a share of the ACC regular-season title • Set Tar Heel rebounding record for guards with 16 at Duke in 2001 • Scored 28 points against Tulsa in 2000 regional final and a career-high 38 against Tulsa a year later in Chapel Hill.



#20 George Glamack (1938-41)

Johnston, Pa.

Retired: National Player of the Year

Because of poor eyesight, he shot the ball according to the lines painted on the court and was nicknamed "The Blind Bomber" • In 1940 and 1941, he was named All-Southern Conference, All-America and National Player of the Year • Accurate hook shot with either hand • Led Carolina to 1940 Southern Conference championship • Averaged 20.6 points and led the 1941 team to the SoCon regular-season title and first appearance in the NCAA Tournament • Played five professional seasons.



#00 Brendan Haywood (1997-2001)


Greensboro, N.C.

Honored: Second-team All-America

ACC's career field goal percentage leader at 63.7 percent • Is eighth in ACC history with 304 blocked shots, a UNC record • Second-team All-America by The Sporting News in 2001 • Set single-season UNC blocked shot record with 120 as a senior • Registered triple-double against Miami with 18 points, 14 rebounds and 10 blocks • Led the nation in field goal percentage (.697) in 2000 • Scored 28 points and had 15 rebounds in win over Missouri in 2000 NCAA first round • Had 20 points and 12 rebounds vs. Florida in 2000 Final Four • Currently in his sixth year in the NBA≈.








#33 Antawn Jamison (1995-98) Charlotte, N.C. Retired: National Player of the Year

Unanimous National Player of the Year in 1998 • Second Tar Heel and third player in ACC history to be named ACC Player of the Year, ACC Tournament MVP, NCAA Regional MVP and National Player of the Year in the same season • Scored 822 points, the second-highest figure in UNC history, and grabbed a single-season UNC-record 389 rebounds that year • Averaged 22.2 points and 10.5 rebounds, the first doubledouble by a Tar Heel since Mitch Kupchak in 1976 • ACC Male Athlete of the Year • Only player in ACC history to earn first-team All-ACC honors as a freshman, sophomore and junior • Led UNC to ACC Tournament titles and Final Fours in 1997 and 1998 • First freshman to ever lead the ACC in field goal percentage • Had 20 rebounds at Virginia as a freshman • Averaged 30.3 points and 12.0 rebounds in three home wins over Duke • Overcame a leg injury to tally 22 points and 18 rebounds in 1998 ACC final versus Duke • Fourth in career rebounding at UNC with 1,027 and seventh in scoring with 1,974 points • Became an NBA All-Star for first time in 2005 with Washington • Played for Team USA in the FIBA World Championship in the summer of 2006.



#34 Bobby Jones (1971-74) Charlotte, N.C. Honored: First-team All-America


Shot 66.8 percent from the floor in 1972, still the ACC single-season record, and one of three seasons in which he led the ACC • Averaged 15.0 points, 10.5 rebounds and 4.0 assists as a junior • In 1974 game at Duke, he stole an inbounds pass and dribbled the length of the floor for a layup at the buzzer to give Carolina a 73-71 victory • In the rematch, Jones scored four points in Tar Heel rally from eight points down with 17 seconds left in regulation • Scored 24 points as UNC won in overtime, 96-92 • Played in the controversial 1972 Olympics after his sophomore year • Earned first-team All-America honors from USBWA as a senior • One of best defensive players in NBA history • Earned All-Defensive First Team honors eight consecutive years • Won the NBA Sixth Man Award in 1983 and was a member of the world champion Philadelphia 76ers in 1983 • Past finalist for the Basketball Hall of Fame.

#8 Jim Jordan (1944-46)

Chester, W. Va.

Honored: Second-team All-America

The U.S. Navy transferred him from Mt. St. Mary's College to the ROTC unit at UNC • Helped UNC post a 22-6 record and was the only unanimous selection to the All-Southern Conference team in 1945 • Was standout for 1946 team that posted a 30-5 record and reached the NCAA finals before losing to Oklahoma A&M • Was a second-team All-America in 1945 and a first-team selection in 1946.



#23 Michael Jordan (1981-84) Wilmington, N.C. Retired: National Player of the Year

Arguably the finest player to ever play basketball • ESPN's Greatest Athlete of the 20th Century • ACC's No. 1 Male Athlete in the league's first 50 years • Consensus All-America in 1983 and 1984 • Sporting News National Player of the Year as a sophomore and unanimous selection in 1984 • Hit game-winning jump shot to beat Georgetown for 1982 NCAA title • Averaged 17.7 points and 5.0 rebounds as a Tar Heel • Led the ACC in scoring in 1984 with 19.4 points per game • Won gold medals in the 1984 and 1992 Olympics • Leading U.S. scorer in 1983 Pan American Games and 1984 Olympics · ACC Rookie of the Year in 1982, Player and Male Athlete of the Year in 1984 • Steal and dunk against Virginia in 1983 is one of the most memorable plays in Carolina history • Capped a 16-point second-half comeback with the slam

Third overall selection by the Chicago Bulls in 1984 Draft • Led Bulls to six NBA championships • Five-time MVP (1988, 1991, 1992,










1996, 1998) • Ten-time All-NBA selection, nineyear all-defensive team, six-time NBA Finals MVP, three-time All-Star game MVP, led NBA in scoring a record 10 times.



#40 Tommy Kearns (1955-58)

Bergenfield, N.J. **Honored:** Second-team All-America

Carolina's third-leading scorer (12.8 ppg) on undefeated 1957 NCAA champions • Scored 29 points in double overtime win at Maryland and hit winning free throws with 11 seconds to play in 75-73 win over Duke to preserve the perfect record • Jumped center (despite being 5-11) against 7-footer Wilt Chamberlain in 1957 NCAA final vs. Kansas • First-team All-ACC guard in 1957 and 1958 and a second-team Converse All-America in 1957.

#21 Mitch Kupchak (1972-76)

Brentwood, N.Y. **Honored:** First-team All-America

First to play at Carolina after freshman eligibility rule went into effect • Averaged double-double in points and rebounds in 1975 and 1976 • Fifth in UNC history in rebounds with 1,006 • Two-time All-ACC selection as a junior and senior • ACC Player of the Year and All-America in 1976 • Starting center on the gold medal winning 1976 U.S. Olympic Team • Played on three NBA championship teams with the Washington Bullets and Los Angeles Lakers • Currently general manager of the Lakers, who he has worked for since 1986-87 season and won five NBA titles as an executive.



#45 Tommy LaGarde (1973-77)

Detroit, Mich. **Honored:** Olympic Gold Medalist,
Second-team All-America


Member of 1976 Olympic gold medalists • Named second-team All-America in 1977, despite missing final third of season after injuring his knee at Maryland • Averaged 15.1 points and 7.4 rebounds that year • Led the ACC in 1976 in field goal percentage at 61.2 percent and was second in free throw percentage at 80.9 • Is 10th at UNC in field goal percentage at 58.3 percent • Two-time Academic All-America • Played six seasons in the NBA and was a member of the 1978-79 NBA champion Seattle SuperSonics.

#22 York Larese (1958-61)

New York, N.Y.

Honored: Second-team All-America


Three-time All-ACC selection from 1959-61 and a second-team All-America as a senior • Led the ACC in foul shooting in 1960 at 86.8 percent, including a 21 for 21 effort against Duke, which stands today as the ACC record • Held the single-season UNC free throw record for 25 years and is still fifth-best • Scored 1,287 points as a Tar Heel.



#22 Bob Lewis (1964-67)

Washington, D.C. **Honored:** First-team All-America

Averaged 27.4 points as a junior in 1966, the second-highest single-season figure in UNC history • Is 10th at UNC with 1,836 points • Scored 49 points against Florida State on Dec. 16, 1965, most ever by a Tar Heel • MVP of the 1967 NCAA East Regional after scoring 31 points against Boston College in the championship game • An All-America and All-ACC selection in 1966 and 1967 • Senior co-captain of Dean Smith's first ACC champion and Final Four team in 1967.














#34 George Lynch (1989-93)


Roanoke, Va. Honored: MVP of NCAA champions

Voted by his teammates as the MVP of the 1993 NCAA champions • Was one of only two players in ACC history to compile 1,500 points, 1.000 rebounds, 200 steals and 200 assists • Still is second at Carolina in rebounds (1,097) and steals (241) • His dunk gave Carolina the lead for good after stealing a cross-court pass in a memorable comeback win over Florida State in 1993 home win • Had double-doubles in points and rebounds in each of Carolina's last four games during the 1993 title run, averaging 17.5 points and 11.0 rebounds in wins over Arkansas, Cincinnati, Kansas and Michigan • Most Outstanding Player of the 1993 NCAA East Regional and a member of the Final Four All-Tournament team • First-team All-ACC in 1993 • Played 12 seasons in the NBA.

#42 Sean May (2002-05)

Bloomington, Ind. Honored: MVP of NCAA champions, First-team All-America

Averaged 22.3 points and 17.3 rebounds in 2005 NCAA Tournament and was named MVP of the Final Four • Had 26 points and 10 rebounds in NCAA final vs. No. 1 Illinois • Had 29 points and 12 rebounds in regional final vs. Wisconsin and was MVP of the Syracuse Regional • First-team All-ACC and All-America (ESPN) and consensus second-team All-America • Averaged 17.5 points and 10.7 rebounds as a junior and 15.8 points and 10.0 rebounds in his career • One of seven Tar Heels to average a career double-double • Posted eight consecutive double-doubles as a junior • Had 26 points and




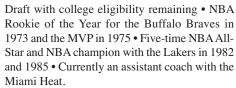
24 rebounds against Duke in last home game, a 75-73 win that clinched ACC title • Set a UNC single-season record in 2005 with 397 boards • Plays with the Charlotte Bobcats.

#35 Robert McAdoo (1971-72)

Greensboro, N.C. Honored: First-team All-America

Naismith Hall of Fame inductee • Transfer from Vincennes Junior College who helped Carolina to a 26-5 record in 1971-72 • The Tar Heels won the ACC regular-season and tournament titles and advanced to the Final Four • Led UNC in scoring (19.5) and rebounding (10.1) • All-ACC, ACC Tournament MVP and all-tournament selection in the NCAA East Regional and Final Four • First UNC player to enter the NBA






#32 Rashad McCants (2002-05)

Asheville, N.C.

Honored: Second-team All-America

Second-team All-America by Sports Illustrated and Basketball Times as a sophomore in 2004 when he led the ACC in scoring (20.0) • Earned first-team All-ACC honors in 2004 and third-team honors in 2005 • Averaged 16.0 points and led UNC with 71 three-pointers on the 2005 NCAA title team • Scored 14 first-half points in NCAA final vs. Illinois • Earned NCAA All-Syracuse Regional and Final Four honors • Scored 28 points in his freshman debut and broke UNC freshman scoring record with 17.0 points per game • MVP of 2002 Preseason NIT • Is second at UNC with 221 three-pointers and 14th in scoring with 1,721 points.



#44 Larry Miller (1965-68)

Catasaugua, Pa. Honored: First-team All-America

First-team All-America, ACC Player of the Year and ACC Tournament MVP in 1967 and 1968 • Led Dean Smith to first two ACC titles and Final Four appearances • ACC Male Athlete of the Year in 1968 • Scored in double figures a school-record 64 consecutive games • Still sixth at UNC in scoring with 1,982 points and is fifth in scoring average at 21.8 per game • Averaged a double-double as a sophomore • Scored 30 or












more points 11 times with a high of 38 at Virginia in 1967 • Is 13th at UNC in rebounding with 834 • Played one of the finest games in ACC Tournament history in the 1967 finals, hitting 13 of 14 field goals and scoring 32 points in an 82-73 victory over Duke • Played seven seasons in the ABA and set the ABA single-game scoring record with 67 points.



#35 Doug Moe (1958-61)

Brooklyn, N.Y. Honored: First-team All-America


Two-time All-ACC selection and a first-team USBWA All-America as a senior in 1961 • Averaged 20.4 points and 14.0 rebounds as a senior and 10.6 rebounds in his career • Billy Cunningham is the only Tar Heel to average more rebounds in a season or career • MVP of the 1960 Dixie Classic, with 22 points and 18 rebounds in the semifinal versus Villanova and a stifling defensive effort against Duke's Art Heyman in the final • Played professionally in Italy and twice was European Player of the Year • Three-time all-star in the ABA • Head coach for 15 seasons with the San Antonio Spurs, Denver Nuggets and Philadelphia 76ers • NBA Coach of the Year (Denver) in 1988.

#00 Eric Montross (1990-94)

Indianapolis, Ind. Honored: First-team All-America

Two-time second-team All-America selection and member of the 1994 John Wooden All-America team • Averaged 15.8 points and 7.6 rebounds as starting center for the 1993 NCAA champions • First-team All-ACC selection that





year • Named to all-tournament teams at the ACC Tournament, NCAA East Regional and Final Four in 1993 • Scored 1,627 points, is seventh at UNC in rebounds with 941 and fifth in blocked shots with 169 • Played nine seasons in the NBA after being selected in the first round by the Boston Celtics.


#31 Mike O'Koren (1976-80)

Jersey City, N.J. Honored: First-team All-America

First-team All-America in 1978, 1979 and 1980 • Led the ACC and was second nationally in field goal shooting as a sophomore • Earned first-team All-ACC honors in 1978 and 1980 • Scored 21 points in the 1977 ACC Tournament



final against Virginia to lead the Tar Heels to a 75-69 victory • Scored a career-high 31 against UNLV in the 1977 Final Four • Had 17 points, 20 rebounds, seven assists and four steals while holding Gene Banks scoreless in the second half of 74-68 victory over Duke on Jan. 13, 1979 • Co-captain of 1979 U.S. Pan American Games team which captured the gold medal • Averaged 15.1 points and 7.0 rebounds as a Tar Heel • Played eight seasons in the NBA with the New Jersey Nets and Washington Bullets and now is an assistant coach with the Washington Wizards.



#41 Sam Perkins (1980-84)


Latham, N.Y. Honored: Olympic gold medalist, First-team All-America


Carolina's all-time leading rebounder (1,167) and second-leading scorer (2.145) • Three-time first-team All-America and All-ACC selection from 1982-84 • ACC Rookie of the Year and ACC Tournament MVP in 1981 • Won three ACC regular-season championships, two ACC Tournament crowns and played in the Final Four in 1981 and 1982 • 1982 NCAA champions • All-Tournament at 1981 NCAA West Regional, 1982 NCAA East Regional and the 1982 Final Four • Averaged 15.9 points and 8.6 rebounds • Won gold medals at 1983 Pan American Games and 1984 Olympics • Outstanding 17-year NBA career.











#34 J.R. Reid (1986-89)

Virginia Beach, Va. Honored: First-team All-America

Consensus All-America in 1988 after averaging 18.0 points, 8.9 rebounds and shooting 60.7 percent from the floor • ACC Rookie of the Year in 1987 with 528 points and 268 rebounds • Scored 31 points twice as a freshman, including an NCAA Tournament game versus Notre Dame in which he went 15 for 18 from the floor • MVP of the 1989 ACC Tournament • Earned All-



NCAA Tournament honors three times • Is fifth in career field goal percentage (.601) and 23rd in scoring (1,552) at Carolina.

#10 Lennie Rosenbluth (1954-57)


Bronx, N.Y. Retired: National Player of the Year

Carolina's single-season (28.0 ppg in 1956-57) and career (26.9) scoring average leader • National Player of the Year on undefeated 1957 squad, leading UNC to the national championship in a triple-overtime victory over Kansas and Wilt Chamberlain • Held UNC career points mark (2,045) for 21 years and is third today • Still holds UNC records for points in a season, field goals attempted in a season and free throws made and attempted in both a season and a career • Three-time All-ACC selection and ACC Player and Athlete of the Year in 1957 • Second-team All-America as a junior • Antawn Jamison, Duke's Christian Laettner and he are the only players to be named ACC Player of the Year, ACC Tournament MVP, NCAA Regional MVP and National Player of the Year in the same season.

#33 Charles Scott (1967-70)

New York, N.Y. Honored: Olympic gold medalist, First-team All-America

Key player on 1968 and 1969 ACC champions and Final Four teams • First-team All-America in 1969 and 1970 and a three-time All-ACC selection • First black scholarship athlete at Carolina • MVP of the NCAA East Regional in 1969



and co-ACC Athlete of the Year in 1970 • Fifth in scoring at Carolina with 2,007 points and fourth in scoring average at 22.1 ppg • Great rebounding guard, averaging 7.1 per game • Led ACC with 27.1 ppg as a senior, third-best ever at UNC • Scored in double figures in 52 straight games • Scored 40 points in 1969 ACC Tournament final against Duke, rallying Carolina from a nine-point halftime deficit to an 11-point victory, and was named MVP • Jump shot at the buzzer gave Carolina an 87-85 win over Davidson in NCAA East Regional final • Academic All-America • Won gold medal at 1968 Olympics in Mexico City • Played 10 seasons in ABA and NBA, winning NBA title with Boston in 1976.

#12 Lee Shaffer (1957-60)

Pittsburgh, Pa. Honored: First-team All-America

First-team All-America and ACC Player of the Year in 1960 after leading the league in scoring at 18.2 points and grabbing 11.2 rebounds per game • Had 20 rebounds versus Notre Dame • All-ACC Tournament as junior and senior, scoring 21, 23, 11, 29 and 21 points in five tournament games over two seasons • Two-time All-Dixie Classic selection.




















#30 Kenny Smith (1983-87)
Queens, N.Y.

Honored: First-team All-America

Consensus first-team All-America and All-ACC choice in 1987 after leading UNC with 16.9 points and 209 assists • 1987 National Player of the Year by Basketball Times • Set record (since broken) with 86 assists in NCAA Tournament play • Averaged 12.9 points and 6.0 assists as a Tar Heel • Led UNC to 14-0 ACC records and No. 1 rankings in 1984 and 1987 • Scored career-high 41 points in 1987 season at Clemson • Broke Phil Ford's UNC assist record • Smith finished his career as Carolina's all-time assists (768) and steals leader (195) • Played 11 years in the NBA and won titles with Houston in 1994 and 1995 • Currently a popular NBA analyst for TNT.

#42 Jerry Stackhouse (1993-95)

Kinston, N.C.

Honored: First-team All-America

Consensus first-team All-America in 1995 and All-ACC selection that year • Sports Illustrated's National Player of the Year in 1995 • ACC Tournament MVP as a freshman in 1994 • Averaged 19.2 points and shot 41 percent from three-point range in 1995 • Scored 25 points, 11 rebounds and four assists in UNC's 102-100 win at Duke in 1995 • Had 18 points and 12 rebounds and led

No. 2 seed Carolina past No. 1 Kentucky in the 1995 Southeast Regional final • Third player selected in the 1995 Draft • Currently in his 13th year in the NBA • Played in 2000 NBA All-Star Game.

#30 Rasheed Wallace (1993-95)

Philadelphia, Pa.

Honored: First-team All-America


First-team All-America and first-team All-ACC as a sophomore in 1995 • Helped Carolina beat top-seeded Kentucky in Birmingham, Ala., to advance to the 1995 Final Four • Led the ACC in field goal percentage at 65.4 percent, the third-best mark in ACC history • Is second at Carolina and in the ACC in career field goal accuracy at 63.5 percent • Scored 25 points in UNC's 102-100 win at Duke in 1995 • Fourth player selected in the 1995 NBA Draft • Currently in his 13th year in the NBA • Played in the 2000 and 2001 NBA All-Star Games.

#30 Al Wood (1977-81)

Gray, Ga.

Honored: First-team All-America

Led Carolina in scoring three times with averages of 17.8, 19.0 and 18.1 from 1979-81 • First-team All-America in 1981 after he led UNC to the NCAA final • Was MVP at the 1981 West Regional, then scored 39 points, an NCAA semifinal record, and had 10 rebounds in beating Vir-














ginia • Fourth in scoring at UNC with 2,015 points • First-team All-ACC in 1979 and 1981 • Member of the 1980 U.S. Olympic Team • Played six years in the NBA.

#52 James Worthy (1979-82)

Gastonia, N.C.

Retired: National Player of the Year


Naismith Hall of Fame inductee in 2003 • Named one of the 50 greatest NBA players and 50 greatest ACC players • Scored 28 points to earn MVP honors at 1982 Final Four • Also MVP of the 1982 ACC Tournament and East Regional • First-team All-America in 1981 and 1982 • Helms Foundation's 1982 National Player of the Year • Averaged 14.5 points and 7.4 rebounds • ACC Athlete of the Year and first-team All-ACC as a junior • First player selected in 1982 NBA Draft • Seven-time NBA All-Star, won championships with the Lakers in 1985, 1987 and 1988 • MVP of the 1988 NBA Finals.

#44 Dennis Wuycik (1969-72)

Ambridge, Pa. Honored: First-team All-America

Led the ACC in field goal percentage in 1971 at 60.7 percent • Led the ACC in free throw percentage in 1972 at .854 • Two-time All-ACC selection after scoring 18.4 and 18.0 points his last two years • Earned All-America honors in 1972 from the Helms Foundation and Basketball

Weekly and was an Academic All-America • Scored 24 versus Maryland in 1972 ACC championship game • MVP of 1972 NCAA East Regional and scored 47 points in two games at the Final Four • Fourth at UNC in free throw shooting at 83.4 percent and seventh in field goal accuracy at 59.0 percent.



Carolina's Retired Numbers

Jack Cobb (Class of '26)

#10 • Lennie Rosenbluth ('57)

#12 • Phil Ford ('78)

#20 • George Glamack ('41)

#23 • Michael Jordan ('85)

#33 • Antawn Jamison ('99)

#52 • James Worthy ('83)

Carolina's Honored Numbers

Cartwright Carmichael ('24)

#00 • Eric Montross ('94)

#00 • Brendan Haywood ('01)

#2 • Raymond Felton ('06)

#8 • Jim Jordan ('46)

#11 • Larry Brown ('63)

#12 • Lee Shaffer ('60) #13 • John Dillon ('48)

#15 • Vince Carter ('99)

#21 • Mitch Kupchak ('76)

#22 • York Larese ('61)

#22 • Bob Lewis ('67)

#24 • Walter Davis ('77)

#30 • Al Wood ('81)

#30 • Kenny Smith ('87)

#30 • Rasheed Wallace ('97)

#31 • Bill Chamberlain ('72)

#31 • Mike O'Koren ('80)

#32 • Billy Cunningham ('65)

#32 • Rashad McCants ('06)

#33 • Charles Scott ('70)

#34 • Bobby Jones ('74)

#34 • J.R. Reid ('90)

#34 • George Lynch ('93) #35 • Pete Brennan ('58)

#35 • Doug Moe ('61)

#35 • Robert McAdoo ('73)

#40 • Tommy Kearns ('58)

#40 • Joseph Forte ('03)

#41 • Sam Perkins ('84)

#42 • Brad Daugherty ('86)

#42 • Jerry Stackhouse ('97)

#42 • Sean May ('06)

#44 • Larry Miller ('68)

#44 • Dennis Wuycik ('72)

#45 • Tommy LaGarde ('77)

Hansbrough to be Honored

Tyler Hansbrough, who earned first-team All-America honors in 2005-06 and 2006-07, has qualified to have his jersey honored in the Smith Center rafters upon the completion of his Carolina career.

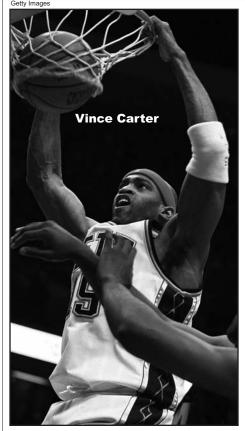








Getty Images



The following Tar Heels appeared in the NBA during the 2006-07 season:



Vince Carter (New Jersey)

 Nine-year NBA veteran with career averages of 24.1 ppg, 5.4 rpg and 4.1

apg

- Eight-time All-Star selection, receiving the most votes on three occasions
- Started 82 games for the New Jersey Nets in 2006-07, averaging 25.2 ppg, 6.0 rpg and 4.8 apg
- Averaged 22.3 ppg in 12 games during the 2007 Eastern Conference Playoffs
- Led the Raptors to the Eastern Conference semifinals for the first time in franchise history in 2001
- Won a gold medal with the U.S. Olympic Team in Sydney, Australia in the summer of 2000
- Selected to the All-NBA second team in 2000-01
- Selected to the All-NBA third team in 1999-2000
- Unanimously selected for the 1998-99 All-Rookie first team
- Selected fifth overall in the first round of the 1998 NBA Draft by the Golden State Warriors
- Traded on the night of the draft to the Raptors for former UNC teammate Antawn Jamison
- Received his degree from Carolina on May 20, 2001






Bobcats in 2006-2007, all at point guard • Averaged 14.0 ppg, 3.4 rpg, 36.3 mpg, and 7.0 apg in 78 games for the Bobcats in 2006-2007

- Set season highs of 24 points and career highs of 19 assists in his second season
- Ranked seventh in the NBA in total assists and 10th in the NBA in assists per game
- Helped the NBA Sophomores win over NBA Rookies at All-Star Weekend, with 17 points and 6 assists
- Set career highs of 31 points in his rookie season
- Selected to the NBA All-Rookie second team in 2005-06 along with fellow former Tar Heel Marvin Williams
- Selected fifth overall in the 2005 NBA Draft first round



Brendan Haywood (Washington)

- Six-year NBA veteran with career averages of 6.9 ppg, 5.7 rpg, and 1.3 bpg
- A free agent prior to the 2007-08 season
- Set season highs of 20 points and 14 rebounds in 2006-2007
- Started 49 games for the Washington Wizards in 2006-2007, averaging 6.6 ppg, 6.2 rpg, and 1.1 bpg
- Contributed to the Wizards' 2006-2007 Eastern Conference playoff run
- Selected by the Cleveland Cavaliers in the first



round (20th overall) of the 2001 NBA Draft



Antawn Jamison (Washington)

• One of the best small forwards in the

league

- Nine-year NBA veteran with career averages of 19.4 ppg and 7.6 rpg
- Started 70 games for the Washington Wizards in 2006-2007, averaging 19.8 ppg and 8.0 rpg
- Averaged 32.0 ppg and 9.8 rpg in four Eastern Conference Playoff games for the Wizards in 2007
- Missed 12 games due to a sprained knee in 2006-2007
- Named to the 2005 NBA Eastern Conference All-Star Team
- Received the NBA's Sixth Man Award in 2003-04 as a member of the Dallas Mavericks
- Selected fourth overall in the first round of the 1998 NBA Draft by the Toronto Raptors
- Traded on the night of the draft to the Warriors for former UNC teammate Vince Carter
- Graduated from UNC in December 1999
- Played for Team USA in 2006 in the World Basketball Championship



Sean May (Charlotte)


• Played in 35 games for the Charlotte Bobcats in 2006-2007, averaging 11.9 ppg and 6.9 rpg

• Set career highs of 32 points, 17 rebounds, and six assists in 2006-2007 season










- Missed over half of his second season due to problems with his right knee
- Third of four Tar Heels selected in the 2005 NBA Draft Lottery, going 13th overall to the Bobcats



Rashad McCants (Minnesota)

• Played in 32 games for the Minnesota Timberwolves in 2006-07, averaging 5.0 ppg, 1.3 rpg and 15.0 mpg



- Sidelined for over half of his second season after undergoing microfracture knee surgery in June 2006
- Set career highs of 26 points and seven rebounds in 2006-2007
- Started 12 of the Timberwolves' final 15 games in his rookie season
- Fourth and final Tar Heel selected in the 2005 NBA Draft Lottery, going 14th overall



Jeff McInnis (Charlotte)

• Ten-year NBA veteran with career averages of 9.9 ppg and 4.4 apg

- Traded to the Charlotte Bobcats in January of 2007, teaming with fellow Tar Heels Raymond Felton and Sean May
- Played in 38 games for Charlotte in 2006-07, averaging 4.3 ppg, 1.6 rpg and 3.3 apg
- Served as a back-up point guard to Tar Heel Raymond Felton
- Has now played for seven NBA teams
- Led the NBA in assist-to-turnover ratio (3.96) in 2000-01
- Signed with the Los Angeles Clippers after winning the CBA Most Valuable Player award in 1999-2000
- Selected by the Denver Nuggets in the second round (37th pick overall) of the 1996 NBA Draft



David Noel (Milwaukee)

• Appeared in 68 games off the bench for Milwaukee as a rookie in 2006-07

- Averaged 2.7 ppg and 1.8 rpg on the season
- Scored a season-high 18 points against Indiana on April 11, 2007
 - Selected in the second round of the 2006 NBA Draft by Milwaukee




Jerry Stackhouse (Dallas)

• 12-year NBA veteran with career

averages of 19.2 ppg, 3.5 rpg and 3.8 apg

- Has averaged better than 20 points per game in eight NBA seasons
- Averaged 12.0 ppg, 2.2 rpg, and 2.8 apg in 67 games for the Dallas Mavericks in 2006-07
- Averaged 14.3 ppg, 3.7 rpg, and 2.5 apg in six Western Conference Playoff games in 2006-07
- Helped the Dallas Mavericks to their franchise-best record of 67-15 in 2006-07
- Helped the Dallas Mavericks to the NBA Finals in 2005-06, averaging 12.8 ppg, 3.4 rpg and 3.0 apg in his first NBA Finals appearance
- Had arguably his best season as a pro in 2001-02, leading the Detroit Pistons in scoring (21.4 ppg) and assists (5.3 apg) en route to a Central Division championship
- Ranked second in the NBA with 29.8 ppg in 2000-01
















- Graduated from Carolina in December 1999 after completing his degree via summer school and correspondence courses
- Named to the NBA All-Rookie first team in 1996
- Selected by the Philadelphia 76ers with the third overall pick in the 1995 NBA Draft



Rasheed Wallace (Detroit)

- 12-year NBA veteran with career averages of 15.4 ppg and 6.9 rpg
- One of the best power forwards in the league
- Started 72 games for the Detroit Pistons in 2006-07, averaging 12.3 ppg and 7.2 rpg
- Selected to his third All-Star team in 2006
- Recorded his 5,000th career rebound on Dec. 3, 2005
- Traded to the Detroit Pistons in 2004 and made an immediate impact, helping them win the NBA championship
- Led the Blazers to the Western Conference Finals in 2000
- Named to the NBA Western Conference All-Star Team in 2000 and 2001
- Named to the 1995-96 NBA All-Rookie second team
- Selected by the Washington Bullets in the first round (fourth pick overall) of the 1995 NBA Draft

Marvin Williams (Atlanta)


- Started 63 of 64 games played for the Atlanta Hawks in 2006-07, averaging 13.1 ppg, 5.3 rpg and 34.0 mpg
- In two years with the Hawks, has career averages of 10.6 ppg, 5.0 rpg and 28.9 mpg
- Scored 20 or more points in five of his last six games in 2006-07
- Set career highs of 12 rebounds and 7 assists and season high of 24 points in 2006-07
- Suffered a broken hand at the beginning of the 2006-07 season and was sidelined for 17 games
- Named to the NBA All-Rookie second team in 2005-06 along with fellow Tar Heel Raymond Felton
- First of four Tar Heels taken in the 2005 NBA Draft
- Selected by the Atlanta Hawks in the first round (second pick overall) of the 2005 NBA Draft



Shammond Williams (Los Angeles Lakers)

- Appeared in 30 games for the Los Angeles Lakers in 2006-07, his sixth NBA season
- Averaged 3.1 ppg, 1.3 rpg and 11.5 minutes per game last season, including scoring 4.5 ppg in the playoffs
- Played for Atlanta, Seattle, Boston, Denver and New Orleans prior to the Lakers
- Ranked third in the NBA in three-point field goal percentage at 45.9 percent in 2000-01
- Has also played in Europe.















1974-75	Robert McAdoo	Buffalo Braves
1987-88	Michael Jordan	Chicago Bulls
1990-91	Michael Jordan	Chicago Bulls
1991-92	Michael Jordan	Chicago Bulls
1995-96	Michael Jordan	Chicago Bulls
1997-98	Michael Jordan	Chicago Bulls

NBA Coach of the Year

1987-88	Doug Moe	Denver Nuggets
2000-01	Larry Brown	Philadelphia 76ers

NBA Rookie of the Year

1972-73	Robert McAdoo	Buffalo Braves
1977-78	Walter Davis	Phoenix Suns
1978-79	Phil Ford	Kansas City Kings
1984-85	Michael Jordan	Chicago Bulls
1998-99	Vince Carter	Toronto Raptors

NBA Defensive Player of the Year

NBA Sixth-Man Award

1982-83	Bobby Jones	Philadelphia 76ers	
2003-04	Antawn Jamison	Dallas Mavericks	


NBA Finals Most Valuable Player

1988	James Worthy	Los Angeles Lakers	
1991	Michael Jordan	Chicago Bulls	
1992	Michael Jordan	Chicago Bulls	
1993	Michael Jordan	Chicago Bulls	
1996	Michael Jordan	Chicago Bulls	
1997	Michael Jordan	Chicago Bulls	
1998	Michael Jordan	Chicago Bulls	


AII-NBA Team Selections

1968-69	Billy Cunningham	Philadelphia 76ers	First-team	
1969-70	Billy Cunningham	Philadelphia 76ers	First-team	
1970-71	Billy Cunningham	Philadelphia 76ers	First-team	
1971-72	Billy Cunningham	Philadelphia 76ers	Second-team	
1973-74	Robert McAdoo	Buffalo Braves	Second-team	
1974-75	Robert McAdoo	Buffalo Braves	First-team	
1977-78	Walter Davis	Phoenix Suns	Second-team	
1978-79	Walter Davis	Phoenix Suns	Second-team	
	Phil Ford	Kansas City Kings	Second-team	
1984-85	Michael Jordan	Chicago Bulls	Second-team	
1986-87	Michael Jordan	Chicago Bulls	First-team	
1987-88	Michael Jordan	Chicago Bulls	First-team	
1988-89	Michael Jordan	Chicago Bulls	First-team	
1989-90	Michael Jordan	Chicago Bulls	First-team	
	James Worthy	Los Angeles Lakers	Third-team	
1990-91	Michael Jordan	Chicago Bulls	First-team	
	James Worthy	Los Angeles Lakers	Third-team	
1991-92	Michael Jordan	Chicago Bulls	First-team	
	Brad Daugherty	Cleveland Cavaliers	Third-team	
1992-93	Michael Jordan	Chicago Bulls	First-team	
1995-96	Michael Jordan	Chicago Bulls	First-team	
1996-97	Michael Jordan	Chicago Bulls	First-team	
1997-98	Michael Jordan	Chicago Bulls	First-team	
1999-00	Vince Carter	Toronto Raptors	Third-team	
2000-01	Vince Carter	Toronto Raptors	Second-team	
Totals: 25 All NPA Toom Soloctions (14 first toom, solven second toom				

Totals: 25 All-NBA Team Selections (14 first-team, seven second-team, four third-team)



Michael Jordan — Six-time NBA Finals MVP and five-time NBA MVP




2005 All-Stars Antawn Jamison and Vince Carter











Seven-time NBA All-Star James Worthy

NBA All-Rookie Team Selections

NDA AII-NO	UNIE IEAIII SEIE	LIIOIIS	
1972-73	Robert McAdoo	Buffalo Braves	First-team
1976-77	Mitch Kupchak	Washington Bullets	First-team
1977-78	Walter Davis	Phoenix Suns	First-team
1978-79	Phil Ford	Kansas City Kings	First-team
1982-83	James Worthy	Los Angeles Lakers	First-team
1984-85	Michael Jordan	Chicago Bulls	First-team
	Sam Perkins	Dallas Mavericks	First-team
1986-87	Brad Daugherty	Cleveland Cavaliers	First-team
1987-88	Kenny Smith	Sacramento Kings	First-team
1989-90	J.R. Reid	Charlotte Hornets	Second-team
1991-92	Rick Fox	Boston Celtics	Second-team
1994-95	Eric Montross	Boston Celtics	Second-team
1995-96	Jerry Stackhouse	Philadelphia 76ers	First-team
	Rasheed Wallace	Washington Bullets	Second-team
1998-99	Vince Carter	Toronto Raptors	First-team
	Antawn Jamison	Golden State Warriors	Second-team
2005-06	Raymond Felton	Charlotte Bobcatss	Second-team
	Marvin Williams	Atlanta Hawks	Second-team
T-4-1- 40 AU	Daalda Taana Cala	-4: (44 4-4	01 41

Totals: 18 All-Rookie Team Selections (11 1st-team, seven 2nd-team)

NBA All-Defensive Team Selections

1976-77	Bobby Jones	Denver Nuggets	First-team
1977-78	Bobby Jones	Denver Nuggets	First-team
1978-79	Bobby Jones	Philadelphia 76ers	First-team
1979-80	Bobby Jones	Philadelphia 76ers	First-team
1980-81	Bobby Jones	Philadelphia 76ers	First-team
	Dudley Bradley	Indiana Pacers	Second-team
1981-82	Bobby Jones	Philadelphia 76ers	First-team
1982-83	Bobby Jones	Philadelphia 76ers	First-team
1983-84	Bobby Jones	Philadelphia 76ers	First-team
1984-85	Bobby Jones	Philadelphia 76ers	Second-team
1987-88	Michael Jordan	Chicago Bulls	First-team
1988-89	Michael Jordan	Chicago Bulls	First-team

TAR HEEL ALL-STAR GAME APPEARANCES

	NBA All-Star Game Selections
Player	Number (Years)
Vince Carter	8 (2000, 2001, 2002, 2003, 2004, 2005, 2006, 2007)
Billy Cunningham	4 (1969, 1970, 1971, 1972)
Brad Daugherty	5 (1988, 1989, 1991, 1992, 1993)
Walter Davis	6 (1978, 1979, 1980, 1981, 1984, 1987)
Antawn Jamison	1 (2005)
Bobby Jones	4 (1977, 1978, 1981, 1982)
Michael Jordan	14 (1985, 1986, 1987, 1988*, 1989,
	1990, 1991, 1992, 1993, 1996*, 1997, 1998*, 2002, 2003)
Robert McAdoo	5 (1974, 1975, 1976, 1977, 1978)
Charles Scott	3 (1973, 1974, 1975)
Lee Shaffer	1 (1963)
Jerry Stackhouse	2 (2000, 2001)
Rasheed Wallace	3 (2000, 2001, 2006)
James Worthy	7 (1986, 1987, 1988, 1989, 1990, 1991, 1992)
*Indicates NBA All-	Star Game MVP

ABA All-Star Game Selections

Player	Number (Years)			
Larry Brown	3 (1968*, 1969, 1970)			
Billy Cunningham	1 (1973)			
Bobby Jones	1 (1976)			
Doug Moe	3 (1968, 1969, 1970)			
Charles Scott	2 (1971, 1972)			
*Indicates ABA All-Star Game MVP				
(source: NBA)				

Michael Jordan	Chicago Bulls	First-team
Michael Jordan	Chicago Bulls	First-team
Michael Jordan	Chicago Bulls	First-team
Michael Jordan	Chicago Bulls	First-team
Michael Jordan	Chicago Bulls	First-team
Michael Jordan	Chicago Bulls	First-team
Michael Jordan	Chicago Bulls	First-team
	Michael Jordan Michael Jordan Michael Jordan Michael Jordan Michael Jordan	Michael Jordan Chicago Bulls

Totals: 19 All-Defensive Team Selections (17 first-team, two second-team)

ABA Most Valuable Player

1972-73 Billy Cunningham Carolina Cougars

ABA Rookie of the Year

1970-71 Charles Scott Virginia Squires

ABA Coach of the Year

1972-73	Larry Brown	Carolina Cougars
1974-75	Larry Brown	Denver Nuggets
1975-76	Larry Brown	Denver Nuggets

All-ABA Team Selections

Larry Brown (2nd team)
Billy Cunningham (1st team)
Bobby Jones (2nd team)
Doug Moe (1st team, 2nd team)
Charles Scott (1st team, 2nd team)

TAR HEFI	NRA RETIRED	JERSEVS

Player	Team
Billy Cunningham (player and coach)	Philadelphia 76ers
Brad Daugherty	Cleveland Cavaliers
Walter Davis	Phoenix Suns
Bobby Jones	Philadelphia 76ers
Michael Jordan	Chicago Bulls
Doug Moe (coach)	Denver Nuggets
James Worthy	Los Angeles Lakers











History & Record Book Tar Heels in the NBA Draft 2007 | 08



Year	<u>Player</u>	NBA Team	Round	# Pick	# Overall
1948	Norman Kohler	Indianapolis Olympians	n/a	n/a	n/a
1948	Bob Paxton	Indianapolis Olympians	n/a	n/a	n/a
1957	Len Rosenbluth	Philadelphia Warriors	1st	6	6
1958	Pete Brennan	New York Knicks	1st	4	4
1958	Joe Quigg	New York Knicks	2nd	4	12
1958	Tommy Kearns	Syracuse Nationals	4th	6	29
1960	Lee Shaffer	Syracuse Nationals	1st	5 4	5
1960 1961	Doug Moe York Larese	Detroit Pistons	7th 2nd	4 11	52 20
1961	Doug Moe	Chicago Packers Chicago Packers	2nd	13	22
1961	Dick Kepley	St. Louis Hawks	11th	7	98
1962	Jim Hudock	Philadelphia Warriors	6th	7	50
1962	Ken McComb	Philadelphia Warriors	10th	6	84
1962	Donnie Walsh	Philadelphia Warriors	11th	5	89
1963	Larry Brown	Baltimore Bullets	7th	2	55
1965	Billy Cunningham	Philadelphia 76ers	1st	4	4
1966	Bob Bennett	New York Knicks	13th	1	101
1967	Bob Lewis	San Francisco Warriors	4th	8	39
1967	Mark Mirken	New York Knicks	11th	4	117
1968	Larry Miller	Philadelphia 76ers	5th	12	62
1969	Bill Bunting	New York Knicks	2nd	11	26
1969	Dick Grubar	Los Angeles Lakers	6th	12	83
1969	Rusty Clark	Detroit Pistons	11th	4	145
1970	Charles Scott Lee Dedmon	Boston Celtics	7th	4	106 81
1971 1972	Robert McAdoo	Los Angeles Lakers Buffalo Braves	5th 1st	13 2	2
1972	Dennis Wuycik	Boston Celtics	2nd	2 14	2 27
1972	Bill Chamberlain	Golden State Warriors	3rd	13	43
1972	Steve Previs	Boston Celtics	7th	14	111
1973	George Karl	New York Knicks	4th	14	66
1973	Donn Johnston	Buffalo Braves	18th	1	207
1974	Bobby Jones	Houston Rockets	1st	5	5
1974	Darrell Elston	Atlanta Hawks	3rd	7	43
1974	John O'Donnell	New York Knicks	10th	14	174
1975	Donald Washington	New York Knicks	5th	8	80
1975	Ed Stahl	Kansas City-Omaha Kings	5th	13	85
1976	Mitch Kupchak	Washington Bullets	1st	13	13
1977	Walter Davis	Phoenix Suns	1st	5	5
1977	Tommy LaGarde	Denver Nuggets	1st	9	9
1977	John Kuester	Kansas City Kings	3rd	9	53
1977	Bruce Buckley Phil Ford	San Antonio Spurs	6th	15 2	125 2
1978 1978	Geff Crompton	Kansas City Kings Kansas City Kings	1st 4th	4	2 70
1978	Tom Zaliagiris	Milwaukee Bucks	8th	12	164
1979	Dudley Bradley	Indiana Pacers	1st	13	13
1980	Mike O'Koren	New Jersey Nets	1st	6	6
1980	John Virgil	Golden State Warriors	3rd	3	49
1980	Rich Yonakor	San Antonio Spurs	3rd	15	61
1980	Jeff Wolf	Milwaukee Bucks	4th	17	86
1980	Dave Colescott	Utah Jazz	7th	2	140
1981	Al Wood	Atlanta Hawks	1st	4	4
1981	Pete Budko	Dallas Mavericks	5th	1	93
1981	Mike Pepper	San Diego Clippers	6th	8	123
1982	James Worthy	Los Angeles Lakers	1st	1	1
1982	Jimmy Black	New Jersey Nets	3rd	13	59
1982	Chris Brust	Denver Nuggets	6th	16	131
1982	Jeb Barlow	Denver Nuggets	7th	15	153
1983 1984	Jimmy Braddock Michael Jordan	Denver Nuggets	5th 1st	14 3	107 3
1984	Sam Perkins	Chicago Bulls Dallas Mavericks	1st	3 4	3 4
1984	Matt Doherty	Cleveland Cavaliers	6th	8	4 119
1984	Cecil Exum	Denver Nuggets	9th	10	194
1985	Buzz Peterson	Cleveland Cavaliers	7th	8	147
1986	Brad Daugherty	Cleveland Cavaliers	1st	1	1
1986	Warren Martin	Cleveland Cavaliers	4th	3	73









History & Record Book Tar Heels in the NBA







<u>Year</u>	<u>Player</u>	NBA Team	<u>Round</u>	# Pick	
1986	Steve Hale	New Jersey Nets	4th	11	81
1987	Kenny Smith	Sacramento Kings	1st	6	6
1987	Joe Wolf	Los Angeles Clippers	1st	13	13
1987	Dave Popson	Detroit Pistons	4th	19	88
1987	Curtis Hunter	Denver Nuggets	7th	18	156
1989	J.R. Reid	Charlotte Hornets	1st	5	5
1991	Rick Fox	Boston Celtics	1st	24	24
1991	Pete Chilcutt	Sacramento Kings	1st	27	27
1992	Hubert Davis	New York Knicks	1st	20	20
1993	George Lynch	Los Angeles Lakers	1st	12	12
1994	Eric Montross	Boston Celtics	1st	9	9
1995	Jerry Stackhouse	Philadelphia 76ers	1st	3	3
1995	Rasheed Wallace	Washington Bullets	1st	4	4
1996	Jeff McInnis	Denver Nuggets	2nd	8	37
1997	Serge Zwikker	Houston Rockets	2nd	1	29
1998	Antawn Jamison	Toronto Raptors	1st	4	4
1998	Vince Carter	Golden State Warriors	1st	5	5
1998	Shammond Williams	Chicago Bulls	2nd	5	34
2001	Brendan Haywood	Cleveland Cavaliers	1st	20	20
2001	Joseph Forte	Boston Celtics	1st	21	21
2005	Marvin Williams	Atlanta Hawks	1st	2	2
2005	Raymond Felton	Charlotte Bobcats	1st	5	5
2005	Sean May	Charlotte Bobcats	1st	13	13
2005	Rashad McCants	Minnesota Timberwolves	1st	14	14
2006	David Noel	Milwaukee Bucks	2nd	9	39
2007	Brandan Wright	Charlotte Bobcats	1st	8	8
2007	Reyshawn Terry	Orlando Magic	2nd	14	44
	,	3			


MOST NBA FIRST-ROUND DRAFT PICKS SINCE 1980			
School First-Round Picks			
1.	North Carolina	25	
2.	Duke	21	
3.	Kentucky	15	
4.	Michigan	14	
	Arizona	14	
Connecticut 14			
(Source: NBA)			



Robert McAdoo was the No. 2 overall pick in the 1972 NBA Draft.

16 FIRST-ROUND NBA DRAFT PICKS IN THE LAST 17 YEARS

36 first-round picks




Rick Fox, 1991



92 Carolina players drafted by NBA teams

Pete Chilcutt, 1991




Hubert Davis, 1992



George Lynch, 1993




Eric Montross, 1994





Jerry Stackhouse, 1995




Rasheed Wallace, 1995 Antawn Jamison, 1998









Vince Carter, 1998 Brendan Haywood, 2001



Joseph Forte, 2001




Marvin Williams, 2005



Raymond Felton, 2005



Sean May, 2005



Rashad McCants, 2005



Brandan Wright, 2007









The following is a list of players who played at least one regular-season game or appeared on a regular-season roster in either the NBA (1947-present), the ABA (1968-76) the Basketball Association of America (1947-49) or the National Basketball League (1938-49).

(*Indicates active player/coach/administrator as of start of 2007-08 training camp)

Bradley, Dudley — Indiana, 1979-81; Phoenix, 1981-82; Chicago, 1982-83; Washington, 1984-86; Milwaukee, 1986-88; New Jersey, 1987-88; Atlanta, 1988-89

Brennan, Pete — New York, 1958-59

Brown, Larry — Player: New Orleans (ABA), 1967-68; Oakland (ABA), 1968-69; Washington Capitols (ABA), 1969-70; Virginia Squires (ABA), 1970-71; Virginia (ABA), 1970-71; Denver (ABA), 1970-72; Head Coach: Denver (ABA), 1974-76; Denver (NBA), 1976-79; New Jersey, 1981-83; San Antonio, 1988-1992; Los Angeles Clippers, 1992-93; Indiana, 1993-97; Philadelphia, 1997-2003; Detroit, 2003-2005; New York, 2005-06

Bucknall, Steve — Los Angeles Lakers, 1989-90

Bunting, Bill — Carolina (ABA), 1969-70; New Jersey (ABA), 1969-70; Virginia (ABA), 1969-71

*Carter, Vince — Toronto, 1998-2005; New Jersey, 2005-present Chamberlain, Bill — Kentucky (ABA), 1972-73; Memphis (ABA), 1972-73; Phoenix, 1973-74

Chilcutt, Pete — Sacramento, 1991-94; Detroit, 1993-94; Houston, 1994-96; Vancouver, 1996-99; Utah, 1999-2000; Cleveland, 1999-2000; Los Angeles Clippers, 2000; Atlanta Hawks, 2000-01

Crompton, Geff — Denver, 1978-79; Portland, 1980-81; Milwaukee, 1981-82; San Antonio, 1982-83; Cleveland, 1983-84

Cunningham, Billy — Player: Philadelphia, 1965-72; Carolina (ABA), 1972-74; Philadelphia, 1974-76; Head Coach: Philadelphia, 1977-1985; Owner: Miami, 1988-1995

Daugherty, Brad — Cleveland, 1986-1996

Davis, Hubert — New York, 1992-96; Toronto, 1996-97; Dallas, 1997-2001; Washington, 2001-2002; Detroit, 2002-2003; New Jersey, 2003-2004

Davis, Walter — Phoenix, 1977-1988; Denver, 1988-1991; Portland, 1990-91; Denver, 1991-92; *Advance Scout:* Washington, 2000-2005

Dedmon, Lee — Utah (ABA), 1971-72

Dillon, John — Washington, 1949-50

Elston, Darrell — Virginia (ABA), 1974-75; Indiana, 1976-77

*Felton, Raymond — Charlotte, 2005-present

*Ford, Phil — Kansas City, 1978-1982; New Jersey, 1982-83; Milwau-kee, 1982-83; Houston, 1983-85; *Assistant Coach:* Detroit, 2004-05; New York, 2005-07; Charlotte, 2007-present

Forte, Joseph — Boston, 2001-02; Seattle, 2002-2003

Fox, Rick — Boston, 1991-97; Los Angeles Lakers, 1997-2004

Glamack, George — Akron, 1941-42 (NBL); Rochester, 1945-47 (NBL); Indianapolis Kautskys, 1947-48 (NBL); Hammond 1948-49 (NBL); Indianapolis Jets, 1948-49 (NBL)

Grubar, Dick — Indiana (ABA), 1969-70

*Hanners, Dave — Assistant Coach: Philadelphia, 2000-2003; Detroit, 2003-2005; New York, 2005-present

*Haywood Brendan — Washington, 2001-present

*Jamison, Antawn — Golden State, 1998-2003; Dallas, 2003-2004; Washington, 2004-present

Jones, Bobby — Denver (ABA), 1974-76; Denver (NBA), 1976-1978; Philadelphia, 1978-1986

*Jordan, Michael — Chicago, 1984-93; 1994-98; Washington, 2001-2003; Part-Owner and President, Washington, 2000-03; Managing Member of Basketball Operations, Charlotte, 2006-present

*Karl, George — Player: San Antonio (ABA), 1973-76; San Antonio (NBA), 1976-78; Assistant Coach: San Antonio, 1978-80; Director of Player Acquisition: Cleveland, 1983-84; Head Coach: Cleveland, 1984-86; Golden State, 1986-88; Seattle, 1991-98; Milwaukee, 1998-2003; Denver, 2005-present


Kearns, Tommy — Syracuse, 1958-59

Kepley, Dick — St. Louis, 1961-62

*Kuester, John — Player: Kansas City, 1977-78; Denver, 1978-79; Indiana, 1979-80; Assistant Coach: Boston, 1996-97; Philadelphia, 1997-2003; Detroit, 2003-04; New Jersey, 2004-05; Philadelphia, 2005-06; Orlando, 2006-present

TAR HEELS WITH NBA CHAMPIONSHIP RINGS

Name	Affiliation	Season	Team
Billy Cunningham	Player	1966-67	Philadelphia 76ers
Charles Scott	Player	1975-76	Boston Celtics
Mitch Kupchak	Player	1977-78	Washington Bullets
Tommy LaGarde	Player	1978-79	Seattle SuperSonics
Mitch Kupchak	Player	1981-82	Los Angeles Lakers
Robert McAdoo	Player	1981-82	Los Angeles Lakers
Billy Cunningham	Head Coach	1982-83	Philadelphia 76ers
Bobby Jones	Player	1982-83	Philadelphia 76ers
Mitch Kupchak	Player	1984-85	Los Angeles Lakers
Robert McAdoo	Player	1984-85	Los Angeles Lakers
James Worthy	Player	1984-85	Los Angeles Lakers
Mitch Kupchak	Asst. GM	1986-87	Los Angeles Lakers
James Worthy	Player	1986-87	Los Angeles Lakers
Mitch Kupchak	Asst. GM	1987-88	Los Angeles Lakers
James Worthy	Player	1987-88	Los Angeles Lakers
Michael Jordan	Player	1990-91	Chicago Bulls
Scott Williams	Player	1990-91	Chicago Bulls
Michael Jordan	Player	1991-92	Chicago Bulls
Scott Williams	Player	1991-92	Chicago Bulls
Michael Jordan	Player	1992-93	Chicago Bulls
Scott Williams	Player	1992-93	Chicago Bulls
Kenny Smith	Player	1993-94	Houston Rockets
Pete Chilcutt	Player	1994-95	Houston Rockets
Kenny Smith	Player	1994-95	Houston Rockets
Michael Jordan	Player	1995-96	Chicago Bulls
Michael Jordan	Player	1996-97	Chicago Bulls
Michael Jordan	Player	1997-98	Chicago Bulls
Rick Fox	Player	1999-00	Los Angeles Lakers
Mitch Kupchack	General Manager	1999-00	Los Angeles Lakers
Rick Fox	Player	2000-01	Los Angeles Lakers
Mitch Kupchak	General Manager	2000-01	Los Angeles Lakers
Rick Fox	Player	2001-02	Los Angeles Lakers
Mitch Kupchak	General Manager	2001-02	Los Angeles Lakers
Larry Brown	Head Coach	2003-04	Detroit Pistons
Dave Hanners	Assistant Coach	2003-04	Detroit Pistons
John Kuester	Assistant Coach	2003-04	Detroit Pistons
Pat Sullivan	Video Coordinator		Detroit Pistons
Rasheed Wallace	Player	2003-04	Detroit Pistons
Robert McAdoo	Assistant Coach	2005-06	Miami Heat
38 members of the	last 32 NBA champ	pions have l	been Carolina alumni.




Michael Jordan led the Chicago Bulls to six NBA championships.











2004 NBA champion Rasheed Wallace

*Kupchak, Mitch — Player: Washington, 1976-1981; Los Angeles Lakers, 1981-86; Assistant General Manager: Los Angeles Lakers, 1986-92; General Manager: Los Angeles Lakers, 1992-present

LaGarde, Tommy — Denver, 1977-78; Seattle, 1978-80; Dallas, 1980-82; New Jersey, 1984-85

Larese, York — Player: Chicago Packers, 1961-62; Philadelphia Warriors, 1961-62; Head Coach: New York Nets (ABA), 1969-70

Lebo, Jeff — San Antonio, 1989-90

Lewis, Bob — San Francisco, 1967-70; Cleveland, 1970-71

Lynch, George — Los Angeles Lakers, 1993-96; Vancouver, 1996-98; Philadelphia 1998-2001; Charlotte/New Orleans, 2001-05

*Manuel, Jackie — Boston, 2007-present

*May, Sean — Charlotte, 2005-present

*McAdoo, Robert — Player: Buffalo, 1972-1977; New York, 1977-78; Boston, 1978-79; Detroit, 1979-81; New Jersey, 1980-81; Los Angeles Lakers, 1981-1985; Philadelphia, 1985-86; Assistant Coach: Miami, 1995-present

*McCants, Rashad — Minnesota, 2005-present

McGuire, Frank — Head Coach: Philadelphia Warriors, 1961-62

*McInnis, Jeff — Denver, 1996-97; Washington, 1998-99; Los Angeles Clippers, 2000-2002; Portland, 2002-2004; Cleveland, 2004-2005; New Jersey, 2005-07; Charlotte, 2007-present

McKinney, Horace (Bones) — *Player:* Washington, 1946-51; *Head Coach:* Washington, 1950-51; Boston, 1950-52

Miller, Larry — Los Angeles Stars (ABA), 1968-70; Carolina (ABA), 1969-72; San Diego (ABA), 1972-74; Virginia (ABA), 1973-74; Utah (ABA), 1974-75

*Moe, Doug — Player: New Orleans (ABA), 1967-68; Oakland (ABA), 1968-69; Carolina (ABA), 1969-70; Virginia (ABA), 1970-72; Assistant Coach: Carolina (ABA), 1972-74; Denver (ABA), 1974-76, 1979-80; Head Coach: San Antonio, 1976-80; Denver, 1980-90; Philadelphia, 1992-93; Assistant Coach: Denver, 2005-present

Montross, Eric — Boston, 1994-96; Dallas, 1996-97; New Jersey, 1996-97; Philadelphia, 1997-98; Detroit, 1998-2001; Toronto, 2001-2003

Ndiaye, Makhtar — Vancouver, 1998-99

*Noel, David — Milwaukee, 2006-present

*O'Koren, Mike — New Jersey, 1980-86, Washington, 1986-87; New Jersey, 1987-88; Assistant Coach: New Jersey, 1999-2003; Washington, 2003-present

Perkins, Sam — Dallas, 1984-90; Los Angeles Lakers, 1990-93; Seattle, 1993-98; Indiana, 1998-2001

TAR HEELS IN NBA ADMINISTRATION

Larry Brown: Head Coach: Denver (ABA), 1974-76; Denver (NBA), 1976-79; New Jersey, 1981-83; San Antonio, 1988-1992; Los Angeles Clippers, 1992-93; Indiana, 1993-97; Philadelphia, 1997-2003; Detroit, 2003-2005; New York, 2005-06

Billy Cunningham: *Head Coach:* Philadelphia, 1977-1985; Owner: Miami. 1988-95

Walter Davis: Advance Scout: Washington, 2000-04

*Phil Ford: Assistant Coach: Detroit, 2004-2005; New York, 2005-07; Charlotte Bobcats, 2007-present

*Dave Hanners: Advance Scout/Assistant Coach: Philadelphia, 2000-2003; Assistant Coach: Detroit, 2003-2005; New York, 2005-present

*Michael Jordan: Part Owner & President: Washington Wizards, 2000-03; Managing Member of Basketball Operations: Charlotte Bobcats, 2006-present

*George Karl: Assistant Coach: San Antonio, 1978-80; Director of Player Acquisition: Cleveland, 1983-84; Head Coach: Cleveland, 1984-86; Golden State, 1986-88; Seattle, 1991-98; Milwaukee, 1998-2003; Denver, 2005-present

*John Kuester: Assistant Coach: Boston, 1996-97; Philadelphia, 1997-2003; Detroit, 2003-2004; New Jersey, 2004-06; Orlando, 2006-present

*Mitch Kupchak: Assistant General Manager: Los Angeles Lakers, 1986-92; General Manager: Los Angeles Lakers, 1992-present

York Larese: Head Coach: New York Nets (ABA), 1969-70

*Robert McAdoo: Assistant Coach: Miami, 1995-present
Frank McGuire: Head Coach: Philadelphia Warriors, 1961-62

Horace (Bones) McKinney: Head Coach: Washington, 1950-51; Boston, 1950-52

*Doug Moe: Assistant Coach: Carolina (ABA), 1972-74; Denver (ABA), 1974-76, 1979-80; Head Coach: San Antonio, 1976-80; Denver, 1980-90; Philadelphia, 1992-93; Assistant Coach: Denver, 2005-present

*Mike O'Koren: Assistant Coach: New Jersey, 1999-2003; Washington, 2003-present

*Buzz Peterson: Director of Player Personnel, Charlotte, 2007-present

*Pat Sullivan: Video Coordinator: Detroit, 2003-2004; Assistant Coach: Detroit, 2004-2005; New Jersey, 2005-present

*Donnie Walsh: Assistant Coach: Denver, 1978-81; Indiana, 1984-86; General Manager: Indiana, 1985-88; President: Indiana, 1988-2003; CEO, 2003-present



Hall of Fame coach Larry Brown played and was an assistant coach at Carolina before moving on to the professional ranks.







*Peterson, Buzz — Director of Player Personnel, Charlotte, 2007-present

Phelps, Derrick — Sacramento, 1994-95

Popson, Dave — Los Angeles Clippers, 1988-89; Miami, 1988-89; Boston, 1990-91; Milwaukee, 1991-92

Previs, Steve — Carolina (ABA), 1972-73

Quigg, Joe — New York, 1958-59

Reid, J.R. — Charlotte, 1989-93; San Antonio, 1992-96; New York, 1995-96; Charlotte, 1997-99; Los Angeles Lakers, 1999; Milwaukee, 1999-2000; Cleveland, 2000-2001

Rosenbluth, Lennie — Philadelphia Warriors, 1957-59

Rozier, Clifford — Golden State, 1994-96; Orlando, 1996-97; Toronto, 1996-97; Minnesota, 1997-98

Salvadori, Kevin — Sacramento, 1996-98

Scott, Charles — Virginia (ABA), 1970-72; Phoenix, 1971-75; Boston, 1975-78; Los Angeles Lakers, 1977-78; Denver, 1978-80

Shaffer, Lee — Syracuse, 1961-63; Philadelphia, 1963-64

Smith, Kenny — Sacramanto, 1987-90; Atlanta, 1989-90; Houston, 1990-96; Denver, 1996-97; Detroit, 1996-97

*Stackhouse, Jerry — Philadelphia, 1995-98; Detroit, 1998-2002; Washington, 2002-2004; Dallas, 2004-present

*Sullivan, Pat — Video Coordinator: Detroit, 2003-2004; Assistant Coach: Detroit, 2004-2005; New Jersey, 2005-present

*Wallace, Rasheed — Washington, 1995-96; Portland, 1996-present; Atlanta, 2004; Detroit, 2004-present

*Walsh, Donnie — Assistant Coach: Denver, 1978-81; Indiana, 1984-86; General Manager: Indiana, 1985-88; President: Indiana, 1988-2003; CEO: 2003-present

Washington, Donald — Denver (ABA), 1974-75; Utah (ABA), 1975-76
Wenstrom, Matt — Boston, 1993-94

*Williams, Marvin — Atlanta, 2005-present

Williams, Scott — Chicago, 1990-94; Philadelphia, 1994-99; Milwaukee, 1999-2001; Denver, 2001-02; Phoenix, 2002-2004; Dallas, 2004; Phoenix, 2004; Cleveland, 2004-present

Williams, Shammond — Atlanta, 1998-99; Seattle, 1999-2002; Boston, 2002-2003; Denver, 2003; New Orleans, 2004, Los Angles Lakers, 2006-07

Wolf, Joe — Los Angeles Clippers, 1987-90; Denver, 1990-92; Boston, 1992-93; Portland, 1992-93; Charlotte, 1994-96; Orlando, 1995-96; Milwaukee, 1996-97; Denver, 1997-98; Charlotte, 1998-99

Wood, AI — Atlanta, 1981-82; San Diego, 1981-83; Seattle, 1983-86; Dallas, 1986-87

Worthy, James — Los Angeles Lakers, 1982-94

*Wright, Brandan — Golden State Warriors, 2007-present

Wuycik, Dennis — Carolina (ABA), 1972-74; St. Louis (ABA), 1974-75

Yonakor, Rich — San Antonio, 1981-82

Zwikker, Serge — Houston, 1997-98



Tar Heel NBA All-Stars (I-r): James Worthy, Michael Jordan and Walter Davis

CAROLINA IN THE NBA DRAFT (By round)

First Round

Lennie Rosenbluth, 1957 Pete Brennan, 1958 Lee Shaffer, 1960 Billy Cunningham, 1965 Robert McAdoo, 1972 Bobby Jones, 1974 Mitch Kupchak, 1976 Walter Davis, 1977 Tommy LaGarde, 1977 Phil Ford, 1978 **Dudley Bradley, 1979** Mike O'Koren, 1980 Al Wood, 1981 James Worthy, 1982 Michael Jordan, 1984 Sam Perkins, 1984 Brad Daugherty, 1986 Kenny Smith, 1987 Joe Wolf, 1987 J.R. Reid. 1989 Rick Fox. 1991 Pete Chilcutt, 1991 Hubert Davis, 1992 George Lynch, 1993 Eric Montross, 1994 Jerry Stackhouse, 1995 Rasheed Wallace, 1995 Antawn Jamison, 1998 Vince Carter, 1998 Brendan Haywood, 2001 Joseph Forte, 2001 Marvin Williams, 2005 Raymond Felton, 2005 Sean May, 2005 Rashad McCants, 2005 Brandan Wright, 2007

Second Round

Joe Quigg, 1958
York Laresse, 1961
Doug Moe, 1961 (ABA)
Bill Bunting, 1969
Dennis Wuycik, 1972
Jeff McInnis, 1996
Serge Zwikker, 1997
Shammond Williams, 1998
David Noel, 2006
Reyshawn Terry, 2007

Third Round

Bill Chamberlain, 1972 Darrell Elston, 1974 John Kuester, 1977 John Virgil, 1980 Rich Yonaker, 1980 Jimmy Black, 1982

Fourth Round

Tommy Kearns, 1958 Bob Lewis, 1967 George Karl, 1973 Geff Crompton, 1978 Jeff Wolf, 1980 Warren Martin, 1986 Steve Hale, 1986 Dave Popson, 1987

Fifth Round

Larry Miller, 1968 Lee Dedmon, 1971 Donald Washington, 1975 Ed Stahl, 1975 Pete Budko, 1981 Jimmy Braddock, 1983

Sixth Round

Jim Hudock, 1962 Bruce Buckley, 1977 Dick Grubar, 1969 Mike Pepper, 1981 Chris Brust, 1982 Matt Doherty, 1984

Seventh Round

Doug Moe, 1960 (NBA) Larry Brown, 1963 Charlie Scott, 1970 Steve Previs, 1972 Dave Colescott, 1980 Jeb Barlow, 1982 Buzz Peterson, 1985 Curtis Hunter, 1987

Eighth Round Tom Zaliagiris, 1978

Ninth Round Cecil Exum, 1984

Tenth Round

Ken McComb, 1962 John O'Donnell, 1974

Eleventh Round

Dick Kepley, 1961 Donnie Walsh, 1962 Mark Mirken, 1967 Rusty Clark, 1969

Thirteenth Round

Bob Bennett, 1966

Eighteenth Round

Donn Johnston, 1973

School	Number of Players With NBA Rings	Total Number of NBA Rings
North Carolina	13	29
Virginia	3	4
NC State	3	3
Maryland	3	3
Clemson	2	5
Florida State	2	4
Wake Forest	2	6
Duke	2	2
Georgia Tech	1	4
Miami	1	1
Virginia Tech	1	1
Boston College	1	1







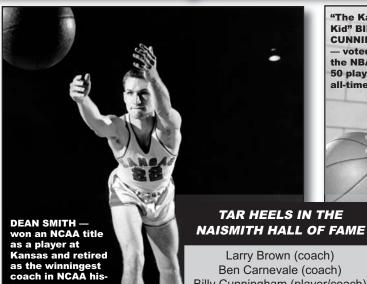
"The Kangaroo Kid" BILLY **CUNNINGHAM** voted one of the NBA's top 50 players of all-time.





"Big Game" JAMES WORTHY — 1982 Final Four MVP, seven-time NBA All-Star and 1988 NBA Finals MVP

NBA



Larry Brown (coach) Ben Carnevale (coach) Billy Cunningham (player/coach) Robert McAdoo (player) Frank McGuire (coach) Dean Smith (coach) Roy Williams (coach) James Worthy (player)

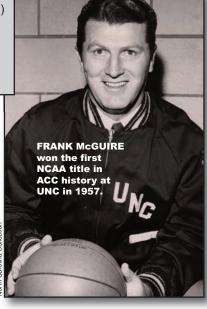


tory.

BEN CARNEVALE led Carolina to the 1946 Final Four.



LARRY BROWN — the only head coach to win NCAA and NBA













SEASON RECORDS

MOST POINTS SCORED

3,331 in 1988-89 3,285 in 1986-87

3,272 in 1992-93

3 258 in 2006-07 3.257 in 2004-05

HIGHEST SCORING AVERAGE PER GAME

91.3 in 1986-87 (3,285 points in 36 games) 90.0 in 1988-89 (3,331 points in 37 games) 89.1 in 1971-72 (2,762 points in 31 games) 88.9 in 1968-69 (2,844 points in 32 games)

88.9 in 1969-70 (2,399 points in 27 games)

HIGHEST AVERAGE SCORING MARGIN

17.8 points in 1992-93 (86.1-68.3) 17.7 points in 1971-72 (89.1-71.4) 17.7 points in 2004-05 (88.0-70.3) 17.6 points in 1985-86 (86.6-69.0) 17.5 points in 1944-45 (53.0-35.5)

MOST POINTS ALLOWED

2,949 in 1988-89 2,695 in 1986-87 2,650 in 1989-90 2.608 in 2006-07 2 600 in 2004-05

HIGHEST SCORING AVERAGE PER GAME ALLOWED

79.7 in 1988-89 (2,949 points in 37 games) 78.9 in 2001-02 (2,208 points in 28 games) 78.8 in 1969-70 (2,128 points in 27 games) 78.0 in 1974-75 (2,417 points in 31 games) 77.9 in 1989-90 (2,650 points in 34 games)

MOST FIELD GOALS MADE


1,238 in 1986-87 1.228 in 1988-89 1,219 in 1992-93 1,197 in 1985-86 1,187 in 2006-07

MOST FIELD GOALS ATTEMPTED

2,407 in 1992-93 2,379 in 2006-07 2,328 in 1988-89 2,304 in 1986-87 2.261 in 1967-68

HIGHEST FIELD GOAL PERCENTAGE

.559 in 1985-86 (1,197 of 2,140) (ACC Record) .543 in 1983-84 (966 of 1,779) .540 in 1984-85 (1,039 of 1,925)



Melvin Scott and the 2002-03 Tar Heels made a school-record 290 three-pointers.

.537 in 1976-77 (1,054 of 1,961) .537 in 1986-87 (1,238 of 2,304)

MOST FREE THROWS MADE

817 in 1956-57 724 in 2004-05 700 in 1971-72 689 in 1988-89 686 in 1970-71

943 in 1992-93

MOST FREE THROWS ATTEMPTED

1,167 in 1956-57 (ACC Record) 1 108 in 1993-94 998 in 2004-05 950 in 1988-89

HIGHEST FREE THROW PERCENTAGE

.783 in 1983-84 (551 of 704) .761 in 1984-85 (569 of 748) .758 in 1959-60 (542 of 715) .751 in 1975-76 (537 of 715) .746 in 1976-77 (651 of 873)

MOST THREE-POINT FIELD GOALS MADE

290 in 2002-03 277 in 2004-05 266 in 1994-95 235 in 1995-96 215 in 2005-06 215 in 2006-07

MOST THREE-POINT FIELD GOALS ATTEMPTED

822 in 2002-03 687 in 2004-05 648 in 1994-95 606 in 2001-02 600 in 2006-07

HIGHEST THREE-POINT FIELD GOAL PERCENTAGE

.437 in 1982-83 (132 of 302) .436 in 1986-87 (213 of 488) .430 in 1987-88 (169 of 393) .410 in 1994-95 (266 of 648) .403 in 2004-05 (277 of 687)

MOST REBOUNDS

1,561 in 1992-93 1.551 in 2006-07 1.531 in 1993-94 1,512 in 1997-98 1.511 in 1967-68

HIGHEST REBOUNDING AVERAGE PER GAME

49.9 in 1960-61 (1,148 rebounds in 23 games) 48.8 in 1963-64 (1,171 rebounds in 24 games) 48.1 in 1955-56 (1,106 rebounds in 23 games) 47.2 in 1967-68 (1,511 rebounds in 32 games) 47.0 in 1966-67 (1,505 rebounds in 32 games)

MOST ASSISTS

855 in 1972-73 (ACC Record) 800 in 1985-86 788 in 1988-89 782 in 1986-87 706 in 2004-05

HIGHEST ASSIST AVERAGE PER GAME

25.9 in 1972-73 (855 assists in 33 games) (ACC Record)

MOST BLOCKED SHOTS

219 in 1993-94 188 in 1997-98 184 in 2000-01 178 in 1999-2000 177 in 1994-95



Steve Hale and Carolina shot an ACCrecord 55.9 percent as a team in 1985-86.

MOST STEALS

362 in 2004-05 357 in 1992-93 356 in 1976-77 319 in 1986-87 315 in 1990-91

MOST PERSONAL FOULS

699 in 1974-75 684 in 1976-77

MOST GAMES PLAYED 38 in 1992-93 (34-4)

38 in 1997-98 (34-4) 38 in 2006-07 (31-8) 37 in 1980-81 (29-8) 37 in 1988-89 (29-8) 37 in 2004-05 (33-4) 36 in 1982-83 (28-8) 36 in 1984-85 (27-9) 36 in 1986-87 (32-4)

36 in 1999-2000 (22-14)

MOST VICTORIES

34 in 1992-93 (34-4) 34 in 1997-98 (34-4) 33 in 2004-05 (33-4) 32 in 1956-57 (32-0) 32 in 1981-82 (32-2) 32 in 1986-87 (32-4) 31 in 2006-07 (31-7) 30 in 1945-46 (30-5)

MOST WINS WITHOUT A LOSS (1 SEASON)

32 in 1956-57

(Ties NCAA Record with Indiana, 1975-76)

MOST CONSECUTIVE VICTORIES

37 (All 32 games in 1956-57 and first five games in 1957-58) (ACC Record)

MOST LOSSES


20 in 2001-02 (8-20) 16 in 2002-03 (19-16) 15 in 1950-51 (12-15) 15 in 1951-52 (12-15) 14 in 1999-00 (22-14)











Eric Montross and Carolina grabbed a school-record 32 offensive rebounds against Pittsburgh on Dec. 20, 1993.

FEWEST POINTS SCORED BY AN OPPONENT

5 by Durham YMCA, Dec. 1, 1927

5 by Hampden-Sydney, Jan. 15, 1927 (64-5)

(42-6)

(45-7)

233 vs. Wake Forest, Dec. 20,

231 vs. Kentucky, Dec. 27,

220 vs. Loyola Marymount, Mar. 19. 1988 (123-97)

219 vs. Tulane, Feb. 14, 1976 (113-106)

214 vs. Dartmouth, Dec. 5, 1972

(118-93)

SINGLE-GAME RECORDS

MOST POINTS SCORED

129 vs. VMI, Dec. 17, 1994 (129-89) 129 vs. Manhattan, Dec. 27, 1985 (129-45)

128 vs. Dartmouth, Dec. 5, 1972 (128-86)

127 vs. Richmond, Dec. 8, 1965 (127-76)

127 vs. Rice, Dec. 2, 1971 (127-69)

MOST POINTS SCORED IN A HALF

77 vs. VMI, Dec. 17, 1994 (1st half: 77-42)

LARGEST HALFTIME LEAD

47 vs. Florida Atlantic, Dec. 19, 2006 (65-18)

LARGEST MARGIN OF VICTORY

84 vs. Manhattan, Dec. 27, 1985 (129-45) (ACC Record)

69 vs. Davidson, Feb. 7, 1945 (89-20)

68 vs. The Citadel, Feb. 18, 1991 (118-50)

65 vs. Florida Southern, Dec. 1, 1969 (112-47)

63 vs. Greensboro YMCA, Jan. 10, 1930 (88-25)

MOST POINTS SCORED IN A LOSS

114 vs. Wake Forest, Dec. 20, 2003 (114-119 3OT)

97 vs. West Virginia, Dec. 31, 1965 (97-102) 97 vs. Iowa, Jan. 7, 1989 (97-98)

96 vs. Duke, Jan. 3, 1975 (96-99)

96 vs. Wake Forest, Nov. 27, 1976 (96-97)

96 vs. Florida State, Feb. 27, 1992 (96-110)

LARGEST MARGIN OF DEFEAT

43 vs. Lynchburg Elks, Feb. 20, 1915 (20-63)

42 vs. Kentucky, Jan. 9, 1950 (44-86)

40 vs. NC State, Feb. 19, 1949 (39-79)

40 vs. Maryland, Feb. 22, 2003 (56-96)

39 vs. NC State, Feb. 3, 1948 (42-81)

MOST POINTS SCORED BY AN OPPONENT

119 by Wake Forest, Dec. 20, 2003 (119-114 3OT)

112 by Maryland, Jan. 9, 2002 (79-112)

110 by Kentucky, Dec. 27, 1989 (121-110)

110 by Florida State, Feb. 27, 1992 (96-110)

107 by Indiana, Dec. 12, 1964 (81-107)

107 by Wake Forest, Jan. 6, 1965 (85-107)

FEWEST POINTS SCORED

8 vs. NC State, Feb. 18, 1926 (8-17)

13 vs. Roanoke, Feb. 9, 1916 (13-45) 14 vs. Virginia Tech, Feb. 19, 1919 (14-37)

14 vs. Duke, Feb. 1, 1930 (14-36)

15 on several occasions

5 by Elon, Jan. 9, 1912 (36-5)

(40-5)

6 by Florida, Feb. 13, 1926

7 by Davidson, Feb. 22, 1929

MOST POINTS, BOTH TEAMS

2003 (114-119, 3OT)

1989 (121-110)

(128-96)

211 vs. Tulane, Dec. 23, 1977 (108-103)

211 vs. Iowa State, Dec. 1, 1990

FEWEST POINTS, BOTH TEAMS

24 vs. Elon, Jan. 11, 1915 (15-9)

25 vs. NC State, Feb. 18, 1926 (8-17)

29 vs. Davidson, Feb. 24, 1930 (19-10)

32 vs. Durham YMCA, Dec. 15, 1915 (18-14)

32 vs. NC State, Feb. 12, 1927 (19-13)

MOST FIELD GOALS MADE

57 vs. Manhattan, Dec. 27, 1985 (57 of 78)

MOST FIELD GOAL ATTEMPTS

100 vs. Virginia, Feb. 6, 1968

HIGHEST FIELD GOAL PERCENTAGE

.790 vs. Loyola Marymount, March 19, 1988 (49 of 62 attempts)

HIGHEST FIELD GOAL PERCENTAGE IN A HALF

.941 vs. Virginia, Jan. 7, 1978 (16 of 17, 2nd half) (NCAA Record)

MOST FREE THROWS MADE

43 vs. NC State, Jan. 15, 1957

MOST FREE THROW ATTEMPTS

59 vs. Clemson, Jan. 14, 1959

59 vs. Clemson, Jan. 28, 1998

HIGHEST FREE THROW PERCENTAGE

1.000 (last time: 12 of 12 at Georgia Tech, Jan. 29, 2000)

MOST THREE-POINT FIELD GOALS MADE

17 vs. Florida State, Jan. 25, 1995 (17 of 25) 16 vs. N.C. A & T, Dec. 27, 2001 (16 of 33)

14 vs. Clemson, March 11, 1983 (14 of 24)

14 vs. NC State, Feb. 6, 1991 (14 of 25)

14 vs. VMI, Dec. 17, 1994 (14 of 28)

14 vs. Florida State, Feb. 24, 1996 (14 of 31)

14 vs. Georgia Tech, Feb. 2, 2002 (14 of 31)

14 vs. Virginia, Jan. 29, 2005 (14 of 23)

MOST THREE-POINT FIELD GOAL ATTEMPTS

35 vs. Davidson, Jan. 8, 2003 (13 of 35)

34 vs. Hampton, Nov. 16, 2001 (6 of 34) 34 vs. Wake Forest, Feb. 2, 2003 (10 of 34)

34 vs. Clemson, Feb. 15, 2003 (12 of 34)

33 vs. N.C. A & T, Dec. 27, 2001 (16 of 33)

HIGHEST THREE-POINT FIELD GOAL PERCENTAGE

.889 vs. Stetson, Dec. 3, 1986 (8 of 9)

.875 vs. Texas, Dec. 5, 1992 (7 of 8) .857 vs. Virginia, Jan. 14, 1987 (6 of 7)

.833 vs. NC State, Jan. 5, 1994 (5 of 6)

.750 vs. Georgia Tech, Mar. 10, 1989 (6 of 8)

.750 vs. Florida State, Jan. 24, 1996 (6 of 8)

MOST REBOUNDS

73 vs. Tulane, Dec. 10, 1964

MOST OFFENSIVE REBOUNDS

32 vs. Pittsburgh, Dec. 20, 1993

MOST DEFENSIVE REBOUNDS

47 vs. Loyola Marymount, Mar. 19, 1988

MOST ASSISTS

41 vs. Manhattan, Dec. 27, 1985 (Tied NCAA Record)

MOST BLOCKED SHOTS 18 vs. Stanford, Dec. 20, 1985 (ACC Record)

MOST TURNOVERS 34 vs. NC State, Feb. 15, 1966

FEWEST TURNOVERS

2 vs. Fairfield, March 13, 1997

MOST TURNOVERS BY AN OPPONENT

40 by Tulane, Feb. 14, 1976

MOST PERSONAL FOULS

38 vs. NC State, Jan. 19, 1954

MOST OVERTIMES

4 vs. Tulane, Feb. 14, 1976 (113-106)

(Ties ACC Record)

3 vs. Michigan State, Mar. 22, 1957 (74-70)

3 vs. Kansas, Mar. 23, 1957 (54-53)

3 vs. Duke, Mar. 2, 1968 (86-87)

3 vs. Tulane, Nov. 30, 1982 (70-68)



Carolina hit 14 three-pointers vs. Virginia on Jan. 29, 2005.





SINGLE-GAME

	MOST POINTS SCORED (40 or more)
49	Bob Lewis vs. Florida State, Dec. 16, 1965
48	Billy Cunningham vs. Tulane, Dec. 10, 1964
47	Lennie Rosenbluth vs. Furman, Dec. 3, 1956
45	George Glamack vs. Clemson, Feb. 10, 1941
45	Lennie Rosenbluth at Clemson, Jan. 14, 1956
45	Lennie Rosenbluth vs. William & Mary, Feb. 7, 1956
45	Lennie Rosenbluth vs. Clemson, March 7, 1957, in Raleigh
43	Bob Lewis vs. Richmond, Dec. 8, 1965
43	Charles Scott vs. Wake Forest, Jan. 17, 1970
42	Shammond Williams at Georgia Tech, Feb. 8, 1998
41	Charles Scott vs. Virginia, March 5, 1970, in Charlotte
41	Kenny Smith at Clemson, Jan. 28, 1987
40	Lennie Rosenbluth at Duke, March 1, 1957
40	Billy Cunningham vs. Maryland, Jan. 13, 1964
40	Charles Scott vs. Duke, March 8, 1969, in Charlotte
40	Tyler Hansbrough vs. Georgia Tech, Feb. 15, 2006
	MOST POINTS SCORED — ACC REGULAR-SEASON
45	Lennie Rosenbluth at Clemson, Jan. 14, 1956

Lennie Rosenbluth at Clemson, Jan. 14, 1956

MOST POINTS SCORED — ACC TOURNAMENT

45 Lennie Rosenbluth vs. Clemson, quarterfinal, March 7, 1957, in Raleigh (ACC Record)

MOST POINTS SCORED — ACC CHAMPIONSHIP GAME

40 Charles Scott vs. Duke, March 8, 1969, in Charlotte (ACC Record)

MOST POINTS SCORED — NCAA TOURNAMENT

39	Lennie Rosenbluth vs. Canisius, March 15, 1957, East Regional semifi-
	nal in Philadelphia
39	Al Wood vs. Virginia, March 28, 1981, NCAA semifinal in Philadelphia

MOST POINTS SCORED — NCAA CHAMPIONSHIP GAME

James Worthy vs. Georgetown, March 29, 1982, in New Orleans

MOST POINTS SCORED — SMITH CENTER GAME

Tyler Hansbrough vs. Georgia Tech, Feb. 15, 2006

MOST POINTS SCORED — BY A FRESHMAN

40	Tyler Hansbrough vs. Georgia Tech, Feb. 15, 2006
31	Walter Davis vs. Duke, March 2, 1974
31	Mike O'Koren vs. UNLV, March 26, 1977, NCAA Final Four in Atlanta
31	J.R. Reid vs. NC State, Jan. 18, 1987

31 J.R. Reid vs. Notre Dame, NCAA East Regional semifinal in East Rutherford, N.J.

31 Antawn Jamison at Maryland, Jan. 6, 1996

28

40

SEASON

	MOST POINTS SCORED (600 or more)
895	Lennie Rosenbluth, 1956-57
822	Antawn Jamison, 1997-98
740	Bob Lewis, 1965-66
731	Charles Scott, 1969-70
721	Michael Jordan, 1982-83
717	Larry Miller, 1967-68
714	Charles Scott, 1968-69
707	Hubert Davis, 1991-92
700	Larry Miller, 1966-67
699	Tyler Hansbrough, 2006-07
690	Joseph Forte, 2000-01
687	Brad Daugherty, 1985-86
669	Al Wood, 1980-81
668	Antawn Jamison, 1996-97
652	Jerry Stackhouse, 1994-95
647	Sean May, 2004-05
637	Shammond Williams, 1997-98
625	Phil Ford, 1977-78
623	Brad Daugherty, 1984-85
623	Billy Cunningham, 1963-64
617	Phil Ford, 1976-77
614	Lennie Rosenbluth, 1955-56
609	Billy Cunningham, 1964-65
607	Michael Jordan, 1983-84
604	Robert McAdoo, 1971-72
600	Joseph Forte, 1999-00
600	Eric Montross, 1992-93

HIGHEST SCORING AVERAGE (20.0 points or more per game)

monzon oconmo Arzhere (2		
28.0	Lennie Rosenbluth, 1956-57	
27.4	Bob Lewis, 1965-66	
27.1	Charles Scott, 1969-70	
26.7	Lennie Rosenbluth, 1955-56	
26.0	Billy Cunningham, 1963-64	
25.5	Lennie Rosenbluth, 1954-55	
25.4	Billy Cunningham, 1964-65	
23.1	York Larese, 1960-61	
22.7	Billy Cunningham, 1962-63	
22.4	Larry Miller, 1967-68	
22.3	Charles Scott, 1968-69	
22.2	Antawn Jamison, 1997-98	
21.9	Larry Miller, 1966-67	
21.4	Hubert Davis, 1991-92	
21.3	Pete Brennan, 1957-58	
21.0	Bob Lewis, 1964-65	
20.9	Joseph Forte, 2000-01	
20.9	Larry Miller, 1965-66	
20.8	Phil Ford, 1977-78	
20.4	Doug Moe, 1960-61	
20.2	Brad Daugherty, 1985-86	



Lennie Rosenbluth, 1954-57

MOST POINTS IN A SEASON (by class)

Senior	895 by Lennie Rosenbluth, 1956-57
Junior	822 by Antawn Jamison, 1997-98
Sophomore	721 by Michael Jordan, 1982-83
Freshman	600 by Joseph Forte, 1999-00

Michael Jordan, 1982-83

Rashad McCants, 2003-04

20.0 20.0

1 /50

HIGHEST SCORING AVERAGE IN A SEASON (by class)

Senior	28.0 by Lennie Rosenbluth, 1956-57
Junior	27.4 by Bob Lewis, 1965-66
Sophomore	25.5 by Lennie Rosenbluth, 1954-55
Freshman	18.9 by Tyler Hansbrough, 2005-06

MOST POINTS BY TWO PLAYERS (same season) Antawn Jamison (822) and Shammond Williams (637), 1997-98

1,400	Antawn Jamison (022) and Ghammond Williams (037), 1997-90
1,414	Antawn Jamison (822) and Vince Carter (592), 1997-98
1,366	Lennie Rosenbluth (895) and Pete Brennan (471), 1956-57
1,314	Michael Jordan (721) and Sam Perkins (593), 1982-83
1,306	Lennie Rosenbluth (895) and Tommy Kearns (411), 1956-57
1,305	Bob Lewis (740) and Larry Miller (565), 1965-66
1,291	Charles Scott (714) and Bill Bunting (577), 1968-69
1,291	Larry Miller (700) and Bob Lewis (591), 1966-67

MOST POINTS BY THREE PLAYERS (same season)

2,051	Antawn Jamison (822), Shammond Williams (637) and Vince Carter
	(592), 1997-98
1 777	Lannia Rosenbluth (805) Peta Brannan (471) and Tommy Kearns (41

1956-57 1,768 Larry Miller (717), Charles Scott (562) and Rusty Clark (489), 1967-68

1,744 Jerry Stackhouse (652), Rasheed Wallace (566) and Donald Williams (526), 1994-95

1,738 Larry Miller (700), Bob Lewis (591) and Rusty Clark (447), 1966-67

HIGHEST SCORING AVERAGE BY TWO PLAYERS (same season)

48.3	Bob Lewis (27.4) and Larry Miller (20.9), 1965-66
46.4	Billy Cunningham (25.4) and Bob Lewis (21.0), 1964-65
125	Vork Larges (23.1) and Doug Mos (20.4), 1960-61

42.7 Lennie Rosenbluth (28.0) and Pete Brennan (14.7), 1956-57

41.1 Charles Scott (27.1) and Dennis Wuycik (14.0), 1969-70

HIGHEST SCORING AVERAGE BY THREE PLAYERS (same season)

58.1	Bob Lewis (27.4), Larry Miller (20.9) and Tom Gauntlett (9.8), 1965-66
55.8	Larry Miller (22.4), Charles Scott (17.6) and Rusty Clark (15.8), 1967-68
55.5	Lennie Rosenbluth (28.0), Pete Brennan (14.7) and Tommy Kearns (12.8), 1956-57
55.1	Billy Cunningham (25.4), Bob Lewis (21.0) and Ray Respess (8.7), 1964-65

55.1 York Larese (23.1), Doug Moe (20.4) and Jim Hudock (11.6), 1960-61

SIX PLAYERS IN DOUBLE FIGURES (same season)

1988-89 J.R. Reid (15.9), Kevin Madden (14.6), Steve Bucknall (13.1), Jeff Lebo (12.2), Rick Fox (11.5) and Scott Williams (11.4)

FIVE PLAYERS IN DOUBLE FIGURES (same season)

2004-05 Sean May (17.5), Rashad McCants (16.0), Jawad Williams (13.1), Raymond Felton (12.9) and Marvin Williams (11.3) 1994-95 Jerry Stackhouse (19.2), Rasheed Wallace (16.6), Donald Williams (15.5), Jeff McInnis (12.4) and Dante Calabria (10.5)









1986-87	Kenny Smith (16.9), Joe Wolf (15.2), J.R. Reid (14.7), Jeff Lebo (13.5)
	and Dave Popson (10.0)

- 1971-72 Robert McAdoo (19.5), Dennis Wuycik (18.0), George Karl (11.0), Bill Chamberlain (10.9) and Bobby Jones (10.2)
- 1958-59 York Larese (15.1), Lee Shaffer (13.2), Doug Moe (12.6), Harvey Salz (11.9) and Dick Kepley (10.6)

CAREER

MOST POINTS	SCORED I	(1.000	points	or more)

	MOST POINTS SCORED (1,000 points or more	.)
Rk.	Name (Years Played)		Total Points
1.	Phil Ford (1974-78)	(#10 in ACC history)	2,290
2.	Sam Perkins (1980-84)	(#20 in ACC history)	2,145
3.	Lennie Rosenbluth (1954-57)		2,045
4.	Al Wood (1977-81)		2,015
5.	Charles Scott (1967-70)		2,007
6.	Larry Miller (1965-68)		1,982
7.	Antawn Jamison (1995-98)		1,974
8.	Brad Daugherty (1982-86)		1,912
9.	Walter Davis (1973-77)		1,863
10.	Bobby Lewis (1964-67)		1,836
11.	Michael Jordan (1981-84)		1,788
12.	Mike O'Koren (1976-80)		1,765
13.	George Lynch (1989-93)		1,747
14.	Rashad McCants (2002-05)		1,721
15.	Billy Cunningham (1962-65)		1,709
16.	Rick Fox (1987-91)		1,703
17.	Kenny Smith (1983-87)		1,636
18.	Eric Montross (1990-94)		1,627
19.	Jawad Williams (2001-05)		1,626
20.	Hubert Davis (1988-92)		1,615
21.	Mitch Kupchak (1972-76)		1,611
22.	Jeff Lebo (1985-89)		1,567
23.	J.R. Reid (1986-89)		1,552
24.	Scott Williams (1986-90)		1,508
25.	Donald Williams (1991-95)		1,492
26.	Dennis Wuycik (1969-72)		1,469
27.	Jason Capel (1998-2002)		1,447
28.	Shammond Williams (1994-98)		1,445
29.	Brendan Haywood (1998-2001)		1,411
30.	Kris Lang (1998-2002)		1,392
31.	Rusty Clark (1966-69)		1,339
32.	Pete Brennan (1955-58)		1,332
33.	Al Lifson (1952-55)		1,322
34.	Kevin Madden (1985-90)		1,296
35.	George Karl (1970-73)		1,293
36.	Joseph Forte (1999-01)		1,290
37.	York Larese (1958-61)		1,287
38.	Tyler Hansbrough (2005-active)		1,286
39.	Vince Carter (1995-98)		1,267
40.	Bobby Jones (1971-74)		1,264
41.	Ed Cota (1996-2000)		1,261
42.	Raymond Felton (2002-05)		1,260
43.	Ademola Okulaja (1995-99)		1,254
44.	Joe Wolf (1983-87)		1,231
45.	James Worthy (1979-82)		1,219
46.	Sean May (2002-05)		1,213
47.	Jerry Vayda (1952-56)		1,187
48.	Matt Doherty (1980-84)		1,165
49.	Pete Chilcutt (1987-91)		1,150
50.	Jeff McInnis (1993-96)		1,128
51.	Brian Reese (1990-94)		1,113
52.	Dante Calabria (1992-96)		1,098
53.	Jerry Stackhouse (1993-95)		1,080
54.	Bill Bunting (1966-69)		1,069
55.	Lee Shaffer (1957-60)		1,053
56.	Lee Dedmon (1968-71)		1,019
57.	John "Hook" Dillon (1944-48)		1,021
58.	Vince Grimaldi (1950-53)		1,018
59.	Tommy LaGarde (1973-77)		1,007

HIGHEST SCORING AVERAGE (20.0 points per game or more)

П		izer econine Arzhaez (zeie	pointe per game er mere,
	26.9	Lennie Rosenbluth, 1954-57	(#3 in ACC history)
	24.8	Billy Cunningham, 1962-65	(#9 in ACC history)
	22.1	Bobby Lewis, 1964-67	(#14 in ACC history)
	22.1	Charles Scott, 1967-70	(#15 in ACC history)
	21.8	Larry Miller, 1965-68	(#18 in ACC history)

MISCELLANEOUS

MOST GAMES SCORING IN DOUBLE FIGURES (in a season)

36 Eric Montross, 1992-93 36 Antawn Jamison, 1997-98

MOST GAMES SCORING IN DOUBLE FIGURES (in a career)

Sam Perkins, 1980-84

118

MOST CONSECUTIVE GAMES SCORING IN DOUBLE FIGURES

64 Larry Miller (all 32 games in both 1966-67 and 1967-68) 52 Charles Scott (last 10 games in 1967-68, all 32 games in 1968-69 and first 10 games in 1969-70)

MOST POINTS IN A SEASON BY A FRESHMAN

600	Joseph Forte, 1999-2000
594	Rashad McCants, 2002-03
587	Tyler Hansbrough, 2005-06
550	Sam Perkins, 1980-81
545	Brandan Wright, 2006-07

HIGHEST SCORING AVERAGE AS A FRESHMAN

18.9	Tyler Hansbrough, 2005-06
17.0	Rashad McCants, 2002-03
16.7	Joseph Forte, 1999-2000
16.4	Phil Ford, 1974-75
15.1	Antawn Jamison, 1995-96

MOST POINTS IN FIRST GAME AS A FRESHMAN

28 Rashad McCants vs. Penn State in Preseason NIT, Nov. 18, 2002, in Chapel Hill

MOST DOUBLE-FIGURE GAMES TO START A FRESHMAN SEASON

Rashad McCants, 2002-03

DOUBLE-DOUBLES

MOST TIMES SCORING AND REBOUNDING IN DOUBLE FIGURES (same game)

		zzz i iconze (same game)
Season	22	Billy Cunningham, 1963-64
Career	60	Billy Cunningham, 1962-65
Consecutive	40	Billy Cunningham, 1963-65

AVERAGED A DOUBLE-DOUBLE (in the same season)

AVERAGED A	DOUBLE-DOUBLE (in the same season)
Sean May	17.5 points & 10.7 rebounds, 2004-05
Antawn Jamison	22.2 points & 10.5 rebounds, 1997-98
Mitch Kupchak	17.6 points & 11.3 rebounds, 1975-76
Mitch Kupchak	18.5 points & 10.8 rebounds, 1974-75
Bobby Jones	15.0 points & 10.5 rebounds, 1972-73
Robert McAdoo	19.5 points & 10.1 rebounds, 1971-72
Rusty Clark	15.8 points & 11.0 rebounds, 1967-68
Rusty Clark	13.9 points & 10.3 rebounds, 1966-67
Larry Miller	20.9 points & 10.3 rebounds, 1965-66
Billy Cunningham	25.4 points & 14.3 rebounds, 1964-65
Billy Cunningham	26.0 points & 15.8 rebounds, 1963-64
Billy Cunningham	22.7 points & 16.1 rebounds, 1962-63
Jim Hudock	14.9 points & 10.1 rebounds, 1961-62
Doug Moe	20.4 points & 14.0 rebounds, 1960-61
Lee Shaffer	18.2 points & 11.2 rebounds, 1959-60
Doug Moe	16.8 points & 11.3 rebounds, 1959-60
Pete Brennan	21.3 points & 11.7 rebounds, 1957-58
Pete Brennan	14.7 points & 10.4 rebounds, 1956-57
Lennie Rosenbluth	26.7 points & 11.5 rebounds, 1955-56
Lennie Rosenbluth	25.5 points & 11.7 rebounds, 1954-55

AVERAGED A DOUBLE-DOUBLE (in a career)

Sean May	15.8 points & 10.0 rebounds, 2002-05
Robert McAdoo	19.5 points & 10.1 rebounds, 1971-72
Rusty Clark	14.7 points & 10.2 rebounds, 1966-69
Billy Cunningham	24.8 points & 15.4 rebounds, 1962-65
Doug Moe	16.5 points & 10.6 rebounds, 1958-61
Pete Brennan	16.4 points & 10.5 rebounds, 1955-58
Lennie Rosenbluth	26.9 points & 10.4 rebounds, 1954-57







FIELD GOALS MADE

MOST FIELD GOALS MADE — GAME

- 21 Billy Cunningham vs. Tulane, Dec. 10, 1964 Lennie Rosenbluth vs. Furman, Dec. 4, 1956 20
 - MOST FIELD GOALS MADE ACC TOURNAMENT
- 19 Lennie Rosenbluth vs. Clemson, quarterfinal, March 7, 1957, in Raleigh (ACC Record)

MOST FIELD GOALS MADE — NCAA TOURNAMENT

16 Charles Scott vs. Drake, NCAA 3rd place, March 22, 1969, in Louisville, Ky.

MOST FIELD GOALS MADE — SMITH CENTER GAME

16 Antawn Jamison vs. Maryland, Feb. 14, 1998

MOST FIELD GOALS MADE — SEASON

316	Antawn Jamison, 1997-98	(#8 in ACC history)
305	Lennie Rosenbluth, 1956-57	(#10 in ACC history)
290	Charles Scott, 1968-69	

284 Brad Daugherty, 1985-86 Michael Jordan, 1982-83 282

281 Charles Scott, 1969-70 278 Larry Miller, 1966-67

Al Wood, 1980-81 274 270 Antawn Jamison, 1996-97

Larry Miller, 1967-68

MOST FIELD GOALS MADE — CAREER

Phil Ford, 1974-78 865 825 Al Wood, 1977-81

805 Charles Scott, 1967-70

Antawn Jamison, 1995-98 787

Sam Perkins, 1980-84 786

Larry Miller, 1965-68 765 760 Brad Daugherty, 1982-86

754 Walter Davis, 1973-77

721 Lennie Rosenbluth, 1954-57

Michael Jordan, 1981-84 720

MOST CONSECUTIVE FIELD GOALS MADE

16 Brad Daugherty (first 16 attempts in 1985-86 vs. UCLA and Iona)

MOST CONSECUTIVE FIELD GOALS MADE — GAME

13 Brad Daugherty vs. UCLA, Nov. 24, 1985

Scott Williams vs. Virginia, Jan. 13, 1990 12

FIELD GOALS ATTEMPTED

MOST FIELD GOALS ATTEMPTED — SEASON

631 Lennie Rosenbluth, 1956-57 611 Charles Scott, 1969-70

Charles Scott, 1968-69 577

Joseph Forte, 2000-01 558

Larry Miller, 1966-67 553

546 Antawn Jamison, 1997-98

545 Larry Miller, 1967-68

527 Michael Jordan, 1982-83

526 Billy Cunningham, 1963-64

522 Al Wood, 1980-81

MOST FIELD GOALS ATTEMPTED — CAREER

1,678 Charles Scott, 1967-70

1,640 Phil Ford, 1974-78

1,571 Lennie Rosenbluth, 1954-57

1,498 Larry Miller, 1965-68

1,474 Al Wood, 1977-81


1,420 Walter Davis, 1973-77

1,387 Billy Cunningham, 1962-65

1,369 George Lynch, 1989-93

1,364 Antawn Jamison, 1995-98

1,364 Sam Perkins, 1980-84



Larry Miller made the sixth-most field goals in Carolina history.

FIELD GOAL PERCENTAGE

HIGHEST FIELD GOAL PERCENTAGE — GAME (min. 10 made)

*1.000 Brad Daugherty vs. UCLA, Nov. 24, 1985 (13 of 13)

1.000 Scott Williams vs. Virginia, Jan. 13, 1990 (12 of 12)

1.000 Jeff McInnis vs. Cincinnati, Dec. 3, 1994, in Charlotte (10 of 10) (*ACC Record, Most FGs Made in a Perfect Game)

<u> HIGHEST FIELD GOAL PERCENTAGE — SEASON</u>

69.7	Brendan Haywood, 1999-2000 (191 of 274)	(ACC Record)
66.8	Bobby Jones, 1971-72 (127 of 190)	(#3 in ACC History)
65.4	Rasheed Wallace, 1994-95 (238 of 364)	(#6 in ACC History)
64.8	Brad Daugherty, 1985-86 (284 of 438)	(#8 in ACC History)
64.8	Brendan Haywood, 1998-99 (160 of 247)	
64.6	Brandan Wright, 2006-07 (228 of 353)	(ACC Freshman Record)

Brandan Wright, 2006-07 (228 of 353)

Mike O'Koren, 1977-78 (173 of 269) 64.3 62.6 Sam Perkins, 1980-81 (199 of 318)

Brad Daugherty, 1984-85 (238 of 381) 62.5

62.4 Antawn Jamison, 1995-96 (201 of 322) Eric Montross, 1992-93 (222 of 361)

HIGHEST FIELD GOAL PERCENTAGE — CAREER

(min. 100 made and two seasons played)

	IIIIIII 100 IIIaac a	1101 641	o scus	onia pi	uycu,
Rk.	Name (Years Played)	Mad	e Att.	Pct.	
1.	Brendan Haywood (1997-01)	541	849	63.7	(ACC record)
2.	Rasheed Wallace (1993-95)	377	594	63.5	(#2 in ACC history)
3.	Brad Daugherty (1982-86)	760	1,226	62.0	(#4 in ACC history)
4.	Bobby Jones (1971-74)	522	859	60.8	(#8 in ACC history)
5.	J.R. Reid (1986-89)	584	972	60.1	(#10 in ACC history)
6.	Warren Martin (1981-86)	256	431	59.4	
7.	Dennis Wuycik (1969-72)	519	880	59.0	(#15 in ACC history)
8.	Mitch Kupchak (1972-76)	651	1,110	58.9	(#19 in ACC history)
9.	Eric Montross (1990-94)	626	1,070	58.5	(#20 in ACC history)
10.	Tommy LaGarde (1973-77)	367	630	58.3	
11.	Kevin Madden (1985-90)	519	893	58.1	(#22 in ACC history)
12.	Antawn Jamison (1995-98)	787	1,364	57.7	
13.	Sam Perkins (1980-84)	786	1,364	57.6	
14.	Mike O'Koren (1976-80)	643	1,124	57.2	
15.	Tyler Hansbrough (2005-)	199	349	57.0	
16.	Dave Chadwick (1968-71)	179	315	56.8	
17.	Curtis Hunter (1982-87)	201	357	56.3	
18.	Al Wood (1977-81)	825	1,474	56.0	
19.	John Virgil (1976-80)	233	419	55.6	
20.	Scott Williams (1986-90)	595	1,080	55.1	
21.	Joe Wolf (1983-87)	511	928	55.1	
22.	Vince Carter (1995-98)	481	880	54.7	
23.	Charlie Shaffer (1961-64)	221	406	54.4	
24.	James Worthy (1979-82)	485	896	54.1	
25.	Bill Chamberlain (1969-72)	389	720	54.0	





><





THREE-POINT FIELD GOALS MADE

MOST THREE-POINTERS — GAME

- 8 Hubert Davis at Florida State, Feb. 27, 1992 Dante Calabria vs. Florida State, Jan. 25, 1995 8
- 8
- Jeff McInnis at Clemson, Feb. 14, 1996
- 8 Shammond Williams at Georgia Tech, Feb. 8, 1998
- 8 Raymond Felton at NC State, Jan. 26, 2003
- Rashad McCants vs. Clemson, March 2, 2004 8
- Jeff Lebo at Richmond, Nov. 28, 1987
- Hubert Davis vs. Florida State, Dec. 15, 1991 7

MOST THREE-POINTERS — ACC REGULAR SEASON GAME

- 8 Hubert Davis at Florida State, Feb. 27, 1992
 - Dante Calabria vs. Florida State, Jan. 25, 1995
- 8 8 Jeff McInnis at Clemson, Feb. 14, 1996
- Shammond Williams at Georgia Tech, Feb. 8, 1998 8
- 8 Raymond Felton at NC State, Jan. 26, 2003
- 8 Rashad McCants vs. Clemson, March 2, 2004

MOST THREE-POINTERS — ACC TOURNAMENT GAME

8 Jason Capel vs. Clemson, quarterfinal, March 9, 2001, in Atlanta

MOST THREE-POINTERS — NCAA TOURNAMENT GAME

6 Shammond Williams vs. UNC Charlotte, East Regional 2nd round, March 14, 1998, in Hartford, Conn.

MOST THREE-POINTERS — NCAA CHAMPIONSHIP GAME

5 Donald Williams vs. Michigan, April 5, 1993, in New Orleans

MOST THREE-POINTERS — SMITH CENTER GAME

- Dante Calabria vs. Florida State, Jan. 25, 1995 8 Rashad McCants vs. Clemson, March 2, 2004 8
- MOST CONSECUTIVE GAMES WITH A THREE-POINTER MADE 34 Rashad McCants (last 19 games in 2003-04 and first 15 in 2004-05)
 - Shammond Williams (last 27 games in 1996-97 and first seven in

34

- 34 Hubert Davis (last 21 games in 1990-91 and first 13 in 1991-92)
- 28 Kenny Smith (first 28 games in 1986-87)

MOST CONSECUTIVE THREE-POINTERS MADE

12 Raymond Felton, 2004-05

MOST THREE-POINTERS — SEASON

- 95 Shammond Williams, 1996-97
- Kenny Smith, 1986-87 87 87 Donald Williams, 1994-95
- Shammond Williams, 1997-98 86
- 85 Hubert Davis 1991-92
- 83 Donald Williams, 1992-93
- 78 Jeff Lebo, 1987-88
- Rashad McCants, 2003-04 78
- 77 Dante Calabria, 1995-96
- 72 Rashad McCants, 2002-03

MOST THREE-POINTERS — CAREER

- 233 Shammond Williams, 1994-98 (#21 in ACC history) (tied #23 in ACC history)
- Donald Williams, 1991-95 221 (tied #23 in ACC history)
- Rashad McCants. 2002-05 221 Jeff Lebo, 1985-89 211
- Hubert Davis, 1988-92 197
- 193 Dante Calabria, 1992-96
- Melvin Scott, 2001-05 183
- Raymond Felton, 2002-05 174
- Jason Capel, 1998-02 164
- 153 Rick Fox, 1987-91

THREE-POINT FIELD GOALS ATTEMPTED

MOST THREE-POINT ATTEMPTS — GAME

- 14 Shammond Williams vs. Maryland, Jan. 8, 1997
- Kenny Smith vs. SMU, Dec. 30, 1986 14
- 14 Jeff Lebo vs. Temple, Feb. 21, 1988
- 14 Jeff Lebo vs. Iowa, Jan. 7, 1989
- 14 Rick Fox vs. NC State, Feb. 6, 1991
- 14 Rashad McCants at Florida State, Jan. 22, 2004



Hubert Davis ranks fourth in ACC history in career three-point field goal percentage.

MOST THREE-POINT ATTEMPTS — SEASON

- 227 Shammond Williams, 1996-97
- 218 Donald Williams, 1994-95
- 215 Shammond Williams, 1997-98
- Kenny Smith, 1986-87 213
- 199 Donald Williams, 1992-93
- Hubert Davis, 1991-92 198
- 196 Rick Fox, 1990-91
- 195 Dante Calabria, 1995-96
- 193 Raymond Felton, 2002-03
- 191 Rashad McCants, 2003-04

MOST THREE-POINT ATTEMPTS — CAREER

- 578 Shammond Williams, 1994-98
- 572 Donald Williams, 1991-95
- Rashad McCants, 2002-05 533
- 498 Melvin Scott, 2001-05
- 493 Jeff Lebo, 1985-89
- Dante Calabria, 1992-96 469
- 464 Raymond Felton, 2002-05 453 Hubert Davis, 1988-92
- 437 Jason Capel, 1998-02
- 394 Rick Fox, 1987-91

THREE-POINT FIELD GOAL PERCENTAGE

HIGHEST THREE-POINT FG PCT. — GAME (min. 5 made)

- 1 000 Hubert Davis at Alabama, Nov. 30, 1989 (5 of 5)
- Hubert Davis vs. Eastern Michigan, March 22, 1991, in East Rutherford, 1.000 N.J. (5 of 5)
- Jim Braddock vs. Rutgers, Jan. 5, 1983 (6 of 7), in Greensboro 85.7
- 85.7 Michael Jordan vs. Georgia Tech, Jan. 29, 1983 (6 of 7), in Greensboro
- Dante Calabria vs. VMI, Dec. 17, 1994 (6 of 7) 85.7

HIGHEST THREE-POINT FG PCT. — SEASON (min. 50 made)

- 49.6 Dante Calabria, 1994-95 (66 of 133) Hubert Davis, 1990-91 (64 of 131) 48.9
- Jeff Lebo, 1987-88 (78 of 168) 46 4
- Jim Braddock, 1982-83 (43 of 93) 46 2
- Jeff Lebo, 1986-87 (67 of 149) 45.0
- 44.7 Michael Jordan, 1982-83 (34 of 76)
- Wes Miller, 2005-06 (64 of 145) 44.1
- 44.0 Raymond Felton, 2004-05 (70 of 159)
- Rick Fox. 1989-90 (70 of 160) 438
- Ademola Okulaja, 1998-99 (59 of 137) 43.1

HIGHEST THREE-POINT FG PCT. — CAREER (min. 100 made)

(#4 in ACC history)

(#6 in ACC history)

(#13 in ACC history)

(#16 in ACC history)

(#23 in ACC history)

- Hubert Davis, 1988-92 (197 of 453) 43.5 Jeff Lebo. 1985-89 (211 of 493) 42.8
- Reyshawn Terry, 2003-07 (103 of 246) 419
- 41.5 Rashad McCants, 2002-05 (221 of 533)
- 41.2 Dante Calabria, 1992-96 (193 of 469)
- 40.3 Shammond Williams, 1994-98 (233 of 578)
- Jeff McInnis, 1993-96 (138 of 348)
- 39.7 38.8 Rick Fox, 1987-91 (153 of 394)
- Donald Williams, 1991-95 (221 of 572) 38.6
- Jason Capel, 1998-02 (164 of 437) 37.5
- Raymond Felton, 2002-05 (174 of 464) 37.5

17

184

376





FREE THROWS MADE

MOST FREE THROWS MADE — GAME

York Larese vs. Duke, Dec. 29, 1959, in Raleigh (Ties ACC Record)

MOST FREE THROWS MADE — ACC TOURNAMENT GAME

Charles Scott vs. Virginia, quarterfinal, March 5, 1970, (ACC Record) in Charlotte

MOST FREE THROWS MADE — NCAA TOURNAMENT GAME

14 Tommy Kearns vs. Syracuse, East final, March 16, 1957, in Philadelphia

MOST FREE THROWS MADE — SMITH CENTER GAME

- 14 Tyler Hansbrough vs. NC State, Jan. 7, 2006
- 14 Tyler Hansbrough vs. Georgia Tech, Feb. 15, 2006
- 14 Tyler Hansbrough vs. Georgia Tech, Jan. 20, 2007 14
 - Tyler Hansbrough vs. Virginia Tech, Feb. 13, 2007

MOST CONSECUTIVE FREE THROWS MADE

41 Jeff Lebo (from Jan. 3 to March 12, 1989)

MOST FREE THROWS MADE - SEASON

	MOST I KEE TIIKONS MAD	L — SLASON
285	Lennie Rosenbluth, 1956-57	(#2 in ACC history)
242	Tyler Hansbrough, 2006-07	(#5 in ACC history)
222	Bobby Lewis, 1965-66	(#10 in ACC history)
214	Pete Brennan, 1957-58	
191	Sean May, 2004-05	
189	Lennie Rosenbluth, 1954-55	
187	Tyler Hansbrough, 2005-06	
185	Pete Brennan, 1956-57	
185	Jerry Stackhouse, 1994-95	

MOST FREE THROWS MADE — CAREER

603	Lennie Rosenbluth, 1954-5
561	Sam Perkins, 1980-84
560	Phil Ford, 1974-78
512	Bobby Lewis, 1964-67
506	Pete Brennan, 1955-58
479	Mike O'Koren, 1976-80
452	Larry Miller, 1965-68
431	Dennis Wuycik, 1969-72

Antawn Jamison, 1997-98

- 429 Tyler Hansbrough, 2005-
- 397 Charles Scott, 1967-70
- Billy Cunningham, 1962-65 397

FREE THROWS ATTEMPTED

MOST FREE THROWS ATTEMPTED — GAME

24 Lennie Rosenbluth at Clemson, Jan. 14, 1956 24 Billy Cunningham vs. Maryland, Jan. 13, 1964

MOST FREE THROWS ATTEMPTED — ACC TOURNAMENT GAME

Charles Scott vs. Virginia (made 17), quarterfinal, March 5, 1970, 21 in Charlotte

MOST FREE THROWS ATTEMPTED — NCAA TOURNAMENT GAME

Tommy Kearns vs. Syracuse, East Regional final, March 16, 1957, in Philadelphia

MOST FREE THROWS ATTEMPTED — SEASON


0.0	2011110 1 100011014111, 1000 01
315	Tyler Hansbrough, 2006-07
291	Pete Brennan, 1957-58
276	Antawn Jamison 1997-98

Lennie Rosenbluth 1956-57

- Bobby Lewis, 1965-66 274
- 262 Pete Brennan, 1956-57
- 260 Jerry Stackhouse, 1994-95
- 256 Larry Miller, 1967-68
- Tyler Hansbrough, 2005-06 253
- 252 Sean May, 2004-05

MOST FREE THROWS ATTEMPTED — CAREER

- 815 Lennie Rosenbluth, 1954-57 Pete Brennan, 1955-58 715
- 705 Sam Perkins, 1980-84
- Phil Ford, 1974-78 693
- Larry Miller, 1965-68 661
- 660 Mike O'Koren, 1976-80
- Bobby Lewis, 1964-67 660



Shammond Williams holds school records in free throw percentage in a season and a career.

635	Antawn Jamison, 1995-98
633	Billy Cunningham, 1962-65

Eric Montross, 1990-94 601

FREE THROW PERCENTAGE

HIGHEST FT PERCENTAGE — GAME (min. 15 made)

York Larese vs. Duke, Dec. 29, 1959 (21 of 21), in Raleigh (ACC Record) 1.000 1.000 Phil Ford at NC State, Feb. 24, 1976 (16 of 16)

HIGHEST FT PERCENTAGE — SEASON (min. 75 made)

91.1	Shammond Williams, 1997-98 (133 of 146)	(#5 in ACC History)
87.8	Jeff Lebo, 1987-88 (86 of 98)	
07 G	Stave Hala 1004 05 (05 of 07)	

- 87.1 Darrell Elston, 1973-74 (81 of 93)
- 86.8 York Larese, 1959-60 (131 of 151)
- Kenny Smith, 1984-85 (98 of 114) 86.0
- 85.8
- Dennis Wuycik, 1970-71 (169 of 197) Sam Perkins, 1983-84 (155 of 181) 85.6
- Jason Capel, 1998-99 (76 of 89) 85.4
- 85.3 Joseph Forte, 2000-01 (133 of 156)
- 85.3 Phil Ford, 1976-77 (157 of 184)

HIGHEST FT PERCENTAGE -		— CAREER		(min. 100 made)	
Rk.	Name (Years Played)	Made	Att.	Pct.	
1.	Shammond Williams (1994-98)	292	344	84.9	(#13 in ACC history)
2.	Marvin Williams (2004-05)	138	163	84.7	
3.	Jeff Lebo (1985-89)	308	367	83.9	(#17 in ACC history)
4.	Jim Braddock (1979-83)	106	127	83.5	
5.	Dennis Wuycik (1969-72)	431	517	83.4	(#21 in ACC history)
6.	Darrell Elston (1971-74)	125	150	83.3	
7.	Ed Stahl (1972-75)	124	149	83.2	
8.	Ranzino Smith (1984-88)	136	165	82.4	
9.	Jason Capel (1998-02)	377	458	82.3	
	Kenny Smith (1983-87)	293	356	82.3	
11.	Hubert Davis (1989-92)	304	371	81.9	
12.	Steve Hale (1982-86)	230	283	81.3	
13.	Joseph Forte (1999-01)	221	273	81.0	
14.	Phil Ford (1974-78)	560	693	80.8	
15.	York Larese (1958-61)	351	441	79.6	
16.	Sam Perkins (1980-84)	561	705	79.6	
17.	Larry Brown (1960-63)	221	282	78.4	
18.	Tony Radovich (1952-56)	216	276	78.3	
19.	Ray Respess (1962-65)	110	141	78.0	
20.	George Karl (1970-73)	305	391	78.0	
21.	Bobby Lewis (1964-67)	512	660	77.6	
22.	Pat Sullivan (1990-95)	120	155	77.4	
23.	Walter Davis (1973-77)	355	459	77.3	
24.	Lee Shaffer (1957-60)	253	330	76.7	
25.	Joe Wolf (1983-87)	186	243	76.5	









SINGLE-GAME

MOST REBOUNDS — GAME				
30	Rusty Clark vs. Maryland, Feb. 21, 1968	(#4 in ACC history)		
28	Billy Cunningham vs. Maryland, Jan. 13, 1964	(#7 in ACC history)		
27	Billy Cunningham vs. Clemson, Feb. 16, 1963	(#10 in ACC history)		
25	Lennie Rosenbluth vs. South Carolina, Dec. 9, 1954	(#12 in ACC history)		
25	Lennie Rosenbluth vs. Virginia, Jan. 11, 1955	(#12 in ACC history)		
25	Billy Cunningham vs. Tulane, Dec. 10, 1964	(#12 in ACC history)		

<u>MOST REBOUNDS — ACC REGULAR SEASON GAME</u>

30 Rusty Clark vs. Maryland, Feb. 21, 1968

MOST REBOUNDS — ACC TOURNAMENT GAME

21 Lee Shaffer vs. Clemson, quarterfinal, March 5, 1959, in Raleigh

MOST REBOUNDS — ACC CHAMPIONSHIP GAME

19 Pete Brennan vs. South Carolina, March 9, 1957, in Raleigh

MOST REBOUNDS — NCAA TOURNAMENT GAME

- 19 Lennie Rosenbluth vs. Yale, East 1st round, March 12, 1957, in New York City
- 19 Robert McAdoo vs. Louisville, NCAA 3rd place, March 25, 1972,

MOST REBOUNDS — GAME (by a guard)

Joseph Forte at Duke, Feb. 1, 2001 16

MOST REBOUNDS — SMITH CENTER GAME

- Sean May vs. Duke, March 6, 2005 24
- 21 Sean May vs. Akron, Dec. 14, 2003
- 21 Sean May vs. Duke, Feb. 5, 2004
- 19 Sean May vs. Kentucky, Dec. 4, 2004
- Ademola Okulaja vs. FIU, Preseason NIT 1st Round, Nov. 16, 1998 17 17
 - Tyler Hansbrough vs. Duke, March 4, 2007

MOST REBOUNDS — GAME (by a freshman)

20 Antawn Jamison at Virginia, Jan. 17, 1996

SEASON

MOST REBOUNDS — SEASON (300 or more)

397	Sean May, 2004-05
389	Antawn Jamison, 1997-98
379	Billy Cunningham, 1963-64
365	George Lynch, 1992-93
349	Brad Daugherty, 1984-85
348	Bobby Jones, 1972-73
344	Billy Cunningham, 1964-65
341	Rusty Clark, 1967-68
339	Billy Cunningham, 1962-63
334	Mitch Kupchak, 1974-75
332	Pete Brennan, 1956-57
330	Sam Perkins, 1982-83
330	Rusty Clark, 1966-67

- Antawn Jamison, 1996-97 329
- Doug Moe, 1960-61 321
- 316 Mitch Kupchak, 1975-76
- 312 Robert McAdoo, 1971-72
- 309 Antawn Jamison, 1995-96
- 306 Brad Daugherty, 1985-86
- 303 Pete Brennan, 1957-58
- 301 James Worthy, 1980-81
- Tyler Hansbrough, 2006-07 301

<u> HIGHEST REBOUNDING AVERAGE PER GAME — SEASON</u>

- *16.1 Billy Cunningham, 1962-63 (339 reb. in 21 games) (#5 in ACC history) Billy Cunningham, 1963-64 (#7 in ACC history) 15.8 Billy Cunningham, 1964-65 14.3
- Doug Moe, 1960-61 14.0
- 11.7 Lennie Rosenbluth, 1954-55
- 11.7 Pete Brennan, 1957-58
- Bud Maddie, 1952-53 11.6
- Lennie Rosenbluth, 1955-56 11.5
- Mitch Kupchak, 1975-76 11.3
- Doug Moe, 1959-60 11.3
- (*ACC Sophomore Record)



George Lynch is second in Carolina history in career rebounds.

CAREER

MOST	REBOUNDS	- CAREER	(700	or more)

1,167	Sam Perkins, 1980-84	(#11 in ACC history)
1,097	George Lynch, 1989-93	(#16 in ACC history)
1,062	Billy Cunningham, 1962-65	(#20 in ACC history)
1,027	Antawn Jamison, 1995-98	(#23 in ACC history)
1,006	Mitch Kupchak, 1972-76	(#24 in ACC history)
1,003	Brad Daugherty, 1982-86	(tied #25 in ACC history)
941	Eric Montross, 1990-94	
929	Rusty Clark, 1966-69	

- 890 Ademola Okulaja, 1995-99 861 Scott Williams, 1986-90
- Pete Brennan, 1955-58 854
- 839 Brendan Haywood, 1997-01
- Larry Miller, 1965-68 834
- 817 Bobby Jones, 1971-74
- 815 Mike O'Koren, 1976-80
- 807 Jason Capel, 1998-02
- Lennie Rosenbluth, 1954-57 790
- Sean May, 2002-05 771
- 766 Pete Chilcutt, 1987-91
- 731 J.R. Reid, 1986-89
- 729 Lee Dedmon, 1968-71

HIGHEST REBOUNDING AVERAGE PER GAME — CAREER

15.4	Billy Cunningham, 1962-65 (1,062 reb. in 69 games)	(#3 in ACC history)
10.6	Doug Moe, 1958-61	(#25 in ACC history)
10.5	Pete Brennan, 1955-58	

- 10.4 Lennie Rosenbluth, 1954-57
- 10.2 Rusty Clark, 1966-69
- 10.0
- Bud Maddie, 1953-54
- 10.0 Sean May, 2002-05 Antawn Jamison, 1995-98 9.9
- 9.2 Larry Miller, 1965-68
- Bobby Jones, 1971-74 89

DOUBLE-DIGIT REBOUNDING GAMES

MOST GAMES REBOUNDING IN DOUBLE-FIGURES — SEASON

22 Billy Cunningham, 1963-64

MOST GAMES REBOUNDING IN DOUBLE-FIGURES — CAREER

61 Billy Cunningham, 1962-65

CONSECUTIVE GAMES REBOUNDING IN DOUBLE-FIGURES

40 Billy Cunningham (last 20 games in 1962-63 and first 20 games in 1963-64)



SINGLE-GAME

MOST ASSISTS — SINGLE GAME

- Raymond Felton vs. George Mason, Dec. 7, 2003
- 17 Jeff Lebo vs. UT Chattanooga, Nov. 18, 1988
- Ed Cota vs. UNLV, Dec. 4, 1999, in Charlotte 17
- 14 Phil Ford vs. Howard, Jan. 11, 1975
- 14 Phil Ford vs. Brigham Young, Dec. 20, 1976
- 14 Phil Ford at NC State, Feb. 23, 1977
- Ed Cota vs. Appalachian State, Jan. 17, 1998 14
- Ed Cota vs. Florida State, Jan. 24, 1998 14
- Raymond Felton vs. Wyoming, March 24, 2003, NIT 14

MOST ASSISTS — ACC REGULAR-SEASON GAME

- 14 Phil Ford at NC State, Feb. 23, 1977
- Ed Cota vs. Florida State, Jan. 24, 1998 14

MOST ASSISTS — ACC TOURNAMENT GAME

13 Larry Brown vs. South Carolina, quarterfinal, Feb. 28, 1963, in Raleigh (Ties ACC Record)

MOST ASSISTS — NCAA TOURNAMENT GAME

12 Kenny Smith vs. Notre Dame, 1987 East Regional semifinal, March 19, 1987, in East Rutherford, N.J.

MOST ASSISTS — SMITH CENTER GAME

- Raymond Felton vs. George Mason, Dec. 7, 2003 18
- Jeff Lebo vs. UT Chattanooga, Preseason NIT 1st round, Nov. 18, 1988 17

<u> MOST ASSISTS BY A FRESHMAN — GAME</u>

14 Raymond Felton vs. Wyoming, March 24, 2003, NIT

MOST ASSISTS IN FIRST GAME AS A FRESHMAN

10 Raymond Felton vs. Penn State, Nov. 18, 2002, Preseason NIT

SEASON

MOST ASSISTS — SINGLE SEASON (#7 in ACC history)

284	Ed Cota, 1999-20	JUU
274	Ed Cata 1007 00	

- Ed Cota, 1997-98
- Raymond Felton, 2004-05 249
- 238 Ed Cota, 1998-99
- 236 Raymond Felton, 2002-03
- Kenny Smith, 1984-85 235
- 234 Ed Cota, 1996-97 217 King Rice, 1989-90
- 217 Phil Ford, 1975-76
- 213 Jimmy Black, 1981-82
- Raymond Felton, 2003-04 213
- Ty Lawson, 2006-07 213

<u> HIGHEST ASSIST AVERAGE PER GAME — SINGLE SEASON</u>

- Ed Cota, 1999-2000 (284 assists in 35 games) 8.1
- (#8 in ACC history)

(#9 in ACC history)

- Ed Cota, 1998-99 7.44
- 7.41 Ed Cota. 1997-98
- Raymond Felton, 2003-04 7.1 7.0 Phil Ford, 1975-76

Jeff McInnis, 1993-96

Walter Davis, 1973-77

George Karl, 1970-73

Steve Bucknall, 1985-89

John Kuester, 1973-77

Mike O'Koren, 1976-80

Shammond Williams, 1994-98

435

409

399

394

382


370

348

CAREER

	MOST ASSISTS — CAREER (300 or more)					
1,030	Ed Cota, 1996-2000	(#3 in NCAA and ACC history)				
768	Kenny Smith, 1983-87	(#8 in ACC history)				
753	Phil Ford, 1974-78	(#10 in ACC history)				
698	Raymond Felton, 2002-05	(#13 in ACC history)				
637	Derrick Phelps, 1990-94	(#20 in ACC history)				
629	King Rice, 1987-91	(#21 in ACC history)				
580	Jeff Lebo, 1985-89	(#25 in ACC history)				
525	Jimmy Black, 1978-82					
503	Steve Hale, 1982-86					
446	Matt Doherty, 1980-84					





Ed Cota holds numerous Carolina assist records. He led Carolina to Final Four appearances in 1997, 1998 and 2000.

- 336 Dante Calabria, 1992-96
- 329 Jason Capel, 1998-02
- 327 Ademola Okulaja, 1995-99
- 323 Rick Fox, 1987-91

HIGHEST ASSIST AVERAGE PER GAME — CAREER

- 7.5 (#3 in ACC history) Ed Cota, 1996-2000 (1,030 assists in 138 games) 6.9 Raymond Felton, 2002-05 (#7 in ACC history) 6.1 Phil Ford, 1974-78 (#12 in ACC history) Kenny Smith, 1983-87 (#14 in ACC history) 6 1
- 5.6 Ty Lawson, 2006-07
- 5.2 Larry Brown, 1960-63
- Derrick Phelps, 1990-94 4.8
- 4.5 King Rice, 1987-91
- 4.4 Jeff McInnis, 1993-96
- Jeff Lebo, 1985-89

MISCELLANEOUS

<u> MOST GAMES WITH 10 OR MORE ASSISTS — SEASON</u>

- 12 Ed Cota, 1997-98
- 9 Phil Ford, 1975-76

MOST GAMES WITH 10 OR MORE ASSISTS — CAREER

- 32 Ed Cota, 1996-00
- 17 Raymond Felton, 2002-05
- 16 Phil Ford, 1974-78
- Kenny Smith, 1983-87 13
- 10 Jeff McInnis, 1993-96

MOST ASSISTS IN THREE CONSECUTIVE GAMES

41 Ed Cota vs. Appalachian State (14), at NC State (13) and vs. Florida State (14), 1997-98

MOST ASSISTS — BY A FRESMAN

- Raymond Felton, 2002-03 236
- Ed Cota, 1996-97 234

<u>HIGHEST ASSIST AVERAGE — BY A FRESHMAN</u>

- 6.9 Ed Cota, 1996-97
- Raymond Felton, 2002-03 6.7

HIGHEST ASSIST-TURNOVER RATIO — SEASON (min. 200 assists)

- 2.72 King Rice, 1990-91 (207 assists, 76 turnovers)
- 2.57 Ty Lawson, 2006-07 (213 assissts, 83 turnovers)
- 2.47 Ed Cota, 1999-2000 (284 assists, 115 turnovers)
- 2.45 Jimmy Black, 1981-82 (213 assists, 87 turnovers)
- 2 42 Ed Cota, 1997-98 (274 assists, 113 turnovers)









Andrew Cline/Daily Tar Heel

SINGLE-GAME

MOST STEALS — SINGLE GAME

- Derrick Phelps at Georgia Tech, Feb. 2, 1992
- 8 Derrick Phelps vs. Central Florida, Dec. 7, 1991
- Dudley Bradley vs. Oregon State, Nov. 30, 1977 8
- Tyler Hansbrough vs. UNC Asheville, Dec. 28, 2005 8
- Dudley Bradley vs. Wake Forest, Dec. 1, 1978, in Greensboro
- Dudley Bradley vs. Duke, March 3, 1979, in Greensboro
- Jimmy Black vs. Tulsa, Dec. 3, 1981
- Derrick Phelps vs. Houston, Dec. 13, 1992
- Derrick Phelps vs. Cornell, Jan. 4, 1993
- George Lynch vs. Florida State, Jan. 27, 1993 7
- Derrick Phelps vs. Maryland, Feb. 10, 1994

MOST STEALS — ACC REGULAR SEASON GAME

9 Derrick Phelps at Georgia Tech, Feb. 2, 1992

MOST STEALS — ACC TOURNAMENT GAME

Dudley Bradley vs. Duke, championship, March 3, 1979, in Greensboro

MOST STEALS — NCAA TOURNAMENT GAME

6 George Lynch vs. Cincinnati, East Regional final, March 28, 1993, in East Rutherford, N.J.

MOST STEALS — SMITH CENTER GAME

- Derrick Phelps vs. Central Florida, Dec. 7, 1991 8
- 8 Tyler Hansbrough vs. UNC Asheville, Dec. 28, 2005

SEASON

MOST STEALS — SINGLE SEASON

(#2 in ACC history)

(#11 in ACC history)

(#13 in ACC history)

- 97 Dudley Bradley, 1978-79
- 89 George Lynch, 1992-93

7

- 82 Derrick Phelps, 1992-93 78 Derrick Phelps, 1991-92
- 78 Michael Jordan, 1982-83
- 78 Walter Davis, 1976-77
- Raymond Felton, 2004-05 72 Walter Davis, 1975-76
- 71 70 Rick Fox, 1990-91
- 67
- Joseph Forte, 2000-01

CAREER


MOST STEALS — CAREER

- 247 Derrick Phelps, 1990-94
- 241 George Lynch, 1989-93
- Rick Fox, 1987-91 197 Kenny Smith, 1983-87 195
- 192 Ed Cota, 1997-00
- 192 Raymond Felton, 2002-05
- Dudley Bradley, 1975-79 190
- Mike O'Koren, 1976-80 183
- Ademola Okulaja, 1995-99 175
- 175 Jimmy Black, 1978-82



Derrick Phelps stifled Cincinnati's Nick Van Exel during the 1993 NCAA Tournament regional final. Phelps holds Carolina records for steals in a game and a career.

Jim Morton



George Lynch ranks second in Carolina history in steals.

(#9 in ACC history)

(#9 in ACC history)

(#13 in ACC history)

(Tied #24 in ACC history)










Sam Perkins blocked 245 career shots, 13th in ACC history.

Tom Copeland/Greensboro News & Record



Brendan Haywood blocked 304 shots in his Tar Heel career, the ninth-highest total in ACC history. He holds UNC records for blocks in a game, a season and a career.

SINGLE-GAME

MOST BLOCKED SHOTS — SINGLE GAME

- 10 Brendan Haywood vs. Miami (Fla.), Dec. 4, 2000
- Warren Martin vs. Stanford, Dec. 20, 1985

MOST BLOCKED SHOTS — ACC REGULAR-SEASON GAME

8 Warren Martin vs. NC State, Jan. 16, 1985

MOST BLOCKED SHOTS — ACC TOURNAMENT GAME

6 Eric Montross vs. Florida State, quarterfinal, March 11, 1994, in Charlotte

MOST BLOCKED SHOTS — NCAA TOURNAMENT GAME

- 6 Warren Martin vs. Middle Tennessee State, Southeast Regional 1st round, March 14, 1985, South Bend, Ind.
- 6 Rasheed Wallace vs. Georgetown, Southeast Regional semifinal, March 23, 1995, in Birmingham, Ala.

MOST BLOCKED SHOTS — SMITH CENTER GAME

10 Brendan Haywood vs. Miami (Fla.), Dec. 4, 2000

SEASON

MOST BLOCKED SHOTS — SINGLE SEASON

- 120 Brendan Haywood, 2000-01
- Rasheed Wallace, 1994-95 91
- Brendan Haywood, 1999-00
- Warren Martin, 1985-86 81
- Warren Martin, 1984-85 81
- 67 Sam Perkins, 1980-81 65 Sam Perkins, 1982-83
- Brandan Wright, 2006-07 65
- Rasheed Wallace, 1993-94 63
- Kevin Salvadori, 1991-92 63

CAREER

MOST BLOCKED SHOTS — CAREER

- Brendan Haywood, 1997-01 304
- 245 Sam Perkins, 1980-84
- Warren Martin, 1981-86 190 Kevin Salvadori, 1990-94 174
- 169
- Eric Montross, 1990-94
- Scott Williams, 1986-90 161 156
- Rasheed Wallace, 1993-95 146 Brad Daugherty, 1982-86
- 132 Serge Zwikker, 1993-97
- James Worthy, 1979-82



Warren Martin (right) and Brad Daugherty (left) both rank in the top 10 in school history in blocks.









GAMES PLAYED

MOST GAMES PLAYED — SINGLE SEASON

- 38 George Lynch, Eric Montross, Henrik Rodl, Kevin Salvadori, Pat Sullivan in
- 38 Vince Carter, Brendan Haywood, Makhtar Ndiaye, Ademola Okulaja and Shammond Williams in 1997-98
- Wayne Ellington, Tyler Hansbrough, Ty Lawson, Wes Miller, Alex 38 Stepheson, Reyshawn Terry and Deon Thompson in 2006-07

MOST GAMES PLAYED — CAREER

- Brendan Haywood, 1997-2001 141
- 140 Pete Chilcutt, 1987-91
- 140 Rick Fox, 1987-91
- 140 King Rice, 1987-91
- 140 George Lynch, 1989-93
- Henrik Rodl. 1989-93 140

MOST CAROLINA WINS PLAYED — SINGLE SEASON

- 34 George Lynch, Eric Montross, Henrik Rodl, Kevin Salvadori and Pat Sullivan in 1992-93
- 34 Vince Carter, Brendan Haywood, Makhtar Ndiaye, Ademola Okulaja and Shammond Williams in 1997-98

MOST CAROLINA WINS PLAYED

115 Sam Perkins, 1980-84 (#9 in ACC history) (29 in 1980-81, 31 in 1981-82, 27 in 1982-83, 28 in 1983-84)

MOST ACC WINS PLAYED — CAREER

(includes ACC Tournament games)

56 Sam Perkins, 1980-84 Eric Montross, 1990-94

TRIPLE-DOUBLES

TRIPLE-DOUBLE

(10 or More Points, Rebounds and Blocked Shots in Same Game) Brendan Haywood vs. Miami (Fla.), Dec. 4, 2000

(18 points, 14 rebounds, 10 blocks)

TRIPLE-DOUBLE

(10 or More Points, Rebounds and Assists in Same Game)

Jason Capel vs. Buffalo, Dec. 17, 2000 (16 points, 11 rebounds, 10 assists)

(*Note: According to the Charlotte Observer, Billy Cunningham had 33 points, 16 rebounds and 11 assists vs. Virginia on Jan. 16, 1965. However, assists were not an official statistic at that point.)

MISCELLANEOUS

ONLY PLAYER IN NCAA HISTORY WITH 1,000 POINTS, 1,000 ASSISTS AND 500 REBOUNDS

Ed Cota (1,261 points, 1,030 assists and 517 rebounds)

MOST WINS BY A CLASS (Four-year span)

117	1983-84
116	1988-89
115	1984-85, 1986-87
114	1987-88, 1993-94
113	1994-95
111	1985-86, 1995-96,
	1997-98




Jason Capel recorded a tripledouble on Dec. 17, 2000.

NCAA





Ademola Okulaja played in 38 games in 1997-98.



Pete Chilcutt, King Rice and Rick Fox hoist the 1991 ACC championship trophy. The trio played in 140 games from 1988-91.







Opponent Single-Game Records 2007

TEAM					
	FIEL	D GOAL	PERCENTAGE		
Opponent	Date	Pct.	FGMxFGA	Site	
Duke	Feb. 24, 1979	73.9	17x23	Durham, N.C.	
NC State	Feb. 20, 1980	73.5	25x34	Raleigh, N.C.	
Duke	Feb. 29, 1980	71.7	33x46	Greensboro, N.C.	
Maryland	Jan. 20, 1980	67.3	35x52	Chapel Hill	
Notre Dame	Mar. 17, 1977	66.7	30x45	College Park, Md.	
Virginia	Mar. 7, 1982	66.7	22x33	Greensboro, N.C.	
	FREE THROW	PERCENT	TAGE (min. 20 a	attempts)	
Opponent	Date	Pct.	FTMxFTA	Site	
Wake Forest	Jan. 15, 2005	1.000	32x32	Winston-Salem, N.C.	
NC State	Feb. 25, 2003	1.000	22x22	Chapel Hill	
Virginia	Jan. 15, 1983	95.5	21x22	Charlottesville, Va.	
Duke	Feb. 9, 2005	95.5	21x22	Durham, N.C.	
NC State	Feb. 21, 1998	93.8	30x32	Chapel Hill	
THRE	E-POINT FIELD	GOAL PE	RCENTAGE (m	in. 10 attempts)	
Opponent	Date	Pct.	3FGMx3FGA	Site	
Clemson	Jan. 31, 2004	84.6	11x13	Clemson, S.C.	
Richmond	Nov. 28, 1987	66.7	8x12	Richmond, Va.	
Florida State	Feb. 24, 1996	64.7	11x17	Chapel Hill	
Maryland	Feb. 27, 2005	64.7	11x17	College Park, Md.	
Florida State	Feb. 22, 2001	64.3	9x14	Chapel Hill	

	INDIVIDUAL					
	MOST POINTS					
Pts.	Player	Team	Date	Site		
48	Dick Groat	Duke	Feb. 29, 1952	Durham, N.C.		
47	Rich Yunkus	Georgia Tech	Feb. 14, 1970	Charlotte, N.C.		
44	Luther Burden	Utah	Dec. 28, 1974	Greensboro, N.C.		
41	Dan Issel	Kentucky	Dec. 8, 1969	Charlotte, N.C.		
41	Doug Grayson	Kent State	Dec. 6, 1967	Chapel Hill		
		MOST REL	BOUNDS			
Reb.	Player	Team	Date	Site		
24	Ronnie Shavlik	NC State	Dec. 31, 1955	Raleigh, N.C.		
24	Art Heyman	Duke	Feb. 23, 1963	Durham, N.C.		
23	Ronnie Shavlik	NC State	Feb. 21, 1953	Chapel Hill		
23	Ronnie Shavlik	NC State	Feb. 21, 1956	Raleigh, N.C.		
22*	Robert Martell	Virginia	Mar. 3, 1960	Raleigh, N.C.		
* ACC	Tournament					

MOST ASSISTS					
Ast.	Player	Team	Date	Site	
17	Kenny Anderson	Georgia Tech	Feb. 1, 1990	Atlanta, Ga.	
17	Muggsy Bogues	Wake Forest	Feb. 8, 1986	Chapel Hill	
15	Muggsy Bogues	Wake Forest	Jan. 22, 1987	Greensboro, N.C.	
14	Steve Blake	Maryland	Jan. 9, 2002	College Park, Md.	
14* * ACC	Tate Armstrong Tournament	Duke	Mar. 2, 1974	Greensboro, N.C.	

MOST STEALS

St.	Player	Team	Date	Site	
9	Johnny Rhodes	Maryland	Feb. 6, 1996	Chapel Hill	
8	Juan Dixon	Maryland	Jan. 9, 2002	College Park, Md.	
8	Kurk Lee	Towson State	Dec. 12, 1988	Hershey, Pa.	
7	Ishua Benjamin	NC State	Feb. 21, 1998	Chapel Hill	
7	Kenny Brooks	James Madison	Nov. 24, 1989	Maui, Hawaii	
	MOST BLOCKED SHOTS				
Blk.	Player	Team	Date	Site	
10	Dikembe Mutumbo	Georgetown	Dec. 7, 1989	East Rutherford, N.J.	
8	Kerry Trotter	Marquette	Jan. 19, 1986	Milwaukee, Wis.	
8	Tree Rollins	Clemson	Jan. 29, 1977	Clemson, S.C.	
7	Tim Duncan	Wake Forest	Jan. 28, 1995	Winston-Salem, N.C.	
7	Sharone Wright	Clemson	Feb. 17, 1993	Chapel Hill	
7	James Jones	Miami (Fla.)	Jan. 4, 2003	Coral Gables, Fla.	

THREE-POINT FIELD GOA	L PERCENTAGE	(min. 5 attempts)


Pct.	Player	Team	Date	Site
1.000 (5x5)	Geoff Brower	Florida State	Feb. 24, 1996	Chapel Hill
88.9 (8x9)	C.C. Harrison	NC State	Feb. 21, 1998	Chapel Hill
85.7 (6x7)	Will Solomon	Clemson	Feb. 6, 2000	Clemson, S.C.
85.7 (6x7)	Steve Wojociechowski	Duke	Mar. 2, 1997	Chapel Hill
85.7 (6x7)	Jeff Horner	Iowa	Nov. 24, 2004	Maui, Hawaii

MOST THREE-POINT GOALS

No.	Player	Team	Date	Site
9 (of 17)	Drew Barry	Georgia Tech	Feb. 10, 1996	Chapel Hill
9 (of 17)*	Randolph Childress	Wake Forest	Mar. 12, 1995	Greensboro, N.C.
9 (of 18)	Dennis Scott	Georgia Tech	Jan. 28, 1989	Chapel Hill
8 (of 15)	Jason Williams	Duke	Mar. 3, 2002	Durham, N.C.
8 (of 12)	Tony Stockman	Clemson	Feb. 27, 2002	Chapel Hill
8 (of 9)	C.C. Harrison	NC State	Feb. 21, 1998	Chapel Hill
8 (of 12)**	Greg Francis	Fairfield	Mar. 13, 1997	Winston-Salem, N.C.
8 (of 12)	Fred Vinson	Georgia Tech	Feb. 12, 1994	Chapel Hill
8 (of 10)	Chris Whitney	Clemson	Feb. 17, 1993	Chapel Hill
8 (of 14)**	Fred Mercurio	Miami (Ohio)	Mar. 19, 1992	Cincinnati, Ohio
8 (of 14)	Tom Gugliotta	NC State	Jan. 22, 1992	Raleigh, N.C.
8 (of 16)	Derrick Miller	Kentucky	Dec. 17, 1989	Louisville, Ky.
8 (of 12)**	Glen Rice	Michigan	Mar. 23, 1989	Lexington, Ky.
8 (of 11)	Cal Boyd	Wake Forest	Feb. 16, 1989	Chapel Hill
8 (of 14)	Richard Morgan	Virginia	Jan. 15, 1989	Charlottesville, Va.
* A O O T				

^{*} ACC Tournament ** NCAA Tournament

NC State Sports Information



NC State's Ronnie Shavlik posted three of the top four rebounding games by a Tar Heel opponent.










*Denotes ACC leader #Denotes NCAA leader

FIFLD	GOAL	PERCEN	TAGE

(min. 85 field goals made)					
Year	Dlavor	ECM	EGA Dot		
1951-52	Al Lifson	163	401 40.6		
1952-53	Jerry Vayda				
1953-54	Jerry Vayda	123	298 41.3		
1954-55	Tony Radovich	85	194 43.8		
1955-56	Lennie Rosenbluth	227	496 45.6		
1956-57	Lennie Rosenbluth	305	631 48.3		
1957-58	Pete Brennan				
1958-59	Lee Shaffer	128	273 46.8		
1959-60	Lee Shaffer	169	388 43.6		
1960-61	Jim Hudock	94	188 50.0		
1961-62	Donnie Walsh*	85	152 55.9		
1962-63	Billy Cunningham	186	380 48.7		
1963-64	Charlie Shaffer				
1964-65	Billy Cunningham	237	481 49.1		
1965-66	Larry Miller				
1966-67	Rusty Clark*	181	328 55.2		
1967-68	Charles Scott				
1968-69	Bill Bunting*				
1969-70	Dennis Wuycik	148	270 54.8		
1970-71	Dennis Wuycik*				
1971-72	Bobby Jones*	127	190 66.8		
1972-73	Mitch Kupchak				
1973-74	Bobby Jones*				
1974-75	Mitch Kupchak				
1975-76	Tommy LaGarde*	156	255 61.2		
1976-77	Tommy LaGarde	108	182 59.3		
1977-78	Mike O'Koren*	173	269 64.3		
1978-79	Al Wood*	210	367 57.2		
1979-80	Al Wood				
1980-81	Sam Perkins				
1981-82	Sam Perkins				
1982-83	Brad Daugherty	110	197 55.8		
1983-84	Brad Daugherty	128	210 61.0		
1984-85	Brad Daugherty	238	381 62.5		
1985-86	Brad Daugherty*#				
1986-87	J.R. Reid	198	339 58.4		
1987-88	J.R. Reid	222	366 60.7		
1988-89	J.R. Reid				
1989-90	Kevin Madden				
1990-91	Pete Chilcutt Eric Montross				
1991-92 1992-93	Eric Montross				
1992-93	Rasheed Wallace				
1993-94	Rasheed Wallace*				
1994-95	Antown Inmigen*	201	304 03.4		
1995-96	Antawn Jamison* Antawn Jamison	270	322 02.4		
1990-97	Vince Carter*	224	379 59.1		
1998-99	Brendan Haywood	160	247 64.9		
1999-00	Brendan Haywood*#				
2000-01	Brendan Haywood				
2000-01	Jawad Williams				
2001-02	Rashad McCants				
2002-03	Rashad McCants				
2003-04	Sean May				
2004-05	Tyler Hansbrough				
2006-07	Brandan Wright*				
2000-01	Dianam Wilgit				

FREE THROW PERCENTAGE

(min. 50 free throws made)					
Year	Player	FTM	FTA	Pct.	
1951-52	Al Lifson	99	140 .	. 70.7	
1952-53	Al Lifson	100	142 .	. 70.4	
1953-54	Al Lifson	74	97	. 76.3	
1954-55	Tony Radovich	60	08	. 75.0	
1955-56	Tony Radovich	63	76	. 82.9	
1956-57	Lennie Rosenbluth .	285	376 .	. 75.8	
1957-58	Harvey Salz	64	84	. 76.1	
1958-59	Lee Shaffer	74	96	. 77.0	
1959-60	York Larese*	131	151 .	. 86.8	



Wayne Ellington led Carolina in free throw percentage last season at 83.6 percent.

percent	age last season at t	.о.о р	ercent.
1960-61	York Larese	124	158 78.5
1961-62	Larry Brown		
1962-63	Larry Brown		
1963-64	Ray Respess		
1964-65	Bob Lewis	123	175 70.3
1965-66	Bob Lewis	222	274 81.0
1966-67	Bob Lewis	167	211 79 1
1967-68	Dick Grubar		
1968-69	Bill Bunting		
1969-70	Charles Scott		
1970-71	Dennis Wuycik		
1971-72	Kim Huband		
1972-73	Ed Stahl		
1973-74	Darrell Elston	81	93 87.1
1974-75	Phil Ford	.126	161 78.3
1975-76	Tommy LaGarde	.106	131 80.9
1976-77	Phil Ford*	.157	184 85.3
1977-78	Phil Ford	.149	184 81.0
1978-79	Mike O'Koren	.144	188 76.6
1979-80	Al Wood	.118	154 76.6
1980-81	Jimmy Black		
1981-82	Matt Doherty		
1982-83	Jim Braddock		
1983-84	Sam Perkins*		
1984-85	Steve Hale*		
1985-86	Steve Hale		
1986-87	Jeff Lebo*		
1987-88	Ranzino Smith		
1988-89	Jeff Lebo		
1989-90	Hubert Davis	95	74 79.7
1990-91	Hubert Davis	81	97 83.5
1991-92	Hubert Davis*		
1992-93	Donald Williams*		
1993-94	Donald Williams		
1994-95	Jerry Stackhouse		
1995-96	Jeff McInnis		
1996-97	Shammond Williams	88	108 81.5
1997-98	Shammond Williams*		
1998-99	Jason Capel		
1999-00	Jason Capel	.116	140 82.9
2000-01	Joseph Forte	.133	156 85.3
2001-02	Jason Capel	112	136 82.4
2002-03	Jawad Williams	97	129 75.2

2003-04 Raymond Felton85105 81 2004-05 Marvin Williams138163 84	n
2005-06 Reyshawn Terry108 135 80	
2006-07 Wayne Ellington5161 83	

THREE-POINT FIELD GOAL PERCENTAGE

I HREE-POINT FIELD GOAL PERCENTAGE				
(min. 25 field goals				
Year	Player	FGM	FGA	Pct.
1982-83	Jim Braddock	43	89	46.2
1986-87	Jeff Lebo	67	149	45.0
1987-88	Jeff Lebo	8	168	46.4
1988-89	Steve Bucknall	62	148	41.9
1989-90	Rick Fox	70	160	43.8
1990-91	Hubert Davis*	64	131	48.9
1991-92	Hubert Davis	85	198	42.9
1992-93	Donald Williams	88	199	41.7
1993-94	Jeff McInnis	27	65	41.5
1994-95	Dante Calabria*	66	133	49.6
1995-96	Shammond Williams	46	116	39.7
1996-97	Shammond Williams	95	.227	41.9
1997-98	Vince Carter	44	107	41.1
1998-99	Ademola Okulaja	9	137	43.1
1999-00	Jason Capel	46	121	38.0
2000-01	Jason Capel	56	134	41.8
2001-02	Adam Boone	34	9	43.0
2002-03	Rashad McCants	72	174	41.4
2003-04	Rashad McCants	8	191	40.8
2004-05	Raymond Felton*	70	159	44.0
2005-06	Wes Miller			
2006-07	Reyshawn Terry	45	103	43.7

	SCORING AVERAGE	
Year	Player	PPG
1951-52	Al Lifson	15.8
1952-53	Al Lifson	14.7
1953-54	Jerry Vayda	17.0
1954-55	Lennie Rosenbluth	
1955-56	Lennie Rosenbluth*	26.7
1956-57	Lennie Rosenbluth	28.0
1957-58	Pete Brennan*	21.3
1958-59	York Larese	
1959-60	Lee Shaffer*	18.2
1960-61	York Larese	23.1
1961-62	Larry Brown	16.5
1962-63	Billy Cunningham	
1963-64	Billy Cunningham*	26.0
1964-65	Billy Cunningham*	
1965-66	Bob Lewis*	
1966-67	Larry Miller	
1967-68	Larry Miller	22.4
1968-69	Charles Scott	
1969-70	Charles Scott*	
1970-71	Dennis Wuycik	
1971-72	Robert McAdoo	
1972-73	George Karl	
1973-74	Bobby Jones	
1974-75	Mitch Kupchak	
1975-76	Phil Ford	
1976-77	Phil Ford	
1977-78	Phil Ford	
1978-79	Al Wood	
1979-80	Al Wood	
1980-81	Al Wood	
1981-82	James Worthy	
1982-83	Michael Jordan	
1983-84	Michael Jordan*	
1984-85	Brad Daugherty	
1985-86	Brad Daugherty	
1986-87	Kenny Smith	
1987-88	J.R. Reid	
1988-89	J.R. Reid	
1989-90	Rick Fox	
1990-91	Rick Fox	
1991-92	Hubert Davis	
1992-93	Eric Montross	15.8







1993-94 1994-95 1995-96 1996-97	Donald Williams Jerry Stackhouse Jeff McInnis Antawn Jamison	19.2 16.5
1990-97	Antawn Jamison*	
1998-99	Ademola Okulaja	
1999-00	Joseph Forte	16.7
2000-01	Joseph Forte	20.9
2001-02	Jason Capel	15.6
2002-03	Rashad McCants	17.0
2003-04	Rashad McCants*	20.0
2004-05	Sean May	17.5
2005-06	Tyler Hansbrough	18.9
2006-07	Tyler Hansbrough	18.4

2005-00	Tyler Hansbrough	
2006-07	Tyler Hansbrough	10.4
	REBOUNDING AVERAG	F
Year	Player	RPC
1951-52	Howard Deasy	
1952-53	Bud Maddie	11.6
1953-54	Paul Likins	10.9
1954-55	Lennie Rosenbluth	
1955-56	Lennie Rosenbluth	11 !
1956-57	Pete Brennan	10 4
1957-58	Pete Brennan*	
1958-59	Dick Kepley	7 :
1959-60	Doug Moe	11 :
1960-61	Doug Moe	14.(
1961-62	Jim Hudock	10.
1962-63	Billy Cunningham*	16.1
1963-64	Billy Cunningham*	15.8
1964-65	Billy Cunningham* Billy Cunningham*	14.3
1965-66	Larry Miller	10.3
1966-67	Rusty Clark	10.3
1967-68	Rusty Clark	
1968-69	Rusty Clark	9 2
1969-70	Lee Dedmon	9.4
1970-71	Lee Dedmon	8.
1971-72	Robert McAdoo	
1972-73	Bobby Jones	10.5
1973-74	Bobby Jones	9.8
1974-75	Mitch Kupchak	10.8
1975-76	Mitch Kupchak*	
1976-77	Tommy LaGarde	7.4
1977-78	Mike O'Koren	
1978-79	Mike O'Koren	7.2
1979-80	Mike O'Koren	7.4
1980-81	James Worthy	8.4
1981-82	Sam Perkins	7.8
1982-83	Sam Perkins	9.4
1983-84	Sam Perkins	9.6
1984-85	Brad Daugherty*	
1985-86	Brad Daugherty	9.0
1986-87	J.R. Reid	7.4
1987-88	J.R. Reid	8.9
1988-89	Scott Williams	7.3
1989-90	Scott Williams	7.3
1990-91	George Lynch	7.4
1991-92	George Lynch	8.8
1992-93	George Lynch	9.6
1993-94	Eric Montross	
1994-95	Jerry Stackhouse	
1995-96	Antawn Jamison	9.7
1996-97	Antawn Jamison	9.4
1997-98	Antawn Jamison*	10.5
1998-99	Ademola Okulaja	8.4
1999-00	Brendan Haywood	7.5
2000-01	Jason Capel	7.3
	Brendan Haywood	7.3
2001-02	Jason Capel	8.6
2002-03	Jawad Williams	5.6
2003-04	Sean May*	9.8
2004-05	Sean May	
2005-06	Tyler Hansbrough	
2006-07	Tyler Hansbrough	

BLOCKED SHOTS

Year	Player	Blocks
1975-76	Mitch Kupchak	32
1976-77	Tommy LaGarde	
1977-78	Jeff Wolf	23
1978-79	Pete Budko	
1979-80	Jeff Wolf	
1980-81	Sam Perkins	
1981-82	Sam Perkins	
1982-83	Sam Perkins	
1983-84	Sam Perkins	
1984-85	Warren Martin	
1985-86	Warren Martin	81
1986-87	Dave Popson	
	J.R. Reid	
	Scott Williams	
1987-88	Scott Williams	
1988-89	Scott Williams	
1989-90	Scott Williams	
1990-91	Pete Chilcutt	
1991-92	Kevin Salvadori	
1992-93	Eric Montross	
1993-94	Rasheed Wallace	
1994-95	Rasheed Wallace	
1995-96	Serge Zwikker	
1996-97	Serge Zwikker	
1997-98	Makhtar Ndiaye	
1998-99	Brendan Haywood	
1999-00	Brendan Haywood	
2000-01	Brendan Haywood*	
2001-02	Kris Lang	
2002-03	Jawad Williams	
2003-04	Sean May	
2004-05	Sean May	
2005-06	Danny Green	
2006-07	Brandan Wright	65

ASSISTS

Year	Player	Assists
1968-69	Charles Scott	108
1969-70	Eddie Fogler	92
1070_71	Stave Provis	90



Ed Cota led Carolina and the ACC in assists for four consecutive years from 1997-2000.

1971-72	Steve Previs	151
1972-73	George Karl	192
1973-74	Darrell Elston	158
1974-75	Phil Ford	161
1975-76	Phil Ford*	203
1976-77	Phil Ford*	217
1977-78	Phil Ford*	
1978-79	Mike O'Koren	99
1979-80	Mike O'Koren	104
1980-81	Jimmy Black	188
1981-82	Jimmy Black*	213
1982-83	Matt Doherty	150
1983-84	Matt Doherty	124
1984-85	Kenny Smith	235
1985-86	Kenny Smith	210
1986-87	Kenny Smith	209
1987-88	Jeff Lebo	
1988-89	Steve Bucknall	
1989-90	King Rice	217
1990-91	King Rice	207
1991-92	Derrick Phelps	207
1992-93	Derrick Phelps	196
1993-94	Derrick Phelps	176
1994-95	Jeff McInnis	180
1995-96	Jeff McInnis	170
1996-97	Ed Cota*	234
1997-98	Ed Cota*	274
1998-99	Ed Cota*	238
1999-00	Ed Cota*	284
2000-01	Ronald Curry	119
2001-02	Adam Boone	89
2002-03	Raymond Felton	
2003-04	Raymond Felton*	213
2004-05	Raymond Felton*	248
2005-06	Bobby Frasor	136
2006-07	Ty Lawson	213

<u>STEALS</u>		
/ear	Player	Steals
1975-76	Walter Davis	
1976-77	Walter Davis	78
1977-78	Dudley Bradley	61
1978-79	Dudley Bradley*	97
1979-80	Mike O'Koren	43
1980-81	Jimmy Black	64
1981-82	Jimmy Black	
1982-83	Michael Jordan	
1983-84	Michael Jordan	
1984-85	Kenny Smith	
1985-86	Steve Hale	
1986-87	Kenny Smith	
1987-88	Scott Williams	45
1988-89	Rick Fox	
1989-90	Rick Fox	
	King Rice	
1990-91	Rick Fox	
1991-92	Derrick Phelps	
1992-93	George Lynch	
1993-94	Derrick Phelps	
1994-95	Jerry Stackhouse	
1995-96	Jeff McInnis	
1996-97	Ed Cota	
1997-98	Ed Cota	
1998-99	Ademola Okulaja	
1999-00	Joseph Forte	
2000-01	Joseph Forte	
2001-02	Jason Capel	
2002-03	Raymond Felton	
2003-04	Raymond Felton	
2004-05	Raymond Felton	
2005-06	Tyler Hansbrough	
2006-07	Ty Lawson	58













BOSTON COLLEGE

Most Points: 26 by Tyler Hansbrough, Jan. 25, 2006 in Chapel Hill Most Rebounds: 13 by Tyler Hansbrough, March 10, 2007 in Tampa, Fla.

(ACC Tournament)

Most Assists: 8 by Ty Lawson, March 10, 2007 in Tampa, Fla. (ACC Tournament)

Most Steals: 2 by four players

Most Blocked Shots: 3 by Reyshawn Terry, Jan. 25, 2006 in Chapel Hill and Brandan Wright, Feb. 17, 2007 at Chestnut Hill

Most Three-Point Field Goals: 4 by David Noel, March 11, 2006 at Greensboro (ACC Tournament); 4 by Wes Miller, March 11, 2006 at Greensboro (ACC Tournament)

Most Points by BC vs. UNC: 23 by Craig Smith, March 11, 2006 at Greensboro (ACC Tournament) and Sean Marshall, March 10, 2007 in Tampa, Fla. (ACC Tournament)

Most Rebounds by BC vs. UNC: 11 by Craig Smith, March 11, 2006 at Greensboro (ACC Tournament) Most Assists by BC vs. UNC: 11 by Louis Hinnant, March 11, 2006 at Greensboro (ACC Tournament)



CLEMSON

Most Points: 45 by Lennie Rosenbluth, Jan. 14, 1956 at Clemson; 45 by Lennie Rosenbluth, March 7, 1957 at Raleigh (ACC Tournament)

Most Rebounds: 27 by Billy Cunningham, Feb. 16, 1963 at Charlotte (North–South Doubleheader)
Most Assists: 13 by Steve Hale, Feb. 23, 1985 in Chapel Hill

Most Steals: 6 by Dudley Bradley, Jan. 27, 1979 at Clemson

Most Blocked Shots: 6 by Brendan Haywood, Jan. 17, 2001 in Chapel Hill

Most Three–Point Field Goals: 8 by Jeff McInnis, Feb. 14, 1996 at Clemson; 8 by Rashad McCants, March 2, 2004 in Chapel Hill

Most Points by Clemson vs. UNC: 35 by Butch Zatezalo, Feb. 15, 1969

Most Rebounds by Clemson vs. UNC: 21 by Earle Maxwell, Feb. 18, 1961 and Dale Davis, Feb. 1, 1989 Most Assists by Clemson vs. UNC: 12 by Grayson Marshall, Jan. 28, 1987



DUKE

Most Points: 40 by Lennie Rosenbluth, March 1, 1957 at Durham; 40 by Charles Scott, March 8, 1969 at Char-

lotte (ACC Tournament)

Most Rebounds: 24 by Sean May, March 6, 2005 in Chapel Hill

Most Assists: 13 by Steve Hale, March 3, 1984 in Chapel Hill; 13 by Ed Cota, March 4, 2000 at Durham Most Steals: 7 by Dudley Bradley, March 3, 1979 at Greensboro (ACC Tournament)

Most Blocked Shots: 6 by Brendan Haywood, March 4, 2000 at Durham

Most Three-Point Field Goals: 6 by Hubert Davis, March 8, 1992 at Durham

Most Points by Duke vs. UNC: 40 by Art Heyman,

Feb. 23, 1963 Most Rebounds by Duke vs. UNC: 24 by Art Hey-

man, Feb. 23, 1963

Most Assists by Duke vs. UNC: 14 by Kevin Biller-

Most Assists by Duke vs. UNC: 14 by Kevin Billerman, March 2, 1974



FLORIDA STATE

Most Points: 36 by Joseph Forte, Feb. 22, 2001 in Chapel Hill

Most Rebounds: 16 by Rasheed Wallace, March 11, 1994 at Charlotte

Most Assists: 14 by Ed Cota, Jan. 24, 1998 in Chapel Hill

Most Steals: 7 by George Lynch, Jan. 27, 1993 in Chapel Hill

Most Blocked Shots: 7 by Brendan Haywood, Jan. 20, 2001 at Tallahassee

Most Three-Point Field Goals: 8 by Hubert Davis,

Feb. 27, 1992 at Tallahassee; 8 by Dante Calabria, Jan. 25, 1995 in Chapel Hill

Most Points by FSU vs. UNC: 30 by Tim Pickett, Jan. 22, 2004 at Tallahassee

Most Rebounds by FSU vs. UNC: 12 on four occasions, most recently by Al Thornton, Jan. 7, 2007 in Chapel Hill

Most Assists by FSU vs. UNC: 11 by Kerry Thompson, Jan. 22, 1997 at Tallahassee



><><

GEORGIA TECH

Most Points: 42 by Shammond Williams, Feb. 8, 1998, at Atlanta Most Rebounds: 17 by Eric Montross, March 14, 1993 at Charlotte (ACC Tour-

nament)

Most Assists: 12 by Ed Cota, Dec. 22, 1998 at Atlanta Most Steals: 9 by Derrick Phelps, Feb. 2, 1992 at Atlanta

Most Blocked Shots: 5 by Warren Martin, Jan. 27, 1985 in Chapel Hill; 5 by Rasheed Wallace, Jan. 11, 1995 in Chapel Hill; 5 by Brendan Haywood, Feb. 3, 2001, in Chapel Hill

Most Three-Point Field Goals: 8 by Shammond Williams, Feb. 8, 1998 at Atlanta

Most Points by Georgia Tech vs. UNC: 37 by Dennis Scott, Feb. 1, 1990 at Atlanta

Most Rebounds by Georgia Tech vs. UNC: 18 by Alvin Jones, Feb. 3, 2001

Most Assists by Georgia Tech vs. UNC: 17 by Kenny Anderson, Feb. 1, 1990



MARYLAND

Most Points: 40 by Billy Cunningham, Dec. 18, 1963 in Chapel Hill Most Rebounds: 30 by Rusty Clark, Feb. 21, 1968 in Chapel Hill

Most Assists: 11 by Steve Bucknall, Jan. 11, 1989 in Chapel Hill; 11 by Ed Cota, Jan. 13, 1999 in Chapel Hill Most Steals: 7 by Derrick Phelps, Feb. 10, 1994 in Chapel Hill

Most Blocked Shots: 6 by Kevin Salvadori, Jan. 9, 1993 in Chapel Hill

Most Three-Point Field Goals: 6 by Rick Fox, Jan. 10, 1990 at College Park
Most Points by Maryland vs. UNC: 38 by Jim

Most Points by Maryland vs. UNC: 38 by Jim O'Brien, Jan. 27, 1973

Most Rebounds by Maryland vs. UNC: 21 by Len Elmore, Feb. 13, 1974

 $\begin{tabular}{ll} \textbf{Most Assists by Maryland vs. UNC:} 14 by Steve \\ \textbf{Blake, Jan. 9, 2002} \end{tabular}$



MIAMI

Most Points: 25 by Tyler Hansbrough, Jan. 14, 2006 in Chapel Hill and Feb. 12, 2006 at Coral Gables, Fla.

Most Rebounds: 15 by Sean May, Jan. 22, 2005 in Chapel Hill

Most Assists: 8 by Quentin Thomas, Jan. 31, 2007 in Chapel Hill

Most Steals: 3 by Jawad Williams, Jan. 22, 2005 in Chapel Hill

Most Blocked Shots: 4 by Brandan Wright, Jan. 31, 2007 in Chapel Hill

Most Three-Point Field Goals: 3 by Reyshawn Terry, Jan. 14, 2006 in Chapel Hill and Wayne Ellington and Ty Lawson, Jan. 31, 2007 in Chapel Hill

Most Points by Miami vs. UNC: 30 by Guillermo Diaz, Jan. 22, 2005 in Chapel Hill

Most Rebounds by Miami vs. UNC: 9 by Gary Hamilton, Jan. 14, 2006 in Chapel Hill

Most Assists by Miami vs. UNC: 6 by Anthony Harris, Jan. 14, 2006 in Chapel Hill



NC STATE

Most Points: 36 by Antawn Jamison, Jan. 21, 1998 at Raleigh

Most Rebounds: 18 by Billy Cunningham, Jan. 13, 1965 in Chapel Hill

Most Assists: 14 by Phil Ford, Feb. 23, 1977 in Chapel Hill

Most Steals: 6 by Michael Jordan, Feb. 18, 1984 in

Chapel Hill; 6 by George Lynch, Jan. 7, 1993 at Raleigh

Most Blocked Shots: 8 by Warren Martin, Jan. 16, 1985 in Chapel Hill

Most Three-Point Field Goals: 8 by Raymond Felton, Jan. 26, 2003 at Raleigh

Most Points by NC State vs. UNC: 37 by Rodney Monroe, Feb. 6, 1991

Most Rebounds by NC State vs. UNC: 24 by Ronnie Shavlik, Dec. 31, 1955

Most Assists by NC State vs. UNC: 13 by Nate McMillan, Feb. 16, 1985



VIRGINIA

Most Points: 41 by Charles Scott, March 5, 1970 at Charlotte (ACC Tournament)

Most Rebounds: 25 by Lennie Rosenbluth, Jan. 11, 1955 in Chapel Hill

Most Assists: 10 by George Karl, Feb. 24, 1973 at Charlottesville; 10 by Ed Cota vs. Virginia, March 7, 1997 at Greensboro (ACC Tournament); 10 by Ed Cota, Jan. 18, 2000 at Charlottesville

Most Steals: 6 by Al Wood, Feb. 3, 1981 in Chapel Hill; 6 by Michael Jordan, Jan. 15, 1983 in Chapel Hill Most Blocked Shots: 6 by Rasheed Wallace, Feb. 19, 1994 in Chapel Hill; 6 by Rasheed Wallace Feb. 19, 1995 at Charlottesville

Most Three–Point Field Goals: 5 by Joe Wolf, March 7, 1987 at Landover, Md. (ACC Tournament); 5 by Rick Fox, March 9, 1990 at Charlotte (ACC Tournament); 5 by Donald Williams, Jan. 18, 1995 in Chapel Hill; 5 by David Noel, March 1, 2006 in Chapel Hill Most Points by Virginia vs. UNC: 45 by Buzzy Wilkinson, Feb. 8, 1954

Most Rebounds by Virginia vs. UNC: 19 by Ralph Sampson, Jan. 9, 1982

Most Assists by Virginia vs. UNC: 12 by John Johnson, March 7, 1987



VIRGINIA TECH

Most Points: 22 by Tyler Hansbrough, Feb. 13, 2007 in Chapel Hill Most Rebounds: 15 by Tyler Hans-

brough, Jan. 13, 2007 at Blacksburg

Most Assists: 6 by Bobby Frasor, Jan. 10, 2006 at Blacksburg and Ty Lawson, Jan. 13, 2007 at Blacksburg

Most Steals: 3 by Ty Lawson, Jan. 13, 2007 at Blacksburg

Most Blocked Shots: 5 by Jawad Williams, Dec. 19, 2004 at Blacksburg

Most Three-Point Field Goals: 3 by Raymond Felton, Dec. 19, 2004 at Blacksburg

Most Points by Virginia Tech vs. UNC: 33 by Zabian Dowdell, Feb. 13, 2007 in Chapel Hill

Most Rebounds by Virginia Tech vs. UNC: 14 by Deron Washington, Feb. 13, 2007 in Chapel Hill Most Assists by Virginia Tech vs. UNC: 6 by Jamon Gordon, Jan. 13, 2007 in Blacksburg



WAKE FOREST

Most Points: 43 by Charles Scott, Jan. 17, 1970 in Chapel Hill

Most Rebounds: 19 by Billy Cunningham, Feb. 9, 1965 in Chapel Hill

Most Assists: 13 by Ed Cota, Feb. 12, 2000 in Chapel Hill

Most Steals: 7 by Dudley Bradley, Dec. 1, 1978 at Greensboro (Big Four Tournament)

Most Blocked Shots: 5 by Warren Martin, Feb. 8, 1986 in Chapel Hill

Most Three–Point Field Goals: 6 by Joseph Forte, Feb. 12, 2000 in Chapel Hill

Most Assists by Wake Forest vs. UNC: 17 by Tyrone Bogues, Feb. 8, 1986

Note: Single-game bests vs. ACC teams reflect stats only from ACC regular-season or Tournament games.



Robert Crawford



Points

49 48

47

45

45

45

45

43

43

42

41*

41

40

40

403

40

39

34

34

34

34

34

Charles Scott

Hubert Davis

Phil Ford

Al Wood

Bill Chamberlain

Oregon

Duke

Georgia Tech

South Florida

Florida State

Bob Lewis

Billy Cunningham

George Glamack

Lennie Rosenbluth

Lennie Rosenbluth

Lennie Rosenbluth

Bob Lewis

Charles Scott

Charles Scott

Kenny Smith

Charles Scott

Lennie Rosenbluth

Billy Cunningham

Tyler Hansbrough

Lennie Rosenbluth

Lennie Rosenbluth Furman

Shammond Williams Georgia Tech



30-POINT GAMES

Player

Tulane

Clemson

Clemson

Clemson

Richmond

Virginia

Duke

Duke

Clemson

Maryland

Georgia Tech

William & Mary

Wake Forest

William & Mary

Florida State



Opponent Date and Site

Dec. 16, 1965 at Chapel Hill

Dec. 10, 1964 at Chapel Hill Dec. 4, 1956 at Chapel Hill

Feb. 10, 1941 at Chapel Hill

Feb. 7, 1956 at Chapel Hill

Dec. 8, 1965 at Chapel Hill

Jan. 17, 1970 at Chapel Hill

Feb. 8. 1998 at Atlanta, Ga.

Mar. 5, 1970 at Charlotte, N.C.

Jan. 28, 1987 at Clemson, S.C.

Mar. 1, 1957 at Durham, N.C.

Mar. 8, 1969 at Charlotte, N.C.

Dec. 11, 1954 at Williamsburg, Va.

Dec. 2, 1969 at Greensboro, N.C.

Feb. 27, 1992 at Tallahassee, Fla.

Mar. 27, 1971 at New York, N.Y.

Feb. 25, 1978 at Chapel Hill

Dec. 3, 1979 at Tampa, Fla.

Feb. 15, 2006 in Chapel Hill

Jan. 13, 1964 at Chapel Hill

Mar. 7, 1957 at Raleigh, N.C.

Jan. 14, 1956 at Clemson, S.C.





Bob Lewis (left) and Billy Cunningham, teammates in 1964-65, posted a combined 36 30-point games.



Sean May had 10 career 15-rebound games, including a career-high 24 in the win over Duke in 2004-05 in Chapel Hill.

Key to symbols:

31

31

31^

31

31

Lennie Rosenbluth

Lennie Rosenbluth

Lennie Rosenbluth

Billy Cunningham

York Larese

*ACC Tournament game ^NCAA Tournament game #Dixie Classic game ~NIT game

(Bold indicates active player)

39 [*] 39 [*] 39 [*] 39 [*]	Lennie Rosenbluth Lennie Rosenbluth Dennis Wuycik Al Wood Michael Jordan	Canisius Creighton Virginia Georgia Tech	Mar. 15, 1954 at Williamsburg, va. Mar. 15, 1957 at Philadelphia, Pa. Dec. 12, 1970 at Charlotte, N.C. Mar. 28, 1981 at Philadelphia, Pa. Jan. 29, 1983 at Greensboro, N.C.
38* 38 38 38	Lennie Rosenbluth Billy Cunningham Larry Miller Joseph Forte	South Carolina Virginia Virginia Tulsa	Mar. 9, 1957 at Raleigh, N.C. Feb. 23, 1965 at Chapel Hill Jan. 28, 1967 at Chapel Hill Nov. 11, 2000 at Chapel Hill
37 37# 37	Lennie Rosenbluth York Larese Bob Lewis	South Carolina Duke Wake Forest	Dec. 9, 1954 at Chapel Hill Dec. 29, 1959 at Raleigh, N.C. Feb. 3, 1966 at Chapel Hill
36# 36 36 36 36 36 36 36 36 36	Lennie Rosenbluth York Larese Billy Cunningham Bob Lewis Charles Scott Mitch Kupchak Sam Perkins Antawn Jamison Antawn Jamison Antawn Jamison Joseph Forte	Utah South Carolina Clemson N.C. State Tulane Boston College Virginia Pittsburgh N.C. State Maryland Florida State	Dec. 27, 1956 at Raleigh, N.C. Feb. 8, 1961 at Columbia, S.C. Feb. 20, 1965 at Charlotte, N.C. Feb. 14, 1967 at Raleigh, N.C. Dec. 20, 1969 at New Orleans, La. Mar. 22, 1975 at Providence, R.I. Jan. 15, 1983 at Charlottesville, Va. Nov. 29, 1996 at Chapel Hill Jan. 21, 1998 at Raleigh, N.C. Feb. 14, 1998 at Chapel Hill Feb. 22, 2001 at Chapel Hill
35# 35* 35 35 35 35 35 35 35 35 35 35 35	Lennie Rosenbluth Lennie Rosenbluth Lennie Rosenbluth Billy Cunningham Bob Lewis Billy Cunningham Bob Lewis Bob Lewis Charles Scott Charles Scott Mitch Kupchak Hubert Davis Antawn Jamison	Villanova Virginia Duke Wake Forest Virginia Wake Forest Wake Forest Virginia Drake Clemson Tulane Duke Duke	Dec. 29, 1955 at Raleigh, N.C. Mar. 1, 1956 at Raleigh, N.C. Feb. 9, 1957 at Chapel Hill Jan. 6, 1965 at Winston-Salem, N.C. Jan. 16, 1965 at Charlottesville, Va. Feb. 9, 1965 at Chapel Hill Feb. 9, 1965 at Chapel Hill Feb. 22, 1966 at Chapel Hill Mar. 22, 1969 at Louisville, Ky. Jan. 15, 1970 at Clemson, S.C. Feb. 14, 1976 at New Orleans, La. Mar. 8, 1992 at Durham, N.C. Feb. 5, 1998 at Chapel Hill
34 34* 34 34 34 34 34	Lennie Rosenbluth Billy Cunningham Bob Lewis Bob Lewis Bob Lewis Charles Scott Charles Scott	Clemson South Carolina William & Mary Wake Forest NYU N.C. State Duke	Jan. 11, 1957 at Chapel Hill Mar. 5, 1964 at Raleigh, N.C. Dec. 4, 1965 at Chapel Hill Jan. 5, 1966 at Winston-Salem, N.C. Feb. 9, 1966 at New York, N.Y. Feb. 12, 1968 at Chapel Hill Jan. 4, 1969 at Chapel Hill

(Bo	indicates active pi	ayer)	
33	Lennie Rosenbluth	Wake Forest	Feb. 15, 1956 at Chapel Hill
33	Billy Cunningham	Virginia	Jan. 19, 1963 at Charlottesville, Va.
33	Billy Cunningham	Maryland	Feb. 7, 1963 at Chapel Hill
33	Billy Cunningham	Wake Forest	Feb. 8, 1964 at Chapel Hill
33	Billy Cunningham	Clemson	Feb. 14, 1964 at Charlotte, N.C.
33	Billy Cunningham	Virginia	Jan. 16, 1965 at Charlottesville, Va.
33	Larry Miller	Ohio State	Dec. 6, 1965 at Columbus, Ohio
33	Larry Miller	Oregon State	Dec. 30, 1967 at Portland, Ore.
33	Bob Lewis	Vanderbilt	Dec. 11, 1965 at Nashville, Tenn.
33	Bob Lewis	Utah	Dec. 30, 1965 at Raleigh, N.C.
33	Bob Lewis	South Carolina	Feb. 19, 1966 at Charlotte, N.C.
33	Charles Scott	N.C. State	Feb. 9, 1970 at Chapel Hill
33	Al Wood	Virginia Tech	Feb. 3, 1979 at Charlotte, N.C.
33	Al Wood	Virginia	Feb. 3, 1981 at Chapel Hill
33	Brad Daugherty	Fordham	Jan. 9, 1986 at New York, N.Y.
33*	Rasheed Wallace	Maryland	Mar. 11, 1995 at Greensboro, N.C.
33	Antawn Jamison	Duke	Mar. 2, 1997 at Chapel Hill
33	Joseph Forte	Virginia	Jan. 24, 2001 at Chapel Hill
33^	Tyler Hansbrough	Michigan State	Mar. 17, 2007 at Winston-Salem, N.C.
32	Lennie Rosenbluth	Virginia	Jan. 11, 1955 at Chapel Hill
32#	Lennie Rosenbluth	Duke	Dec. 28, 1956 at Raleigh, N.C.
32	Pete Brennan	Wake Forest	Jan. 4, 1958 at Chapel Hill
32	Pete Brennan	NC State	Feb. 18, 1958 at Raleigh, N.C.
32	Tommy Kearns	Clemson	Dec. 7, 1957 at Chapel Hill
32	York Larese	Maryland	Feb. 4, 1959 at Chapel Hill

32	Lennie Rosenbluth	Virginia	Jan. 11, 1955 at Chapel Hill
32#	Lennie Rosenbluth	Duke	Dec. 28, 1956 at Raleigh, N.C.
32	Pete Brennan	Wake Forest	Jan. 4, 1958 at Chapel Hill
32	Pete Brennan	NC State	Feb. 18, 1958 at Raleigh, N.C.
32	Tommy Kearns	Clemson	Dec. 7, 1957 at Chapel Hill
32	York Larese	Maryland	Feb. 4, 1959 at Chapel Hill
32	Doug Moe	Duke	Feb. 6, 1959 at Durham, N.C.
32	Billy Cunningham	Wake Forest	Feb. 9, 1963 at Chapel Hill
32	Billy Cunningham	Kentucky	Dec. 9, 1963 at Lexington, Ky.
32	Charlie Shaffer	Tulane	Dec. 16, 1963 at New Orleans, La.
32	Larry Miller	Richmond	Dec. 8, 1965 at Chapel Hill
32	Bob Lewis	Princeton	Dec. 27, 1965 at Greensboro, N.C.
32*	Larry Miller	Duke	Mar. 11, 1967 at Greensboro, N.C.
32			
	Larry Miller	Virginia Tech	Feb. 10, 1968 at Blacksburg, Va.
32^	Charles Scott	Davidson	Mar. 15, 1969 at College Park, Md.
32	Charles Scott	Rice	Jan. 3, 1970 at Charlotte, N.C.
32	Charles Scott	Clemson	Feb. 13, 1970 at Charlotte, N.C.
32	Phil Ford	N.C. State	Jan. 19, 1977 at Raleigh, N.C.
32	Al Wood	Niagara	Dec. 29, 1978 at Rochester, N.Y.
32*	Al Wood	Duke	Feb. 29, 1980 at Greensboro, N.C.
32	Michael Jordan	Duke	Jan. 22, 1983 at Chapel Hill
32	Michael Jordan	Duke	Mar. 5, 1983 at Durham, N.C.
32	Michael Jordan	N.C. State	Feb. 18, 1984 at Chapel Hill
32^	Shammond Williams	UNC Charlotte	Mar. 14, 1998 at Hartford, Conn.
32	Sean May	Florida State	Mar. 3, 2005 at Chapel Hill
	•		•
31	Lennie Rosenbluth	Maryland	Feb. 12, 1955 at College Park, Md.
0.4	D	0 11 0 11	D 40 4055 1 01 11111

South Carolina

Michigan State

Kansas State

Duke

Duke

Dec. 10, 1955 at Chapel Hill

Feb. 24, 1956 at Chapel Hill

Mar. 22, 1957 at Kansas City, Mo.

Dec. 16, 1960 at Manhattan, Kan.

Feb. 23. 1963 at Durham. N.C.





08 30 Points/15 Rebounds/10 Assists







Dec. 3, 1964 at Athens, Ga. Mar. 6, 2005 at Chapel Hill

0.4	D.II. O		E 10 1001 0 B M
31	Billy Cunningham	Maryland	Feb. 18, 1964 at College Park, Md.
31	Bob Lewis	Vanderbilt	Dec. 14, 1964 at Greensboro, N.C.
31	Larry Miller	Princeton	Jan. 2, 1967 at Chapel Hill
31*	Larry Miller	Wake Forest	Mar. 10, 1967 at Greensboro, N.C.
31^	Bob Lewis	Boston College	Mar. 18, 1967 at College Park, Md.
31*	Larry Miller	Wake Forest	Mar. 7, 1968 at Charlotte, N.C.
31	Charles Scott	Wake Forest	Feb. 5, 1970 at Winston-Salem, N.C.
31	Robert McAdoo	N.C. State	Feb. 7, 1972 at Chapel Hill
31	George Karl	Virginia	Jan. 25, 1973 at Chapel Hill
31	Walter Davis	Duke	Mar. 2, 1974 at Chapel Hill
			•
31	Mitch Kupchak	Houston	Dec. 7, 1974 at Houston, Texas
31*	Walter Davis	Wake Forest	Mar. 6, 1975 at Greensboro, N.C.
31^	Mike O'Koren	UNLV	Mar. 26, 1977 at Atlanta, Ga.
31	Phil Ford	Brigham Young	Dec. 28, 1977 at Honolulu, Hawaii
31	Mike O'Koren	Virginia Tech	Feb. 4, 1978 at Charlotte, N.C.
31	Sam Perkins	St. John's	Dec. 29, 1983 at New York, N.Y.
31	Brad Daugherty	UCLA	Nov. 24, 1985 at Chapel Hill
31	Brad Daugherty	Wake Forest	Jan. 11, 1986 at Greensboro, N.C.
31	J.R. Reid	N.C. State	Jan. 18, 1987 at Chapel Hill
31^	J.R. Reid	Notre Dame	Mar. 19, 1987 at East Rutherford, N.J.
31	Kevin Madden	LIT-Chattanoona	Nov. 18, 1988 at Chapel Hill
31	Scott Williams	Virginia	Jan. 13, 1990 at Chapel Hill
31	Antawn Jamison	Maryland	Jan. 6, 1996 at College Park, Md.
31	Antawn Jamison	Georgia Tech	Feb. 8, 1998 at Atlanta, Ga.
31	Rashad McCants	•	Feb. 10, 2004 at Atlanta, Ga.
31	Nasilau McCalits	Georgia Tech	1 eb. 10, 2004 at Atlanta, Ga.
30	Lennie Rosenbluth	Clemson	Dec. 4, 1954 at Chapel Hill
30	Tony Radovich	Virginia	Jan. 11, 1955 at Chapel Hill
	•	•	•
30#	Lennie Rosenbluth	S. California	Dec. 27, 1954 at Raleigh, N.C.
30	Lennie Rosenbluth	Dartmouth	Dec. 21, 1956 at Boston, Mass.
30	Lennie Rosenbluth	Virginia	Jan. 12, 1957 at Chapel Hill
30	Lennie Rosenbluth	Wake Forest	
			Feb. 26, 1957 at Winston-Salem, N.C.
30#	York Larese	Villanova	Dec. 30, 1960 at Raleigh, N.C.
30	York Larese	Wake Forest	Feb. 11, 1961 at Winston-Salem, N.C.
30	York Larese	South Carolina	Feb. 17, 1961 at Charlotte, N.C.
30	Billy Cunningham	Virginia Tech	Jan. 18, 1964 at Chapel Hill
30	Billy Cunningham	Vanderbilt	Dec. 14, 1964 at Greensboro, N.C.
30	Billy Cunningham	Maryland	Jan. 30, 1965 at College Park, Md.
30	Bob Lewis	Ohio State	Dec. 6, 1965 at Columbus, Ohio
30	Larry Miller	Virginia Tech	Dec. 2, 1967 at Chapel Hill
30	Larry Miller	Clemson	Jan. 13, 1968 at Clemson, S.C.
30	Bill Bunting	Virginia Tech	Jan. 11, 1969 at Chapel Hill
30	Charles Scott	•	
		Georgia Tech	Jan. 14, 1969 at Atlanta, Ga.
30	Bill Bunting	Maryland	Feb. 1, 1969 at Chapel Hill
30	Charles Scott	Virginia	Feb. 3, 1970 at Chapel Hill
30	Dennis Wuycik	Virginia	Dec. 15, 1970 at Chapel Hill
30		•	
	Dennis Wuycik	N.C. State	Feb. 8, 1971 at Raleigh, N.C.
30^	Robert McAdoo	Louisville	Mar. 25, 1972 at Los Angeles, Calif.
30	Mitch Kupchak	Utah	Dec. 28, 1974 at Greensboro, N.C.
30	Phil Ford	Wake Forest	Jan. 2, 1976 at Greensboro, N.C.
30	Phil Ford	Wake Forest	Jan. 14, 1976 at Chapel Hill
30	Mitch Kupchak	Detroit	Feb. 4, 1976 at Detroit, Mich.
30	Phil Ford	N.C. State	Dec. 3, 1977 at Greensboro, N.C.
30	Phil Ford	Virginia	Feb. 18, 1978 at Chapel Hill
30*	Phil Ford	Wake Forest	Mar. 2, 1978 at Greensboro, N.C.
30	Sam Perkins	Rutgers	Dec. 22, 1980 at Charlotte, N.C.
30	Sam Perkins	Clemson	Feb. 2, 1983 at Clemson, S.C.
30	Brad Daugherty	Wake Forest	Feb. 20, 1985 at Chapel Hill
			•
30	J.R. Reid	Illinois	Dec. 19, 1987 at Champaign, III.
30	J.R. Reid	LaSalle	Jan. 9, 1988 at Chapel Hill
30	Steve Bucknall	Clemson	Feb. 1, 1989 at Chapel Hill
30	Hubert Davis	Wake Forest	Feb. 8, 1992 at Chapel Hill
30	Hubert Davis	N.C. State	Feb. 22, 1992 at Chapel Hill
30	Rasheed Wallace	Pittsburgh	Nov. 29, 1994 at Chapel Hill
30	Rashad McCants	Clemson	March 2, 2004 at Chapel Hill
00	aonaa mooana	0.01110011	a. 3.1 2, 200 i at Oliapoi i illi

30 30 30 30 30 30 30 30 30	Sam Perkins Sam Perkins Brad Daugherty J.R. Reid J.R. Reid Steve Bucknall Hubert Davis Hubert Davis Rasheed Wallace	Rutgers Clemson Wake Forest Illinois LaSalle Clemson Wake Forest N.C. State Pittsburgh	Dec. 22, 1980 at Charlotte, N.C. Feb. 2, 1983 at Clemson, S.C. Feb. 20, 1985 at Chapel Hill Dec. 19, 1987 at Champaign, III. Jan. 9, 1988 at Chapel Hill Feb. 1, 1989 at Chapel Hill Feb. 8, 1992 at Chapel Hill Feb. 22, 1992 at Chapel Hill Nov. 29, 1994 at Chapel Hill	
30			March 2, 2004 at Chapel Hill	
No. Player Opponent Date and Site		Date and Site		
30	Rusty Clark	Maryland	Feb. 21, 1968 at Chapel Hill	
28	Billy Cunningham	Maryland	Jan. 13, 1964 at Chapel Hill	
27	Billy Cunningham	Clemson	Feb. 16, 1963 at Charlotte, N.C.	

24 24	Billy Cunningham Sean May	Georgia Duke
23 23 23	Lennie Rosenbluth Paul Likins Billy Cunningham	Clemson Clemson Virginia
22 22	Lennie Rosenbluth Billy Cunningham	William & Mary Maryland
21 21* 21 21 21 21 21 21 21 21	Lennie Rosenbluth Doug Moe Doug Moe Billy Cunningham Billy Cunningham Bobby Jones Mitch Kupchak Sean May Sean May	Virginia Clemson Virginia South Carolina South Carolina Duke Tulane Akron Duke
20 20 20 20 20 20 20 20 20	Lee Shaffer Jim Hudock Billy Cunningham Billy Cunningham Mitch Kupchak Mike O'Koren Serge Zwikker Antawn Jamison	Notre Dame South Carolina Duke Kentucky Clemson Duke S. California Virginia
19 19 19 19 19 19 19^ 19^	Joe Quigg Pete Brennan Doug Moe Doug Moe Billy Cunningham Rusty Clark Robert McAdoo Mitch Kupchak Sean May	Furman William & Mary Clemson Clemson Wake Forest Tulane Louisville Wake Forest Kentucky
18 18 18 18 18 18 18 18 18 18 18 18 18 1	Doug Moe Dick Kepley Doug Moe Doug Moe Billy Cunningham Carry Miller Rusty Clark Rusty Clark Lee Dedmon Robert McAdoo Mitch Kupchak Mike O'Koren Brad Daugherty Antawn Jamison Sean May	South Carolina LSU Creighton Villanova Clemson Maryland Clemson Tulane Notre Dame Clemson N.C. State NYU Boston College Princeton Bowling Green Princeton Virginia Texas A&M Wake Forest Duke
17 17 17 17 17* 17* 17# 17	Lennie Rosenbluth Joe Quigg Lennie Rosenbluth Pete Brennan Doug Moe Doug Moe Doug Moe Jim Hudock	Maryland Clemson Furman Michigan State Virginia LSU Duke South Carolina

Princeton
Virginia
Texas A&M
Wake Forest
Duke
Duke
Duko
Maryland
Clemson
Furman
Michigan State
Virginia
LSU
Duke
South Carolina
Kentucky
Yale
South Carolina
Virginia
Virginia
N.C. State
Clemson
N.C. State
Virginia Tech

Davidson

Wake Forest

17

17

17

17

17

17 17

17 17^

17

Billy Cunningham Billy Cunningham
Billy Cunningham

Billy Cunningham Billy Cunningham

Larry Miller Larry Miller Larry Miller

Rusty Clark

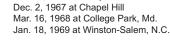
Rusty Clark

Lee Dedmon

Dec. 4, 1955 at Chapel Hill Dec. 4, 1955 at Chapel Hill Feb. 20, 1963 at Chapel Hill
Feb. 7, 1956 at Chapel Hill Feb. 18, 1964 at College Park, Md.
Jan. 10, 1956 at Chapel Hill Mar. 5, 1959 at Raleigh, N.C. Jan. 14, 1961 at Charlottesville, Va Feb. 15, 1963 at Charlotte, N.C. Feb. 19, 1965 at Charlotte, N.C. Jan. 20, 1973 at Chapel Hill Feb. 14, 1976 at New Orleans, La. Dec. 14, 2003 at Chapel Hill Feb. 5, 2004 at Chapel Hill
Jan. 2, 1960 at Charlotte, N.C. Jan. 15, 1962 at Chapel Hill Feb. 2, 1963 at Durham, N.C. Dec. 9, 1963 at Lexington, Ky. Jan. 9, 1975 at Chapel Hill Jan. 13, 1979 at Chapel Hill Dec. 7, 1996 at Charlotte, N.C. Jan. 17, 1996 at Charlottesville, Va
Dec. 4, 1956 at Chapel Hill Jan. 8, 1957 at Williamsburg, Va. Feb. 19, 1960 at Charlotte, N.C. Jan. 31, 1961 at Chapel Hill Feb. 9, 1965 at Chapel Hill Dec. 9, 1966 at Chapel Hill Mar. 25, 1972 at Los Angeles, Calit Jan. 14, 1976 at Chapel Hill Dec. 4, 2004 at Chapel Hill
Feb. 20, 1960 at Charlotte, N.C. Dec. 5, 1960 at Chapel Hill Dec. 19, 1960 at Omaha, Neb. Dec. 30, 1960 at Raleigh, N.C. Dec. 5, 1962 at Chapel Hill Jan. 14, 1963 at College Park, Md. Dec. 3, 1963 at Clemson, S.C. Dec. 16, 1963 at New Orleans, La. Jan. 4, 1964 at Greensboro, N.C. Feb. 14, 1964 at Charlotte, N.C. Jan. 13, 1965 at Chapel Hill Dec. 17, 1966 at Greensboro, N.C. Mar. 18, 1967 at College Park, Md. Dec. 30, 1968 at New York, N.Y. Dec. 30, 1969 at Greensboro, N.C. Dec. 6, 1971 at Princeton, N.J. Feb. 21, 1976 at Chapel Hill Mar. 9, 1980 at Denton, Texas Mar. 8, 1985 at Atlanta, Ga. Mar. 8, 1998 at Greensboro, N.C. Feb. 9, 2005 at Durham, N.C.

Jan. 14, 1956 at Clemson, S.C.
Dec. 4, 1956 at Chapel Hill
Mar. 22, 1957 in Kansas City, Mo.
Mar. 3, 1960 at Raleigh, N.C.
Dec. 5, 1960 at Chapel Hill
Dec. 31, 1960 at Raleigh, N.C.
Feb. 17, 1961 at Charlotte, N.C.
Dec. 17, 1962 at Lexington, Ky.
Jan. 2, 1963 at Chapel Hill
Dec. 2, 1963 at Chapel Hill
Feb. 3, 1964 at Chapel Hill
Feb. 23, 1965 at Chapel Hill
Jan. 13, 1966 at Chapel Hill
Feb. 18, 1966 at Charlotte, N.C.
Jan. 11, 1967 at Chapel Hill

Dec. 17, 1955 at College Park, Md.







Ala.-Birmingham Mar. 15, 1986 at Ogden, Ore.

Mar. 2. 1986 at Durham. N.C.

Jan. 2, 1994 at Chapel Hill

Dec. 22, 1992 at Columbus, Ohio

Dec. 29, 1992 at Honolulu, Hawaii







30 Points/15 Rebounds/10 Assists 2007

Duke

Ohio State

Michigan

Marshall

30-POINT/15-REBOUND/10-ASSIST TOTALS

30-POINT GAMES	Charlie Sl
Lennie Rosenbluth26	Kenny Sn
Billy Cunningham19	Scott Willi
Bob Lewis17	
Charles Scott16	15-R
Larry Miller11	Billy Cunr
Phil Ford8	Doug Moe
Antawn Jamison7	Rusty Cla
York Larese7	Antawn Ja
Al Wood6	Mitch Kup
Mitch Kupchak5	Sean May
Brad Daugherty4	Lennie Ro
Hubert Davis4	Larry Mille
Michael Jordan4	Bobby Jo
Sam Perkins4	Jim Hudo
J.R. Reid4	Brad Dau
Joseph Forte3	Lee Dedn
Dennis Wuycik3	Robert Mo
Bill Bunting2	Sam Perk
Robert McAdoo2	Tyler Han
Rashad McCants2	Brendan I
Mike O'Koren2	George Ly
Rasheed Wallace2	Joe Quigg
Shammond Williams2	Lee Shaff
Tyler Hansbrough2	Pete Bren
Pete Brennan1	Jason Ca
Steve Bucknall1	Dick Kepl
Bill Chamberlin1	Mike O'Ko
Walter Davis1	Ademola
George Glamack1	J.R. Reid
George Karl1	Rasheed
Tommy Kearns1	Al Wood
Kevin Madden1	Bill Buntin
Sean May1	Joseph Fo
Doug Moe1	Rick Fox

Charlie Shaffer	
Kenny Smith	
Scott Williams	1
15-REB. GAMES Billy Cunningham	
Billy Cunningham	.38
Doug Moe	.17
Rusty Clark	.14
Antawn Jamison	.11
Mitch Kupchak	.10
Sean May	.10
Lennie Rosenbluth	.10
Larry Miller	8
Bobby Jones	7
Jim Hudock	5
Brad Daugherty	4
Lee Dedmon	
Robert McAdoo	4
Sam Perkins	
Tyler Hansbrough	
Brendan Haywood	
George Lynch	3
Joe Quigg	3
Lee Shaffer	3
Pete Brennan	
Jason Capel	
Dick Kepley	
Mike O'Koren	
Ademola Okulaja	
J.R. Reid	
Rasheed Wallace	
Al Wood	
Bill Bunting	1

Joseph Forte.....

Tommy LaGarde

IST TOTALS	
Paul Likins Ken McComb Eric Montross Charles Scott Jerry Vayda Jeff Wolf Joe Wolf James Worthy Bob Young Serge Zwikker	
10-ASSIST GAN	
Ed Cota	
Raymond Felton	
Phil Ford	
Kenny Smith	1
Jeff McInnis	1

10-ASSIST GAMES
Ed Cota32
Raymond Felton17
Phil Ford16
Kenny Smith13
Jeff McInnis10
Derrick Phelps7
Jeff Lebo6
Steve Bucknall4
King Rice4
Steve Hale3
Jimmy Black2
Darrell Elston2
Shammond Williams2
Larry Brown1
Jason Capel1
Ronald Curry1
Walter Davis1
Matt Doherty1
Eddie Fogler1
Bobby Frasor1
Brad Hoffman1
Steve Previs1
Johnny Yokley1

Jan. 6. 1973 at Greensboro, N.C.

Feb. 22, 1975 at Charlottesville, Va.

Jan. 22, 1981 at Winston-Salem, N.C.

Mar. 21, 1981 at Salt Lake City, Utah

Dec. 29, 1982 at Honolulu, Hawaii

Feb. 26, 2000 at College Park, Md.

Mar. 14, 1993 at Charlotte, N.C.

Mar. 20. 2005 at Charlotte, N.C.

-				
	17	Lee Dedmon	Rice	Jan. 3, 1970 at Charlotte, N.O.
	17	Lee Dedmon	Florida State	Feb. 22, 1971 at Chapel Hill
	17	Bobby Jones	Nebraska	Jan. 6, 1973 at Greensboro,
	17	Mitch Kupchak	Virginia	Feb. 22, 1975 at Charlottesvi
	17	Mitch Kupchak	Detroit	Feb. 4, 1976 at Detroit, Mich.
	17	Al Wood	Wake Forest	Jan. 22, 1981 at Winston-Sal
	17^	Al Wood	Kansas State	Mar. 21, 1981 at Salt Lake C
	17	Sam Perkins	Oklahoma	Dec. 29, 1982 at Honolulu, H
•	17	Sam Perkins	LSU	Jan. 29, 1984 at Chapel Hill
•	17*	Eric Montross	Georgia Tech	Mar. 14, 1993 at Charlotte, N
•	17	Antawn Jamison	Georgia Tech	Feb. 15, 1997 at Atlanta, Ga.
•	17	Ademola Okulaja	Fla. International	Nov. 16, 1998 at Chapel Hill
	17	Brendan Haywood	Maryland	Feb. 26, 2000 at College Par
•	17^	Sean May	Iowa State	Mar. 20, 2005 at Charlotte, N
•	17	Tyler Hansbrough	Duke	Mar. 4, 2007 at Chapel Hill
	16	Bob Young	South Carolina	Jan. 14, 1955 at Columbia, S

Lennie Rosenbluth

Lennie Rosenbluth

Lennie Rosenbluth

Joe Quigg

Dick Kepley

Doug Moe

Doug Moe

Doug Moe

Jim Hudock

Billy Cunningham

Larry Miller

Rusty Clark

Rusty Clark

Rusty Clark

Larry Miller

Rusty Clark

Bill Bunting

Bobby Jones

Bobby Jones

Bobby Jones

Robert McAdoo

James Worthy

Brad Daugherty

16#

16

16

16

16

16

16

16

16

16

16

16

16

16

16

16

16

16 16

163

16^ 16

16

16

16

16 16

16

16

Tony Radovich1

land State South Carolina Villanova Virginia South Carolina Duke Virginia Wake Forest Virginia Virginia Clemson Indiana

Wake Forest Wake Forest Duke Virginia Maryland Duke William & Mary Penn State Virginia South Carolina Kentucky Duke Biscayne Virginia Tech Maryland

Detroit

Clemson

Jan. 14, 1955 at Columbia, S.C. Dec. 29, 1955 at Raleigh, N.C. Feb. 11, 1956 at Charlottesville, Va. Feb. 22, 1957 at Chapel Hill Mar. 1, 1957 at Durham, N.C. Dec. 8, 1958 at Chapel Hill Feb. 11, 1960 at Chapel Hill Dec. 6, 1960 at Chapel Hill Jan. 14, 1961 at Charlottesville, Va. Feb. 18, 1961 at Charlotte, N.C. Dec. 15, 1962 at Bloomington, Ind. Jan. 9, 1963 at Winston-Salem, N.C. Feb. 9, 1963 at Chapel Hill Feb. 23, 1963 at Durham, N.C. Jan. 16, 1965 at Charlottesville, Va. Jan. 30, 1965 at Chapel Hill Feb. 27, 1965 at Chapel Hill Dec. 4, 1965 at Chapel Hill Dec. 3, 1966 at Greensboro, N.C. Feb. 6, 1968 at Chapel Hill Mar. 8, 1968 at Charlotte, N.C. St. Bonaventure Mar. 15, 1968 at Raleigh, N.C. Dec. 7, 1968 at Lexington, Ky. Jan. 4, 1969 at Chapel Hill Nov. 25, 1972 at Chapel Hill Dec. 9, 1972 at Charlotte, N.C. E. Tennessee St. Dec. 5, 1973 at Chapel Hill Feb. 16, 1972 at College Park, Md. Dec. 15, 1979 at Chapel Hill

Feb. 23, 1985 at Chapel Hill

Brad Daugherty 16 16^ Joe Wolf 16 George Lynch 16 George Lynch 16 Rasheed Wallace 16 Rasheed Wallace 164 Antawn Jamison 16 Antawn Jamison 16 Brendan Haywood Joseph Forte 16 16 Jason Capel Jason Capel 16 16 Sean May 16 Sean May Jerry Vayda Lee Shaffer 15# 15 Lee Shaffer Ken McComb 15# 15 Doug Moe 15 Doug Moe 15 Jim Hudock Jim Hudock 15 Billy Cunningham 15 15 Billy Cunningham 15* Billy Cunningham Billy Cunningham 15 Billy Cunningham Billy Cunningham 15 Larry Miller 15 15 Rusty Clark Rusty Clark 15 Larry Miller 15 15 Rusty Clark Charles Scott 15 15 Rusty Clark 15^ Robert McAdoo **Bobby Jones** 15~ **Bobby Jones** Mitch Kupchak 15 15 Mitch Kupchak 15* Mitch Kupchak 15 Tommy LaGarde Mitch Kupchak 15 Jeff Wolf 15 15' Sam Perkins 15 Sam Perkins 15^ **Brad Daugherty** 15 J.R. Reid 15^ J.R. Reid 15* Rick Fox 15* George Lynch Antawn Jamison 15 15 Antawn Jamison 15 Antawn Jamison 15 Antawn Jamison 15 Antawn Jamison Antawn Jamison 15 15 Ademola Okulaja 15^ Brendan Haywood 15 Sean May 15 Sean May Tyler Hansbrough

Florida State Colorado Maryland Virginia Duke St. Joseph's Texas A&M Miami Virginia Wake Forest Minnesota Virginia Villanova N.C. State South Carolina Virginia N.C. State Georgia Notre Dame South Carolina Alabama Wake Forest N.C. State Virginia Maryland South Carolina Duke Vanderbilt Vanderbilt The Citadel Florida State Oral Roberts Purdue Virginia Virginia Tech Clemson South Florida Duke Yale Wake Forest N.C. State Louisville Duke Loyola-Marymount Virginia Maryland Texas Wake Forest Pittsburgh LSU Florida State Hampton Louisville Mar. 17, 2000 at Birmingham, Ala. Missouri Duke Mar. 6. 2004 at Durham. N.C. Jan. 22, 2005 at Chapel Hill Miami Virginia Tech Jan. 13, 2007 at Blacksburg, Va.

Mar. 11, 1994 at Charlotte, N.C. Mar. 15. 1997 at Winston-Salem. N.C. Feb. 14, 1998 at Chapel Hill Jan. 21, 1999 at Chapel Hill Feb. 1, 2001 at Chapel Hill Dec. 22, 2001 at Charlotte, N.C. Dec. 30, 2001 at Chapel Hill Jan 7 2004 at Chanel Hill Feb. 16, 2005 at Chapel Hill Mar. 2, 1956 at Raleigh, N.C. Dec. 28, 1959 at Raleigh, N.C. Feb. 25, 1960 at Chapel Hill Dec. 30, 1960 at Raleigh, N.C. Jan. 18, 1961 at Raleigh, N.C. Feb. 8, 1961 at Columbia, S.C. Dec. 2, 1961 at Chapel Hill Feb. 14, 1962 at Raleigh, N.C. Dec. 1, 1962 at Chapel Hill Jan. 5, 1963 at South Bend, Ind. Mar. 5, 1964 at Raleigh, N.C. Dec. 19, 1964 at Blacksburg, Va. Jan. 6, 1965 at Winston-Salem, N.C. Feb. 17, 1965 at Raleigh, N.C. Feb. 22, 1966 at Chapel Hill Feb. 22, 1967 at Chapel Hill Feb. 28, 1968 at Chapel Hill Mar. 2, 1968 at Durham, N.C. Dec. 9, 1968 at Charlotte, N.C. Dec. 9, 1968 at Charlotte, N.C. Dec. 22, 1969 at Chapel Hill Mar. 23, 1972 at Los Angeles, Calif. Mar. 17, 1973 at New York, N.Y. Mar. 16, 1974 at New York, N.Y. Jan. 22, 1975 at Chapel Hill Feb. 17, 1975 at Blacksburg, Va. Mar. 7, 1975 at Greensboro, N.C. Dec. 22, 1975 at Tampa, Fla. Feb. 28, 1976 at Chapel Hill Feb. 4, 1980 at Chapel Hill Mar. 6. 1981 at Landover, Md. Jan. 19, 1983 at Chapel Hill Mar. 20, 1986 at Houston, Texas Jan. 10, 1987 at Durham, N.C. Mar. 19, 1988 at Salt Lake City, Utah Mar. 9. 1991 at Charlotte. N.C. Mar. 12. 1993 at Charlotte . N.C. Dec. 30, 1995 at Austin, Texas Jan. 27, 1996 at Chapel Hill Nov. 29. 1996 at Chapel Hill Dec. 18, 1996 at Greensboro, N.C. Feb. 6, 1997 at Chapel Hill Dec. 16, 1997 at Chapel Hill Dec. 17, 1998 at Chapel Hill

10-ASSIST GAMES

Assi	sts	<u>Player</u>	Opponent Date and Site
18	Raymond Felton	George Mason	Dec. 7, 2003 at Chapel Hill
17	Jeff Lebo	UT-Chattanooga	Nov. 18, 1988 at Chapel Hill
17	Ed Cota	UNLV	Dec. 4, 1999 at Charlotte, N.C.
14	Phil Ford	Howard	Nov. 29, 1975 at Chapel Hill
14	Phil Ford	Brigham Young	Dec. 20, 1976 at Chapel Hill
14	Phil Ford	N.C. State	Feb. 23, 1977 at Chapel Hill
14	Ed Cota	Appalachian St.	Jan. 17, 1998 at Chapel Hill
14	Ed Cota	Florida State	Jan. 24, 1998 at Chapel Hill
14~	Raymond Felton	Wyoming	March 24 2003 at Chanel Hill







History & Record Book 30 Points/15 Rebounds/10 Assists








		0 " 0 "	F 00 4000 F 1 1 N O
13*	Larry Brown	South Carolina	Feb. 28, 1963 at Raleigh, N.C.
13	Steve Hale	Duke	Mar. 3, 1984 at Chapel Hill
13	Kenny Smith	Oral Roberts	Dec. 8, 1984 at Chapel Hill
13	Kenny Smith	SMU	Jan. 13, 1985 at Greensboro, N.C.
13	Kenny Smith	The Citadel	Feb. 1, 1985 at Charlotte, N.C.
13	Steve Hale	Clemson	Feb. 23, 1985 at Chapel Hill
13	Kenny Smith	UCLA	Nov. 24, 1985 at Chapel Hill
13	Jeff Lebo	Manhattan	Dec. 27, 1985 at Miami, Fla.
13	Kenny Smith	Miami (Fla.)	Dec. 6, 1986 at Chapel Hill
13	King Rice		Dec. 27, 1989 at Louisville, Ky.
13	0	Kentucky	
	Jeff McInnis	Florida State	Jan. 25, 1995 at Chapel Hill
13	Shammond Williams		Nov. 19, 1997 at Richmond, Va.
13	Ed Cota	N.C. State	Jan. 21, 1998 at Raleigh, N.C.
13	Ed Cota	Georgia Tech	Feb. 8, 1998 at Atlanta, Ga.
13	Ed Cota	Hampton	Nov. 23, 1998 at Hampton, Va.
13	Ed Cota	Wake Forest	Feb. 12, 2000 at Chapel Hill
13	Ed Cota	Duke	Mar. 4, 2000 at Durham, N.C.
12	Phil Ford	Wake Forest	Jan. 15, 1978 at Chapel Hill
12^	Kenny Smith	Notre Dame	Mar. 19, 1987 at East Rutherford, N.J.
12	King Rice	N.C. State	Jan. 20, 1990 at Raleigh, N.C.
12	Derrick Phelps	Houston	Dec. 13, 1992 at Chapel Hill
12	Ed Cota	S. California	Dec. 6, 1996 at Charlotte, N.C.
12	Ed Cota	Florida State	
			Dec. 20, 1997 at Tallahassee, Fla.
12	Ed Cota	Bethune	Dec. 29, 1997 at Daytona Beach, Fla.
4.0	·	Cookman	E 1 E 1000 1 01 1 1 1 1 1 1 1 1 1 1 1 1
12	Ed Cota	Duke	Feb. 5, 1998 at Chapel Hill
12	Ed Cota	Georgia Tech	Dec. 22, 1998 at Atlanta, Ga.
12	Ed Cota	Howard	Jan. 2, 2000 at Chapel Hill
12	Raymond Felton	Davidson	Nov. 24, 2003 at Charlotte, N.C.
12	Raymond Felton	S. California	Nov. 28, 2004 at Chapel Hill
12	Raymond Felton	William & Mary	Jan. 2, 2005 at Chapel Hill
12	Bobby Frasor	Saint Louis	Dec. 7, 2005 at Chapel Hill
			· · , · · · · · · · · · · · · · · · · ·
11	Darrell Elston	Clemson	Jan. 9, 1974 at Clemson, S.C.
11	Darrell Elston	Georgia Tech	Feb. 9, 1974 at Charlotte, N.C.
11	Phil Ford	Wake Forest	Jan. 15, 1975 at Winston-Salem, N.C.
11	Phil Ford		Dec. 20, 1975 at Johnson City, Tenn.
11	Phil Ford	Yale	Jan. 5, 1976 at Chapel Hill
11	Walter Davis	Tulane	Feb. 12, 1977 at Greensboro, N.C.
11	Steve Hale	Fordham	Nov. 25, 1984 at Charlotte, N.C.
11	Konny Cmith	Ctotoon	
1.1	Kenny Smith	Stetson	Jan. 3, 1985 at Orlando, Fla.
11^	Kenny Smith	Pennsylvania	Jan. 3, 1985 at Orlando, Fla. Mar. 12, 1987 at Charlotte, N.C.
	•		
11^	Kenny Smith	Pennsylvania UCLA	Mar. 12, 1987 at Charlotte, N.C. Jan. 2, 1988 at Los Angeles, Calif.
11^ 11	Kenny Smith Jeff Lebo Steve Bucknall	Pennsylvania UCLA Maryland	Mar. 12, 1987 at Charlotte, N.C. Jan. 2, 1988 at Los Angeles, Calif. Jan. 11, 1989 at Chapel Hill
11^ 11 11 11^	Kenny Smith Jeff Lebo Steve Bucknall Steve Bucknall	Pennsylvania UCLA Maryland UCLA	Mar. 12, 1987 at Charlotte, N.C. Jan. 2, 1988 at Los Angeles, Calif. Jan. 11, 1989 at Chapel Hill Mar. 19, 1989 at Atlanta, Ga.
11^ 11 11 11^ 11*	Kenny Smith Jeff Lebo Steve Bucknall Steve Bucknall King Rice	Pennsylvania UCLA Maryland UCLA Virginia	Mar. 12, 1987 at Charlotte, N.C. Jan. 2, 1988 at Los Angeles, Calif. Jan. 11, 1989 at Chapel Hill Mar. 19, 1989 at Atlanta, Ga. Mar. 9, 1990 at Charlotte, N.C.
11^ 11 11 11^ 11* 11	Kenny Smith Jeff Lebo Steve Bucknall Steve Bucknall King Rice Derrick Phelps	Pennsylvania UCLA Maryland UCLA Virginia Wake Forest	Mar. 12, 1987 at Charlotte, N.C. Jan. 2, 1988 at Los Angeles, Calif. Jan. 11, 1989 at Chapel Hill Mar. 19, 1989 at Atlanta, Ga. Mar. 9, 1990 at Charlotte, N.C. Jan. 16, 1992 at Winston-Salem, N.C.
11^ 11 11 11^ 11* 11	Kenny Smith Jeff Lebo Steve Bucknall Steve Bucknall King Rice Derrick Phelps Derrick Phelps	Pennsylvania UCLA Maryland UCLA Virginia Wake Forest Georgia Tech	Mar. 12, 1987 at Charlotte, N.C. Jan. 2, 1988 at Los Angeles, Calif. Jan. 11, 1989 at Chapel Hill Mar. 19, 1989 at Atlanta, Ga. Mar. 9, 1990 at Charlotte, N.C. Jan. 16, 1992 at Winston-Salem, N.C. Feb. 2, 1992 at Atlanta, Ga.
11^ 11 11 11^ 11* 11 11	Kenny Smith Jeff Lebo Steve Bucknall Steve Bucknall King Rice Derrick Phelps Derrick Phelps Jeff McInnis	Pennsylvania UCLA Maryland UCLA Virginia Wake Forest Georgia Tech Marshall	Mar. 12, 1987 at Charlotte, N.C. Jan. 2, 1988 at Los Angeles, Calif. Jan. 11, 1989 at Chapel Hill Mar. 19, 1989 at Atlanta, Ga. Mar. 9, 1990 at Charlotte, N.C. Jan. 16, 1992 at Winston-Salem, N.C. Feb. 2, 1992 at Atlanta, Ga. Jan. 2, 1994 at Chapel Hill
11^ 11 11^ 11^ 11* 11 11	Kenny Smith Jeff Lebo Steve Bucknall Steve Bucknall King Rice Derrick Phelps Derrick Phelps Jeff McInnis Jeff McInnis	Pennsylvania UCLA Maryland UCLA Virginia Wake Forest Georgia Tech Marshall South Carolina	Mar. 12, 1987 at Charlotte, N.C. Jan. 2, 1988 at Los Angeles, Calif. Jan. 11, 1989 at Chapel Hill Mar. 19, 1989 at Atlanta, Ga. Mar. 9, 1990 at Charlotte, N.C. Jan. 16, 1992 at Winston-Salem, N.C. Feb. 2, 1992 at Atlanta, Ga. Jan. 2, 1994 at Chapel Hill Dec. 2, 1994 at Charlotte, N.C.
11^ 11 11^ 11* 11 11 11 11	Kenny Smith Jeff Lebo Steve Bucknall Steve Bucknall King Rice Derrick Phelps Derrick Phelps Jeff McInnis Jeff McInnis	Pennsylvania UCLA Maryland UCLA Virginia Wake Forest Georgia Tech Marshall South Carolina Clemson	Mar. 12, 1987 at Charlotte, N.C. Jan. 2, 1988 at Los Angeles, Calif. Jan. 11, 1989 at Chapel Hill Mar. 19, 1989 at Atlanta, Ga. Mar. 9, 1990 at Charlotte, N.C. Jan. 16, 1992 at Winston-Salem, N.C. Feb. 2, 1992 at Atlanta, Ga. Jan. 2, 1994 at Chapel Hill Dec. 2, 1994 at Charlotte, N.C. Feb. 16, 1995 at Chapel Hill
11^ 11 11^ 11* 11 11 11 11	Kenny Smith Jeff Lebo Steve Bucknall Steve Bucknall King Rice Derrick Phelps Derrick Phelps Jeff McInnis Jeff McInnis Jeff McInnis	Pennsylvania UCLA Maryland UCLA Virginia Wake Forest Georgia Tech Marshall South Carolina Clemson VMI	Mar. 12, 1987 at Charlotte, N.C. Jan. 2, 1988 at Los Angeles, Calif. Jan. 11, 1989 at Chapel Hill Mar. 19, 1989 at Atlanta, Ga. Mar. 9, 1990 at Charlotte, N.C. Jan. 16, 1992 at Winston-Salem, N.C. Feb. 2, 1992 at Atlanta, Ga. Jan. 2, 1994 at Chapel Hill Dec. 2, 1994 at Charlotte, N.C. Feb. 16, 1995 at Chapel Hill Feb. 22, 1996 at Chapel Hill
11^ 11 11^ 11* 11 11 11 11 11	Kenny Smith Jeff Lebo Steve Bucknall Steve Bucknall King Rice Derrick Phelps Derrick Phelps Jeff McInnis Jeff McInnis Jeff McInnis Jeff McInnis	Pennsylvania UCLA Maryland UCLA Virginia Wake Forest Georgia Tech Marshall South Carolina Clemson VMI New Orleans	Mar. 12, 1987 at Charlotte, N.C. Jan. 2, 1988 at Los Angeles, Calif. Jan. 11, 1989 at Chapel Hill Mar. 19, 1989 at Atlanta, Ga. Mar. 9, 1990 at Charlotte, N.C. Jan. 16, 1992 at Winston-Salem, N.C. Feb. 2, 1992 at Atlanta, Ga. Jan. 2, 1994 at Chapel Hill Dec. 2, 1994 at Charlotte, N.C. Feb. 16, 1995 at Chapel Hill Feb. 22, 1996 at Chapel Hill Mar. 15, 1996 at Richmond, Va.
11^ 11 11^ 11* 11 11 11 11 11 11^	Kenny Smith Jeff Lebo Steve Bucknall Steve Bucknall King Rice Derrick Phelps Derrick Phelps Jeff McInnis	Pennsylvania UCLA Maryland UCLA Virginia Wake Forest Georgia Tech Marshall South Carolina Clemson VMI New Orleans Maryland	Mar. 12, 1987 at Charlotte, N.C. Jan. 2, 1988 at Los Angeles, Calif. Jan. 11, 1989 at Chapel Hill Mar. 19, 1989 at Atlanta, Ga. Mar. 9, 1990 at Charlotte, N.C. Jan. 16, 1992 at Winston-Salem, N.C. Feb. 2, 1992 at Atlanta, Ga. Jan. 2, 1994 at Chapel Hill Dec. 2, 1994 at Charlotte, N.C. Feb. 16, 1995 at Chapel Hill Feb. 22, 1996 at Chapel Hill Mar. 15, 1996 at Richmond, Va. Jan. 8, 1997 at Chapel Hill
11^ 11 11^ 11* 11 11 11 11 11	Kenny Smith Jeff Lebo Steve Bucknall Steve Bucknall Steve Bucknall King Rice Derrick Phelps Derrick Phelps Jeff McInnis Jeff McInnis Jeff McInnis Jeff McInnis Jeff McInnis Jeff McInnis Jeff Cota Ed Cota	Pennsylvania UCLA Maryland UCLA Virginia Wake Forest Georgia Tech Marshall South Carolina Clemson VMI New Orleans	Mar. 12, 1987 at Charlotte, N.C. Jan. 2, 1988 at Los Angeles, Calif. Jan. 11, 1989 at Chapel Hill Mar. 19, 1989 at Atlanta, Ga. Mar. 9, 1990 at Charlotte, N.C. Jan. 16, 1992 at Winston-Salem, N.C. Feb. 2, 1992 at Atlanta, Ga. Jan. 2, 1994 at Chapel Hill Dec. 2, 1994 at Charlotte, N.C. Feb. 16, 1995 at Chapel Hill Feb. 22, 1996 at Chapel Hill Mar. 15, 1996 at Richmond, Va. Jan. 8, 1997 at Chapel Hill Mar. 2, 1997 at Chapel Hill
11^ 11 11^ 11* 11 11 11 11 11 11^	Kenny Smith Jeff Lebo Steve Bucknall Steve Bucknall King Rice Derrick Phelps Derrick Phelps Jeff McInnis	Pennsylvania UCLA Maryland UCLA Virginia Wake Forest Georgia Tech Marshall South Carolina Clemson VMI New Orleans Maryland	Mar. 12, 1987 at Charlotte, N.C. Jan. 2, 1988 at Los Angeles, Calif. Jan. 11, 1989 at Chapel Hill Mar. 19, 1989 at Atlanta, Ga. Mar. 9, 1990 at Charlotte, N.C. Jan. 16, 1992 at Winston-Salem, N.C. Feb. 2, 1992 at Atlanta, Ga. Jan. 2, 1994 at Chapel Hill Dec. 2, 1994 at Charlotte, N.C. Feb. 16, 1995 at Chapel Hill Feb. 22, 1996 at Chapel Hill Mar. 15, 1996 at Richmond, Va. Jan. 8, 1997 at Chapel Hill
11^ 11 11^ 11* 11 11 11 11 11 11^	Kenny Smith Jeff Lebo Steve Bucknall Steve Bucknall Steve Bucknall King Rice Derrick Phelps Derrick Phelps Jeff McInnis Jeff McInnis Jeff McInnis Jeff McInnis Jeff McInnis Jeff McInnis Jeff Cota Ed Cota	Pennsylvania UCLA Maryland UCLA Virginia Wake Forest Georgia Tech Marshall South Carolina Clemson VMI New Orleans Maryland Duke	Mar. 12, 1987 at Charlotte, N.C. Jan. 2, 1988 at Los Angeles, Calif. Jan. 11, 1989 at Chapel Hill Mar. 19, 1989 at Atlanta, Ga. Mar. 9, 1990 at Charlotte, N.C. Jan. 16, 1992 at Winston-Salem, N.C. Feb. 2, 1992 at Atlanta, Ga. Jan. 2, 1994 at Chapel Hill Dec. 2, 1994 at Charlotte, N.C. Feb. 16, 1995 at Chapel Hill Feb. 22, 1996 at Chapel Hill Mar. 15, 1996 at Richmond, Va. Jan. 8, 1997 at Chapel Hill Mar. 2, 1997 at Chapel Hill
11^ 11 11^ 11* 11 11 11 11 11 11^ 11	Kenny Smith Jeff Lebo Steve Bucknall Steve Bucknall King Rice Derrick Phelps Derrick Phelps Jeff McInnis Jeff McInnis Jeff McInnis Jeff McInnis Jeff McInnis Ed Cota Ed Cota Ed Cota Ed Cota	Pennsylvania UCLA Maryland UCLA Virginia Wake Forest Georgia Tech Marshall South Carolina Clemson VMI New Orleans Maryland Duke Georgia	Mar. 12, 1987 at Charlotte, N.C. Jan. 2, 1988 at Los Angeles, Calif. Jan. 11, 1989 at Chapel Hill Mar. 19, 1989 at Atlanta, Ga. Mar. 9, 1990 at Charlotte, N.C. Jan. 16, 1992 at Winston-Salem, N.C. Feb. 2, 1992 at Atlanta, Ga. Jan. 2, 1994 at Chapel Hill Dec. 2, 1994 at Chapel Hill Feb. 22, 1996 at Chapel Hill Feb. 22, 1996 at Richmond, Va. Jan. 8, 1997 at Chapel Hill Mar. 2, 1997 at Chapel Hill Nov. 18, 1998 at Chapel Hill Nov. 18, 1998 at Chapel Hill Jan. 13, 1999 at Chapel Hill
11^ 11 11^ 11* 11 11 11 11 11^ 11 11 11 11	Kenny Smith Jeff Lebo Steve Bucknall Steve Bucknall King Rice Derrick Phelps Derrick Phelps Jeff McInnis Jeff McInnis Jeff McInnis Jeff McInnis Jeff McInnis Ed Cota	Pennsylvania UCLA Maryland UCLA Virginia Wake Forest Georgia Tech Marshall South Carolina Clemson VMI New Orleans Maryland Duke Georgia Maryland Duke	Mar. 12, 1987 at Charlotte, N.C. Jan. 2, 1988 at Los Angeles, Calif. Jan. 11, 1989 at Chapel Hill Mar. 19, 1989 at Atlanta, Ga. Mar. 9, 1990 at Charlotte, N.C. Jan. 16, 1992 at Winston-Salem, N.C. Feb. 2, 1992 at Atlanta, Ga. Jan. 2, 1994 at Chapel Hill Dec. 2, 1994 at Charlotte, N.C. Feb. 16, 1995 at Chapel Hill Feb. 22, 1996 at Chapel Hill Mar. 15, 1996 at Richmond, Va. Jan. 8, 1997 at Chapel Hill Mar. 2, 1997 at Chapel Hill Nov. 18, 1998 at Chapel Hill Jon. 13, 1999 at Chapel Hill Mar. 7, 1999 at Chapel Hill Mar. 7, 1999 at Chapel Hill
11^ 11 11^ 11* 11 11 11 11 11 11 11 11 11 11	Kenny Smith Jeff Lebo Steve Bucknall Steve Bucknall King Rice Derrick Phelps Derrick Phelps Jeff McInnis Jeff McInnis Jeff McInnis Jeff McInnis Jeff McInnis Ed Cota	Pennsylvania UCLA Maryland UCLA Virginia Wake Forest Georgia Tech Marshall South Carolina Clemson VMI New Orleans Maryland Duke Georgia Maryland Duke Michigan State	Mar. 12, 1987 at Charlotte, N.C. Jan. 2, 1988 at Los Angeles, Calif. Jan. 11, 1989 at Chapel Hill Mar. 19, 1989 at Atlanta, Ga. Mar. 9, 1990 at Charlotte, N.C. Jan. 16, 1992 at Winston-Salem, N.C. Feb. 2, 1992 at Atlanta, Ga. Jan. 2, 1994 at Chapel Hill Dec. 2, 1994 at Chapel Hill Dec. 2, 1994 at Chapel Hill Feb. 22, 1996 at Chapel Hill Mar. 15, 1996 at Richmond, Va. Jan. 8, 1997 at Chapel Hill Mar. 2, 1997 at Chapel Hill Nov. 18, 1998 at Chapel Hill Jan. 13, 1999 at Chapel Hill Mar. 7, 1999 at Chapel Hill Mar. 7, 1999 at Chapel Hill
11^ 11 11^ 11* 11 11 11 11 11 11 11 11 11 11	Kenny Smith Jeff Lebo Steve Bucknall Steve Bucknall Steve Bucknall King Rice Derrick Phelps Derrick Phelps Jeff McInnis Jeff McInnis Jeff McInnis Jeff McInnis Jeff McInnis Ed Cota	Pennsylvania UCLA Maryland UCLA Virginia Wake Forest Georgia Tech Marshall South Carolina Clemson VMI New Orleans Maryland Duke Georgia Maryland Duke Giengia Maryland Duke Michigan State Indiana	Mar. 12, 1987 at Charlotte, N.C. Jan. 2, 1988 at Los Angeles, Calif. Jan. 11, 1989 at Chapel Hill Mar. 19, 1989 at Atlanta, Ga. Mar. 9, 1990 at Charlotte, N.C. Jan. 16, 1992 at Winston-Salem, N.C. Feb. 2, 1992 at Atlanta, Ga. Jan. 2, 1994 at Chapel Hill Dec. 2, 1994 at Charlotte, N.C. Feb. 16, 1995 at Chapel Hill Feb. 22, 1996 at Chapel Hill Mar. 15, 1996 at Richmond, Va. Jan. 8, 1997 at Chapel Hill Mar. 2, 1997 at Chapel Hill Nov. 18, 1998 at Chapel Hill Jan. 13, 1999 at Chapel Hill Mar. 7, 1999 at Chapel Hill Mar. 7, 1999 at Chapel Hill Dec. 21, 1999 at Chapel Hill
11^ 11 11 11* 11* 11 11 11 11 11 11 11 11 1	Kenny Smith Jeff Lebo Steve Bucknall Steve Bucknall King Rice Derrick Phelps Derrick Phelps Jeff McInnis Jeff McInnis Jeff McInnis Jeff McInnis Jeff McInnis Ed Cota	Pennsylvania UCLA Maryland UCLA Virginia Wake Forest Georgia Tech Marshall South Carolina Clemson VMI New Orleans Maryland Duke Georgia Maryland Duke Michigan State Indiana N.C. State	Mar. 12, 1987 at Charlotte, N.C. Jan. 2, 1988 at Los Angeles, Calif. Jan. 11, 1989 at Chapel Hill Mar. 19, 1989 at Atlanta, Ga. Mar. 9, 1990 at Charlotte, N.C. Jan. 16, 1992 at Winston-Salem, N.C. Feb. 2, 1992 at Atlanta, Ga. Jan. 2, 1994 at Charlotte, N.C. Feb. 16, 1995 at Chapel Hill Dec. 2, 1994 at Charlotte, N.C. Feb. 16, 1995 at Chapel Hill Feb. 22, 1996 at Richmond, Va. Jan. 8, 1997 at Chapel Hill Mar. 2, 1997 at Chapel Hill Nov. 18, 1998 at Chapel Hill Nov. 18, 1999 at Chapel Hill Mar. 7, 1999 at Charlotte, N.C. Dec. 1, 1999 at Chapel Hill Dec. 21, 1999 at East Rutherford, N.J. Feb. 9, 2000 at Raleigh, N.C.
11^ 11 11 11* 11* 11 11 11 11 11 11 11 11 1	Kenny Smith Jeff Lebo Steve Bucknall Steve Bucknall King Rice Derrick Phelps Derrick Phelps Jeff McInnis Jeff McInnis Jeff McInnis Jeff McInnis Jeff McInnis Ed Cota	Pennsylvania UCLA Maryland UCLA Virginia Wake Forest Georgia Tech Marshall South Carolina Clemson VMI New Orleans Maryland Duke Georgia Maryland Duke Michigan State Indiana N.C. State Georgia Tech	Mar. 12, 1987 at Charlotte, N.C. Jan. 2, 1988 at Los Angeles, Calif. Jan. 11, 1989 at Chapel Hill Mar. 19, 1989 at Atlanta, Ga. Mar. 9, 1990 at Charlotte, N.C. Jan. 16, 1992 at Winston-Salem, N.C. Feb. 2, 1992 at Atlanta, Ga. Jan. 2, 1994 at Chapel Hill Dec. 2, 1994 at Chapel Hill Feb. 22, 1996 at Chapel Hill Feb. 22, 1996 at Richmond, Va. Jan. 8, 1997 at Chapel Hill Mar. 15, 1996 at Richmond, Va. Jan. 8, 1997 at Chapel Hill Nov. 18, 1998 at Chapel Hill Nov. 18, 1998 at Chapel Hill Dec. 21, 1999 at Chapel Hill Dec. 21, 1999 at Chapel Hill Dec. 21, 1999 at East Rutherford, N.J. Feb. 9, 2000 at Raleigh, N.C. Mar. 1, 2000 at Chapel Hill
11^ 11 11 11^ 11^ 11 11 11 11 11 11 11 1	Kenny Smith Jeff Lebo Steve Bucknall Steve Bucknall King Rice Derrick Phelps Derrick Phelps Jeff McInnis Jeff McInnis Jeff McInnis Jeff McInnis Jeff McInnis Ed Cota	Pennsylvania UCLA Maryland UCLA Virginia Wake Forest Georgia Tech Marshall South Carolina Clemson VMI New Orleans Maryland Duke Georgia Maryland Duke Michigan State Indiana N.C. State Georgia Tech Florida State	Mar. 12, 1987 at Charlotte, N.C. Jan. 2, 1988 at Los Angeles, Calif. Jan. 11, 1989 at Chapel Hill Mar. 19, 1989 at Atlanta, Ga. Mar. 9, 1990 at Charlotte, N.C. Jan. 16, 1992 at Winston-Salem, N.C. Feb. 2, 1992 at Atlanta, Ga. Jan. 2, 1994 at Chapel Hill Dec. 2, 1994 at Chapel Hill Dec. 2, 1994 at Chapel Hill Feb. 22, 1996 at Chapel Hill Mar. 15, 1996 at Richmond, Va. Jan. 8, 1997 at Chapel Hill Mar. 2, 1997 at Chapel Hill Mar. 2, 1997 at Chapel Hill Mar. 7, 1999 at Chapel Hill Jan. 13, 1999 at Chapel Hill Mar. 7, 1999 at Chapel Hill Dec. 21, 1999 at East Rutherford, N.J. Feb. 9, 2000 at Raleigh, N.C. Mar. 1, 2000 at Chapel Hill Dec. 22, 2002 at Tallahassee, Fla.
11^ 11 11 11* 11* 11 11 11 11 11 11 11 11 1	Kenny Smith Jeff Lebo Steve Bucknall Steve Bucknall Steve Bucknall King Rice Derrick Phelps Derrick Phelps Jeff McInnis Jeff McInnis Jeff McInnis Jeff McInnis Jeff McInnis Ed Cota	Pennsylvania UCLA Maryland UCLA Virginia Wake Forest Georgia Tech Marshall South Carolina Clemson VMI New Orleans Maryland Duke Georgia Maryland Duke Michigan State Indiana N.C. State Georgia Tech Florida State N.C. A & T	Mar. 12, 1987 at Charlotte, N.C. Jan. 2, 1988 at Los Angeles, Calif. Jan. 11, 1989 at Chapel Hill Mar. 19, 1989 at Atlanta, Ga. Mar. 9, 1990 at Charlotte, N.C. Jan. 16, 1992 at Winston-Salem, N.C. Feb. 2, 1992 at Atlanta, Ga. Jan. 2, 1994 at Charlotte, N.C. Feb. 16, 1995 at Chapel Hill Dec. 2, 1994 at Charlotte, N.C. Feb. 16, 1995 at Chapel Hill Feb. 22, 1996 at Richmond, Va. Jan. 8, 1997 at Chapel Hill Mar. 2, 1997 at Chapel Hill Nov. 18, 1998 at Chapel Hill Nov. 18, 1998 at Chapel Hill Mar. 7, 1999 at Chapel Hill Mar. 7, 1999 at Chapel Hill Dec. 21, 1999 at East Rutherford, N.J. Feb. 9, 2000 at Raleigh, N.C. Mar. 1, 2000 at Chapel Hill Dec. 22, 2002 at Tallahassee, Fla. Feb. 18, 2003 at Chapel Hill
11^ 11 11 11* 11* 11 11 11 11 11 11 11 11 1	Kenny Smith Jeff Lebo Steve Bucknall Steve Bucknall King Rice Derrick Phelps Derrick Phelps Jeff McInnis Jeff McInnis Jeff McInnis Jeff McInnis Jeff McInnis Ed Cota E	Pennsylvania UCLA Maryland UCLA Virginia Wake Forest Georgia Tech Marshall South Carolina Clemson VMI New Orleans Maryland Duke Georgia Maryland Duke Michigan State Indiana N.C. State Georgia Tech Florida State N.C. A & T Georgetown	Mar. 12, 1987 at Charlotte, N.C. Jan. 2, 1988 at Los Angeles, Calif. Jan. 11, 1989 at Chapel Hill Mar. 19, 1989 at Atlanta, Ga. Mar. 9, 1990 at Charlotte, N.C. Jan. 16, 1992 at Winston-Salem, N.C. Feb. 2, 1992 at Atlanta, Ga. Jan. 2, 1994 at Chapel Hill Dec. 2, 1994 at Chapel Hill Dec. 2, 1994 at Chapel Hill Feb. 22, 1996 at Chapel Hill Mar. 15, 1996 at Richmond, Va. Jan. 8, 1997 at Chapel Hill Mar. 2, 1997 at Chapel Hill Nov. 18, 1998 at Chapel Hill Jan. 13, 1999 at Chapel Hill Jan. 13, 1999 at Chapel Hill Dec. 21, 1999 at Chapel Hill Dec. 21, 1999 at East Rutherford, N.J. Feb. 9, 2000 at Raleigh, N.C. Mar. 1, 2000 at Chapel Hill Dec. 22, 2002 at Tallahassee, Fla. Feb. 18, 2003 at Chapel Hill Mar. 26, 2003 at Chapel Hill
11^ 11 11 11* 11* 11 11 11 11 11 11 11 11 1	Kenny Smith Jeff Lebo Steve Bucknall Steve Bucknall Steve Bucknall King Rice Derrick Phelps Derrick Phelps Jeff McInnis Jeff McInnis Jeff McInnis Jeff McInnis Jeff McInnis Ed Cota	Pennsylvania UCLA Maryland UCLA Virginia Wake Forest Georgia Tech Marshall South Carolina Clemson VMI New Orleans Maryland Duke Georgia Maryland Duke Michigan State Indiana N.C. State Georgia Tech Florida State N.C. A & T	Mar. 12, 1987 at Charlotte, N.C. Jan. 2, 1988 at Los Angeles, Calif. Jan. 11, 1989 at Chapel Hill Mar. 19, 1989 at Atlanta, Ga. Mar. 9, 1990 at Charlotte, N.C. Jan. 16, 1992 at Winston-Salem, N.C. Feb. 2, 1992 at Atlanta, Ga. Jan. 2, 1994 at Chapel Hill Dec. 2, 1994 at Chapel Hill Dec. 2, 1994 at Chapel Hill Feb. 22, 1996 at Chapel Hill Mar. 15, 1996 at Richmond, Va. Jan. 8, 1997 at Chapel Hill Mar. 2, 1997 at Chapel Hill Nov. 18, 1998 at Chapel Hill Nov. 18, 1998 at Chapel Hill Mar. 7, 1999 at Chapel Hill Mar. 7, 1999 at Chapel Hill Dec. 21, 1999 at East Rutherford, N.J. Feb. 9, 2000 at Raleigh, N.C. Mar. 1, 2000 at Chapel Hill Dec. 22, 2002 at Tallahassee, Fla. Feb. 18, 2003 at Chapel Hill
11^ 11 11 11* 11* 11 11 11 11 11 11 11 11 1	Kenny Smith Jeff Lebo Steve Bucknall Steve Bucknall King Rice Derrick Phelps Derrick Phelps Jeff McInnis Jeff McInnis Jeff McInnis Jeff McInnis Jeff McInnis Ed Cota E	Pennsylvania UCLA Maryland UCLA Virginia Wake Forest Georgia Tech Marshall South Carolina Clemson VMI New Orleans Maryland Duke Georgia Maryland Duke Michigan State Indiana N.C. State Georgia Tech Florida State N.C. A & T Georgetown Wake Forest	Mar. 12, 1987 at Charlotte, N.C. Jan. 2, 1988 at Los Angeles, Calif. Jan. 11, 1989 at Chapel Hill Mar. 19, 1989 at Atlanta, Ga. Mar. 9, 1990 at Charlotte, N.C. Jan. 16, 1992 at Winston-Salem, N.C. Feb. 2, 1992 at Atlanta, Ga. Jan. 2, 1994 at Chapel Hill Dec. 2, 1994 at Chapel Hill Feb. 22, 1996 at Chapel Hill Feb. 22, 1996 at Chapel Hill Mar. 15, 1996 at Richmond, Va. Jan. 8, 1997 at Chapel Hill Nov. 18, 1998 at Chapel Hill Nov. 18, 1998 at Chapel Hill Dec. 2, 1999 at Chapel Hill Dec. 21, 1999 at Chapel Hill Mar. 7, 1999 at Chapel Hill Mar. 7, 1999 at Chapel Hill Dec. 21, 1999 at East Rutherford, N.J. Feb. 9, 2000 at Raleigh, N.C. Mar. 1, 2000 at Chapel Hill Dec. 22, 2002 at Tallahassee, Fla. Feb. 18, 2003 at Chapel Hill Mar. 26, 2003 at Chapel Hill Mar. 26, 2003 at Chapel Hill Mar. 26, 2003 at Chapel Hill
11^ 11 11 11^ 11* 11 11 11 11 11 11 11 11 11 11 11 11	Kenny Smith Jeff Lebo Steve Bucknall Steve Bucknall King Rice Derrick Phelps Derrick Phelps Jeff McInnis Jeff McInnis Jeff McInnis Jeff McInnis Jeff McInnis Ed Cota E	Pennsylvania UCLA Maryland UCLA Virginia Wake Forest Georgia Tech Marshall South Carolina Clemson VMI New Orleans Maryland Duke Georgia Maryland Duke Michigan State Indiana N.C. State Georgia Tech Florida State N.C. A & T Georgetown Wake Forest	Mar. 12, 1987 at Charlotte, N.C. Jan. 2, 1988 at Los Angeles, Calif. Jan. 11, 1989 at Chapel Hill Mar. 19, 1989 at Atlanta, Ga. Mar. 9, 1990 at Charlotte, N.C. Jan. 16, 1992 at Winston-Salem, N.C. Feb. 2, 1992 at Atlanta, Ga. Jan. 2, 1994 at Chapel Hill Dec. 2, 1994 at Charlotte, N.C. Feb. 16, 1995 at Chapel Hill Feb. 22, 1996 at Chapel Hill Mar. 15, 1996 at Richmond, Va. Jan. 8, 1997 at Chapel Hill Mar. 2, 1997 at Chapel Hill Mar. 2, 1997 at Chapel Hill Mar. 7, 1999 at Chapel Hill Mar. 7, 1999 at Chapel Hill Dec. 21, 1999 at Chapel Hill Dec. 21, 1999 at East Rutherford, N.J. Feb. 9, 2000 at Raleigh, N.C. Mar. 1, 2000 at Chapel Hill Dec. 22, 2002 at Tallahassee, Fla. Feb. 18, 2003 at Chapel Hill Mar. 26, 2003 at Chapel Hill Dec. 20, 2003 at Chapel Hill
11^ 11 11 11^ 11* 11 11 11 11 11 11 11 11 11 11 11 11	Kenny Smith Jeff Lebo Steve Bucknall Steve Bucknall King Rice Derrick Phelps Derrick Phelps Jeff McInnis Jeff McInnis Jeff McInnis Jeff McInnis Jeff McInnis Ed Cota E	Pennsylvania UCLA Maryland UCLA Virginia Wake Forest Georgia Tech Marshall South Carolina Clemson VMI New Orleans Maryland Duke Georgia Maryland Duke Michigan State Indiana N.C. State Georgia Tech Florida State N.C. A & T Georgetown Wake Forest Clemson	Mar. 12, 1987 at Charlotte, N.C. Jan. 2, 1988 at Los Angeles, Calif. Jan. 11, 1989 at Chapel Hill Mar. 19, 1989 at Atlanta, Ga. Mar. 9, 1990 at Charlotte, N.C. Jan. 16, 1992 at Winston-Salem, N.C. Feb. 2, 1992 at Atlanta, Ga. Jan. 2, 1994 at Charlotte, N.C. Feb. 16, 1995 at Chapel Hill Dec. 2, 1994 at Charlotte, N.C. Feb. 16, 1995 at Chapel Hill Mar. 15, 1996 at Richmond, Va. Jan. 8, 1997 at Chapel Hill Mar. 2, 1997 at Chapel Hill Mar. 2, 1997 at Chapel Hill Mar. 7, 1999 at Chapel Hill Mar. 7, 1999 at Chapel Hill Dec. 1, 1999 at Chapel Hill Dec. 21, 1999 at East Rutherford, N.J. Feb. 9, 2000 at Raleigh, N.C. Mar. 1, 2000 at Chapel Hill Dec. 22, 2002 at Tallahassee, Fla. Feb. 18, 2003 at Chapel Hill Dec. 20, 2003 at Chapel Hill Dec. 20, 2003 at Chapel Hill
11^ 11 11 11^ 11* 11 11 11 11 11 11 11 11 11 11 11 11	Kenny Smith Jeff Lebo Steve Bucknall Steve Bucknall King Rice Derrick Phelps Derrick Phelps Jeff McInnis Jeff McInnis Jeff McInnis Jeff McInnis Jeff McInnis Ed Cota E	Pennsylvania UCLA Maryland UCLA Virginia Wake Forest Georgia Tech Marshall South Carolina Clemson VMI New Orleans Maryland Duke Georgia Maryland Duke Michigan State Indiana N.C. State Georgia Tech Florida State N.C. A & T Georgetown Wake Forest	Mar. 12, 1987 at Charlotte, N.C. Jan. 2, 1988 at Los Angeles, Calif. Jan. 11, 1989 at Chapel Hill Mar. 19, 1989 at Atlanta, Ga. Mar. 9, 1990 at Charlotte, N.C. Jan. 16, 1992 at Winston-Salem, N.C. Feb. 2, 1992 at Atlanta, Ga. Jan. 2, 1994 at Chapel Hill Dec. 2, 1994 at Charlotte, N.C. Feb. 16, 1995 at Chapel Hill Feb. 22, 1996 at Chapel Hill Mar. 15, 1996 at Richmond, Va. Jan. 8, 1997 at Chapel Hill Mar. 2, 1997 at Chapel Hill Mar. 2, 1997 at Chapel Hill Mar. 7, 1999 at Chapel Hill Mar. 7, 1999 at Chapel Hill Dec. 21, 1999 at Chapel Hill Dec. 21, 1999 at East Rutherford, N.J. Feb. 9, 2000 at Raleigh, N.C. Mar. 1, 2000 at Chapel Hill Dec. 22, 2002 at Tallahassee, Fla. Feb. 18, 2003 at Chapel Hill Mar. 26, 2003 at Chapel Hill Dec. 20, 2003 at Chapel Hill
11^ 11 11 11^ 11* 11 11 11 11 11 11 11 11 11 11 11 11	Kenny Smith Jeff Lebo Steve Bucknall Steve Bucknall King Rice Derrick Phelps Derrick Phelps Jeff McInnis Jeff McInnis Jeff McInnis Jeff McInnis Jeff McInnis Ed Cota E	Pennsylvania UCLA Maryland UCLA Virginia Wake Forest Georgia Tech Marshall South Carolina Clemson VMI New Orleans Maryland Duke Georgia Maryland Duke Michigan State Indiana N.C. State Georgia Tech Florida State N.C. A & T Georgetown Wake Forest Clemson	Mar. 12, 1987 at Charlotte, N.C. Jan. 2, 1988 at Los Angeles, Calif. Jan. 11, 1989 at Chapel Hill Mar. 19, 1989 at Atlanta, Ga. Mar. 9, 1990 at Charlotte, N.C. Jan. 16, 1992 at Winston-Salem, N.C. Feb. 2, 1992 at Atlanta, Ga. Jan. 2, 1994 at Charlotte, N.C. Feb. 16, 1995 at Chapel Hill Dec. 2, 1994 at Charlotte, N.C. Feb. 16, 1995 at Chapel Hill Mar. 15, 1996 at Richmond, Va. Jan. 8, 1997 at Chapel Hill Mar. 2, 1997 at Chapel Hill Mar. 2, 1997 at Chapel Hill Mar. 7, 1999 at Chapel Hill Mar. 7, 1999 at Chapel Hill Dec. 1, 1999 at Chapel Hill Dec. 21, 1999 at East Rutherford, N.J. Feb. 9, 2000 at Raleigh, N.C. Mar. 1, 2000 at Chapel Hill Dec. 22, 2002 at Tallahassee, Fla. Feb. 18, 2003 at Chapel Hill Dec. 20, 2003 at Chapel Hill Dec. 20, 2003 at Chapel Hill
11^ 11 11 11* 11* 11 11 11 11 11 11 11 11 1	Kenny Smith Jeff Lebo Steve Bucknall Steve Bucknall Steve Bucknall King Rice Derrick Phelps Derrick Phelps Jeff McInnis Jeff McInnis Jeff McInnis Jeff McInnis Jeff McInnis Jeff McInnis Ed Cota Ed Co	Pennsylvania UCLA Maryland UCLA Virginia Wake Forest Georgia Tech Marshall South Carolina Clemson VMI New Orleans Maryland Duke Georgia Maryland Duke Michigan State Indiana N.C. State Georgia Tech Florida State N.C. A & T Georgetown Wake Forest Ukake Forest Clemson N.C. State	Mar. 12, 1987 at Charlotte, N.C. Jan. 2, 1988 at Los Angeles, Calif. Jan. 11, 1989 at Chapel Hill Mar. 19, 1989 at Atlanta, Ga. Mar. 9, 1990 at Charlotte, N.C. Jan. 16, 1992 at Winston-Salem, N.C. Feb. 2, 1992 at Atlanta, Ga. Jan. 2, 1994 at Charlotte, N.C. Feb. 16, 1995 at Chapel Hill Dec. 2, 1994 at Charlotte, N.C. Feb. 16, 1995 at Chapel Hill Mar. 15, 1996 at Richmond, Va. Jan. 8, 1997 at Chapel Hill Mar. 2, 1997 at Chapel Hill Nov. 18, 1998 at Chapel Hill Nov. 18, 1998 at Chapel Hill Mar. 7, 1999 at Chapel Hill Mar. 7, 1999 at Chapel Hill Dec. 21, 1999 at East Rutherford, N.J. Feb. 9, 2000 at Raleigh, N.C. Mar. 1, 2000 at Chapel Hill Dec. 22, 2002 at Tallahassee, Fla. Feb. 18, 2003 at Chapel Hill Dec. 20, 2003 at Chapel Hill Dec. 20, 2003 at Chapel Hill Feb. 9, 1965 at Chapel Hill Dec. 16, 1968 at Chapel Hill Dec. 18, 1971 at Greensboro, N.C.
11^ 11 11 11* 11* 11 11 11 11 11 11 11 11 1	Kenny Smith Jeff Lebo Steve Bucknall Steve Bucknall King Rice Derrick Phelps Derrick Phelps Jeff McInnis Jeff McInnis Jeff McInnis Jeff McInnis Jeff McInnis Ed Cota E	Pennsylvania UCLA Maryland UCLA Virginia Wake Forest Georgia Tech Marshall South Carolina Clemson VMI New Orleans Maryland Duke Georgia Maryland Duke Michigan State Indiana N.C. State Georgia Tech Florida State N.C. A & T Georgetown Wake Forest Wake Forest Clemson N.C. State Duke	Mar. 12, 1987 at Charlotte, N.C. Jan. 2, 1988 at Los Angeles, Calif. Jan. 11, 1989 at Chapel Hill Mar. 19, 1989 at Atlanta, Ga. Mar. 9, 1990 at Charlotte, N.C. Jan. 16, 1992 at Winston-Salem, N.C. Feb. 2, 1992 at Atlanta, Ga. Jan. 2, 1994 at Charlotte, N.C. Feb. 16, 1995 at Chapel Hill Dec. 2, 1994 at Charlotte, N.C. Feb. 16, 1995 at Chapel Hill Mar. 15, 1996 at Richmond, Va. Jan. 8, 1997 at Chapel Hill Mar. 2, 1997 at Chapel Hill Nov. 18, 1998 at Chapel Hill Nov. 18, 1998 at Chapel Hill Jan. 13, 1999 at Chapel Hill Mar. 7, 1999 at Chapel Hill Dec. 21, 1999 at Chapel Hill Dec. 21, 1999 at East Rutherford, N.J. Feb. 9, 2000 at Raleigh, N.C. Mar. 1, 2000 at Chapel Hill Dec. 22, 2002 at Tallahassee, Fla. Feb. 18, 2003 at Chapel Hill Dec. 20, 2003 at Chapel Hill Dec. 20, 2003 at Chapel Hill Feb. 9, 1965 at Chapel Hill Dec. 16, 1968 at Chapel Hill Dec. 18, 1971 at Greensboro, N.C. Mar. 3, 1973 at Durham, N.C.
11^ 11 11 11 11 11 11 11 11 11 11 11 11	Kenny Smith Jeff Lebo Steve Bucknall Steve Bucknall King Rice Derrick Phelps Derrick Phelps Jeff McInnis Jeff McInnis Jeff McInnis Jeff McInnis Jeff McInnis Ed Cota E	Pennsylvania UCLA Maryland UCLA Virginia Wake Forest Georgia Tech Marshall South Carolina Clemson VMI New Orleans Maryland Duke Georgia Maryland Duke Michigan State Indiana N.C. State Georgia Tech Florida State N.C. A & T Georgetown Wake Forest Clemson N.C. State Duke Utah	Mar. 12, 1987 at Charlotte, N.C. Jan. 2, 1988 at Los Angeles, Calif. Jan. 11, 1989 at Chapel Hill Mar. 19, 1989 at Atlanta, Ga. Mar. 9, 1990 at Charlotte, N.C. Jan. 16, 1992 at Winston-Salem, N.C. Feb. 2, 1992 at Atlanta, Ga. Jan. 2, 1994 at Chapel Hill Dec. 2, 1994 at Chapel Hill Feb. 22, 1996 at Chapel Hill Feb. 22, 1996 at Richmond, Va. Jan. 8, 1997 at Chapel Hill Mar. 15, 1996 at Richmond, Va. Jan. 8, 1997 at Chapel Hill Nov. 18, 1998 at Chapel Hill Nov. 18, 1998 at Chapel Hill Dar. 7, 1999 at Chapel Hill Dec. 21, 1999 at Chapel Hill Mar. 7, 1999 at Chapel Hill Dec. 21, 1999 at East Rutherford, N.J. Feb. 9, 2000 at Raleigh, N.C. Mar. 1, 2000 at Chapel Hill Dec. 22, 2002 at Tallahassee, Fla. Feb. 18, 2003 at Chapel Hill Mar. 26, 2003 at Chapel Hill Dec. 20, 2003 at Chapel Hill Dec. 16, 1968 at Chapel Hill Dec. 18, 1971 at Greensboro, N.C. Mar. 3, 1973 at Durham, N.C. Dec. 28, 1974 at Greensboro, N.C.

10	Phil Ford	Furman	Feb. 5, 1977 at Charlotte, N.C.
10^	Phil Ford	UNLV	Mar. 26, 1977 at Atlanta, Ga.
10	Jimmy Black	Clemson	Jan. 27, 1982 at Chapel Hill
10^	Jimmy Black	Villanova	Mar. 21, 1982 at Raleigh, N.C.
10	Matt Doherty	Clemson	Feb. 27, 1983 at Chapel Hill
10	Kenny Smith	Duke	Jan. 19, 1985 at Chapel Hill
10	Kenny Smith	N.C. State	Jan. 4, 1986 at Chapel Hill
10	Kenny Smith	Maryland	Jan. 14, 1986 at College Park, Md.
10	Kenny Smith	Georgia Tech	Jan. 25, 1986 at Chapel Hill
10	Kenny Smith	SMU	Dec. 30, 1986 at Dallas, Texas
10	Jeff Lebo	Maryland	Jan. 8, 1987 at Chapel Hill
10	Jeff Lebo	E. Tennessee St.	Feb. 18, 1987 at Chapel Hill
10	Jeff Lebo	Duke	Jan. 21, 1988 at Chapel Hill
10	Steve Bucknall	Wake Forest	Feb. 17, 1988 at Chapel Hill
10^	Steve Bucknall	Michigan	Mar. 23, 1989 at Lexington, Ky.
10	Kina Rice	N.C. State	Feb. 6, 1991 at Raleigh, N.C.
10*	Derrick Phelps	Duke	Mar. 15, 1992 at Charlotte, N.C.
10	Derrick Phelps	Florida State	Feb. 27, 1993 at Tallahassee, Fla.
10	Derrick Phelps	Florida State	Jan. 26, 1994 at Tallahassee, Fla.
10	Derrick Phelps	Florida State	Feb. 26, 1994 at Chapel Hill
10	Jeff McInnis	UNC-Asheville	Dec. 31, 1994 at Chapel Hill
10	Jeff McInnis	Duke	Feb. 2, 1995 at Durham, N.C.
10	Jeff McInnis	Dartmouth	Dec. 16, 1995 at Chapel Hill
10	Jeff McInnis	Florida State	Feb. 24, 1996 at Chapel Hill
10	Ed Cota	Florida State	Feb. 6, 1997 at Chapel Hill
10*	Ed Cota	Virginia	Mar. 7, 1997 at Greensboro, N.C.
10^	Ed Cota	Fairfield	Mar. 13, 1997 at Winston-Salem, N.C.
10	Shammond Williams	UCLA	Nov. 27, 1997 at Anchorage, Alaska
10	Ed Cota	Clemson	Jan. 3, 1998 at Clemson, S.C.
10^	Ed Cota	Weber State	Mar. 11, 1999 at Seattle, Wash.
10	Ed Cota	Purdue	Nov. 22, 1999 at Maui, Hawaii
10	Ed Cota	Virginia	Jan. 18, 2000 at Charlottesville, Va.
10^	Ed Cota	Missouri	Mar. 17, 2000 at Birmingham, Ala.
10^	Ed Cota	Stanford	Mar. 19, 2000 at Birmingham, Ala.
10	Jason Capel	Buffalo	Dec. 17, 2000 at Chapel Hill
10*	Ronald Curry	Clemson	March 9, 2001 at Atlanta, Ga.
10	Raymond Felton	Penn State	Nov. 18, 2002 at Chapel Hill
10	Raymond Felton	Duke	March 9, 2003 at Chapel Hill
10*	Raymond Felton	Maryland	March 14, 2003 at Greensboro, N.C.
10	Raymond Felton	Coastal Carolina	Dec. 30, 2003 at Chapel Hill
10	Raymond Felton	UNC Wilmington	Dec. 28, 2004 at Chapel Hill
10	Raymond Felton	NC State	Feb. 3, 2005 at Chapel Hill
10	Raymond Felton	Connecticut	Feb. 13, 2005 at Hartford, Conn.
10	Raymond Felton	Maryland	Feb. 27, 2005 at College Park, Md.
		-	



Jimmy Black posted two 10-assist games and led the Tar Heels to the 1982 NCAA championship.



10

10

10

10*

10

Phil Ford

Phil Ford

Phil Ford

Phil Ford

Phil Ford

Maryland

Clemson

Maryland

Wake Forest

Miami of Ohio

Jan. 25, 1976 at Chapel Hill

Feb. 18, 1976 at Oxford, Ohio

Mar. 5, 1976 at Landover, Md.

Jan. 22, 1977 at College Park, Md.

Jan. 28, 1976 at Winston-Salem, N.C.



)×:





...

><>>

History & Record Book Annual Team Statistics 2007 Los



CAROLINA'S ANNUAL TEAM STATISTICS 3Pt. Field Goals Field Goals Free Throws Rebounds Year GP Made-Att. Pct. Made-Att. Pct. Made-Att. Pct. Off-Def Tot-Ava. TO BLK STL PF-D Points-Avg. 1946-47 1433-53.1 1947-48 1452-53.8 1486-59.4 1948-49 1949-50 25 614 416 526 1652-57.0 682-2025 33.6 402-709 1767-65.1 1950-51 27 66.8 1951-52 1741-64.5 27 1952-53 27 659 423 2014-74.6 1953-54 21 499-1322 441-701 62.9 859-40.9 478 1439-68.5 37.7 1954-55 21 549-1386 39.6 494-722 68.4 794-37.8 396-21 1592-75.8 623-1515 1106-48 1 1955-56 23 593-862 68.8 417 1839-80 0 411 1956-57 32 860-1996 43 1 817-1165 70 1 1495-46 7 586 2537-79 3 1957-58 26 642-1621 39.6 583-840 69.4 1157-44.5 493 1867-71.8 1958-59 25 648-1509 42 9 501-742 69 1 1132-45.3 444 1797-71 9 1959-60 24 606-1467 41.3 542-715 75.8 1101-45.9 563 1754-73.1 1960-61 23 664-1497 44.4 437-651 67.1 1148-49.9 429 1765-76.7 1961-62 17 450-959 46.9 330-495 66.7 708-41.6 374 1230-72.4 628-1368 352-520 1608-766 1962-63 21 459 676 918-437 390 1963-64 24 731-1625 45.0 399-607 65.7 1171-48.8 477 1861-77.6 1964-65 24 757-1600 47.3 400-605 66.1 1092-45.5 438 1914-79.8 1965-66 27 838-1620 51.7 508-693 78.3 1007-37.3 453 2184-80.9 1966-67 32 1016-2154 47.2 598-894 66.9 1505-47.0 598 2630-82.2 1967-68 32 1028-2261 45.5 624-916 68 1 1511-47 2 570 2680-83.8 1968-69 32 1094-2228 49.1 656-912 71.7 1468-45.9 485 584 2844-88.9 1969-70 931-1936 537-747 1236-45.8 2399-88.9 27 48.1 71.9 403 530 1970-71 1010-1935 686-923 1382-43 2 654 2706-84 6 32 52 2 74.3 586 1971-72 31 1031-1954 52.8 700-942 74.3 1378-44.5 683 641 2762-89.1 1972-73 1150-2181 496-703 1405-42.6 2796-84.7 33 52.7 70.6 855 675 1973-74 28 1015-1952 52.0 407-577 70.5 1144-40.9 677 574 2437-87.0 1974-75 1037-1933 549-556 1090-35.2 699 2417-78 0 31 53.6 70 1 391 1975-76 29 966-1838 52.6 537-715 75.1 1086-37.4 598 74 279 567 2469-85.1 1976-77 33 1054-1961 53.7 651-873 74.6 1124-34.1 656 93 356 684 2759-83.6 1977-78 31 1008-1895 53.2 497-756 65.7 1111-35.8 595 93 294 633-18 2513-81.1 1978-79 861-1614 496-688 936-32.3 428 112 278 533-8 2218-76.5 29 53.3 72.1 1979-80 838-1603 448-669 994-32.6 462 110 225 559-18 2124-73.2 29 52.3 67.0 1980-81 37 1028-1969 52.2 604-826 73.1 1264-34.2 545 146 272 636-17 2660-71.9 1981-82 895-1668 477-689 999-29.4 583 438 2269-66.7 34 53.7 69.2 110 239 471-6 1982-83 36 1072-2082 51.5 629-849 74 1 1268-35.2 597 509 173 248 673-19 2905-80.7 54.3 1073-34.6 1983-84 31 966-1779 551-704 78.3 605 476 157 221 499-10 2483-80.1 1984-85 36 1039-1925 54.0 569-748 76.1 1215-33.8 702 556 159 220 604-24 2647-73.5 1985-86 34 1197-2140 55.9 551-747 73.8 1272-37.4 800 522 152 271 642-20 2945-86.6 1986-87 36 1238-2304 213-488 596-826 72 2 1329-36.9 782 103 662-15 3285-913 53.7 43 6 567 319 1987-88 34 1013-1892 53.5 169-393 43.0 596-820 72.7 1175-34.6 618 581 105 252 574-15 2791-82.1 1988-89 1228-2328 186-478 689-950 1418-38.3 645-17 3331-90.0 37 52.7 38.9 72.5 788 634 122 285 1044-2098 206-565 525-765 1281-37.7 584 309 607-21 2808-82.6 1989-90 34 49.8 36.5 68.6 594 114 1990-91 35 1134-2257 50.2 192-483 39.8 607-866 70.1 1455-41.6 699 566 148 315 574-6 3067-87.6 1991-92 33 1039-2080 50.0 232-599 38.7 534-746 71.6 1264-38.3 616 538 142 283 598-15 2756-83.5 1992-93 38 1219-2407 50.6 168-452 37.2 666-943 70.6 1561-41.1 698 581 145 357 602-10 3272-86.1 144-437 33.0 670-1008 66.5 1531-43 7 649 532 219 579-11 2996-856 1993-94 35 1091-2188 499 285 1994-95 34 1044-2055 50.8 266-648 41.0 517-763 67.8 1290-37.9 576 437 177 211 476-5 2871-84.4 1995-96 32 919-1869 49.2 235-593 39.6 411-613 67.0 420-823 1243-38.8 559 429 110 172 471-6 2484-77.6 1996-97 35 1018-2124 47.9 188-506 37.2 485-713 68.0 530-925 1455-416 632 495 142 261 547-10 2709-774 490-1022 1512-39.8 188 1997-98 38 1131-2184 51.8 185-511 36.2 666-937 699 493 259 533-13 3113-81.9 71.1 1998-99 34 868-1841 47.1 175-460 38.0 517-720 71.8 435-923 1358-39.9 541 530 134 192 505-8 2428-71.4 1999-00 1014-2066 49.1 169-492 34.3 518-740 70.0 438-956 1394-38.7 609 536 178 210 580-11 2715-75.4 36 189-519 532-794 411-952 1363-413 576-8 2611-79 1 2000-01 33 945-1972 47 9 364 67.0 576 518 184 244 2001-02 28 707-1612 43.9 212-606 35.0 396-534 69.0 305-666 971-34.7 477 461 99 167 508-14 2022-72.2 2002-03 900-2062 43.6 290-822 35.3 434-655 400-796 1196-34.2 163 601-8 2524-72.1 35 66.3 555 522 293 2003-04 30 877-1913 45.8 195-555 35 1 515-749 68.8 460-731 1191-39.7 540 462 120 285 554-11 2464-82.1 2004-05 37 1128-2260 49.9 277-687 40.3 724-998 72.5 502-997 1499-40.5 706 594 142 362 662-9 3257-88.0 2005-06 1237-39 9 31 863-1809 47 7 215-573 37.5 519-733 70.8 432-805 552 512 127 242 531-6 2460-794 2006-07 38 1187-2379 49.9 215-600 35.8 669-940 71.2 522-1029 1551-40.8 696 524 173 309 647-7 3258-85.7











				,	OPPO	NENTS'	ANN	IUAL TE	AM STAT	ISTIC	s				
Year 1953-54 1954-55 1955-56 1956-57 1957-58 1958-59	GP 21 21 23 32 26 25	Field Goals Made-Att. 422-1320 563-1542 569-1636 720-2043 605-1563 627-1606	Pct. 32.0 36.5 34.8 35.2 38.7 39.0	3Pt. Field Made-Att		Free Three Made-Att 491-725 471-625 495-747 658-956 475-602 375-598		Rebounds Off-Def	Tot-Avg. 797-37.9 993-47.3 991-43.1 1151-35.9 106140.8 1113-44.5	А	то	BLK	STL	PF-D 452 422-20 487 761 565 500	Points-Avg. 1335-63.6 1599-76.1 1633-71.0 2098-65.5 1688-64.9 1629-65.2
1959-60 1960-61 1961-62 1962-63 1963-64 1964-65 1965-66 1966-67 1967-68 1968-69	24 23 17 21 24 24 27 32 32 32	531-1415 549-1381 472-1042 576-1316 723-1657 752-1681 818-1709 873-1854 912-2052 937-2076	37.5 39.8 45.3 43.8 43.6 44.7 47.9 47.1 44.4 45.1			432-634 414-605 291-475 335-483 413-602 359-531 369-551 531-772 492-708 547-781	68.1 68.4 61.3 69.4 68.6 67.6 66.9 68.8 69.5 70.0		1019-42.5 922-40.1 720-42.4 878-41.8 1054-44.0 1057-44.0 1035-39.0 1392-43.5 1370-42.8 1295-40.5	319				471 450 381 404 477 463 533 701 684 672	1494-62.3 1512-65.7 1235-72.6 1487-70.8 1859-77.5 1863-77.6 2005-75.3 2277-71.2 2316-72.4 2421-75.7
1969-70 1970-71 1971-72 1972-73 1973-74 1974-75 1975-76 1976-77 1977-78	27 16 31 33 28 31 29 33 31 29	798-1810 437-1020 808-1918 967-2161 870-1895 1014-2154 886-1886 978-2050 875-1769 761-1620	44.1 42.8 42.1 44.7 45.9 47.1 47.0 47.7 49.5 47.0			532-742 248-378 597-853 469-679 368-521 389-556 382-541 440-626 442-618 376-508	71.7 65.6 70.0 69.1 70.6 70.0 70.6 70.3 71.5 74.0		1201-44.5 611-38.2 1153-37.2 1237-37.5 1049-37.5 1090-35.2 1010-34.8 1078-32.7 935-30.2 847-29.2	255 368 419 354 391 403 417 453 336			170 218 216 171	567 322 695 725 594 699 699 762 710-40 619-27	2128-78.8 1122-70.1 2213-71.4 2403-72.8 2108-75.3 2417-78.0 2154-74.3 2396-72.6 2192-70.7 1898-65.4
1979-80 1980-81 1981-82 1982-83 1983-84 1984-85 1985-86 1986-87 1987-88	29 37 34 36 31 36 34 36 34	798-1610 975-2128 811-1742 945-2130 851-1892 989-2197 942-2163 1043-2210 939-2063 1147-2530	49.6 45.8 46.6 44.4 45.0 45.0 43.6 47.2 45.5 45.3	130-342 195-519 216-637	38.0 37.6 33.9	375-542 394-579 263-407 476-701 308-476 398-600 462-672 479-689 417-605 439-648	69.2 68.0 64.6 67.9 64.7 66.3 68.8 69.5 68.9 67.7		861-29.7 1065-28.8 873-25.7 1151-32.0 940-30.3 1085-30.1 1108-32.6 1125-31.3 1043-30.7 1338-36.2	401 467 418 489 455 534 523 589 490 603	302 493 569 524 453 561 660 536 654		182 302 188 233 203 285 255 236 260 343	584-29 752-30 641-22 779-33 631-28 607-23 697-25 742-31 687-21 808-21	1971-68.0 2344-63.4 1885-55.4 2469-68.6 2010-64.8 2376-66.0 2346-69.0 2695-74.9 2490-73.2 2949-79.7
1989-90 1990-91 1991-92 1992-93 1993-94 1994-95 1995-96 1996-97 1997-98 1998-99	34 35 33 38 35 34 32 35 38 34	996-2168 974-2329 909-2093 978-2370 923-2336 960-2326 826-2004 867-2154 923-2403 822-2091	45.9 41.8 43.4 43.1 39.5 41.3 41.2 40.3 38.4 39.3	206-565 197-622 232-599 235-716 273-802 299-879 308-857 275-849 282-879 246-752	36.5 31.7 38.7 32.8 34.0 34.0 35.9 32.4 32.1 32.7	452-652 362-568 444-630 405-603 414-636 297-423 313-469 325-523 366-542 316-480	69.3 63.7 70.5 67.2 65.1 70.2 66.7 62.1 67.5 65.8	401-642 447-680 525-703 426-628	1281-35.1 1225-35.0 1119-33.9 1222-32.2 1234-35.3 1230-36.2 1043-32.6 1127-32.2 1228-32.3 1054-31.0	555 519 526 536 498 503 462 453 472 434	581 635 566 581 549 434 369 479 503 378	118 138 134 95 80 98 81 121	293 270 252 273 261 226 224 256 230 267	697-18 708-21 614-19 750-20 791-34 652-22 603-9 644-19 758-26 615-13	2650-77.9 2507-71.6 2494-75.6 2596-68.3 2533-72.4 2516-74.0 2273-71.0 2334-66.7 2494-65.6 2206-64.9
1999-00 2000-01 2001-02 2002-03 2003-04 2004-05 2005-06 2006-07	36 33 28 35 30 37 31 38	953-2338 859-2196 803-1776 920-2103 799-1798 913-2274 779-1894 962-2311	40.8 39.1 45.2 43.7 44.4 40.1 41.1 41.6	229-744 243-749 216-596 225-651 229-650 284-834 200-605 254-751	30.8 32.4 36.2 34.6 35.2 34.1 33.1 33.8	393-569 380-578 386-546 427-618 416-597 490-689 370-522 430-646	69.1 65.7 70.7 69.1 69.7 71.1 70.8 66.6	510-735 469-758 362-685 472-877 364-697 452-770 377-609 425-802	1245-34.6 1227-37.2 1047-37.4 1349-38.5 1061-35.4 1222-33.0 986-31.8 1227-32.3	516 461 394 489 452 500 406 509	419 447 357 581 541 658 465 613	117 108 99 153 125 173 114 152	298 298 259 288 247 328 282 284	662-12 669-16 534-13 637-15 625-22 808-30 639-10 792-29	2528-70.2 2341-70.9 2208-78.9 2492-71.2 2243-74.8 2600-70.3 2128-68.6 2608-68.6









BURGESS McSWAIN ATHLETIC DIRECTOR'S SCHOLAR-ATHLETE AWARD


(Presented annually to the varsity team member recommended by coaches as one who best exemplifies the term "student-athlete." Given in memory of former academic advisor Burgess McSwain.)

1985-86 1986-87	Steve Hale Jeff Lebo
1987-88	Jeff Lebo
1988-89	Jeff Lebo
1989-90	Scott Williams
1990-91	Henrik Rodl
1991-92	Henrik Rodl
1992-93	Henrik Rodl
1993-94	Eric Montross
1994-95	Pearce Landry
1995-96	Dante Calabria
1996-97	Charlie McNairy
1997-98	Brad Frederick
1998-99	Brad Frederick
1999-00	Brian Bersticker
2000-01	Michael Brooker
2001-02	Will Johnson
2002-03	Will Johnson
2003-04	Phillip McLamb
2004-05	Byron Sanders
2005-06	Byron Sanders
2006-07	Wes Miller


BUTCH BENNETT AWARD

(Given to the freshman member of the varsity or junior varsity who exemplifies determination, sportsmanship and sacrifice for the good of the team. Given in memory of a member of the 1967-68 freshman team who died of leukemia. Winner is determined by a vote of his teammates.)

1967-68	Lee Dedmon
1968-69	Steve Previs
1969-70	Donn Johnstor
1970-71	Bobby Jones
1971-72	Brad Hoffman
1972-73	Tony Shaver
1973-74	Woody Coley
1974-75	Phil Ford
1975-76	Ged Doughton
1976-77	Mike O'Koren
1977-78	Al Wood
1978-79	Jimmy Black
1979-80	James Worthy
1980-81	Matt Doherty



Wes Miller won the Burgess McSwain A.D.'s Scholar-Athlete Award in 2007.



Michael Jordan was UNC's co-MVP with Sam Perkins in both 1983 and '84.

1981-82	Michael Jordan
1982-83	Brad Daugherty
1983-84	Kenny Smith
1984-85	Ranzino Smith
1985-86	Jeff Lebo
1986-87	J.R. Reid
1987-88	Rick Fox
1988-89	Hubert Davis
1989-90	George Lynch
1990-91	Pat Sullivan
1991-92	Donald Williams
1992-93	Dante Calabria
1993-94	Rasheed Wallace
1994-95	Shammond Williams
1995-96	Antawn Jamison
1996-97	Ed Cota
1997-98	Brian Bersticker
1998-99	Kris Lang
1999-00	Jonathan Holmes
2000-01	Brian Morrison
2001-02	Jawad Williams
2002-03	David Noel
2003-04	Reyshawn Terry
2004-05	Marvin Williams
2005-06	Tyler Hansbrough
2006-07	Brandan Wright
_000 01	- and winging

CARMICHAEL-COBB AWARD

(Given by Whit Cobb in memory of Cartwright Carmichael and Jack Cobb, Carolina's first All-Americas and stars on the first national championship team in 1924. Awarded to the outstanding defensive player according to coaches' game statistics.)

accoraining to	, coaciioo gaiiio olalii
1967-68	Rusty Clark & Dick
1968-69	Bill Bunting
1969-70	Charles Scott
1970-71	Steve Previs
1971-72	Steve Previs
1972-73	Bobby Jones
1973-74	Bobby Jones
1974-75	Mickey Bell
1975-76	John Kuester
1976-77	John Kuester
1977-78	Dudley Bradley
1978-79	Dudley Bradley
1979-80	Mike O'Koren
1980-81	Al Wood

Statistical Awards

Team statistical awards such as the Mary Frances Andrews Award (best field goal percentage), the Martha Jordan Award (best free throw percentage) and the Oscar Vatz Award (most rebounds) are listed on p. 160-161 with the yearly statistical leaders.

Team captains are listed on p. 177-178.

1981-82	Jimmy Black
1982-83	Matt Doherty
1983-84	Michael Jordan
1984-85	Steve Hale
1985-86	Steve Hale
1986-87	Joe Wolf
1987-88	Steve Bucknall
1988-89	Jeff Lebo
1989-90	King Rice
1990-91	Rick Fox
1991-92	Derrick Phelps
1992-93	Derrick Phelps
1993-94	Derrick Phelps
1994-95	Rasheed Wallace
1995-96	Dante Calabria
1996-97	Ademola Okulaja
1997-98	Vince Carter, Makhtar Ndiaye
1998-99	Brendan Haywood
1999-00	Brendan Haywood
2000-01	Brendan Haywood
2001-02	Kris Lang
2002-03	Raymond Felton
2003-04	Jackie Manuel
2004-05	Jackie Manuel
2005-06	Wes Miller
2006-07	Marcus Ginyard

MOST VALUABLE PLAYER

(Winner determined by a vote of team members.)

(
1950-51	Hugo Kappler
1951-52	Al Lifson
1952-53	Vince Grimaldi
1953-54	Jerry Vayda
1954-55	Lennie Rosenbluth
1955-56	Lennie Rosenbluth
1956-57	Lennie Rosenbluth
1957-58	Pete Brennan
1958-59	Harvey Salz
1959-60	Lee Shaffer
1960-61	Doug Moe
1961-62	Jim Hudock
1962-63	Billy Cunningham
1963-64	Billy Cunningham
1964-65	Billy Cunningham
1965-66	Bob Lewis
1966-67	Bob Lewis, Larry Miller
1967-68	Larry Miller
1968-69	Charles Scott
1969-70	Charles Scott
1970-71	Dennis Wuycik
1971-72	Robert McAdoo, Dennis Wuycik
1972-73	Bobby Jones
1973-74	Bobby Jones
1974-75	Mitch Kupchak
1975-76	Mitch Kupchak
1976-77	Walter Davis
1977-78	Phil Ford
1978-79	Dudley Bradley
4070 00	Miles Oliverse

Mike O'Koren

Brad Daugherty

Brad Daugherty

Kenny Smith

Steve Bucknall

Hubert Davis

George Lynch

J.R. Řeid

Rick Fox

Rick Fox

Michael Jordan, Sam Perkins

Michael Jordan, Sam Perkins

Al Wood James Worthy

1979-80

1980-81

1981-82 1982-83

1983-84

1984-85

1985-86

1986-87

1987-88

1988-89

1989-90

1990-91

1991-92

1992-93














Joseph Forte was Carolina's MVP and the co-ACC Player of the Year in 2001.

1993-94 1994-95 1995-96 1996-97 1997-98 1998-99 1999-00 2000-01 2001-02 2002-03 2003-04 2004-05 2005-06	Derrick Phelps Jerry Stackhouse Jeff McInnis Antawn Jamison Antawn Jamison Ademola Okulaja Ed Cota Joseph Forte Jason Capel, Kris Lang Raymond Felton Rashad McCants Raymond Felton, Sean May David Noel
	David 11001

JIMMIE DEMPSEY AWARD

(Given to the team's overall statistical leader through 2005. The Jimmie Dempsey Award is now given to the

team's most improved player.)			
1971-72	Dennis Wuycik		
1972-73	Bobby Jones		
1973-74	Darrell Elston		
1974-75	Mitch Kupchak		
1975-76	Walter Davis		
1976-77	Walter Davis		
1977-78	Mike O'Koren		
1978-79	Mike O'Koren		
1979-80	Mike O'Koren		
1980-81	Al Wood		
1981-82	Sam Perkins, James Worthy		
1982-83	Sam Perkins		
1983-84	Sam Perkins		
1984-85	Brad Daugherty		
1985-86	Steve Hale		
1986-87	Joe Wolf		
1987-88	J.R. Reid		
1988-89	J.R. Reid		
1989-90	Rick Fox		
1990-91	Rick Fox		
1991-92	George Lynch		
1992-93	George Lynch, Brian Reese		
1993-94	Derrick Phelps		
1994-95	Jerry Stackhouse		
1995-96	Ademola Okulaja		
1996-97	Vince Carter		
1997-98	Vince Carter		
1998-99	Ademola Okulaja		

1999-00	Joseph Forte
2000-01	Joseph Forte
2001-02	Jason Capel
2002-03	Rashad McCants
2003-04	Rashad McCants
2004-05	Sean May
2005-06	Wes Miller
2006-07	Ty Lawson

FOY ROBERSON AWARD

(Most Inspirational Player Award in memory of a former basketball player who was killed in World War II. coaches.)

THE DASKELDE	ili piayer wilo was kilik
	y teammates and coa
1942-43	George McCachren
1943-44	Jack Fitch
1944-45	Jim Jordan
1945-46	Bob Paxton
1946-47	James White
1947-48	Taylor Thorne
1948-49	Dan Nyimicz
1949-50	John Tsantes
1950-51	Charles Thorne
1951-52	Howard Deasy
1952-53	Vince Grimaldi
1953-54	Skippy Winstead
1954-55	Jerry Vayda
1955-56	Jerry Vayda
1956-57	Lennie Rosenbluth
1957-58	Tommy Kearns
1958-59	Danny Lotz
1959-60	Ray Stanley
1960-61	Dick Kepley
1961-62	Donnie Walsh
1962-63	Peppy Callahan
1963-64	Charlie Shaffer
1964-65	Ray Respess
1965-66	Jimmy Moore
1966-67	Donnie Moe
1967-68	Ralph Fletcher
1968-69	Joe Brown
1969-70	Jim Delany
1970-71	Steve Previs
1971-72	Bill Chambers
1972-73	Donn Johnston
1973-74	Ray Hite
1974-75	Mickey Bell
1975-76	Dave Hanners
1976-77	Woody Coley
1977-78	Ged Doughton
1978-79	Ged Doughton
1979-80	John Virgil
1980-81	Eric Kenny
1981-82	Cecil Exum
1982-83	Cecil Exum

Cecil Exum

1983-84

RICK SHARP AWARD
(Award given in memory of Rick Sharp, the Emmy award-winning producer of CBS College Basketball and CBS Sports and a 1964 UNC graduate. Given to the player who contributed the most to the team in practice sessions and behind the scenes as determined by a vote of the team and coaches.)

	,
1984-85	Cliff Morris
1985-86	James Daye
1986-87	Michael Norwood
1987-88	Joe Jenkins
1988-89	David May
1989-90	Matt Wenstrom
1990-91	Scott Cherry
1991-92	Jason Burgess
1992-93	Scott Cherry, Matt Wenstrom
1993-94	Pat Sullivan
1994-95	Charlie McNairy
1995-96	David Neal
1996-97	Charlie McNairy
1997-98	Brad Frederick
1998-99	Scott Williams
1999-00	Michael Brooker
2000-01	Jim Everett
2001-02	Jonathan Holmes
2002-03	Jonathan Holmes
2003-04	Wes Miller
2004-05	Wes Miller

(Beginning in 2005-06, the Rick Sharp Award was combined with the Foy Roberson Award.)



Jim Everett won the Rick Sharp Award as a senior in 2000-01.







NATIONAL PLAYERS OF THE YEAR

Jack Cobb: Helms Foundation, 1926

George Glamack: Helms Foundation, 1940, 1941 Lennie Rosenbluth: Helms Foundation, 1957

Phil Ford: USBWA, NABC, The Sporting News,

John Wooden Award, 1978

James Worthy: Helms Foundation, 1982 (co-winner) Michael Jordan: The Sporting News, 1983; The Sporting News, The Associated Press, United Press International, USBWA, NABC, Basketball Weekly,

John Wooden Award, Naismith Award, 1984 Kenny Smith: Basketball Times, 1987

Jerry Stackhouse: Sports Illustrated, 1995

Antawn Jamison: The Associated Press, John Wooden Award, Naismith Award, NABC, USBWA, The Sporting News, CBS/Chevrolet, Basketball America, Basketball Times, Basketball News, 1998



Bernard Carnevale: Coach, 1970 Frank J. McGuire: Coach, 1977 Dean Smith: Coach, 1983 Billy Cunningham: Player, 1986 Robert McAdoo: Player, 2000 Larry Brown: Coach, 2002

James Worthy: Player, 2003 Roy Williams: Coach, 2007

ALL-AMERICAS

(All first-team selections unless otherwise noted)

Cartwright Carmichael: 1923, 1924 Jack Cobb: 1924, 1925, 1926

George Glamack: 1940, 1941

Jim Jordan: Helms Foundation, 1945 (2nd Team)

John "Hook" Dillon: The Sporting News, 1946; Maxwell, 1946; Converse, 1946

Lennie Rosenbluth: Associated Press, 1956 (2nd Team), 1957; United Press International, 1956 (2nd Team), 1957; Helms Foundation, 1956, 1957; NEA, 1956 (3rd Team), 1957; Colliers, 1956 (3rd Team), 1957; Converse, 1956 (2nd Team), 1957; USBWA, 1957

Tommy Kearns: Converse, 1957 (2nd Team); Associated Press, 1958 (3rd Team)

Pete Brennan: Associated Press, 1958: The Sporting News, 1958; USBWA, 1958; Converse, 1958; United Press International, 1958 (2nd Team), Helms Foundation, 1958 (2nd Team) Lee Shaffer: American Weekly, 1959 (3rd Team); USBWA, 1960

York Larese: Associated Press, 1959 (3rd Team); Coaches, 1960 (3rd Team), 1961 (2nd Team); The Sporting News, 1961 (2nd Team); NEA, 1961 (2nd Team); United Press International, 1961 (3rd Team); Converse, 1961 (2nd Team)

Doug Moe: The Sporting News, 1959 (2nd Team); USBWA, 1961, The Sporting News, 1961 (2nd Team)

Billy Cunningham: USBWA, 1964, 1965; Helms Foundation, 1965; The Sporting News,



Phil Ford (center) won the Wooden Award and was the consensus National Player of the Year as a senior in 1978.

1965 (2nd Team)

Bob Lewis: Helms Foundation, 1966, 1967; Associated Press, 1966 (2nd Team)

Larry Miller: USBWA, 1967, 1968;

Helms Foundation, 1967, 1968; Converse, 1967, 1968; Associated Press, 1968; United Press International, 1968; Coaches, 1968

Charles Scott: USBWA, 1969, 1970; Coaches, 1969, 1970; Helms Foundation, 1969, 1970; Converse, 1969, 1970; Basketball Weekly, 1969, 1970; NBA Coaches. 1970; Associated Press, 1970 (2nd Team); United Press International, 1970 (2nd Team); NEA, 1970

Bill Chamberlain: NBA Coaches, 1972 (2nd Team) Robert McAdoo: NBA Coaches, 1972; Helms Foundation, 1972; NEA, 1972; The Sporting News, 1972; Associated Press, 1972 (2nd Team)

Dennis Wuycik: Helms Foundation, 1972; Basketball Weekly, 1972

Bobby Jones: USBWA, 1974; Coaches, 1974 (2nd Team): Associated Press. 1974 (2nd Team): United Press International, 1974 (2nd Team)

Mitch Kupchak: Citizen Savings (Helms Foundation), 1975, 1976; USBWA, 1976; Coaches, 1976; Converse, 1976; Associated Press, 1976 (2nd Team); United Press International, 1976 (2nd Team); Basketball Weekly, 1976 (3rd Team)

Phil Ford: Basketball Weekly, 1976, 1977, 1978: Coaches, 1976, 1977, 1978; Associated Press, 1976 (2nd Team), 1977, 1978; United Press International, 1976 (2nd Team), 1977 (2nd Team), 1978; Citizen Savings (Helms Foundation), 1976, 1977, 1978; Sporting News, 1976, 1977 (2nd Team), 1978; USBWA, 1977,


> Tommy LaGarde: The Sporting News, 1977 (2nd Team)

Mike O'Koren: Citizen Savings (Helms Foundation), 1978, 1979, 1980; Converse, 1978, 1979, 1980; Basketball Weekly, 1978 (2nd Team), 1979, 1980 (2nd Team); USBWA, 1979, 1980; The Sporting News, 1979, 1980; Coaches, 1979 (2nd Team), 1980 (2nd Team); United Press International, 1979 (2nd Team), 1980 (3rd Team) Al Wood: Converse, 1980, 1981; USBWA, 1981; Citizen Savings (Helms Foundation),

1981; Associated Press, 1981 (2nd Team); NABC, 1981 (2nd Team)

James Worthy: USBWA, 1981, 1982; United Press International, 1982; NABC, 1982; The Sporting News 1982: Basketball Weekly 1982: Naismith, 1982; NBA Coaches, 1982; Converse, 1982; First Interstate Bank (Helms Foundation), 1982; Associated Press, 1982 (2nd Team)

Sam Perkins: USBWA, 1982, 1983, 1984; Converse 1982 1983 1984: First Interstate Bank (Helms Foundation), 1982, 1983, 1984; United Press International, 1982 (2nd Team), 1983, 1984; Naismith, 1982 (2nd Team), 1983, 1984; The Sporting News, 1982 (2nd Team), 1983 (2nd Team), 1984; Basketball Weekly, 1982 (2nd Team), 1983 (2nd Team), 1984; NABC, 1982 (2nd Team), 1983 (2nd Team), 1984 (2nd Team); ESPN, 1983, 1984; ABAUSA, 1983, 1984; Associated Press, 1983 (3rd Team), 1984; Basketball Times, 1983 (3rd Team), 1984; NBA Coaches, 1984



Raymond Felton, Sean May and Rashad McCants earned All-NCAA Final Four honors in 2005.









Michael Jordan: Associated Press, 1983, 1984; United Press International, 1983, 1984; The Sporting News, 1983, 1984; USBWA, 1983, 1984; NABC, 1983, 1984; Naismith, 1983, 1984; NBA Coaches, 1983, 1984; Basketball Weekly, 1983, 1984; ESPN, 1983, 1984; ABAUSA, 1983, 1984; Basketball Times, 1983, 1984; First Interstate Bank (Helms Foundation), 1983, 1984; Converse, 1983, 1984

><

...

 \mathbf{x}

Brad Daugherty: USBWA, 1986; Basketball Weekly, 1986; Associated Press, 1986 (2nd Team); United Press International, 1986 (2nd Team); NABC, 1986 (2nd Team); The Sporting News, 1986 (2nd Team) Kenny Smith: Associated Press, 1987; United Press International, 1987; USBWA, 1987; NABC, 1987; Basketball Times, 1987; Basketball Weekly, 1987; The Sporting News, 1987; Naismith Board, 1987; First Interstate Bank (Helms Foundation), 1987; Converse,

J.R. Reid: Associated Press, 1988; Basketball Weekly, 1988; USBWA, 1988; United Press International, 1988 (2nd Team); The Sporting News, 1988 (2nd Team); Basketball Times, 1988, 1989 (3rd Team); NABC, 1988, 1989 (3rd Team)

Rick Fox: Sporting News, 1991 (3rd Team)

Eric Montross: Naismith, 1994: Classic Games John R. Wooden All-America Team, 1993, 1994; Associated Press, 1993 (2nd Team), 1994 (2nd Team); NABC, 1993 (2nd Team), 1994; The Sporting News, 1993 (2nd Team), 1994 (2nd Team); Basketball Weekly, 1993 (2nd Team), 1994; United Press International, 1993 (3rd Team); Basketball Times, 1993 (3rd Team), 1994; USBWA, 1994 (Honorable Mention)

George Lynch: United Press International, 1993 (Honorable Mention)

Derrick Phelps: Associated Press, 1994 (Honorable Mention)

Jerry Stackhouse: Associated Press, 1995; United Press International, 1995; USBWA, 1995; NABC, 1995; John Wooden Team, 1995; The Sporting News, 1995 (2nd Team); Basketball Times, 1995 (2nd Team)

Rasheed Wallace: The Sporting News, 1995; Basketball Times, 1995; John Wooden Team, 1995; Associated Press, 1995 (2nd Team); United Press International, 1995 (2nd Team); USBWA, 1995 (2nd Team); NABC, 1995 (2nd Team)

Antawn Jamison: Basketball Weekly, 1996 (Honorable Mention): John Wooden Team. 1997: Associated Press, 1997 (2nd Team); NABC, 1997 (2nd Team); The Sporting News, 1997 (2nd Team); Basketball Weekly, 1997 (2nd Team); Basketball Times, 1997 (3rd Team); Associated Press, 1998; NABC, 1998; USBWA, 1998; John Wooden Team, 1998: The Sporting News, 1998: Basketball Times, 1998; Basketball Weekly, 1998; Basketball America, 1998; Basketball News, 1998

Vince Carter: John Wooden Team. 1998: Associated Press, 1998 (2nd Team); The Sporting News, 1998 (2nd Team); Basketball Times, 1998 (2nd Team); Basketball Weekly, 1998 (3rd Team); Basketball News, 1998 (2nd Team); USBWA, 1998 (2nd Team)

Shammond Williams: Basketball News, 1998 (3rd Team); Associated Press, 1998 (Honorable Mention); The Sporting News, 1998 (Honorable Mention); Basketball Weekly, 1998 (Honorable Mention)

Ed Cota: Basketball Weekly, 1998 (Honorable Mention); USBWA, 1999 (Honorable Mention); Basketball Times, 1999 (Honorable Mention); The Sporting News (Honorable Mention), 2000

Ademola Okulaja: USBWA, 1999 (Honorable Mention) Brendan Haywood: The Sporting News, 2001 (2nd Team); NABC (3rd Team)

Joseph Forte: Associated Press, 2001; NABC, 2001; USBWA, 2001; The Sporting News, 2001; Basketball Times, 2001; CBS Sportsline, 2001; ESPN, 2001

Sean May: Associated Press, 2004 (Honorable Mention); ESPN, 2004 (3rd Team); John Wooden Team, 2005; ESPN, 2005; Rupp, 2005; Associated Press,



Dean Smith was named National Coach of the Year four times.

2005 (2nd Team); Sports Illustrated, 2005 (2nd Team); USBWA, 2005 (2nd Team); The Sporting News (2nd Team); Basketball Times (2nd Team)

Rashad McCants: Associated Press, 2004 (3rd Team); Basketball Times, 2004 (2nd Team); CBS, 2004 (2nd Team); Sports Illustrated, 2004 (2nd Team); NABC, 2005 (3rd Team)

Raymond Felton: Associated Press, 2005 (3rd Team) Tyler Hansbrough: The Sporting News, 2006, 2007; USBWA, 2007; Rupp Award, 2006; Associated Press, 2006 (3rd), 2007 (2nd); NABC 2006 (3rd), 2007; Basketball Times 2006 (3rd), 2007 (2nd); John Wooden Team, 2007; Sports Illustrated, 2007 (2nd)

FRESHMAN ALL-AMERICAS

Phil Ford: Basketball Weekly, 1975

Michael Jordan: Basketball Weekly, 1982; NBC, 1982 **Brad Daugherty:** Basketball Weekly, 1983 (2nd Team) J.R. Reid: Basketball Times, 1987; Basketball Weekly,

Jerry Stackhouse: Basketball Weekly, 1994; Basketball Times, 1994

Rasheed Wallace: Basketball Weekly, 1994 (4th Team)

Antawn Jamison: Basketball Weekly, 1996 (2nd Team); Basketball Times, 1996 (2nd Team)

Ed Cota: Basketball Weekly, 1997; Basketball Times, 1997 (2nd Team)

Kris Lang: College Hoops Insider, 1999

Joseph Forte: The Sporting News, 2000; Basketball Times, 2000 (2nd Team)

Marvin Williams: Basketball Times, 2005; The Sporting News, 2005

Tyler Hansbrough: The Sporting News, 2006; Basketball Times, 2006

Brandan Wright: The Sporting News, 2007; Basketball Times, 2007

NATIONAL COACHES OF THE YEAR

Frank McGuire: United Press International, 1957 Dean Smith: National Association of Basketball Coaches, 1977; U.S. Basketball Writers Association. Basketball Weekly, 1979; Medalist, 1982; Naismith,

Bill Guthridge: National Association of Basketball Coaches, Naismith Award, The Sporting News, CBS/Chevrolet, 1998

Matt Doherty: Associated Press, 2001

Roy Williams: Associated Press, USBWA, Rupp Award, SportsIllustrated.com, 2006

U.S. BASKETBALL WRITERS ASSOCIATION DISTRICT COACH OF THE YEAR

Dean Smith: 1993 Matt Doherty: 2001 Roy Williams: 2006

JOE LAPCHICK TROPHY

(Top senior college basketball player)

Sam Perkins: 1984

BOB COUSY AWARD

(Top college point guard) Raymond Felton: 2005

MOST VALUABLE PLAYERS OF REGULAR-SEASON TOURNAMENTS

Pete Brennan: Dixie Classic, 1957

Doug Moe: Dixie Classic, 1960

Bob Lewis: Tampa Invitational, 1966 (Co-Winner)

Larry Miller: Tampa Invitational, 1966 (Co-Winner);

Far West Classic, 1967

Al Wood: Kodak Classic, 1978

Jimmy Black: Cable Car Classic, 1981

Michael Jordan: Greece Invitational, 1983

Sam Perkins: Stanford Invitational, 1983; ECAC Holi-

day Festival, 1983

Brad Daugherty: Great Alaska Shootout, 1985

Jeff Lebo: Central Fidelity Holiday Classic, 1987

Rick Fox: Diet Pepsi Tournament of Champions, 1988; Red Lobster Classic, 1990

George Lynch: Diet Pepsi Tournament of Champions,

1992

Eric Montross: Diet Pepsi Tournament of Champions, 1993

Jerry Stackhouse: Diet Pepsi Tournament of Champions, 1994

Jeff McInnis: Diet Pepsi Tournament of Champions,

1995

Antawn Jamison: Harris Teeter Pepsi Challenge, 1996; Carrs Great Alaska Shootout, 1997; Harris Teeter Pepsi Challenge, 1997

Ed Cota: Chase Preseason NIT, 1998

Jason Capel: Food Lion MVP Classic, 1998; Orange Bowl Classic, 1999

Joseph Forte: Maui Classic, 1999; NABC Classic, 2000; Hardee's Tournament of Champions, 2000

Kris Lang: Food Lion MVP Classic, 1999 Rashad McCants: Preseason NIT, 2002 Raymond Felton: Maui Invitational, 2004









MOST VALUABLE PLAYERS OF POSTSEASON TOURNAMENTS

Lennie Rosenbluth: NCAA East Regional, 1957 Bob Lewis: NCAA East Regional, 1967 Rusty Clark: NCAA East Regional, 1968 Charles Scott: NCAA East Regional, 1969

Bill Chamberlain: NIT, 1971

Dennis Wuycik: NCAA East Regional, 1972 John Kuester: NCAA East Regional, 1977

Al Wood: NCAA West Regional, 1981

James Worthy: NCAA East Regional, 1982; NCAA

Final Four, 1982

Brad Daugherty: NCAA Southeast Regional, 1985 George Lynch: NCAA East Regional, 1993 Donald Williams: NCAA Final Four, 1993

Jerry Stackhouse: NCAA Southeast Regional, 1995
Shammond Williams: NCAA East Regional, 1997
Antawn Jamison: NCAA East Regional, 1998
Joseph Forte: NCAA South Regional, 2000
Sean May: NCAA Syracuse Regional, 2005; NCAA

Final Four, 2005

ALL-SOUTHERN CONFERENCE TEAMS

Cartwright Carmichael: 1922, 1923, 1924 Monk McDonald: 1922, 1924 Jack Cobb: 1924, 1925, 1926

Bill Dodderer: 1924, 1925, 1926 Artie Newcombe: 1926 Tom Alexander: 1932 Virgil Weathers: 1932

Jim McCachren: 1934, 1935, 1936 Stewart "Snooks" Aitken: 1935 Ivan "Jack" Glace: 1935

Earl Ruth: 1937 Paul Severin: 1940

George Glamack: 1940, 1941

Bob Rose: 1941, 1942

Boyce Box: 1944

Bernie Mock: 1944 Manny Alvarez: 1945 Jim Jordan: 1945

John "Hook" Dillon: 1946 Jim White: 1947

Bob Paxton: 1947, 1948 Coy Carson: 1949 Hugo Kappler: 1949



Tyler Hansbrough was named a first-team All-America in 2006 and 2007.

ALL-SOUTHERN CONFERENCE TOURNAMENT TEAMS

(All first-team selections unless otherwise noted)

Cartwright Carmichael: 1924 Monk McDonald: 1924 Jack Cobb: 1925, 1926

Bunn Hackney: 1926, 1927 (2nd Team)

Artie Newcombe: 1926 Bill Dodderer: 1926 (2nd Team) John Purser: 1927 (2nd Team) Tom Alexander: 1932

Virgil Weathers: 1932, 1933 (2nd Team), 1934
Wilmer Hines: 1932 (2nd Team), 1933 (2nd Team)
Stewart "Snooks" Aitken: 1934, 1935

Ivan "Jack" Glace: 1934, 1935 Jim McCachren: 1934, 1935, 1936 Melvin Nelson: 1935 (2nd Team)

Andy Bershak: 1936 (2nd Team), 1937 (2nd Team)

Earl Ruth: 1936 (2nd Team), 1937, 1938 (2nd Team)

Ramsay Potts: 1937 (2nd Team)

George Glamack: 1940, 1941 (2nd Team) Jimmy Howard: 1940 (2nd Team)

Bob Rose: 1941 Bernie Mock: 1944 Boyce Box: 1944

John Dewell: 1944 (2nd Team) Jack Fitch: 1944 (2nd Team) Manny Alvarez: 1945

Jim Jordan: 1945, 1946 (2nd Team)
John Dillon: 1945 (2nd Team), 1946 (2nd Team)
Bob Paxton: 1945 (2nd Team), 1947, 1948
Horace "Bones" McKinney: 1946 (2nd Team)

Jim White: 1947

Jim Hamilton: 1947 (2nd Team)

U.S. BASKETBALL WRITERS ASSOCIATION (USBWA) ALL-DISTRICT TEAMS

Lennie Rosenbluth: 1956, 1957

Pete Brennan: 1958 Lee Shaffer: 1960 York Larese: 1961 Doug Moe: 1961

Billy Cunningham: 1963, 1964, 1965

Bob Lewis: 1966 Larry Miller: 1967, 1968 Charles Scott: 1969, 1970 Dennis Wuycik: 1971, 1972 Robert McAdoo: 1972

George Karl: 1973

Bobby Jones: 1974

Mitch Kupchak: 1976

Phil Ford: 1976, 1977, 1978

Mike O'Koren: 1979, 1980

Al Wood: 1979, 1981

James Worthy: 1981, 1982

Sam Perkins: 1982, 1983, 1984 Michael Jordan: 1983, 1984 Brad Daugherty: 1985, 1986

Kenny Smith: 1985, 1986, 1987 Steve Hale: 1986 Joe Wolf: 1987

J.R. Reid: 1987, 1988, 1989 Jeff Lebo: 1988

Rick Fox: 1990, 1991 Hubert Davis: 1992 George Lynch: 1993

Eric Montross: 1993, 1994 Derrick Phelps: 1994 Jerry Stackhouse: 1995 Rasheed Wallace: 1995

Antawn Jamison: 1996, 1997, 1998

Jeff McInnis: 1996 Vince Carter: 1998

Ed Cota: 1998, 1999, 2000 (2nd Team)

Ademola Okulaja: 1999 Brendan Haywood: 2001 Joseph Forte: 2001

 \sim

Sean May: 2004 (2nd Team), 2005 Rashad McCants: 2004, 2005

Raymond Felton: 2005 David Noel: 2006

Tyler Hansbrough: 2006, 2007

NATIONAL ASSOCIATION OF BASKETBALL COACHES (NABC) ALL-DISTRICT TEAMS

(All first-team selections unless otherwise noted)

Al Wood: 1981

James Worthy: 1981 (2nd Team), 1982 Sam Perkins: 1982, 1983, 1984 Michael Jordan: 1983, 1984 Eric Montross: 1993, 1994

George Lynch: 1993 Derrick Phelps: 1994 (2nd Team)

Jerry Stackhouse: 1995 Rasheed Wallace: 1995 Jeff McInnis: 1996

Dante Calabria: 1996 (2nd Team)

Antawn Jamison: 1996 (2nd Team), 1997, 1998

Vince Carter: 1998

Shammond Williams: 1998 (2nd Team)

Brendan Haywood: 2001 Joseph Forte: 2001

Rashad McCants: 2003 (2nd Team); 2004 (2nd

Team), 2005

Raymond Felton: 2004, 2005

Sean May: 2004 (2nd Team), 2005 (2nd Team)

Tyler Hansbrough: 2006, 2007

Brandan Wright: 2007

REGULAR-SEASON ALL-TOURNAMENT TEAMS

(All first-team selections unless otherwise noted)
Lennie Rosenbluth: Dixie Classic, 1954, 1955, 1956
Pete Brennan: Dixie Classic, 1956, 1957; Kentucky

Invitational, 1957

Dick Kepley: Blue Grass Festival, 1958

Lee Shaffer: Dixie Classic, 1958, 1959; Kentucky Invitational, 1959

York Larese: Kentucky Invitational, 1959; Dixie Classic, 1959, 1960

sic, 1959, 1960 **Doug Moe:** Dixie Classic, 1960

Bob Lewis: Tampa Invitational, 1966

Larry Miller: Tampa Invitational, 1966; Far West Classic, 1967

Charles Scott: Far West Classic, 1967; ECAC Holiday Festival, 1968; Carolina Classic, 1969

Bill Bunting: ECAC Holiday Festival, 1968
Bill Chamberlain: Carolina Classic, 1969; Big Four
Tournament. 1970

Dennis Wuycik: Big Four Tournament, 1971; Sugar Bowl Tournament, 1971

Robert McAdoo: Big Four Tournament, 1971; Sugar

Bowl Tournament, 1971

George Karl: Big Four Tournament, 1971; Rainbow

Classic, 1972 **Bobby Jones:** Big Four Tournament, 1972; Rainbow

Classic, 1972
Ed Stahl: Big Four Tournament, 1972

Mitch Kupchak: International Christmas Tournament,

1972

Phil Ford: International Christmas Tournament, 1974; Big Four Tournament, January 1976, November 1976 (2nd Team), 1977; Far West Classic, 1976; Rainbow Classic, 1977

Tommy LaGarde: Big Four Tournament, January 1976, November 1976 (2nd Team); Far West Classic, 1976

Walter Davis: Big Four Tournament, November 1976 (2nd Team); Far West Classic, 1976

Mike O'Koren: Big Four Tournament, November 1976 (2nd Team), 1977, 1978, 1979; Rainbow Classic, 1977;











Kodak Classic, 1978

Dudley Bradley: Kodak Classic, 1978

Al Wood: Big Four Tournament, 1978, 1979; Kodak Classic, 1978; Great Alaska Shootout, 1980

James Worthy: Great Alaska Shootout, 1980; Big Four Tournament, 1980; Cable Car Classic, 1981

Sam Perkins: Great Alaska Shootout, 1980; Big Four Tournament, 1980 (2nd Team); Rainbow Classic, 1982; Greece Invitational, 1983: Stanford Invitational, 1983: ECAC Holiday Festival, 1983

Jimmy Black: Cable Car Classic, 1981

Michael Jordan: Rainbow Classic, 1982; Greece Invitational, 1983

Buzz Peterson: Greece Invitational, 1983; Stanford Invitational, 1983

Matt Doherty: Stanford Invitational, 1983; ECAC Holiday Festival, 1983

Brad Daugherty: ECAC Holiday Festival, 1983; Great Alaska Shootout, 1985; Orange Bowl Classic, 1985

Kenny Smith: Great Alaska Shootout, 1985; Dallas Morning News Classic, 1986

Jeff Lebo: Orange Bowl Classic, 1985; Central Fidelity Holiday Classic, 1987

Joe Wolf: Dallas Morning News Classic, 1986

Scott Williams: Central Fidelity Holiday Classic, 1987; Diet Pepsi Tournament of Champions, 1988

Rick Fox: Diet Pepsi Tournament of Champions, 1988; Maui Classic, 1989; Mile High Classic, 1989; Red Lobster Classic, 1990

George Lynch: Diet Pepsi Tournament of Champions, 1990 & 1992: Red Lobster Classic, 1990: Kraft Rainbow Classic, 1992

Pete Chilcutt: Red Lobster Classic, 1990

Eric Montross: Diet Pepsi Tournament of Champions,

1991, 1992; Kraft Rainbow Classic, 1992 Donald Williams: Diet Pepsi Tournament of Champions,

1992, 1993; Preseason NIT, 1993 Jerry Stackhouse: Diet Pepsi Tournament of Champions, 1994

Rasheed Wallace: Diet Pepsi Tournament of Champions, 1994

Jeff McInnis: Diet Pepsi Tournament of Champions, 1994, 1995; Maui Classic, 1995

Dante Calabria: Diet Pepsi Tournament of Champions, 1995

Antawn Jamison: Diet Pepsi Tournament of Champions, 1995; Harris Teeter Pepsi Challenge, 1996; Carrs Great Alaska Shootout, 1997

Serge Zwikker: Harris Teeter Pepsi Challenge, 1996 Vince Carter: Carrs Great Alaska Shootout, 1997

Ed Cota: Carrs Great Alaska Shootout, 1997: Chase Preseason NIT, 1998; Harris Teeter Pepsi Challenge, 1998: Maui Invitational, 1999: Food Lion MVP Classic. 1999

Brendan Haywood: Chase Preseason NIT, 1998; Maui Invitational, 1999; NABC Classic, 2000

Jason Capel: Harris Teeter Pepsi Challenge, 1998; Food Lion MVP Classic, 1999

Kris Lang: Food Lion MVP Classic, 1999; Hardee's Tournament of Champions, 2000

Joseph Forte: Maui Invitational, 1999; NABC Classic, 2000; Hardee's Tournament of Champions, 2000

Raymond Felton: Preseason NIT, 2002; Maui Invitational, 2004

Jackie Manuel: Preseason NIT, 2002

Rashad McCants: Preseason NIT, 2002; Maui Invita-

Tyler Hansbrough: Preseason NIT, 2006 Brandan Wright: Preseason NIT, 2006

POSTSEASON ALL-TOURNAMENT TEAMS

(All first-team selections unless otherwise noted) Lennie Rosenbluth: NCAA Final Four, 1957

Pete Brennan: NCAA Final Four, 1957 Bob Lewis: NCAA East Regional, 1967

Rusty Clark: NCAA East Regional, 1967, 1968; NCAA

Final Four, 1967 (2nd Team)

Larry Miller: NCAA East Regional, 1967, 1968; NCAA Final Four, 1968

Charles Scott: NCAA East Regional, 1968, 1969;

NCAA Final Four, 1968 (2nd Team) Bill Bunting: NCAA East Regional, 1969

Bill Chamberlain: NIT, 1971

Dennis Wuycik: NCAA East Regional, 1972

Robert McAdoo: NCAA East Regional, 1972; NCAA Final Four, 1972

George Karl: NCAA East Regional, 1972; NIT, 1973

Bobby Jones: NIT, 1973 Brad Hoffman: NCAA East Regional, 1975

Mitch Kupchak: NCAA East Regional, 1975 Phil Ford: NCAA East Regional, 1975 (2nd Team)

Walter Davis: NCAA East Regional, 1977 John Kuester: NCAA East Regional, 1977 Mike O'Koren: NCAA Final Four, 1977

Al Wood: NCAA West Regional, 1981; NCAA Final Four, 1981

James Worthy: NCAA West Regional, 1981; NCAA East Regional, 1982; NCAA Final Four, 1982

Sam Perkins: NCAA West Regional, 1981; NCAA East

Regional, 1982; NCAA Final Four, 1982 Jimmy Black: NCAA East Regional, 1982

Michael Jordan: NCAA Final Four, 1982; NCAA East Regional, 1983

Brad Daugherty: NCAA Southeast Sub-Regional, 1985; NCAA Southeast Regional, 1985; NCAA West Regional, 1986

Kenny Smith: NCAA Southeast Sub-Regional, 1985: NCAA Southeast Regional, 1985

J.R. Reid: NCAA East Regional, 1987; NCAA West Regional, 1988; NCAA Southeast Regional, 1989

Rick Fox: NCAA East Regional, 1991 Hubert Davis: NCAA East Regional, 1991 Eric Montross: NCAA Southeast Regional, 1992; NCAA East Regional, 1993; NCAA Final Four, 1993 George Lynch: NCAA East Regional, 1993; NCAA

Final Four, 1993

Donald Williams: NCAA East Regional, 1993; NCAA Final Four, 1993; NCAA Southeast Regional, 1995 Jerry Stackhouse: NCAA Southeast Regional, 1995 Rasheed Wallace: NCAA Southeast Regional, 1995 Shammond Williams: NCAA East Regional, 1997; NCAA East Regional, 1998

Antawn Jamison: NCAA East Regional, 1997; NCAA East Regional, 1998

Vince Carter: NCAA East Regional, 1997; NCAA East Regional, 1998

Ed Cota: NCAA East Regional, 1997; NCAA East Regional, 1998; NCAA South Regional, 2000

Jason Capel: NCAA South Regional, 2000 Joseph Forte: NCAA South Regional, 2000 Sean May: NCAA Syracuse Regional, 2005; NCAA

Final Four, 2005 Rashad McCants: NCAA Syracuse Regional, 2005; NCAA Final Four, 2005

Raymond Felton: NCAA Final Four, 2005 Tyler Hansbrough: NCAA East Regional, 2007 Brandan Wright: NCAA East Regional, 2007

COLLEGE SPORTS INFORMATION DIRECTORS OF AMERICA (CoSIDA) ACADEMIC ALL-AMERICA TEAMS

(All first-team selections unless otherwise noted)

Billy Cunningham: 1965 Charles Scott: 1970 Steve Previs: 1972

Dennis Wuycik: 1972 Kim Huband: 1972 (3rd Team)

Brad Hoffman: 1975 Ed Stahl: 1975

Tommy LaGarde: 1975, 1976 Bruce Buckley: 1976 (2nd Team) Steve Hale: 1986

Henrik Rodl: 1993 (3rd Team)

Eric Montross: 1994

NCAA POST-GRADUATE SCHOLARSHIP WINNERS

Bob Bennett: 1966 John O'Donnell: 1974 Bruce Buckley: 1977 Steve Hale: 1986 Pearce Landry: 1995

ACADEMIC ALL-ACC TEAM

Charlie Shaffer: 1963, 1964 Billy Cunningham: 1965 Tom Gauntlett: 1967 Charles Scott: 1970 Dave Chadwick: 1971

Kim Huband: 1972 Steve Previs: 1972 Dennis Wuycik: 1972 John O'Donnell: 1973, 1974

Brad Hoffman: 1975 Ed Stahl: 1975

Tommy LaGarde: 1975, 1976, 1977 **Bruce Buckley:** 1976, 1977

Eric Kenny: 1981 Matt Doherty: 1984 Steve Hale: 1984, 1985, 1986

James Daye: 1986

Jeff Lebo: 1988 David May: 1988, 1989

Henrik Rodl: 1990, 1991, 1992, 1993 Jason Burgess: 1992 Eric Montross: 1993, 1994 Matt Wenstrom: 1993

Pearce Landry: 1994, 1995 Pat Sullivan: 1995 Will Johnson: 2001, 2003 Jason Capel: 2002

Kris Lang: 2002 Byron Sanders: 2004, 2006

Melvin Scott: 2005



Henrik Rodl is Carolina's only four-time Academic All-ACC honoree.











ACC 50TH ANNIVERSARY TEAM

Lennie Rosenbluth: 1955-57	
Billy Cunningham: 1963-65	
Larry Miller: 1966-68	
Charles Scott: 1968-70	
Bobby Jones: 1972-74	
Walter Davis: 1974-77	
Phil Ford: 1974-78	
James Worthy: 1980-82	
Sam Perkins: 1981-84	
Michael Jordan: 1982-84	
Brad Daugherty: 1983-86	
Antawn Jamison: 1996-98	

ACC PLAYERS OF THE YEAR

Lennie Rosenbluth: 1957
Pete Brennan: 1958
Lee Shaffer: 1960
Billy Cunningham: 1965
Larry Miller: 1967, 1968
Mitch Kupchak: 1976
Phil Ford: 1978
Michael Jordan: 1984
Antawn Jamison: 1998
Joseph Forte: 2001 (co-winner)
• , ,

ACC COACHES OF THE YEAR

Frank McGuire: 1957
Dean Smith: 1967, 1968, 1971, 1976,
1977, 1979, 1988, 1993
Bill Guthridge: 1998
Roy Williams: 2006

ACC ATHLETES OF THE YEAR

(The Anthony J. McKevlin Award)	
Lennie Rosenbluth: 1957	
Larry Miller: 1967	
Charles Scott: 1970 (co-winner)	
Phil Ford: 1977, 1978	
James Worthy: 1982	
Michael Jordan: 1984	
Antawn Jamison: 1998	
Sean May: 2005	No.

ACC ROOKIES OF THE YEAR

Sam Perkins: 1981
Michael Jordan: 1982
J.R. Reid: 1987
Ed Cota: 1997
Joseph Forte: 2000
Marvin Williams: 2005
Tyler Hansbrough: 2006
Brandan Wright: 2007
_



Brandan Wright was named the 2007 ACC Rookie of the Year and ACC Tournament MVP.

ACC TOURNAMENT MVPs

7100 1001111111111111111111
Lennie Rosenbluth: 1957
Larry Miller: 1967, 1968
Charles Scott: 1969
Lee Dedmon: 1971 (co-Winner)
Robert McAdoo: 1972
Phil Ford: 1975
John Kuester: 1977
Dudley Bradley: 1979
Sam Perkins: 1981
James Worthy: 1982
J.R. Reid: 1989
Rick Fox: 1991
Jerry Stackhouse: 1994
Shammond Williams: 1997
Antawn Jamison: 1998
Brandan Wright: 2007

ALL-ACC TEAMS

(All first-team	selections	unless	other-
wise noted)			

Jerry Vayda: 1954 (2nd Team)		
Lennie Rosenbluth: 1955, 1956, 1957		
Tommy Kearns: 1957, 1958		
Pete Brennan: 1957 (2nd Team), 1958		
Doug Moe: 1959, 1961		
Lee Shaffer: 1959 (2nd Team), 1960		
York Larese: 1959, 1960, 1961		
Larry Brown: 1962 (2nd Team), 1963		
Jim Hudock: 1962 (2nd Team)		
Billy Cunningham: 1963, 1964, 1965		
Bob Lewis: 1965 (2nd Team), 1966,		
1967		
Larry Miller: 1966 (2nd Team) 1967		

	1968
	Rusty Clark: 1968 (2nd Team)
	Charles Scott: 1968, 1969, 1970
2	Bill Bunting: 1969
	Dick Grubar: 1969 (2nd Team)
	Dennis Wuycik: 1971, 1972
	George Karl: 1971 (2nd Team), 1972
	(2nd Team), 1973
	Debert MeAdee: 1072

Robert McAdoo: 1972 Bill Chamberlain: 1972 (2nd Team)
Bobby Jones: 1973 (2nd Team), 1974 Darrell Elston: 1974 (2nd Team) Mitch Kupchak: 1975, 1976 Walter Davis: 1976 (2nd Team), 1977 Phil Ford: 1976, 1977, 1978 Tommy LaGarde: 1977 (2nd Team) Mike O'Koren: 1978, 1979 (2nd Team), Al Wood: 1979, 1980 (2nd Team), 1981

James Worthy: 1981 (2nd Team), 1982 Sam Perkins: 1982, 1983, 1984 Michael Jordan: 1983, 1984 Brad Daugherty: 1985, 1986 Kenny Smith: 1985 (2nd Team), 1986 (2nd Team), 1987 Steve Hale: 1986 (2nd Team) Joe Wolf: 1987 J.R. Reid: 1987 (2nd Team), 1988 Jeff Lebo: 1988 (2nd Team) Steve Bucknall: 1989 (2nd Team)

Kevin Madden: 1989 (2nd Team)

Rick Fox: 1990 (3rd Team), 1991 Pete Chilcutt: 1991 (3rd Team) Hubert Davis: 1992 (2nd Team) George Lynch: 1992 (3rd Team), 1993 Eric Montross: 1993, 1994 (2nd Team) Derrick Phelps: 1994 (2nd Team) Rasheed Wallace: 1995 Jerry Stackhouse: 1995 Dante Calabria: 1996 (3rd Team) Jeff McInnis: 1995 (3rd Team), 1996

(2nd Team) Antawn Jamison: 1996, 1997, 1998 Serge Zwikker: 1997 (3rd Team) Vince Carter: 1997 (3rd Team), 1998 Shammond Williams: 1997 (3rd Team), 1998 (2nd Team)

Ed Cota: 1998 (2nd Team), 1999 (2nd Team), 2000 (2nd Team)

Ademola Okulaja: 1999

Brendan Haywood: 2000 (3rd Team),

2001 (2nd Team)

Joseph Forte: 2000 (2nd Team), 2001 Jason Capel: 2001 (3rd Team), 2002 (3rd Team)

Raymond Felton: 2003 (3rd Team),

2004 (3rd Team), 2005

Sean May: 2004 (2nd Team), 2005 Rashad McCants: 2004, 2005 (3rd

Team)

Jawad Williams: 2005 (3rd Team) David Noel: 2006 (2nd Team) Reyshawn Terry: 2006 (3rd Team) Tyler Hansbrough: 2006, 2007 Brandan Wright: 2007 (2nd Team)

ALL-ACC TOURNAMENT TEAMS

(All first-team selections unless otherwise noted)

Skippy Winstead: 1954 Lennie Rosenbluth: 1956, 1957 Tommy Kearns: 1957 (2nd Team), 1958

Joe Quigg: 1957 (2nd Team) Bob Cunningham: 1957 (2nd Team) Pete Brennan: 1957, 1958 Ray Stanley: 1958 (2nd Team) Lee Shaffer: 1959, 1960 Doug Moe: 1959 (2nd Team)

York Larese: 1959 (2nd Team), 1960 Larry Brown: 1963 (2nd Team) Billy Cunningham: 1963, 1964 Bob Lewis: 1966 (2nd Team), 1967 Larry Miller: 1966 (2nd Team), 1967,

1968 Rusty Clark: 1967 (2nd Team), 1968

(2nd Team) Dick Grubar: 1967 (2nd Team), 1968, 1969 (2nd Team)

Charles Scott: 1968, 1969, 1970 (2nd Team)

Bill Bunting: 1969 (2nd Team) Lee Dedmon: 1971

Steve Previs: 1972 (2nd Team)

George Karl: 1971 (2nd Team), 1972 Robert McAdoo: 1972

Dennis Wuycik: 1972 Mitch Kupchak: 1975, 1976 Walter Davis: 1975 (2nd Team), 1976

(2nd Team), 1977 (2nd Team) Phil Ford: 1975, 1976, 1977, 1978 (2nd Team)

John Kuester: 1977

Mike O'Koren: 1977, 1979 **Dudley Bradley: 1979**

Dave Colescott: 1979 Al Wood: 1979 (2nd Team), 1980, 1981 (2nd Team)

Jimmy Black: 1981 (2nd Team) James Worthy: 1981, 1982 Sam Perkins: 1981, 1982, 1983 (2nd

Team) Michael Jordan: 1982, 1983 (2nd

Team), 1984 (2nd Team) Matt Doherty: 1982 (2nd Team), 1983

(2nd Team), 1984 Brad Daugherty: 1985

Kenny Smith: 1985, 1987 (2nd Team) Joe Wolf: 1987

Jeff Lebo: 1987, 1988 (2nd Team), 1989

J.R. Reid: 1987 (2nd Team), 1988, 1989

Scott Williams: 1988 Steve Bucknall: 1989 (2nd Team) J.D. Lyon, Jr

Ty Lawson was named to the 2007 ACC All-Freshman Team.

Rick Fox: 1989 (2nd Team), 1991 Hubert Davis: 1991, 1992 Pete Chilcutt: 1991 (2nd Team) King Rice: 1991 (2nd Team) George Lynch: 1992, 1993 (2nd Team) Eric Montross: 1993, 1994 (2nd Team) Brian Reese: 1993 Donald Williams: 1993 (2nd Team), 1995 (2nd Team) Derrick Phelps: 1994 Jerry Stackhouse: 1994, 1995 Rasheed Wallace: 1994 (2nd Team), Dante Calabria: 1995 (2nd Team) Jeff McInnis: 1995 (2nd Team) Antawn Jamison: 1997, 1998 Shammond Williams: 1997, 1998 Ed Cota: 1997 (2nd Team), 1998 (2nd Team), 1999 (2nd Team) Serge Zwikker: 1997 (2nd Team) Vince Carter: 1998 (2nd Team) Ademola Okulaja: 1998 (2nd Team), Kris Lang: 1999 (2nd Team) Max Owens: 1999 Joseph Forte: 2001 Brendan Haywood: 2001 (2nd Team) Jason Capel: 2001 (2nd Team) Raymond Felton: 2003, 2005 Jawad Williams: 2003 (2nd Team) Reyshawn Terry: 2006 (2nd Team)

ALL-ACC FRESHMAN TEAMS

(All first-team selections unless otherwise noted)

Dante Calabria: 1993 (2nd Team) Jerry Stackhouse: 1994 Rasheed Wallace: 1994
Jeff McInnis: 1994 (Honorable Men-

tion) Antawn Jamison: 1996 Ed Cota: 1997

Tyler Hansbrough: 2006

Wayne Ellington: 2007

Ty Lawson: 2007 Brandan Wright: 2007

Kris Lang: 1999
Joseph Forte: 2000 Jawad Williams: 2002 Raymond Felton: 2003 Rashad McCants: 2003

Marvin Williams: 2005 Tyler Hansbrough: 2006 **Bobby Frasor: 2006** Ty Lawson: 2007

Brandan Wright: 2007

ALL-ACC DEFENSIVE TEAMS

Brendan Haywood: 2001 Jackie Manuel: 2004, 2005





Winning & Losing Streaks



12/27/45 vs. NYU

3/2/83 vs. Georgia Tech 1/16/37 vs. St. Joseph's (Pa.)

12/15/56 vs. South Carolina

Games Started

14

11 10 10





2/23/45 by Little Creek A.B. (46-60)

2/12/84 by Arkansas (64-65) 1/18/38 by Wake Forest (34-44)

1/11/58 by Maryland (61-74)

ALL-TIME WINNING STREAK

Games	Started	Ended		
37	12/4/56 vs. Furman	12/21/57 by West Virginia (64-75)		
34	12/15/23 vs. Durham Elks	2/2/25 by Harvard (22-23)		
21	11/26/83 vs. Missouri	2/12/84 by Arkansas (64-65)		
21	11/24/85 vs. UCLA	1/30/86 by Virginia (73-86)		
20	12/12/67 vs. Kentucky	2/28/68 by South Carolina (86-87)		
18	12/18/82 vs. Texas Pan American	2/13/83 by Villanova (53-56)		
18	12/4/2000 vs. Miami (Fla.)	2/18/2001 by Clemson (65-75)		
17	1/11/46 vs. Virginia	2/23/46 by Little Creek A.B. (46-60)		
17	11/14/97 vs. Middle Tennessee St	1/14/98 by Maryland (83-89) OT		
16	2/5/82 vs. Furman	11/20/83 by St. John's (74-78) OT		
16	12/3/86 vs. Stetson	2/1/87 by Notre Dame (58-60)		
16	2/1/97 vs. Middle Tennessee St	3/29/97 by Arizona (58-66)		

ALL TIME LOSING STREAK

ALE-TIME EGGING STREAK					
Games	Started	Ended			
8	12/20/50 by Eastern Kentucky	1/11/51 vs. Wake Forest (65-56)			
6	2/3/21 by VMI	2/10/21 vs. Lynchburg Elks (38-15)			
6	1/5/02 by Wake Forest	1/27/02 vs. Clemson (87-69)			
5	1/17/39 by Wake Forest	1/31/39 vs. Wake Forest (56-54)			
5	2/12/52 by South Carolina	12/1/53 vs. The Citadel (70-50)			
5	1/31/02 by Duke	2/17/02 vs. Florida State (95-85)			
5	1/22/03 by Maryland	2/8/03 vs. Florida State (61-60)			
4	on 14 occasions (latest: 3/18/200	1-11/28/2001)			

HOME WINNING STREAK

	HOWE WINNING STREAK			
Games	Started	Ended		
32	1/12/26 vs. Durham YMCA	1/17/29 by South Carolina (25-28)		
26	2/2/22 vs. Wofford	2/12/25 by South Carolina (27-28)		
25	2/9/77 vs. Maryland	1/20/80 by Maryland (86-92)		
25	3/4/92 vs. Georgia Tech	2/12/94 by Georgia Tech (89-96)		
23	12/3/55 vs. Clemson	1/15/58 by NC State (57-58)		
23	2/25/70 vs. Virginia Tech	1/25/73 by Virginia (78-84)		
21	2/15/04 vs. Maryland	11/29/05 by Illinois (64-68)		
19	1/26/37 vs. Virginia	1/3/39 by Princeton (20-30)		
19	1/15/97 vs. NC State	2/21/98 by NC State (72-86)		
18	2/26/86 vs. Virginia	1/21/88 by Duke (69-70)		

HOME LOSING STREAK

Games	Started	Ended			
5	1/5/02 by Wake Forest	2/17/02 vs. Florida State (95-85)			
4	2/1/30 by Duke	2/21/30 vs. Virginia Tech (41-23)			
4	12/4/43 by Cherry Point M.A.S.	1/11/44 vs. Florence A.A.B. (41-19)			
4	3/4/01 by Duke	12/2/01 vs. Georgia Tech (83-77)			
3	1/17/39 by Wake Forest	2/4/39 vs. VMI (43-41)			
3	1/6/45 by South Carolina	1/24/45 vs. Virginia Tech (60-28)			
3	1/26/52 by NC State	2/8/52 vs. The Citadel (80-62)			
3	2/6/53 by Duke	12/11/53 vs. William & Mary (71-61)			

SMITH CENTER WINNING STREAK

rted	Ended			
/92 vs. Georgia Tech	2/12/94 by Georgia Tech (89-96)			
5/04 vs. Maryland	11/29/05 by Illinois (64-68)			
5/97 vs. NC State	2/21/98 by NC State (72-86)			
6/86 vs. Virginia	1/21/88 by Duke (69-70)			
	/92 vs. Georgia Tech 5/04 vs. Maryland 5/97 vs. NC State			

SMITH CENTER LOSING STREAK

Games	Started	Ended
5	1/5/02 by Wake Forest	2/17/02 vs. Florida State (95-85)
4	3/4/01 by Duke	12/2/01 vs. Georgia Tech (83-77)
2	2/7/90 by NC State	2/28/90 vs. Georgia Tech (81-79)
2	2/6/96 by Maryland	2/17/96 vs. Virginia (71-66)
2	2/27/99 by Duke	12/12/99 vs. Tennessee Tech (85-59)
2	1/22/00 by UCLA	1/27/2000 vs. Maryland (75-63)
2	1/22/03 by Maryland	2/8/03 vs. Florida State (61-60)

CARMICHAEL AUDITORIUM WINNING STREAK

Games	Started	Ended
25	2/9/77 vs. Maryland	1/20/80 by Maryland (86-92)
23	2/25/70 vs. Virginia Tech	1/25/73 by Virginia (78-84)

CARMICHAEL AUDITORIUM LOSING STREAK

Ended

Gailles	Starteu	Lilueu		
2	2/21/73 by Miami (Ohio)	12/5/73 vs. California (74-70)		
2	2/3/81 by Virginia	2/21/81 vs. Clemson (75-61)		
2	1/19/85 by Duke	2/7/85 vs. Virginia (82-73)		
	ROAD WINNING	S STREAK		
Games	ROAD WINNING	STREAK Ended		
Games 23				
	Started	Ended		

POAD LOSING STREAK


KOAD LOSING STREAK						
Started	Ended					
3/1/11 by Virginia	12/29/13 vs. Charlotte YMCA (43-32)					
1/4/03 by Miami (Fla.)	11/24/03 vs. Davidson (91-68)					
1/9/64 by Wake Forest	12/5/64 vs. South Carolina (82-71)					
2/3/21 by VMI	2/10/21 vs. Lynchburg Elks (38-15)					
1/16/43 by Washington & Lee	12/20/43 vs. Seymour Johnson Field					
	(48-42)					
2/18/01 by Clemson	1/27/02 vs. Clemson (87-69)					
on eight occasions (latest: 2/2/02-3/4/02)						
	Started 3/1/11 by Virginia 1/4/03 by Miami (Fla.) 1/9/64 by Wake Forest 2/3/21 by VMI 1/16/43 by Washington & Lee 2/18/01 by Clemson					

WINNING STREAK VS ACC OPPONENTS

	WINNING STREAK VS. ACC OFF ONERTS					
Games	Started	Ended				
25	12/8/56 vs. Clemson	1/11/58 by Maryland (61-74)				
17	3/4/67 vs. Duke	2/28/68 by South Carolina (86-87)				
17	2/11/82 vs. Maryland	2/16/83 by Maryland (94-106)				
16	1/8/86 vs. Maryland	3/8/87 by NC State (67-68)				
15	1/7/84 vs. NC State	3/10/84 by Duke (75-77)				
15	2/6/97 vs. Florida State	1/14/98 by Maryland (83-89) OT				

LOSING STREAK VS. ACC OPPONENTS

ZOOMO OTKZAK TOLAGO OTT OKZATIO					
Games	Started	Ended			
5	1/5/02 by Wake Forest	1/27/02 vs. Clemson (87-69)			
5	1/31/02 by Duke	2/17/02 vs. Florida State (95-85)			
5	1/22/03 by Maryland	2/8/03 vs. Florida State (61-60)			
4	1/19/54 by NC State	2/13/54 vs. Clemson (72-56)			
4	2/3/62 by Duke	2/16/62 vs. Clemson (69-59)			
4	2/18/64 by Maryland	3/5/64 vs. South Carolina (80-63)			
4	2/19/92 by Virginia	3/4/92 vs. Georgia Tech (79-75)			
4	3/8/96 by Clemson	1/15/97 vs. NC State (59-56)			



Michael Jordan and Sam Perkins led the Tar Heels to a 21-game winning streak to begin the 1983-84 season.







History & Record Book Year-by-Year Records 2007 | 08



		Southern						
	Overall	Conference	SC Tournament	Writers	Coaches	Postseason		
Year	W-L	W–L	Finish	Poll	Poll	Results	Head Coach	Captains
<u>1910–11</u>	7–4						Nat Cartmell	Marvin Ritch
<u>1911–12</u>	4–5						Nat Cartmell	Junius Smith
1912–13	4–7						Nat Cartmell	Ben Edwards
1913–14	10–8						Nat Cartmell	Meb Long
1914-15	6–10						Charles Doak	Meb Long
<u>1915–16</u>	12–6						Charles Doak	John Johnson
<u>1916–17</u>	5–4						Howell Peacock	George Tennent
<u>1917–18</u>	9–3						Howell Peacock	George Tennent
<u>1918–19</u>	9–7						Howell Peacock	Reynolds Cuthbertson
<u>1919–20</u>	7–9						Fred Boye	Billy Carmichael
<u>1920–21</u>	12–8						Fred Boye	Carlyle Shepard
1921–22	15–6	3–3, Tied 7th	Champion				No Coach	Cartwright Carmichael
1922–23	15–1	5–0, Tied 1st	Second Round				No Coach	Monk McDonald
1923-24	26–0	7–0, Tied 1st	Champion				Norman Shepard	Winton Green
1924–25	20–5	8–0, 1st	Champion				Monk McDonald	Jack Cobb
1925–26	20–5	7–0, Tied 1st	Champion				Harlan Sanborn	Bill Dodderer
1926–27	17–7	7–3, 8th	Semifinalist				James Ashmore	Bunn Hackney
1927–28	17–2	8–1, Tied 3rd	Round of 16				James Ashmore	Billy Morris
1928–29	17–8	12–2, 2nd	Quarterfinalist				James Ashmore	Rufus Hackney
1929-30	14–11	4-7, 16th	Round of 16				James Ashmore	Puny Harper
<u>1930–31</u>	15–9	6–6, Tied 9th	Quarterfinalist				James Ashmore	Artie Marpet
<u>1931–32</u>	16–5	6–3, Tied 5th	Finalist				George Shepard	Tom Alexander
1932–33	12–5	5–3, Tied 5th	Semifinalist				George Shepard	Wilmer Hines
1933–34	18–4	12–2, Tied 2nd	Semifinalist				George Shepard	Dave McCachren
<u>1934–35</u>	23–2	12–1, 1st	Champion				George Shepard	Stewart Aitken
<u>1935–36</u>	21–4	13–3, 2nd	Champion				Walter Skidmore	Jim McCachren
1936–37	18–5	14–3, 2nd	Finalist				Walter Skidmore	Earl Ruth
1937–38	16–5	13–3, 1st	Quarterfinalist				Walter Skidmore	Earl Ruth
1938–39	10–11	8–7, 7th	First Round				Walter Skidmore	Bill McCachren
1939–40	23–3	11–2, 2nd	Champion				Bill Lange	Ben Dilworth
<u>1940–41</u>	19–9	14–1, 1st	Quarterfinalist			NCAA Final 8	Bill Lange	George Glamack
1941–42	14–9	9–5, 7th	Quarterfinalist				Bill Lange	Bob Rose
1942–43	12–10	8–9, 11th	Did Not Compete				Bill Lange	George McCachren,
								George Payne
1943-44	17–10	9–1, 1st	Finalist				Bill Lange	Game Captains
1944–45	22–6	11-3, 4th	Champion				Ben Carnevale	Game Captains
1945–46	30–5	13–1, 1st	Semifinalist			NCAA Finalist	Ben Carnevale	Jim Hayworth
<u>1946–47</u>	19–8	10–2, 2nd	Finalist				Tom Scott	Jim Hamilton, Jim White
1947–48	20–7	11–4, 3rd	Semifinalist				Tom Scott	Bob Paxton
1948–49	20–8	13–5, 3rd	Semifinalist				Tom Scott	Dan Nyimicz
1949–50	17–12	13–6, 5th	Quarterfinalist				Tom Scott	Nemo Nearman
1950–51	12–15	9–8, 9th	Did Not Compete				Tom Scott	Hugo Kappler,
								Charlie Thorne
1951–52	12–15	8–11, 11th	Did Not Compete				Tom Scott	Howard Deasy
1952–53	17–10	15–6, 8th	Quarterfinalist				Frank McGuire	Vince Grimaldi,
								Jack Wallace

SOUTHERN CONFERENCE TOTALS:

9 Regular-Season Titles, 8 Tournament Championships 43 seasons 304-111 (73.3)

	Overall	ACC	ACC Tournament	Writers	Coache	s Postseason		
Year	W-L	W-L	Finish	Poll	Poll	Results	Head Coach	Captains
1953-54	11–10	5-6, 5th	Quarterfinalist				Frank McGuire	Game Captains
1954-55	10–11	8-6, Tied 4th	Quarterfinalist				Frank McGuire	Al Lifson, Paul Likins
1955-56	18–5	11-3, Tied 1st	Semifinalist	13th	11th		Frank McGuire	Jerry Vayda
1956-57	32-0	14–0, 1st	Champion	1st	1st	NCAA Champs	Frank McGuire	Lennie Rosenbluth
1957-58	19–7	10-4, Tied 2nd	Finalist	13th	12th		Frank McGuire	Pete Brennan
1958-59	20-5	12-2, Tied 1st	Finalist	9th	6th	NCAA 1st Rd.	Frank McGuire	Danny Lotz
1959-60	18–6	12-2, Tied 1st	Semifinalist		14th		Frank McGuire	Harvey Salz
1960-61	19–4	12-2, 1st	Did Not Compete	5th	6th		Frank McGuire	Doug Moe, York Larese, Dick
								Kepley
1961-62	8–9	7-7, Tied 4th	Quarterfinalist				Dean Smith	Jim Hudock
1962-63	15–6	10-4, 3rd	Semifinalist				Dean Smith	Larry Brown, Yogi Poteet
1963–64	12-12	6-8, 5th	Semifinalist				Dean Smith	Mike Cooke,
								Charlie Shaffer











	Overall	ACC	ACC Tournament	Writers	Coaches	Postseason		
Year	W–L	W–L	Finish	Poll	Poll	Results	Head Coach	Captains
1964–65	15–9	10-4, Tied 2nd	Quarterfinalist				Dean Smith	Billy Cunningham
1965–66	16–11	8–6, Tied 3rd	Semifinalist				Dean Smith	Bob Bennett, John Yokley
1966–67	26–6	12–2, 1st	Champion	4th	3rd	NCAA 4th Place	Dean Smith	Tom Gauntlett, Bob Lewis
1967–68	28–4	12–2, 1st	Champion	4th	4th	NCAA Finalist	Dean Smith	Larry Miller
1968–69	27–5	12-2, 1st	Champion	4th	2nd	NCAA 4th Place	Dean Smith	Joe Brown, Bill Bunting,
								Rusty Clark, Dick Grubar,
								Gerald Tuttle
1969–70	18–9	9–5, Tied 2nd	Quarterfinalist			NIT First Round	Dean Smith	Jim Delany, Eddie Fogler, Charles Scott
1970–71	26–6	11–3, 1st	Finalist	13th	13th	NIT Champion	Dean Smith	Lee Dedmon, Dale Gipple
1971–72	26–5	9–3, 1st	Champion	2nd	2nd	NCAA 3rd Place	Dean Smith	Steve Previs, Dennis Wuycik
1972–73	25–8	8–4, 2nd	First Round	11th	12th	NIT 3rd Place	Dean Smith	Donn Johnston, George Karl
1973–74	22–6	9–3, Tied 2nd	Semifinalist	12th	8th	NIT First Round	Dean Smith	Darrell Elston, Bobby Jones
1974–75	23–8	8–4, Tied 2nd	Champion	9th	10th	NCAA Final 16	Dean Smith	Mickey Bell, Brad Hoffman,
								Ed Stahl
1975–76	25–4	11–1, 1st	Finalist	8th	6th	NCAA 1st Rd.	Dean Smith	Bill Chambers, Dave Hanners, Mitch Kupchak
1976–77	28–5	9–3, 1st	Champion	5th	3rd	NCAA Finalist	Dean Smith	Bruce Buckley, Woody
	-	•	• *				•	Coley, Walter Davis, John
								Kuester, Tommy LaGarde
1977–78	23–8	9–3, 1st	Semifinalist	16th	10th	NCAA 1st Rd.	Dean Smith	Phil Ford, Tom Zaliagiris
1978–79	23–6	9–3. Tied 1st	Champion	9th	3rd	NCAA 2nd Rd.	Dean Smith	Dudley Bradley,
1370-73	25-0	3-0, fied 13t	Champion	3111	Jiu	NOAA Ziid Nd.	Dean Silliui	Ged Doughton
1979–80	21–8	9–5, Tied 2nd	Semifinalist	15th	15th	NCAA 2nd Rd.	Dean Smith	Dave Colescott, Mike O'Koren,
	21-0	9–5, Hed 2Hd	Seminalist	1301	1501	NGAA ZIIU KU.	Dean Sillin	John Virgil, Jeff Wolf, Rich Yon-
<u>akor</u> 1980–81	29–8	10–4, 2nd	Champion	6th	6th	NCAA Finalist	Dean Smith	Pete Budko, Eric Kenny,
1981–82	32–2	12–2, Tied 1st	Champion	1st	1ct	NCAA Champion	Dean Smith	Mike Pepper, Al Wood Jeb Barlow, Jimmy Black,
1901–02	32–2		Champion	151	1st	NCAA Champion	Dean Sillin	Chris Brust
1982–83	28–8	12–2, Tied 1st	Semifinalist	8th	8th	NCAA Final 8	Dean Smith	Jim Braddock
1983–84	28–3	14–0, 1st	Semifinalist	1st	1st	NCAA Final 16	Dean Smith	Matt Doherty, Cecil Exum, Sam Perkins
1984–85	27–9	9-5, Tied 1st	Finalist	7th	7th	NCAA Final 8	Dean Smith	Buzz Peterson
1985–86	28–6	10–4, 3rd	Quarterfinalist	8th	8th	NCAA Final 16	Dean Smith	Brad Daugherty, Steve Hale
1986–87	32–4	14–0, 1st	Finalist	2nd	3rd	NCAA Final 8	Dean Smith	Kenny Smith, Joe Wolf
1987–88	27–7	11–3, 1st	Finalist	7th	8th	NCAA Final 8	Dean Smith	Joe Jenkins, Ranzino Smith
1988–89	29–8	9–5, Tied 2nd	Champion	5th	4th	NCAA Final 16	Dean Smith	Steve Bucknall, Jeff Lebo
1989–90			•	Jui	401			
	21–13	8–6, Tied 3rd	Quarterfinalist	1th	1 th	NCAA Final 16	Dean Smith	Kevin Madden, Scott Williams
1990–91	29–6	10–4, 2nd	Champion	4th	4th	NCAA Final 4	Dean Smith	Pete Chilcutt, Rick Fox, King Ric
1991–92	23–10	9–7, 3rd	Finalist	18th	12th	NCAA Final 16	Dean Smith	Hubert Davis
1992–93	34–4	14–2, 1st	Finalist	4th	1st	NCAA Champion	Dean Smith	George Lynch, Henrik Rodl
1993–94	28-7	11-5, 2nd	Champion	1st	9th	NCAA 2nd Rd.	Dean Smith	Eric Montross, Derrick Phelps
1994–95	28-6	12-4, Tied 1st	Finalist	4th	3rd	NCAA Final 4	Dean Smith	Pearce Landry, Pat Sullivan, Donald Williams
1995-96	21-11	10-6, 3rd	Quarterfinalist	25th	24th	NCAA 2nd Rd.	Dean Smith	Dante Calabria
1996-97	28-7	11-5, Tied 2nd	Champion	4th	4th	NCAA Final 4	Dean Smith	Serge Zwikker
								Shammond Williams
1997-98	34-4	13-3, 2nd	Champion	1st	3rd	NCAA Final 4	Bill Guthridge	Shammond Williams,
1000.00	04.40	10.6.2**	Finalist	104-	104-	NCAA 1et D-l	Dill Code at day	Makhtar Ndiaye
1998-99	24-10	10-6, 3rd	Finalist	13th	18th	NCAA 1st Rd.	Bill Guthridge	Ademola Okulaja
1999-00	22-14	9-7, Tied 3rd	Quarterfinalist	011	11th	NCAA Final 4	Bill Guthridge	Ed Cota
2000-01	26-7	13-3, Tied 1st	Finalist	6th	10th	NCAA 2nd Rd.	Matt Doherty	Brendan Haywood
2001-02	8-20	4-12, Tied 7th	Quarterfinalist				Matt Doherty	Jason Capel, Kris Lang
2002-03	19-16	6-10, Tied 6th	Semifinalist			NIT Quarterfinalist	Matt Doherty	Jonathan Holmes, Will Johnson
2003-04	19-11	8-8, 5th	Quarterfinalist	18th	22nd	NCAA 2nd Rd.	Roy Williams	(no captains selected)
2004-05	33-4	14-2, 1st	Semifinalist	2nd	1st	NCAA Champion	Roy Williams	Jackie Manuel, Melvin Scott, Jawad Williams
2005-06	23-8	12-4, 2nd	Semifinalist	10th	14th	NCAA 2nd Rd.	Roy Williams	David Noel, Byron Sanders
2006-07	31-7	11-5, Tied 1st	Champion				,	

OVERALL & ACC TOTALS

97 1,914-696 548-221 seasons (73.3) (71.3) 25 ACC Regular-Season Titles 41 Top-25 Media Poll Finishes 43 Top-25 Coaches Poll Finishes 39 NCAA, 5 NIT Appearances









Record: 11-10: H: 7-3. A: 4-3. N: 1-4 ACC 5-6, 5th Place Coach: Frank McGuire

D11	William & Mary	Н	W	71-61
D12	South Carolina	Н	W	82-56
D19	Clemson	Н	W	85-48
Dixie	Classic			
D28	Navy	RAL	L	62-86
D29	Seton Hall	RAL	L	63-73
D30	Oregon State (-/4)	RAL	L	53-65
J8	The Citadel	Н	W	83-42
J9	Wake Forest	Α	W	66-65
J11	Davidson	Α	W	70-54
J16	Virginia	Н	W	78-66
J19	NC State	Н	L	77-84
F2	Washington & Lee	LY	W	69-60
F4	Duke (-/8)	Α	L	47-63
F8	Virginia	Α	L	69-83
F11	Wake Forest	Н	L	62-76
F13	Clemson (-/14)	Α	W	72-56
F16	Davidson	Н	W	89-69
F20	Duke (-/14)	Н	L	63-67
F24	NC State	Α	L	48-57
F27	The Citadel	Α	W	79-52
ACC	Tournament			
M4	NC State (-/18)	RAL	L	51-52

Monogram Winners: Dick Kocornik, Al Lifson, Paul Likins, Albert Long, Bud Maddie, Gerry McCabe, Tony Radovich, Cooper Taylor, Jerry Vayda, Skippy Winstead.

1954-55 Record: 10-11; H: 3-3, A: 4-5, N: 3-3 ACC 8-6, Tied 4th Place Coach: Frank McGuire

D4	Clemson	Н	W	99-66
D9	South Carolina	Н	W	88-69
D11	William & Mary	Α	L	76-79
D18	Maryland	Н	L	60-70
Dixie	Classic			
D27	S. California (-/13)	RAL	W	67-58
D28	NC State (-/2)	RAL	L	44-47
D29	Duke (-/18)	RAL	W	65-52
J3	LSU	Α	L	77-84
J4	Alabama (-/13)	Α	L	55-77
J8	Wake Forest	Н	W	95-78
J11	Virginia	Н	W	96-87
J14	South Carolina	Α	W	73-64
J15	Clemson	Α	W	95-87
J18	NC State (-/2)	Α	W	84-80
F4	Duke	Н	L	68-91
F11	Virginia	GR	L	73-98
F12	Maryland (-/11)	Α	L	61-63
F16	Wake Forest	Α	W	83-79
F22	NC State (-/6)	Н	L	75-79
F25	Duke	Α	L	74-96
ACC	Tournament			
МЗ	Wake Forest	RAL	L	82-95

Monogram Winners: Buddy Clark, Frank Goodwin, Hilliard Greene, Willis Henderson, Al Lifson, Paul Likins, Gerry McCabe, Tony Radovich, Lennie Rosenbluth, Ed Sutton, Jerry Vayda, Bob Young.

1955-56 Record: 18-5; H: 11-0, A: 3-3, N: 5-2 ACC 11-3, Regular-Season Champion Coach: Frank McGuire

СН W 88-76


73-58

D3

Clemson

Georgia Tech

D10	South Carolina	Н	W	92-75
D14	Alabama (16/5)	Н	W	99-77
D17	Maryland (16/-)	Α	W	68-62
Dixie	Classic			
D29	Villanova (4/-)	RAL	W	86-63
D30	Duke (4/8)	RAL	W	74-64
D31	NC State (4/3)	RAL	L	60-82
J3	LSU (4/-)	Н	W	95-69
J7	Wake Forest (5/-)	Α	L	71-76
J10	Virginia (5/-)	Н	W	101-65
J13	S. Carolina (9/-)	CH	W	75-73
J14	Clemson (9/-)	Α	W	103-99
J16	Maryland (9/-)	Н	W	64-55
J18	NC State (9/3)	Н	W	73-69
F4	Duke (9/10)	Α	L	59-64
F7	Wm & Mary (9/-)	Н	W	115-63
F11	Virginia (12/-)	Α	W	83-72
F15	Wake Forest (10/-)	Н	W	77-73



Tommy Kearns (above) and Lennie Rosenbluth were two of four double-figure scorers on UNC's 1957 NCAA championship team.

F21	NC State (10/6)	A	L	73-79
F24	Duke (9/11)	H	W	73-65
ACC	Tournament			
M1	Virginia (8/-)	RAL		81-77
M2	Wake Forest (8/20)	RAL		56-77

Monogram Winners: Pete Brennan, Bob Cunningham, Hilliard Greene, Tommy Kearns, Gerry McCabe, Joe Quigg, Tony Radovich, Ken Rosemond, Lennie Rosenbluth, Roy Searcy, Jerry Vayda, Bob Young.

1956-57

Record: 32-0; H: 8-0, A: 8-0, N: 16-0 ACC 14-0, Regular-Season & Tournament Champion NCAA CHAMPION Coach: Frank McGuire

D4	Furman	Н	W	94-66
D8	Clemson	CH	W	94-75
D12	G. Washington (6/-)	NOR		82-55
D15	S. Carolina (6/-)	Α	W*	90-86
D17	Maryland (6/-)	Н	W	70-61
D20	NYU (3/-)	MSG		64-59
D21	Dartmouth (3/-)	BG	W	89-61
D22	Holy Cross (3/-)	BG	W	83-70
Dixie	Classic			
D27	Utah (2/-)	RAL	W	97-76
D28	Duke (2/9)	RAL	W	87-71
D29	Wake Forest	RAL	W	63-55
J8	Wm. & Mary (2/-)	Α	W	71-61
J11	Clemson (2/-)	Н	W	86-54
J12	Virginia (2/-)	Н	W	102-90
J15	NC State (2/-)	Α	W	83-57
J30	W. Carolina (1/-)	Α	W	77-59
F5	Maryland (1/-)	Α	W**	65-61
F9	Duke (1/-)	Н	W	75-73
F11	Virginia (1/-)	Α	W	68-59
F13	Wake Forest (1/11)	Н	W	72-69
F19	NC State (1/-)	Н	W	86-57
F22	S. Carolina (1/-)	Н	W	75-62
F26	Wake Forest (1/13)	Α	W	69-64
M1	Duke (1/-)	Α	W	86-72
	Tournament			
M7	Clemson (1/-)		W	81-61
M8	Wake Forest (1/20)	RAL	W	61-59
M9	S. Carolina (1/-)	RAL	W	95-75
	A East Regional			
M12	Yale (1/-)	MSG		90-74
M15	Canisius (1/20)	PH	W	87-75
M16	Syracuse (1/-)	PH	W	67-58
	A Final Four			
M22	Michigan St. (1/11)	KCM		74-70
M23	Kansas (1/2)	KCM	W***	54-53

Monogram Winners: Pete Brennan, Bob Cunningham, Gehrmann Holland, Tommy Kearns, Danny Lotz, Joe Quigg, Tony Radovich, Ken Rosemond, Lennie Rosenbluth, Roy Searcy, Bob Young.

1957-58

Clemson

D10 Geo Washington

Record: 19-7; H: 6-2, A: 6-2, N: 7-3 ACC 10-4, Tied 2nd Place Coach: Frank McGuire

86-59

טוט	Geo. wasnington	А	VV	00-09
D12	Furman (1/-)	CH	W	91-74
D14	S. Carolina (1/-)	Н	W	70-58
Unive	ersity of Kentucky In	vitati	onal	
D20	Minnesota (1/10)	LX	W	73-67
D21	W. Virginia (1/8)	LX	L	64-75
	Classic			
D26	St. Louis (4/18)	RAL	W	63-48
D27	Duke (4/-)	RAL	W	76-62
D28	NC State (4/13)	RAL	W	39-30
J4	Wake Forest (4/-)	Н	W	71-45
J7	Wm. & Mary (4/-)	Н	W	79-63
J9	Virginia (3/-)	Н	W	82-66
J11	Maryland (3/11)	Α	L	61-74
J15	NC State (6/20)	Н	L	57-58
J18	Clemson (6/-)	Α	W	90-81
F1	S. Carolina (7/-)	Α	W	115-88
F8	Duke (7/13)	Н	L	75-91
F11	Virginia (7/-)	Α	W	73-66
F13	Wake Forest (11/-)	Α	W	60-57
F15	Notre Dame (11/-)	CS	L	70-89
F18	NC State (11/9)	Α	W	81-69
F22	Maryland (16/14)	Н	W	66-59
F28	Duke (9/6)	Α	L	46-59
ACC	Tournament			
M6	Clemson (13/-)	RAL	W	62-51
M7	NC State (13/14)	RAL	W	64-58
M8	Maryland (13/17)	RAL	L	74-86

Monogram Winners: Pete Brennan, John Crotty, Bob Cunningham, Tommy Kearns, Dick Kepley, Danny Lotz, Grey Poole, Harvey Salz, Roy Searcy, Lee Shaffer, Ray Stanley.

1958-59 Record: 20-5; H: 6-0, A: 5-2, N: 9-3 ACC 12-2, Regular-Season Champion NCAA 1st Round Coach: Frank McGuire

D3	Clemson	Н	W	83-67
D8	Virginia	Н	W	83-61
D16	S. Carolina (13/-)	Α	W	70-57
Blue	Grass Festival			
D19	Notre Dame (10/-)	LV	W	81-77
D20	N'Western (10/6)	LV	W	78-64
Dixie	Classic			
D29	Yale (3/-)	RAL	W	92-65
D30	Michigan St. (3/7)	RAL	L	58-75
D31	Cincinnati (4/2)	RAL	W	90-88
J3	Notre Dame (3/-)	CH	W	69-54
J8	Wake Forest (3/-)	Н	W	44-34
J14	NC State (3/1)	Α	W	72-68
North	-South Doublehead	ler		
J30	Clemson (2/-)	CH	W	60-46
J31	S. Carolina (2/-)	CH	W	62-50

Maryland (2/-)

W 64-57

	D 1 (0/)			00.00
F6	Duke (2/-)	Α	W	89-80
F12	Wake Forest (2/-)	Α	W	75-66
F14	Loyola (III.) (2/-)	Α	W	76-57
F18	NC State (1/6)	Н	W	74-67
F21	Maryland (1/-)	Α	L	51-69
F25	Virginia (3/-)	Α	L	68-69
F28	Duke (3/-)	Н	W	72-62
ACC	Tournament			
M5	Clemson (5/-)	RAL	W	93-69
M6	Duke (5/-)	RAL	W	74-71
M7	NC State (5/10)	RAL	L	56-80
NCA	A East Regional			
M10	Navy (9/-)	MSC	3 L	63-76

Monogram Winners: Lou Brown, John Crotty, Hugh Donohue, Gehrmann Holland, Dick Kepley, York Larese, Danny Lotz, Doug Moe, Grey Poole, Harvey Salz, Lee Shaffer, Ray Stanley.

1959-60

Record: 18-6; H: 5-1, A: 4-0, N: 9-5 ACC 12-2, Regular-Season Champion Coach: Frank McGuire

D5	South Carolina	Н	W	93-56
D11	Kansas	RAL	W	60-49
D12	Kansas State	RAL	W	68-52
Unive	ersity of Kentucky In	rvitati	onal	
D18	Kentucky (-/13)	LX	L	70-76
D19	St. Louis (-/7)	LX	L	52-68
Dixie	Classic			
D28	Minnesota	RAL	W	72-65
D29	Duke (-/18)	RAL	W	75-53
D30	Wake Forest (-/19)	RAL	L	50-53
J2	Notre Dame	CH	W	75-65
J9	Wake Forest (19/8)	GR	W	62-59
J13	NC State (16/-)	Н	W	62-51
J16	Virginia (16/-)	GR	W	76-57
F3	Maryland (17/-)	Α	W	75-66
F8	Clemson (17/-)	Α	W	73-54
F11	Wake Forest (13/-)	Н	L	69-80
F13	Duke (13/-)	Н	W	84-57
F17	NC State (19/-)	Α	W	66-62
North	n-South Doublehead	ler		
F19	Clemson (19/-)	CH	W	85-80
F20	S. Carolina (19/-)	CH	L	81-85
F23	Maryland	Н	W	81-64
F25	Virginia	Н	W	97-58
F27	Duke	Α	W	75-50
ACC	Tournament			
M3	Virginia (16/-)	RAL	W	84-63
M4	Duke (16/-)	RAL	L	69-71

Monogram Winners: Lou Brown, John Crotty, Hugh Donohue, Jim Hudock, York Larese, Doug Moe, Grey Poole, Yogi Poteet, Harvey Salz, Lee Shaffer, Ray Stanley, Donnie Walsh.

1960-61 Record: 19-4; H: 7-0, A: 6-3, N: 6-1 ACC 12-2, Regular-Season Champion Coach: Frank McGuire

D5	LSU	Н	W	77-61
D6	Virginia	Н	W	81-47
D13	Kentucky (5/20)	GR	L	65-70
D16	Kansas St. (5/20)	Α	L	69-77
D17	Kansas (5/16)	Α	W	78-70
D19	Creighton (5/-)	Α	W	72-64
Dixie	Classic			
D29	Maryland (11/-)	RAL	W	81-57
D30	Villanova (11/-)	RAL	W	87-67
D31	Duke (11/6)	RAL	W	76-71
J7	Notre Dame (6/-)	CH	W	73-71
J10	Wake Forest (6/-)	Н	W	83-74
J14	Virginia (7/-)	Α	W	92-70
J16	Maryland (7/-)	Α	W	58-52
J18	NC State (6/-)	Α	W	97-66
J31	Clemson (4/-)	Н	W	77-46
F2	Maryland (5/-)	Н	W	63-56
F4	Duke (5/4)	Α	L	77-81
F8	S. Carolina (6/-)	Α	L	82-89
F11	Wake Forest (6/-)	Α	W	93-78
F15	NC State (7/-)	Н	W	62-56
North	-South Doublehead	er		
F17	S. Carolina (7/-)	CH	W	92-68
F18	Clemson (7/-)	CH	W	61-55
F25	Duke (7/6)	Н	W*	69-66

Monogram Winners: Larry Brown, Martin Conlon, Jim Hudock, Harry Jones, Dick Kepley, Dieter Krause, York Larese, Ken McComb, Doug Moe, Yogi Poteet, Donnie Walsh.











Record: 8-9; H: 4-2, A: 1-4, N: 3-3 ACC 7-7, Tied 4th Place Coach: Dean Smith

D2	Virginia	Н	W	80-46
D5	Clemson	Α	W	54-52
D11	Indiana	GR	L	70-76
J6	Notre Dame	CH	W	99-80
J10	Wake Forest	Α	L	72-91
J13	Virginia	GR	W	100-71
J15	South Carolina	Н	W	81-73
J17	NC State	Н	W	66-56
F3	Duke (-/6)	Α	L	57-79
F6	Maryland	Α	L	62-79
F10	Wake Forest	Н	L	80-87
F14	NC State	Α	L	57-85
North	n-South Doublehead	ler		
F16	Clemson	CH	W	69-59
F17	South Carolina	CH	L	82-97
F19	Maryland	Н	W	70-67
F24	Duke (-/8)	Н	L	74-82
ACC	Tournament			
M1	South Carolina	RAL	L	55-57

Monogram Winners: Bruce Bowers, Larry Brown, Charlie Burns, Peppy Callahan, Mike Cooke, Hugh Donohue, Jim Hudock, Harry Jones, Art Katz, Dieter Krause, Bryan Mc-Sweeney, Charlie Shaffer, Richard Vinroot, Donnie Walsh.

> Record: 15-6; H: 6-2, A: 6-3, N: 3-1 ACC 10-4, 3rd Place Coach: Dean Smith

	Couch: Boar officer					
D1	Georgia	Н	W	89-65		
D5	Clemson	Н	W	64-48		
D8	South Carolina	Α	W	75-65		
D15	Indiana	Α	L	76-90		
D17	Kentucky	Α	W	68-66		
J2	Yale	Н	W	86-77		
J5	Notre Dame	Α	W*	76-68		
J9	Wake Forest (10/-)	Α	L	70-78		
J14	Maryland (10/-)	Α	W	78-56		
J16	NC State	Н	W*	67-65		
J19	Virginia	Α	W	86-81		
F2	Duke (-/3)	Н	L	69-77		
F7	Maryland	Н	W	82-68		
F9	Wake Forest	Н	L	71-72		
F12	NC State	Α	W	68-63		
	-South Doublehead					
F15	South Carolina	CH	W	78-74		
F16	Clemson	CH	W	79-63		
F20	Virginia	Н	W	85-73		
F23	Duke (-/2)	Α	L	93-106		
	Tournament					
F28	South Carolina	RAL	W	93-76		
M1	Wake Forest	RAL	L	55-56		

Monogram Winners: Bill Brown, Larry Brown, Charlie Burns, Peppy Callahan, Mike Cooke, Billy Cunningham, Bill Galantai, Art Katz, Dieter Krause, Bryan McSweeney, Yogi Poteet, Ray Respess, Charlie Shaffer.

1963-64 Record: 12-12; H: 6-2, A: 2-8, N: 4-2 ACC 6-8, 5th Place Coach: Dean Smith

D2	South Carolina	Н	W	92-87
D3	Clemson	Α	L**	64-66
D7	Indiana	CH	W	77-70
D9	Kentucky (-/9)	Α	L	80-100
D14	LSU	Α	W	76-71
D16	Tulane	Α	W	109-81
D18	Georgia	Н	W	99-71
J4	Notre Dame	GR	W	78-68
J9	Wake Forest	Α	L	71-80
J11	Duke (-/9)	Α	L	64-84
J13	Maryland	Н	W	97-88
J15	NC State	Н	W	79-71
J18	Virginia Tech	Н	L**	88-90
F3	Virginia	Н	W	89-76
F8	Wake Forest	Н	W	81-73
F12	NYU	Α	L	68-69
	n-South Doublehead	der		
F14	Clemson	CH	L**	90-97
F15	South Carolina	CH	W	84-81
F18	Maryland	Α	L	64-74
F22	NC State	Α	L	49-51

69-104



The 1961-62 team was Dean Smith's first as Carolina's head coach. Hall of Fame coach Larry Brown (kneeling, third from right) was a member of that squad.

ACC Tournament

М5 South Carolina RAL W 80-63 M6 Duke (-/4) RAL L 49-65

Monogram Winners: Bob Bennett, Bill Brown, Mike Cooke, Billy Cunningham, Bill Galantai, Billy Harrison, Pud Hassel, Ray Hassel, Art Katz, Bryan McSweeney, Ray Respess, Charlie Shaffer, John Yokley.

1964-65 Record: 15-9; H: 5-2, A: 4-5, N: 6-2 ACC 10-4, Tied 2nd Place Coach: Dean Smith

D1	Clemson (13/-)	Н	W	77-59
D3	Georgia (13/-)	Α	L	61-64
D5	S. Carolina (13/-)	Α	W	82-71
D7	Kentucky (13/11)	CH	W	82-67
D10	Tulane	Н	W	111-74
D12	Indiana	Α	L	81-107
D14	Vanderbilt (-/3)	GR	W	84-78
Virgin	nia Tech Tournamen	t		
D18	Mississippi State	BL	W	84-80
D19	Alabama	BL	L	61-66
D21	Florida	Α	L	54-73
J4	Maryland	Α	L	68-76
J6	Wake Forest	Α	L	85-107
J9	Duke (-/8)	Α	W	65-62
J13	NC State	Н	L	62-65
J16	Virginia	Α	W	87-80
J30	Maryland	Н	L	81-90
F6	NYU	GR	W	100-78
F9	Wake Forest	Н	W	107-91
F17	NC State	Α	W	69-68
North	-South Doublehead	er		
F19	South Carolina	CH	W	76-63
F20	Clemson	CH	W	86-84
F23	Virginia	Н	W**	105-101
F27	Duke (-/5)	Н	W	71-66
ACC	Tournament			
M4	Wake Forest	RAL	L	76-92

Monogram Winners: Bob Bennett, Bill Brown, Billy Cunningham, Tom Gauntlett, Pud Hassel, Ray Hassel, Bob Lewis, Mark Mirken, Ian Morrison, Ray Respess, Jim Smithwick, John Yokley.

1965-66 Record: 16-11; H: 8-2, A: 2-7, N: 6-2 ACC 8-6, Tied 3rd Place Coach: Dean Smith

D1	Clemson	Α	L	74-84
D 4	William & Mary	Н	W	82-68
D6	Ohio State	Α	W	82-72
D8	Richmond	Н	W	127-76



"The Kangaroo Kid" Billy Cunningham was an Academic All-America at Carolina before being inducted into the Hall of Fame.

D11	Vanderbilt (-/4)	Α	L	72-81
D16	Florida State	Н	W	115-80
D18	Florida	CH	W	66-59
D27	Princeton	GR	W	75-61
Trian	gle Doubleheader			
D30	Utah	RAL	W	90-85
D31	West Virginia	RAL	L	97-102
J3	Maryland	Н	W	67-52
J5	Wake Forest	Α	W	99-83
J8	Duke (-/1)	Н	L	77-88
J13	NC State	Н	W	83-75
J15	Virginia	Α	L	69-70
F3	Wake Forest	Н	W	115-87
F5	Maryland	Α	L	66-77
F7	South Carolina	Н	W	104-70
F9	NYU	Α	L	78-83
F12	Virginia Tech	Н	L	75-81
F15	NC State	Α	L	77-87
North	n-South Doublehead	er		
F18	Clemson	CH	W	70-66

F19	South Carolina	СН	W	83-71
F22	Virginia	Н	W	81-79
F26	Duke (-/2)	Α	L	63-77
ACC	Tournament			
M3	Maryland	RAL	W	77-70
M4	Duke (-/2)	RAL	L	20-21

Monogram Winners: Bob Bennett, Greg Campbell, Ralph Fletcher, Jim Frye, Tom Gauntlett, Dickson Gribble, Ray Hassell, Bob Lewis, Larry Miller, Mark Mirkin, Donnie Moe, Jim Moore, Mike Smith, Jim Smithwick, John Yokley.



F24

Virginia

Duke (-/4)







Record: 26-6; H: 8-1, A: 6-2, N: 12-3 ACC 12-2, Regular-Season & Tournament Champion, NCAA Final Four Coach: Dean Smith

D1	Clemson (9/-)	Н	W	76-65
D3	Penn State (9/-)	GR	W	93-63
D9	Tulane (8/-)	Н	W	92-69
D13	Kentucky (8/4)	Α	W	64-55
D17	NYU (6/-)	GR	W	95-58
Tamp	a Invitational Tourn	amen	t	
D19	Columbia (6/-)	TAM	W	98-66
D20	Florida State (6/-)	TAM	W	81-54
D27	Furman (3/-)	GR	W	101-56
D30	Ohio State (3/-)	CH	W	105-82
J2	Princeton (3/-)	Н	L	81-91
J4	Wake Forest (3/-)	Α	W	76-74
J7	Duke (3/-)	Α	W	59-56
J11	NC State (5/-)	Н	W	79-78
J28	Virginia (2/-)	Н	W	103-76
F4	Maryland (2/-)	Н	W	85-77
F7	Virginia (2/-)	Α	W	79-75
F9	Wake Forest (2/-)	Н	W	75-73
F11	Ga. Tech (2/-)	Α	L	80-82
F14	NC State (2/-)	Α	W	77-60
North	-South Doublehead	ler		
F17	S. Carolina (4/-)	CH	W	80-55
F18	Clemson (4/-)	CH	L	88-92
F22	Maryland (5/-)	Α	W	79-78
F25	Virginia Tech (5/-)	Н	W	110-78
M1	S. Carolina (3/-)	Α	L	57-70
M4	Duke (3/-)	Н	W	92-79
ACC	Tournament			
M9	NC State (4/-)	GR	W	56-53
M10	Wake Forest (4/-)	GR	W	89-79
M11	Duke (4/-)	GR	W	82-73
NCA	A East Regional			
M17	Princeton (4/5)	CP	W	78-70
M18	Boston Coll. (4/9)	CP	W	96-80
NCA	A Final Four			
M24	Dayton (4/-)	LV	L	62-76
M25	Houston (4/7)	LV	L	62-84

Monogram Winners: Jim Bostick, Joe Brown, Bill Bunting, Rusty Clark, Ralph Fletcher, Jim Frye, Tom Gauntlett, Dick Grubar, Bob Lewis, Larry Miller, Mark Mirken, Donnie Moe, Gerald



Larry Miller was named ACC Player of the Year in 1967 and 1968.

1967-68 Record: 28-4; H: 8-1, A: 6-2, N: 14-1 ACC 12-2, Regular-Season & Tournament Champion, NCAA Finalist Coach: Dean Smith

D2	Virginia Tech (4/-)	Н	W	89-76
D6	Kent State (5/-)	Н	W	107-83
D9	Vanderbilt (5/8)	Α	L	76-89
D12	Kentucky (5/4)	GR	W	84-77
D16	Princeton (7/10)	GR	W	71-63
Far V	Vest Classic			
D28	Stanford (5/-)	PO	W	87-78
D29	Utah (5/7)	PO	W	86-84
D30	Oregon St. (5/-)	PO	W	68-61
J3	Wake Forest (3/-)	Н	W	74-62
J6	Duke (3/-)	Н	W	75-72
J10	NC State (3/-)	Α	W	68-66
J13	Clemson (3/-)	Α	W	115-83
J27	Ga. Tech (3/-)	CH	W	82-54
F1	Florida State (3/-)	Н	W	86-80
F3	Maryland (3/-)	Α	W	73-67
F6	Virginia (3/-)	Н	W	108-64
F8	Wake Forest (3/-)	Α	W	80-60
F10	Virginia Tech (3/-)	Α	W	80-70
F12	NC State (3/-)	Н	W	96-84
	n-South Doublehead			
F16	Clemson (3/-)	CH	W	96-74
F17	S. Carolina (3/-)	СН	W	84-80
F21	Maryland (3/-)	Н	W	83-60
F24	Virginia (3/-)	Α	W	92-74
F28	S. Carolina (3/-)	Н	L	86-87
M2	Duke (3/10)	Α	L***	86-87
	Tournament			
M7	Wake Forest (5/-)	CH	W	83-70
M8	S. Carolina (5/-)	CH	W*	82-79
M9	NC State (5/-)	CH	W	87-50
	A East Regional			
M15	St. Bonaventure (4/3)	RAL	W	91-72
M16	Davidson (4/8)	RAL	W	70-66
	A Final Four			00.00
M22	Ohio State (4/-)	LA	W	80-66
M23	UCLA (4/2)	LA	L	55-78

Monogram Winners: Joe Brown, Bill Bunting, Rusty Clark, Jim Delany, Ralph Fletcher, Eddie Fogler, Jim Frye, Dick Grubar, Larry Miller, Charles Scott, Gerald Tuttle, Ricky Webb, Gra Whitehead.

1968-69

Record: 27-5; H: 9-0, A: 7-1, N: 11-4 ACC 12-2, Regular-Season & Tournament Champion, NCAA Final Four

	Coach: Dean Smith						
D2	Oregon (2/-)	GR	W	89-78			
D3	Oregon (2/-)	Н	W	106-73			
D7	Kentucky (2/3)	A	W	87-77			
D9	Vanderbilt (2/12)	СН	W	100-78			
D16	Clemson (2/-)	Н	W	90-69			
D17	Virginia (2/-)	Н	W	94-67			
ECA	C Holiday Festival						
D27	Villanova (2/8)	MSG	W	69-61			
D28	St. John's (N.Y.) (2/-)	MSG		70-72			
D30	Princeton (2/-)	MSG	W	103-76			
J4	Duke (4/-)	Н	W	94-70			
J8	NC State (2/-)	Н	W	83-63			
J11	Virginia Tech (2/-)	Н	W	99-77			
J14	Ga. Tech (2/-)	Α	W	101-70			
J18	Wake Forest (2/-)	Α	W	94-89			
F1	Maryland (2/-)	Н	W	107-87			
F4	Virginia (2/-)	Α	W	99-76			
F6	Wake Forest (2/-)	Н	W	84-76			
F8	Florida State (2/-)	GR	W	100-82			
F10	NC State (2/-)	Α	W	85-62			
	North-South Doubleheader						
F14	S. Carolina (2/-)	CH	L	66-68			
F15	Clemson (2/-)	CH	W	107-81			
F19	Maryland (3/-)	A	W	88-86			
F22	The Citadel (3/-)	Н	W	106-59			
F26	S. Carolina (2/8)	Α	W	68-62			
M1	Duke (2/-)	Α	L	81-87			
	Tournament	011		04.70			
M6	Clemson (4/-)	CH	W	94-70			
M7	Wake Forest (4/-)	CH	W	80-72			
M8	Duke (4/-)	CH	W	85-74			
	A East Regional	0.0	W	70.70			
M13	Duquesne (4/9)	CP CP	W	79-78 87-85			
M15	Davidson (4/5) A Final Four	CP	٧V	07-05			
M20	Purdue (4/6)	LV	L	65-92			
M22	Drake (4/11)	LV	L	65-92 84-104			
IVIZZ	Diake (4/11)	LV	L	04-104			



Steve Previs drives to the hoop in the 1971 NIT semifinal against Duke. The Tar Heels won the '71 NIT championship.

Monogram Winners: Joe Brown, Bill Bunting, Dave Chadwick, Rusty Clark, Lee Dedmon, Jim Delany, Don Eggleston, Eddie Fogler, Dale Gipple, Dick Grubar, Charles Scott, Gerald Tut-tle, Richard Tuttle, Ricky Webb.

1969-70

Record: 18-9; H: 7-2, A: 6-3, N: 5-4 ACC 9-5, Tied 2nd Place; NIT Participant Coach: Dean Smith

D1	Fla. Southern (7/-)	Н	W	112-47		
D3	Mercer (7/-)	Н	W	100-52		
D8	Kentucky (7/2)	CH	L	87-94		
D13	Florida State (5/-)	GR	W	86-75		
D16	Virginia (5/-)	Α	W	80-76		
D20	Tulane (7/-)	Α	W	96-87		
D22	Rice (7/-)	Α	W	99-87		
Caro	lina Classic					
D29	Harvard (4/-)	GR	W	92-74		
D30	Bowling Green (4/-)	GR	W	89-72		
J3	Rice (4/-)	CH	W	98-72		
J5	S. Carolina (4/3)	Α	L	52-65		
J7	NC State (4/10)	Α	W	78-69		
J10	Duke (4/19)	Н	W	86-78		
J15	Clemson (7/-)	Α	W	96-91		
J17	Wake Forest (7/-)	Н	L	90-91		
J31	Maryland (9/-)	Α	W	77-69		
F3	Virginia (9/-)	Н	W	87-72		
F5	Wake Forest (7/-)	Α	L	85-88		
F9	NC State (7/5)	Н	W	88-86		
North	n-South Doublehead					
F13	Clemson (10/-)	CH	W	110-66		
F14	Ga. Tech (10/-)	CH	L	95-104		
F18	Maryland (13/-)	Н	W	90-83		
F21	S. Carolina (13/4)	Н	L	62-79		
F25	Va. Tech (19/-)	Н	W	98-70		
F28	Duke (19/-)	Α	L	83-91		
	Tournament					
M5	Virginia	CH	L	93-95		
	nal Invitation Tourn					
M14	M14 Manhattan MSG L 90-95					
Mond	Monogram Winners: Dave Chadwick, Bill					
	Chamberlain, Bill L. Chambers, Craig Corson,					
	Lee Dedmon, Jim Delany, Mike Earey, Don					

Lee Dedmon, Jim Delany, Mike Earey, Don Eggleston, Eddie Fogler, Dale Gipple, Kim Huband, Steve Previs, Charles Scott, Richard Tuttle, Dennis Wuycik.

1970-71

Record: 26-6; H: 9-0, A: 4-4, N: 13-2 ACC 11-3, Regular-Season Champion NIT Champion

Coach: Dean Smith

D1	East Tenn. State	Н	W	109-79	
D5	William & Mary	Α	W	101-72	
D12	Creighton	CH	W	106-86	
D15	Virginia	Н	W	80-75	
Big Four Tournament					
D18	NC State (20/-)	GR	L	70-82	

D19	Duke (20/-)	GR	W	83-81
D22	Utah (20/-)	Α	L	86-105
D29	Penn State (17/-)	GR	W	73-57
D30	Northwestern	GR	W	98-74
J2	Tulane	CH	W	101-79
J4	S. Carolina (-/2)	Н	W	79-64
J9	Duke (20/-)	Н	W	79-74
J14	Clemson (15/-)	Н	W	92-72
J16	Wake Forest (15/-)	Α	L	84-96
J30	Maryland (20/-)	Н	W	105-79
F4	Wake Forest (16/-)	Н	W	93-75
F8	NC State (16/-)	Α	W	65-63
Norti	n-South Doublehead	ler		
F12	Ga. Tech (11/-)	CH	W	87-58
F13	Clemson (11/-)	CH	W	86-48
F17	Maryland (8/-)	Α	W	100-76
F20	S. Carolina (8/7)	Α	L	66-72
F22	Florida State (8/-)	Н	W	70-61
F27	Virginia (13/-)	Α	W	75-74
M3	NC State (12/-)	Н	W	97-81
M6	Duke (12/-)	Α	L	83-92
ACC	Tournament			
M11	Clemson (13/-)	GR	W	76-41
M12	Virginia (13/-)	GR	W	78-68
M13	S. Carolina (13/6)	GR	L	51-52
Natio	nal Invitation Tourn	amen	ıt	
M20	Massachusetts (13/-)	MSG	W	90-49
M22	Providence (13/-)	MSG	W	86-79
M25	Duke (13/-)	MSG	W	73-67
M27	Ga. Tech (13/-)	MSG	W 6	84-66

Monogram Winners: John Austin, Dave Chadwick, Bill Chamberlain, Bill L. Chambers, Craig Corson, John Cox, Lee Dedmon, Don Eggleston, Dale Gipple, Kim Huband, Donn Johnston, George Karl, Steve Previs, Richard Tuttle, Dennis Wuycik.

1971-72 Record: 26-5; H: 9-0, A: 4-4, N: 13-1 ACC 9-3, Regular-Season & Tournament Champion, NCAA Final Four Coach: Dean Smith

D2	Rice (2/-)	Н	W	127-69	
D4	Pittsburgh (2/-)	Α	W	90-75	
D6	Princeton (2/-)	Α	L	73-89	
D11	Virginia Tech (3/-)	Н	W	93-60	
Big Four Tournament					
D17	Wake Forest (4/-)	GR	W	99-76	
D18	NC State (4/-)	GR	W	99-68	
D27	Harvard (4/-)	CH	W	96-78	
Sugar Bowl Tournament					
D29	St. Joseph's (Pa.) (4/-)	NOM	W	93-77	
DZJ	OL 0000pi 13 (1 a.) (4/-)	IVOVI	VV	93-11	
D30	Bradley (4/-)	NOM	W	75-69	
			• • •		
D30	Bradley (4/-)	NOM	W	75-69	
D30 J8	Bradley (4/-) Furman (3/-)	NOM H	W	75-69 118-66	
D30 J8 J12	Bradley (4/-) Furman (3/-) Clemson (3/-)	NOM H A	W W W	75-69 118-66 81-61	
D30 J8 J12 J15	Furman (3/-) Clemson (3/-) Virginia (3/8)	NOM H A A	W W W	75-69 118-66 81-61 85-79	
D30 J8 J12 J15 J19	Bradley (4/-) Furman (3/-) Clemson (3/-) Virginia (3/8) Wake Forest (3/-)	NOM H A A H	W W W W	75-69 118-66 81-61 85-79 92-77	
D30 J8 J12 J15 J19 J22	Bradley (4/-) Furman (3/-) Clemson (3/-) Virginia (3/8) Wake Forest (3/-) Duke (3/-)	NOM H A A H A	W W W W W L	75-69 118-66 81-61 85-79 92-77 74-76	



os Scores Since 1953-5







F7	NC State (4/-)	Н	W	101-78
North	n-South Doublehead	er		
F11	Clemson (3/-)	CH	W	73-50
F12	Ga. Tech (3/-)	CH	W	118-73
F16	Maryland (3/19)	Α	L*	77-79
F19	Notre Dame (3/-)	MSG	W	99-74
F23	Ga. Tech (5/-)	Н	W	87-66
F26	Virginia (5/13)	Н	W	91-78
F29	NC State (5/-)	Α	L	84-85
M4	Duke (3/-)	Н	W	93-69
ACC	Tournament			
M10	Duke (3/-)	GR	W	63-48
M11	Maryland (3/13)	GR	W	73-64
NCA	A East Regional			
M16	S. Carolina (2/6)	MO	W	92-69
M18	Pennsylvania (2/3)	MO	W	73-59
NCA	A Final Four			
M23	Florida State (2/10)	LA	L	75-79
M25	Louisville (2/4)	LA	W	105-91

Monogram Winners: Bill Chamberlain, Bill L. Chambers, Craig Corson, Darrell Elston, Ray Hite, Kim Huband, Donn Johnston, Bobby Jones, George Karl, Robert McAdoo, John O'Donnell, Steve Previs, Dennis Wuycik.

1972-73 Record: 25-8; H: 6-3, A: 5-2, N: 14-3 ACC 8-4, 2nd Place; NIT Semifinalist Coach: Dean Smith

Coach. Dean Simili				
N25	St. Thomas (Fla.)	Н	W	107-62
D2	Pittsburgh	Н	W	99-70
D5	Dartmouth	GR	W	128-86
D9	Va. Tech (13/-)	CH	W	96-82
D11	Kentucky (13/8)	LV	W	78-70
Big F	our Tournament			
D15	Duke (11/-)	GR	W	91-86
D16	NC State (11/6)	GR	L	61-68
D22	California (13/-)	Α	W	64-61
Rainl	oow Classic			
D28	Utah (11/-)	HON	W	73-61
D29	Washington (11/-)	HON	W	89-72
D30	Louisville (11/-)	HON	W	89-86
J4	Furman (9/-)	CH	W	100-67
J6	Nebraska (9/-)	GR	W	79-62
J10	Clemson (7/-)	Н	W	92-58
J17	Wake Forest (4/-)	A-GR		99-80
J20	Duke (4/-)	Н	W	82-71
J25	Virginia (3/-)	Н	L	78-84
J27	Maryland (3/4)	Α	L	88-94
J31	Wake Forest (8/-)	Н	W	69-51
F5	NC State (8/2)	Α	L	73-76
	n-South Doublehead			
F9	Ga. Tech (6/-)	CH	W	107-72
F10	Clemson (6/-)	CH	W	84-69
F14	Maryland (6/10)	Н	W	95-85
F17	Florida State (6/-)	MSG		91-79
F21	Miami (Ohio) (6/-)	Н	L	92-102
F24	Virginia (6/-)	Α	W	76-68
F27	NC State (6/2)	Н	L	78-82
M3	Duke (7/-)	Α	W	72-70
	Tournament			
M8	Wake Forest (8/-)	GR	L*	52-54
	nal Invitation Tourn			
M17	Oral Roberts (11/-)	MSG		82-65
M20	Massachusetts (11/-)	MSG		73-63
M24	Notre Dame (11/-)	MSG		71-78
M25	Alabama (11/-)	MSG	W	88-69

Monogram Winners: Mickey Bell, Bill B. Chambers, Darrell Elston, Ray Harrison, Ray Hite, Brad Hoffman, Donn Johnston, Bobby Jones, George Karl, Mitch Kupchak, John O'Donnell, Ed Stahl, Charles Waddell, Donald Washington.

1973-74 Record: 22-6; H: 9-1, A: 5-2, N: 8-3 ACC 9-3, Tied 2nd Place; NIT Participant Coach: Dean Smith

D1	Houston (5/14)	GR	W	97-74
D5	California (5/-)	Н	W	74-70
D8	Vermont (5/-)	Н	W	103-48
D10	Kentucky (5/10)	GR	W	101-84
D15	E. Tennessee St. (5/-)	Н	W	81-63
D20	Virginia Tech (4/-)	CH	W	83-78
D28	St. Thomas (Fla.) (4/-)	Α	W	112-72
Big F	our Tournament			
J4	NC State (4/5)	GR	L	77-78
J5	Duke (4/-)	GR	W	84-75
J9	Clemson (5/-)	Α	W	102-90
J12	Virginia (5/-)	Α	W	87-75

W 95-78

J16 Wake Forest (5/-) H



Walter Davis was a six-time NBA All-Star with Phoenix.

J19	Duke (5/-)	Α	W	73-71
J22	NC State (5/3)	Н	L	80-83
J26	Maryland (4/5)	Н	W	82-73
J30	Wake Forest (4/-)	Α	W	77-67
F2	Clemson (4/-)	Н	W	61-60
North	n-South Doublehead	ler		
F8	Furman (4/-)	CH	W	95-69
F9	Ga. Tech (4/-)	CH	W	112-70
F13	Maryland (4/6)	Α	L	80-91
F16	Florida State (4/-)	GR	W	104-85
F20	Miami (Ohio) (6/-)	Н	W	83-69
F23	Virginia (6/-)	Н	W	94-61
F26	NC State (6/1)	Α	L	72-83
M2	Duke (4/-)	Н	W*	96-92
ACC	Tournament			
M7	Wake Forest (6/-)	GR	W	76-62
M8	Maryland (6/4)	GR	L	85-105
Natio	nal Invitation Tourn	amen	t	
M16	Purdue (8/-)	MSG	i L	71-82

Monogram Winners: Mickey Bell, Bruce Buckley, Bill B. Chambers, Geff Crompton, Walter Davis, Darrell Elston, Dave Hanners, Ray Harrison, Ray Hite, Brad Hoffman, Bobby Jones, John Kuester, Mitch Kupchak, Tommy LaGarde, John O'Donnell, Tony Shaver, James Smith, Ed Stahl, Charles Waddell.

1974-75

Record: 23-8; H: 9-1, A: 6-3, N: 0-4 ACC 8-4, Tied 2nd Place, Tournament Champion; NCAA Final 16 Coach: Dean Smith

N30	St. Thomas (Fla.) (11/-)	Н	W	101-74
D4	E. Tennessee St. (9/-)	Н	W	93-71
D7	Houston (9/20)	Α	W	96-87
D9	Kentucky (9/15)	LV	L	78-90
D21	Yale (10/-)	Α	W	70-53
D28	Utah (8/-)	GR	W	94-91
Big F	our Tournament			
J3	Duke (8/-)	GR	L*	96-99
J4	NC State (8/1)	GR	L	67-82
J9	Clemson (15/-)	Н	W	74-72
J11	Howard (15/-)	Н	W	109-67
J15	Wake Forest (14/-)	Α	W	80-78
J18	NC State (14/4)	Α	L*	85-88
J22	Virginia (14/-)	Н	W	85-70
J25	Maryland (14/2)	Α	W	69-66
J29	Wake Forest (10/-)	Н	W	101-91
F1	Clemson (10/-)	Α	L	72-80
F3	S. Florida (10/-)	Н	W	79-72
North	n-South Doublehead	ler		
F7	Furman (12/-)	CH	W	86-81
F8	Ga. Tech (12/-)	CH	W	111-81
F12	Duke (11/-)	Н	W	78-70
F15	Maryland (11/3)	Н	L	74-96
F17	Va. Tech (11/-)	Α	W	87-75
F22	Virginia (13/-)	Α	L	62-65
F25	NC State (13/7)	Н	W	76-74
M1	Duke (14/-)	Α	W	74-70
ACC	Tournament			
M6	Wake Forest (12/-)	GR	W*	101-100

M7	Clemson (12/14)	GR	W*	76-71		
	NC State (12/8)	GR	W	70-66		
NCAA	NCAA East Regional					
	New Mexico St. (7/-)	CH	W	93-69		
M20	Syracuse (6/20)	PR	L	76-78		
M22	Boston Coll. (6/-)	PR	W	110-90		


Monogram Winners: Mickey Bell, Bruce Buckley, Bill B. Chambers, Woody Coley, Wal-ter Davis, Phil Ford, Dave Hanners, Eric Harry, Brad Hoffman, John Kuester, Mitch Kupchak, Tommy LaGarde, Ed Stahl, Tom Zaliagiris.

1975-76

Record: 25-4; H: 8-1, A: 2-0, N: 6-3 ACC 11-1, Regular-Season Champion NCAA Tournament Participant Coach: Dean Smith

N29	Howard (5/-)	Н	W	115-75
D4	Seton Hall (4/-)	MSG	W	75-63
D6	Virginia Tech (4/-)	Н	W	88-75
D8	Kentucky (4/7)	CH	W	90-77
D20	E. Tennessee St. (4/-)	Α	W	104-67
D22	South Florida (4/-)	Α	W	70-64
Big F	our Tournament			
J2	Wake Forest (3/-)	GR	L	88-95
J3	Duke (3/-)	GR	W	77-74
J5	Yale (3/-)	Н	W	81-42
J7	Clemson (6/-)	Α	W	83-64
J10	Virginia (6/-)	Α	W	85-82
J14	Wake Forest (7/5)	Н	W	99-75
J17	Duke (7/-)	Α	W	89-87
J18	NC State (7/13)	Н	L	67-68
J25	Maryland (5/2)	Н	W*	95-93
J28	Wake Forest (4/-)	Α	W*	88-85
J31	Clemson (4/-)	Н	W	79-64
F4	Detroit Mercy (4/-)	Α	W	91-76
	-South Doublehead			
F6	Ga. Tech (4/-)	CH	W	79-74
F7	Furman (4/-)	CH	W	97-64
F11	Maryland (3/4)	Α	W	81-69
F14	Tulane (3/-)		V****	113-106
F18	Miami (Ohio) (3/-)	Α	W	77-75
F21	Virginia (3/-)	Н	W	73-71
F24	NC State (3/15)	Α	W	91-79
F28	Duke (4/-)	Н	W	91-71
	Tournament			
M5	Clemson (4/-)	CC	W	82-74
M6	Virginia (4/-)	CC	L	62-67
	Mideast Regional			
M13	Alabama (5/8)	DT	L	64-79

Monogram Winners: Dudley Bradley, Bruce Buckley, Bill B. Chambers, Woody Coley, Walter Davis, Phil Ford, Dave Hanners, Eric Harry, John Kuester, Mitch Kupchak, Tommy La-



Phil Ford is Carolina's all-time leading scorer.

Garde, Loren Lutz, Keith Valentine, Randy Wiel, Tom Zaliagiris.

1976-77 Record: 28-5; H: 7-1, A: 5-2, N: 16-2 ACC 9-3, Regular-Season & Tournament Champion; NCAA Finalist Coach: Dean Smith

Big F	our Tournament			
N26	NC State (3/15)	GR	W	78-66
N27	Wake Forest (3/-)	GR	L*	96-97
D1	Marshall (9/-)	Н	W	90-70
D6	Michigan St. (9/-)	Α	W	81-58
D11	Va. Tech (12/-)	RN	W	81-77
D20	BYU (11/-)	Н	W 1	13-93
Far V	Vest Classic			
D27	Oral Roberts (10/-)	PO	W	100-84
D29	Oregon (9/-)	PO	W	86-60
D30	Weber State (9/-)	PO	W	75-54
J5	Clemson (6/16)	GR	W	91-63
J8	Virginia (6/-)	Н	W	91-67
J13	Wake Forest (5/7)	Α	W	77-75
J15	Duke (5/-)	Н	W	77-68
J19	NC State (4/-)	Α	L	73-75
J22	Maryland (4/13)	Α	W	71-68
J26	Wake Forest (4/10)	Н	L	66-67
J29	Clemson (4/19)	Α	L	73-93
Nortl	h-South Doublehead	der		
F4	Ga. Tech (13/-)	CH	W	98-74
F5	Furman (13/-)	CH	W	88-71
F9	Maryland (14/-)	Н	W	97-70
F12	Tulane (14/-)	GR	W	106-94
F16	S. Florida (13/-)	Н	W	100-65
F20	Virginia (13/-)	Α	W	66-64
F23	NC State (9/-)	Н	W	90-73
F26	Duke (9/-)	Α	W	84-71
F27	Louisville (9/10)	CH	W	96-89
ACC	Tournament			
M4	NC State (6/-)	GR	W	70-56
M5	Virginia (6/-)	GR	W	75-69
	A East Regional			
M12		RAL		69-66
M17	Notre Dame (5/10)	CP	W	79-77
M19	Kentucky (5/13)	CP	W	79-72
	A Final Four			
M26	UNLV (5/4)	OM	W	84-83
M28	Marquette (5/7)	OM	L	59-67

Monogram Winners: Dudley Bradley, Bruce Buckley, Dave Colescott, Woody Coley, Walter Davis, Ged Doughton, Phil Ford, Steve Krafcisin, John Kuester, Tommy LaGarde, Mike O'Koren, John Virgil, Randy Wiel, Jeff Wolf, Rich Yonakor, Tom Zaliagiris.

1977-78
Record: 23-8; H: 10-0, A: 4-5, N: 9-3
ACC 9-3, Regular-Season Champion; NCAA
Tournament Participant Coach: Dean Smith

N28	Oregon State (1/-)	СН	W	94-63	
N30	Oregon State (2/-)	Н	W	90-64	
Big F	our Tournament				
D2	Duke (2/-)	GR	W	79-66	
D3	NC State (2/-)	GR	W	87-82	
D7	Wm. & Mary (2/-)	Α	L	75-78	
D10	Rochester (2/-)	Н	W	101-43	
D17	Cincinnati (5/6)	GR	W	67-59	
D23	Tulane (3/-)	Α	W	108-103	
Raint	oow Classic				
D28	Brigham Young (2/-)	HON	W	94-81	
D29	Texas Tech (2/-)	HON	W	88-76	
D30	Stanford (2/-)	HON	W	92-61	
J4	Clemson (2/-)	Α	W*	79-77	
J7	Virginia (2/13)	Α	W	76-61	
J14	Duke (2/-)	Α	L	84-92	
J15	Wake Forest (2/-)	Н	W	71-69	
J18	NC State (5/-)	Н	W	69-64	
J21	Maryland (5/-)	Н	W	85-71	
J26	Wake Forest (3/-)	Α	L	62-71	
J28	Clemson (3/-)	Н	W	98-64	
J30	Mercer (3/-)	Н	W	73-70	
North	-South Doublehead	er			
F3	Furman (6/-)	CH	L	83-89	
F4	Va. Tech (6/-)	CH	W	101-88	
F8	Maryland (7/-)	Α	W	66-64	
F11	Rutgers (7/-)	MSG	W	74-57	
F12	Providence (7/20)	Α	L	59-61	
F15	Kent State (11/-)	Н	W	92-59	
F18	Virginia (11/-)	Н	W	71-54	
F23	NC State (8/-)	Α	L	67-72	
F25	Duke (8/13)	Н	W	87-83	











Mike O'Koren was a three-time first-team All-America in 1978, 1979 and 1980.

ACC	Tournament					
M2	Wake Forest (10/-)	GR	L	77-82		
1978	1978 NCAA West Regional					
M11	San Francisco (11/20)	TP	L	64-68		

Monogram Winners: Dudley Bradley, Pete Budko, Dave Colescott, Geff Crompton, Ged Doughton, Phil Ford, Mike O'Koren, Mike Pepper, John Virgil, Randy Wiel, Jeff Wolf, Al Wood, Rich Yonakor, Tom Zaliagiris.

1978-79 Record: 23-6; H: 9-0, A: 5-3, N: 9-3 ACC 9-3, Regular-Season & Tournament Champion; NCAA Tournament Participant Coach: Dean Smith

N29	Northwestern	Α	W	97-67
	our Tournament			
D1	Wake Forest (14/-)	GR	W	73-55
D2	Duke (14/1)	GR	L	68-78
D4	Detroit Mercy (14/-)	Н	W	93-76
D9	Jacksonville (14/-)	Н	W	85-56
D16	Michigan St. (13/3)	Н	W	70-69
D22	Cincinnati (6/-)	Α	W	62-59
Koda	k Classic			
D29	Dartmouth (5/-)	RO	W	86-67
D30	Niagara (5/-)	RO	W	121-69
J3	Clemson (5/-)	GR	W	90-68
J6	Virginia (3/-)	Н	W**	86-74
J10	Wake Forest (3/-)	Α	L	56-59
J13	Duke (3/7)	Н	W	74-68
J14	Arkansas (3/10)	GR	W	63-57
J17	NC State (2/14)	Α	W	70-69
J20	Maryland (2/19)	Α	W	54-53
J25	Wake Forest (2/-)	Н	W	76-69
J27	Clemson (2/-)	Α	L	61-66
North	-South Doublehead	ler		
F2	Furman (4/-)	CH	L	70-83
F3	Virginia Tech (4/-)	CH	W*	92-80
F7	Maryland (6/-)	Н	W	76-67
F10	Providence (6/-)	CH	W	89-55
F14	Wm. & Mary (4/-)	Н	W	85-60
F17	Virginia (4/-)	Α	W	66-57
F22	NC State (4/-)	Н	W	71-56
F24	Duke (4/6)	Α	L	40-47
ACC	Tournament			
M2	Maryland (7/-)	GR	W	102-79
M3	Duke (7/5)	GR	W	71-63
NCA	A East Regional			
M11	Pennsylvania (3/-)	RAL	L	71-72
	- J ()			

Monogram Winners: Jimmy Black, Dudley Bradley, Chris Brust, Pete Budko, Dave Colescott, Ged Doughton, Eric Kenny, Mike O'Koren, Mike Pepper, John Virgil, Randy Wiel, Jeff Wolf, Al Wood, Rich Yonakor.

1979-80 Record: 21-8; H: 8-1, A: 5-4, N: 8-3 ACC 9-5, Tied 2nd Place; NCAA Tournament Participant Coach: Dean Smith

D: F	T			
N30	our Tournament NC State (6/-)	GR	W	97-84
D1	Duke (6/3)	GR	L	74-86
D3	South Florida (6/-)	SP	W	93-62
D8	Cincinnati (8/-)	GR	W	68-63
D15	Detroit Mercy (8/-)	Н	W	90-72
D22	Indiana (8/5)	A	W	61-57
J2	Clemson (6/-)	Α	Ĺ	76-93
J5	Virginia (6/13)	Α	Ĺ	82-88
J7	Mercer (6/-)	Α	W	81-63
J9	Wake Forest (15/-)	Н	W	72-68
J12	Duke (15/1)	Α	W	82-67
J14	Ga. Tech (15/-)	GR	W	54-53
J16	NC State (9/16)	Н	W	67-64
J20	Maryland (9/16)	Н	L	86-92
J23	Wake Forest (13/-)	Α	W	73-61
J26	Clemson (13/12)	Н	W	73-70
J29	Wm. & Mary (13/-)	Н	W	71-61
North	-South Doublehead	er		
F1	The Citadel (11/-)	CH	W	51-40
F2	Furman (11/-)	CH	W	75-63
F4	Yale (11/-)	Н	W	85-74
F7	Maryland (11/7)	Α	L	69-70
F11	Ga. Tech (11/-)	Α	W	60-50
F14	Rutgers (11/-)	MSG	W*	73-70
F16	Virginia (11/-)	Н	W	68-51
F20	NC State (8/-)	Α	L	50-63
F23	Duke (8/17)	Н	W	96-71
	Tournament			
F28	Wake Forest (10/-)	GR	W	75-62
F29	Duke (10/-)	GR	L	61-75
	A Midwest Regional			
M9	Texas A&M (15/-)	DN	L**	61-78

Monogram Winners: Jimmy Black, Jim Braddock, Chris Brust, Pete Budko, Dave Colescott, Eric Kenny, Mike O'Koren, Mike Pepper, John Virgil, Jeff Wolf, Al Wood, James Worthy, Rich Yonakor.

1980-81
Record: 29-8; H: 7-2, A: 8-2, N: 14-4
ACC 10-4, 2nd Place, Tournament Champion; NCAA Finalist Coach: Dean Smith

Great	Alaska	Shootout
Oreat	Alaska	Onootout

Orea	t Alaska Ollootout				
N28	AK-Anchorage (13/-)	Α	W	69-50	
N29	Georgetown (13/16)	AN	W	83-71	

N30	Arkansas (13/20)	AN	W	64-58
D2	Mercer (13/-)	Н	W	89-74
	our Tournament			
D5	Duke (10/-)	GR	W	78-76
D6	Wake Forest (10/-)	GR	L	71-82
D13	S. Florida (10/-)	GR	W	73-64
D20	Indiana (8/11)	Н	W	65-56
D22	Rutgers (8/-)	CH	W	71-64
	ton Tire Holiday Cla			
D29	Louisville (6/-)	LA	W	86-64
D30	Minnesota (6/-)	LA	L	60-76
J3	Kansas (6/-)	KC	L	55-56
J7	Maryland (16/8)	Н	W	75-66
J10	Virginia (16/3)	Α	L	57-63
J14	NC State (17/-)	Н	W	73-70
J17	Duke (17/-)	Н	W	80-65
J22	Wake Forest (17/3)	Α	W	74-60
J24	Ga. Tech (17/-)	Н	W	100-60
J28	Clemson (12/-)	Α	W	61-47
J31	NC State (12/-)	Α	W	57-54
F3	Virginia (12/1)	Н	L*	79-80
	n-South Doublehead			
F6	St. Joseph's (Pa.) (11/-)	CH	W	87-64
F7	Furman (11/-)	CH	W	79-64
F11	Wake Forest (10/7)	Н	L	68-84
F15	Maryland (10/19)	Α	W	76-63
F18	Wm. & Mary (13/-)	Α	W	81-55
F21	Clemson (13/-)	Н	W	75-61
F25	Georgia Tech (11/-)	Α	W	76-51
F28	Duke (11/-)	Α	L*	65-66
	Tournament			
M5	NC State (12/-)	CC	W	69-54
M6	Wake Forest (12/11)	CC	W	58-57
M7	Maryland (12/20)	CC	W	61-60
	A West Regional			
M15	Pittsburgh (6/-)	EP	W	74-57
M19	Utah (6/14)	Α	W	61-56
M21	Kansas State (6/-)	SLC	W	82-68
	A Final Four			
M28	Virginia (6/5)	PS	W	78-65
1420	Indiana (C(O)	DC	1	E0 60

Monogram Winners: Jeb Barlow, Jimmy Black, Jim Braddock, Chris Brust, Pete Budko, Matt Doherty, Cecil Exum, Eric Kenny, Timo Makkonen, Mike Pepper, Sam Perkins, Dean Shaffer, Al Wood, James Worthy.

PS

50-63

Sally Sather

M30 Indiana (6/9)



Sam Perkins and James Worthy celebrate the 1982 NCAA championship in New Orleans.

1981-82

Record: 32-2; H: 9-1, A: 7-1, N: 16-0 ACC 12-2, Regular-Season & Tournament Champion NCAA Champion Coach: Dean Smith

N28	Kansas (1/-)	CH	W	74-67
N30	S. California (1/-)	GR	W	73-62
D3	Tulsa (1/9)	Н	W	78-70
D12	South Florida (1/-)	Н	W	75-39
D19	Rutgers (1/-)	MSG	W	59-36
D26	Kentucky (1/2)	ML	W	82-69
Cable	Car Classic			
D28	Penn State (1/-)	SC	W*	56-50
D29	Santa Clara (1/-)	Α	W	76-57
J4	Wm. & Mary (1/-)	Н	W	64-40
J6	Maryland (1/-)	Α	W	66-50
J9	Virginia (1/2)	Н	W	65-60
J13	NC State (1/12)	Α	W	61-41
J16	Duke (1/-)	Α	W	73-63
J21	Wake Forest (1/-)	Н	L	48-55
J23	Ga. Tech (1/-)	Α	W	66-54
J27	Clemson (2/-)	Н	W	77-72
J30	NC State (2/17)	Н	W	58-44
F3	Virginia (2/3)	Α	L	58-74
North	-South Doublehead	ler		
F5	Furman (2/-)	CH	W	96-69
F6	The Citadel (2/-)	CH	W	67-46
F11	Maryland (2/-)	Н	W	59-56
F14	Georgia (2/-)	GR	W	66-57
F17	Wake Forest (2/14)	A-GR	W	69-51
F20	Clemson (2/-)	Α	W	55-49
F24	Ga. Tech (2/-)	Н	141	
		П	W	77-54
F27	Duke (2/-)	Н	W	77-54 84-66
	Duke (2/-)			
ACC	Duke (2/-) Tournament	Н	W	84-66
ACC M5	Duke (2/-) Tournament Ga. Tech (1/-)	H	W	84-66 55-39
M5 M6 M7	Duke (2/-) Tournament Ga. Tech (1/-) NC State (1/-)	H GR GR	W W	84-66 55-39 58-46
M5 M6 M7	Duke (2/-) Tournament Ga. Tech (1/-) NC State (1/-) Virginia (1/3)	H GR GR	W W	84-66 55-39 58-46
M5 M6 M7 NCA	Duke (2/-) Tournament Ga. Tech (1/-) NC State (1/-) Virginia (1/3) A East Regional	H GR GR GR	W W W	84-66 55-39 58-46 47-45
M5 M6 M7 NCA M13	Duke (2/-) Tournament Ga. Tech (1/-) NC State (1/-) Virginia (1/3) A East Regional James Madison (1/-)	H GR GR GR	W W W W	84-66 55-39 58-46 47-45 52-50
M5 M6 M7 NCA M13 M19 M21	Duke (2/-) Tournament Ga. Tech (1/-) NC State (1/-) Virginia (1/3) A East Regional James Madison (1/-) Alabama (1/13)	GR GR GR CH RAL	W W W W	84-66 55-39 58-46 47-45 52-50 74-69
M5 M6 M7 NCA M13 M19 M21	Duke (2/-) Tournament Ga. Tech (1/-) NC State (1/-) Virginia (1/3) A East Regional James Madison (1/-) Alabama (1/13) Villanova (1/-)	GR GR GR CH RAL	W W W W	84-66 55-39 58-46 47-45 52-50 74-69
M5 M6 M7 NCA M13 M19 M21 NCA	Duke (2/-) Tournament Ga. Tech (1/-) NC State (1/-) Virginia (1/3) A East Regional James Madison (1/-) Alabama (1/13) Villanova (1/-) A Final Four	GR GR GR CH RAL RAL	W W W W	84-66 55-39 58-46 47-45 52-50 74-69 70-60

Monogram Winners: Jeb Barlow, Jimmy Black, Jim Braddock, John Brownlee, Chris Brust, Matt Doherty, Cecil Exum, Michael Jordan, Timo Makkonen, Warren Martin, Sam Perkins, Buzz Peterson, Lynwood Robinson, Dean Shaffer, James Worthy.

Record: 28-8; H: 8-1, A: 6-3, N: 14-4 ACC 12-2, Regular-Season Champion; NCAA Final Eight Coach: Dean Smith

St. John's (N.Y.) (3/19)	SF	L*	74-78
Missouri (3/15)	SL	L	60-64
Tulane (3/-)	Н١	N***	70-68
LSU (15/-)	ML	W	47-43
Santa Clara (17/-)	GR	W	79-56
ty Classic			
Tulsa (17/-)	Α	L	74-84
Texas-Pan Am. (17/-)	TUL	W	106-50
Chattanooga (17/-)	Α	W	73-66
ow Classic			
Texas Tech	HON	W	79-47
Oklahoma	HON	W	77-69
Missouri (-/12)	HON	W	73-58
Rutgers (18/-)	GR	W	86-69
Syracuse (18/9)	CH	W	87-64
Maryland (11/-)	Н	W	72-71
Virginia (11/2)	Α	W	101-95
NC State (3/-)	Н	W	99-81
	Missouri (3/15) Tulane (3/-) LSU (15/-) Santa Clara (17/-) ty Classic Tulsa (17/-) Texas-PanAm.(17/-) Chattanooga (17/-) Ow Classic Texas Tech Oklahoma Missouri (-/12) Rutgers (18/-) Syracuse (18/9) Maryland (11/-) Virginia (11/2)	Missouri (3/15) SL Tulane (3/-) H LSU (15/-) ML Santa Clara (17/-) GR ty Classic Tulsa (17/-) A Texas-PanAm. (17/-) TUL Chattanooga (17/-) A OW Classic Texas Tech HON Oklahoma HON Missouri (-/12) HON Rutgers (18/-) GR Syracuse (18/-) GR Syracuse (18/-) H Virginia (11/-) H	Missouri (3/15) SL L Tulane (3/-) H W**** LSU (15/-) ML W Santa Clara (17/-) GR W ty Classic Tulsa (17/-) TUL W Chattanooga (17/-) A L Texas-PanAm. (17/-) TUL W Ow Classic Texas Tech HON W Oklahoma HON W Missouri (-/12) HON W Rutgers (18/-) GR W Syracuse (18/9) GH W Maryland (11/-) H W Virginia (11/2) A W

W

W

103-82

80-78

J29	Ga. Tech (3/-)	GR	W	72-65
F2	Clemson (1/-)	Α	W	84-81
North	n-South Doublehea	der		
F4	The Citadel (1/-)	CH	W	81-36
F5	Furman (1/-)	CH	W	78-43
F10	Virginia (1/3)	Н	W	64-63
F13	Villanova (1/12)	Н	L	53-56
F16	Maryland (3/-)	Α	L	94-106
F19	NC State (3/-)	Α	L	63-70
F24	Wake Forest (11/-)	Н	W	100-85
F27	Clemson (11/-)	Н	W	93-80
M2	Ga. Tech (8/-)	Α	W	85-73
M5	Duke (8/-)	Α	W	105-81

Wake Forest (3/19) A-GR W

J22

Duke (3/-)

Ga. State (3/-)






os Scores Since 1953-54







Hugh Morton



Two-time National Player of the Year Michael Jordan hit the game-winning shot in the 1982 NCAA championship game.

OM	W	105-79
OM	L*	84-91
GR	W	68-49
SY	W	64-51
SY	L	77-82
	OM GR SY	OM L* GR W SY W

Monogram Winners: Jim Braddock, John Brownlee, Brad Daugherty, Matt Doherty, Cecil Exum, Steve Hale, Curtis Hunter, Michael Jordan, Timo Makkonen, Warren Martin, Sam Perkins, Buzz Peterson.

1983-84

Record: 28-3; H: 9-0, A: 9-0, N: 10-3 ACC 14-0, Regular-Season Champion; NCAA Final 16 Coach: Dean Smith

N26	Missouri (1/-)	GR	W	64-57
N28	Chattanooga (1/-)	Н	W	85-63
Stanf	ord Invitational			
D2	Fordham (2/-)	ST	W	73-56
D3	Stanford (2/-)	Α	W	88-75
D10	Syracuse (1/-)	Α	W	87-64
D21	Dartmouth (1/-)	Н	W	103-58
	Holiday Festival			
D27	Iona (1/-)	MSG		74-61
D29	St. John's (N.Y.) (1/8)	MSG		64-51
J5	Boston Univ. (1/-)	CH	W	87-54
J7	NC State (1/12)	Α	W	81-60
J12	Maryland (1/5)	A	W	74-62
J14	Wake Forest (1/12)	A-GR		70-62
J18	Virginia (1/-)	Н	W	69-66
J21	Duke (1/-)	A	W	78-73
J25	Wake Forest (1/17)	Н	W	100-63
J28	Ga. Tech (1/-)	Н	W	73-61
J29 F1	LSU (1/10)	Н	W	90-79
	Clemson (1/-) -South Doublehead	GR	VV	97-75
North F3	Furman (1/-)	er CH	w	83-48
F4	The Citadel (1/-)	CH	W	76-60
F9	Virginia (1/-)	A	W	85-72
F12	Arkansas (1/-)	PB	L	64-65
F18	NC State (1/-)	Н	W	95-71
F19	Maryland (1/-)	H	W	78-63
F26	Clemson (1/-)	A	W	82-71
F29	Ga. Tech (1/-)	Α	W	69-56
M3	Duke (1/15)	Н	W**	96-83
ACC	Tournament			
M9	Clemson (1/-)	GR	W	78-66
M10	Duke (1/16)	GR	L	75-77
NCA/	A East Regional			
M17	Temple (1/20)	CH	W	77-66
M22	Indiana (1/-)	OM	L	68-72

Monogram Winners: Brad Daugherty, Matt Doherty, Cecil Exum, Steve Hale, Michael Jordan, Timo Makkonen, Cliff Morris, Sam Perkins, Buzz Peterson, Dave Popson, Kenny Smith, Joe Wolf.

1984-85 Record: 27-9; H: 7-2, A: 8-3, N: 12-4 ACC 9-5, Regular-Season Champion; NCAA Final Eight

Coach: Dean Smith

N25	Fordham	CH	W	81-65	
D2	Boston Univ. (19/-)	Α	W	89-72	
D3	Howard (19/-)	Н	W	77-63	
D8	Oral Roberts (16/-)	Н	W	87-65	
D15	Wake Forest (13/-)	A-GF	W S	79-73	
Sunte	ory Bowl				
D21	Wichita St. (10/-)	OS	W	80-69	
D23	Arizona St. (10/-)	TOK	W	85-66	
Hawa	Hawaii Pacific Invitational				
D20	Hawaii Pacific (7/-)	Δ	۱۸/	88_60	



Brad Daugherty was the first overall pick in the 1986 NBA **Draft and now is a NASCAR** broadcaster for ESPN.

D30	Missouri (7/-)	HON	L	76-81
J3	Stetson (9/-)	OR	W	85-71
J5	Florida State (9/-)	MI	W	78-69
J9	Maryland (5/-)	Н	W	75-74
J12	Virginia (5/-)	Α	W	65-61
J13	SMU (5/4)	GR	L	82-84
J16	NC State (6/-)	Н	W	86-76
J19	Duke (6/2)	Н	L	77-93
J21	Jacksonville (6/-)	GR	W	74-68
J27	Ga. Tech (8/16)	Н	L	62-66
J30	Clemson (11/-)	Α	L	50-52
	n-South Doublehead			
F1	The Citadel (11/-)	CH	W	83-62
F2	Furman (11/-)	CH	W	77-55
F7	Virginia (15/-)	Н	W	82-73
F10	LSU (15/-)	Α	W	75-70
F13	Maryland (13/20)	Α	W	60-54
F16	NC State (13/-)	Α	L	76-85
F20	Wake Forest (13/-)	Н	W	69-59
F23	Clemson (13/-)	Н	W	84-50
F27	Ga. Tech (8/10)	Α	L	62-67
M2	Duke (8/5)	Α	W	78-68
	Tournament			
M8	Wake Forest (6/-)	OM	W*	72-61
M9	NC State (6/18)	OM	W	57-51
M10	Ga. Tech (6/9)	OM	L	54-57
NCA	A Southeast Region	al		
M14	Middle Tenn. St. (7/-)	ND	W	76-57
M16	Notre Dame (7/-)	Α	W	60-58
M22	Auburn (7/-)	BIR	W	62-56
M24	Villanova (7/-)	BIR	L	44-56

Monogram Winners: Brad Daugherty, James Daye, Steve Hale, Curtis Hunter, Warren Martin, Cliff Morris, Buzz Peterson, Dave Popson, Gary Roper, Kenny Smith, Ranzino Smith, Joe

1985-86

Record: 28-6; **H:** 11-1, **A:** 6-3, **N:** 11-2 ACC 10-4, 3rd Place; NCAA Final 16 Coach: Dean Smith

N24	UCLA (2/-)	Н	W	107-70
N26	Iona (2/-)	Н	W	110-67
Great	Alaska Shootout			
N29	Missouri (1/-)	AN	W	84-63
N30	Purdue (1/-)	AN	W	73-62
D1	UNLV (1/16)	AN	W	65-60
D7	Rutgers (1/-)	GR	W	114-71
D14	Ohio Univ. (1/-)	Н	W	99-57
D17	Jacksonville (1/-)	Α	W	69-65
D20	Stanford (1/-)	Н	W	89-55
D22	The Citadel (1/-)	CH	W	104-51
Orang	ge Bowl Classic			
D27	Manhattan (1/-)	MI	W	129-45
D28	Brown (1/-)	MI	W	115-63
D31	Florida State (1/-)	CH	W	109-64
J4	NC State (1/-)	Н	W	90-79
J9	Fordham (1/-)	MSG	W	92-68
J11	Wake Forest (1/-)	A-GR	W	89-65
J14	Maryland (1/-)	Α	W	71-67
J18	Duke (1/3)	Н	W	95-92
J19	Marquette (1/-)	Α	W	66-64
J25	Ga. Tech (1/4)	Н	W	85-77
J26	Notre Dame (1/16)	Н	W	73-61
J30	Virginia (1/-)	Α	L	73-86
F1	Clemson (1/-)	Н	W	85-67
F4	Ga. Tech (1/2)	Α	W*	78-77
F8	Wake Forest (1/-)	Н	W	91-62
F12	Clemson (1/-)	Α	W	79-64
F20	Maryland (1/-)	Н	L*	72-77
F23	NC State (1/20)	Α	L	65-76
F26	Virginia (3/-)	Н	W	85-79
M2	Duke (3/1)	Α	L	74-82
ACC '	Tournament			
M7	Maryland (4/-)	GR	L	75-85
NCAA	West Regional			
M13	Utah (8/-)	OG	W	84-72
M15	AlaBirm. (8/-)	OG	W	77-59
M20	Louisville (8/7)	HOU	L	79-94

Monogram Winners: Steve Bucknall, Brad Daugherty, James Daye, Steve Hale, Curtis Hunter, Jeff Lebo, Kevin Madden, Warren Martin, Michael Norwood, Dave Popson, Kenny Smith, Ranzino Smith, Joe Wolf.

1986-87

Record: 32-4; H: 13-0, A: 11-2, N: 8-2 ACC 14-0, Regular-Season Champion; NCAA Final Eight Coach: Dean Smith

Hawa	aii Thanksgiving	Festival		
N28	Hawaii (1/-)	Α	W	98-78

N28	Hawaii (1/-)	Α	W	98-78
N29	Hawaii Loa (1/-)	Α	W	118-80
D1	UCLA (1/-)	Α	L	84-89
D3	Stetson (1/-)	Н	W	100-64
D6	Miami (1/-)	Н	W	122-77
D13	Jacksonville (5/-)	Н	W	98-69
D20	Illinois (4/5)	Н	W	90-77
D22	Furman (4/-)	CH	W	95-65
D27	Kansas State (4/-)	KC	W	81-62
	s Morning News Cla			
D29	Purdue (4/2)	DAL	W	94-81
D30	SMU (4/-)	Α	W*	88-86
J3	La Salle (4/-)	Α	W	79-72
J8	Maryland (3/-)	Н	W	98-65
J10	Duke (3/17)	Α	W	85-77
J14	Virginia (3/-)	Α	W	95-80
J18	NC State (3/-)	Н	W	96-78
J22	Wake Forest (2/-)	A-GR		79-53
J24	Ga. Tech (2/-)	Н	W	92-55
J28	Clemson (1/14)	Α	W	108-99
F1	Notre Dame (1/-)	Α	L	58-60
F5	NC State (3/-)	Α	W	96-79
F8	Virginia (3/-)	Н	W*	74-73
F11	Wake Forest (3/-)	Н	W	94-85
F14	Maryland (3/-)	Α	W	93-86
F15	Marquette (3/-)	Н	W	83-74
F18	East Tenn. St. (3/-)	Н	W	118-65
F21	Clemson (3/10)	Н	W	96-80
F26	Duke (2/17)	Н	W	77-71
M1	Ga. Tech (2/-)	Α	W	92-76
	Tournament			
M6	Maryland (2/-)	CC	W	82-63
M7	Virginia (2/-)	CC	W**	84-82
M8	NC State (2/-)	CC	L	67-68
	A East Regional			
M12	Pennsylvania (2/-)	CH	W	113-82
M14	Michigan (2/-)	CH	W	109-97
M19	Notre Dame (2/18)	ML	W	74-68
M21	Syracuse (2/10)	ML	L	75-79

Monogram Winners: Steve Bucknall, Jeff Denny, Marty Hensley, Curtis Hunter, Rodney Hyatt, Jeff Lebo, Michael Norwood, Dave Popson, J.R. Reid, Kenny Smith, Ranzino Smith, Scott Williams, Joe Wolf.




Point guard Kenny Smith and UNC went undefeated in the ACC in 1983-84 and 1986-87.









Jeff Lebo starred at quard at Carolina from 1985-89.

1987-88 Record: 27-7: H: 9-2. A: 9-3. N: 9-2 ACC 11-3, Regular-Season Champion; NCAA Final Eight

Coach: Dean Smith Hall of Fame Game

Syracuse (3/1)	SF	W*	96-93
ral Fidelity Holiday	Classi	ic	
S. California (3/-)	RI	W	82-77
Richmond (3/-)	Α	W	87-76
	Н	W	86-74
		L	76-78
SMU (5/-)			90-74
The Citadel (4/-)			98-74
	Α		85-74
			115-91
			80-73
			76-67
			96-82
			71-65
		W	87-62
		L	69-70
			77-73
			80-83
			73-71
			88-64
			75-73
			64-58
			80-62
		W	74-73
			66-83
			88-52
			97-80
	Α	L	81-96
			83-62
			74-64
	GR	L	61-65
			83-65
			123-97
			78-69
Arizona (7/2)	SE	L	52-70
	ral Fidelity Holiday S. California (3/-) Richmond (3/-) Stetson (1/-) Vanderbilt (1/-) SMU (5/-)	rai Fidelity Holiday Classi S. California (3/-) RI Richmond (3/-) A Stetson (1/-) H Vanderbilt (1/-) A SMU (5/-) H The Citadel (4/-) A Nevada (4/-) A LUCLA (4/-) A Fordham (4/-) GR La Salle (4/-) H Maryland (2/-) H Maryland (2/-) H Duke (2/9) H NC State (2/20) A Wake Forest (3/-) A-GF Ga. Tech (3/-) H Clemson (8/-) A NC State (6/16) H Virginia (6/-) H Maryland (5/-) H Temple (5/1) H Clemson (9/-) H Clemson (9/-) H Ca. Tech (6/13) A Duke (6/9) A Tournament Wake Forest (9/-) GR Maryland (9/-) GR A West Regional North Texas (7/-) SLC Loyola Mary. (7/15) SLC Loyola Mary. (7/15) SLC Loyola Mary. (7/15) SLC	ral Fidelity Holiday Classic S. California (3/-) RI W Richmond (3/-) A W Stetson (1/-) H W Vanderbilt (1/-) A L SMU (5/-) H W The Citadel (4/-) CH W Illinois (4/-) A W UCLA (4/-) A W Vordan (4/-) A W Fordham (4/-) BR W* Fordham (4/-) BR W* La Salle (4/-) H W Maryland (2/-) A W Virginia (2/-) H W Maryland (2/-) A W Virginia (2/-) H W Duke (2/9) H L NC State (2/20) A W Wake Forest (3/-) A-GR L Ga. Tech (3/-) H W VIclemson (8/-) A W Wake Forest (5/-) H W Wake Forest (5/-) H W Maryland (5/-) H W Temple (5/1) H W Temple (5/1) H W Wake Forest (9/-) BR W Wake Forest (9/-) GR W Maryland (9/-) GR SLC W Loyola Mary. (7/15) SLC W Michigan (7/10) SE W

Monogram Winners: Steve Bucknall, Pete Chilcutt, Jeff Denny, Doug Elstun, Rick Fox, Rodney Hyatt, Joe Jenkins, Jeff Lebo, Kevin Madden, David May, J.R. Reid, King Rice, Ranzino Smith, Scott Williams.

1988-89

Record: 29-8; H: 12-2, A: 7-4, N: 10-2

ACC 9-5, Tied 2nd Place, Tournament Champion; NCAA Final 16 Coach: Dean Smith

Dodg	e Preseason NIT				
N18	Chattanooga (6/-)	Н	W	111-84	
N20	Georgia (6/-)	Н	W	99-91	
N23	Missouri (5/13)	MSG	L	81-91	
N25	Indiana (5/20)	MSG	W	106-92	
N28	Stanford (5/-)	Н	W	87-76	
Diet Pepsi Tournament Of Champions					
D2	Arizona (10/11)	CH	W	79-72	
D3	Missouri (10/8)	CH	W	76-60	
D7	Vanderbilt (8/-)	Н	W	89-77	

M10 M11 M12 NCA	Richmond (8/-) UCLA (8/20) Towson State (8/-) San Diego St. (7/-) Pepperdine (7/-) DePaul (6/-) lowa (6/-) Maryland (8/-) Virginia (8/-) Duke (13/1) NC State (13/15) Wake Forest (7/-) Ga. Tech (7/-) Clemson (3/-) NC State (6/17) Virginia (6/-) Old Dominion (6/-) Wake Forest (8/-) Maryland (8/-) Nevada (8/-) Clemson (5/-) Ga. Tech (5/-) Duke (5/9) Tournament Ga. Tech (9/-) Maryland (9/-) Duke (9/7) A Southeast Regiona		W L L W W W W W W L L	76-68 104-78 102-74 103-92 102-80 87-67 97-98 88-72 83-106 91-71 84-81 88-74 92-85 88-98 85-67 87-77 99-76 86-75 109-86 74-76 86-88 77-62 88-58 77-74
NCA	A Southeast Region	al		
M17	Southern (5/-)	OM	W	93-79
M19	UCLA (5/-)	OM	W	88-81
M23	Michigan (5/10)	RA	L	87-92

Monogram Winners: Steve Bucknall, Pete Chilcutt, Hubert Davis, Jeff Denny, Rick Fox, John Greene, Marty Hensley, Jeff Lebo, Kevin Madden, David May, J.R. Reid, King Rice, Scott Williams.

1989-90

Record: 21-13, **H:** 11-2, **A:** 3-6, **N:** 7-5 ACC 8-6, Tied 3rd Place; NCAA Final 16 Coach: Dean Smith

Maui Classic

N24	James Madison (7/-)	LH	W	80-79
N25	Villanova (7/-)	LH	W	78-68
N26	Missouri (7/11)	LH	L	73-80
N30	Alabama (12/-)	Α	L	93-101
D2	Central Fla. (12/-)	Н	W	92-42
D3	Towson St. (12/-)	Н	W	87-70
	BIG EAST Challeng			
D7	Georgetown (17/3)	ML	L	81-93
D9	Iowa (17/-)	Α	L	74-87
D16	DePaul	Н	W	70-51
D23	Kansas State	CH	W	79-63
D27	Kentucky (24/-)	LV	W	121-110
	High Classic			
D29	Colorado St. (24/-)	DE	L	67-78
D30	Colorado (24/-)	DE	W	106-101
J3	Old Dominion	Н	W	90-78
J6	Pepperdine	Н	W	95-69
J10	Maryland	Α	L	88-98
J13	Virginia	Н	W	92-70
J17	Duke (-/8)	Н	W	79-60
J20	NC State (-/19)	Α	W	91-81
J22	Wake Forest	Н	W	73-61
J27	Clemson	Н	W	83-60
F1	Ga. Tech (25/13)	Α	L	75-102
F5	Miami (25/-)	Н	W	87-74
F7	NC State	Н	L	77-88
F11	Wake Forest	Α	W	72-67
F14	Virginia	Α	L	80-81
F17	Maryland	Н	L	76-80
F24	Clemson (-/23)	Α	L	61-69
F28	Ga. Tech (-/11)	Н	W	81-79
M4	Duke (-/5)	Α	W	87-75
	Tournament			
M9	Virginia	CH	L*	85-92
	A Midwest Regional			
M15	SW Missouri State	AU	W	83-70
M17	Oklahoma (-/1)	AU	W	79-77
M22	Arkansas (-/7)	DAL	L	73-96

Monogram Winners: Scott Cherry, Pete Chilcutt, Hubert Davis, Jeff Denny, Rick Fox, John Greene, Kenny Harris, Marty Hensley, George Lynch, Kevin Madden, King Rice, Henrik Rodl, Matt Wenstrom, Scott Williams.

1990-91

Record: 29-6; H: 11-2 A: 7-2 N: 11-2 ACC 10-4, Tournament Champion; **NCAA Final Four** Coach: Dean Smith

N24	San Diego St. (5/-)	Н	W	99-63
N27	Jacksonville (5/-)	Н	W	104-61
Diet	Pepsi Tournament (Of Cha	mpio	ns
N30	S. Carolina (4/-)	CH	Ľ	74-76
D1	Iowa State (4/-)	CH	W	118-93
ACC-	BIG EAST Challeng	ae		
D6	Connecticut (10/14)	H	W	79-64
D10	Kentucky (10/25)	Н	W	84-81
D15	Alabama (9/20)	Н	W	95-79
D22	Purdue (8/-)	Α	W	86-74
Red	Lobster Classic			
D29	DePaul (7/-)	OR	W	90-75
D30	Stanford (7/-)	OR	W	71-60
J3	Cornell (7/-)	Α	W	108-64
J5	Notre Dame (7/-)	ML	W	82-47
J9	Maryland (5/-)	Н	W	105-73
J12	Virginia (5/13)	Α	W**	89-86
J19	Duke (5/12)	Α	L	60-74
J23	Wake Forest (7/-)	Α	W	91-81
J27	Ga. Tech (7/-)	Н	L	86-88
J31	Clemson (9/-)	Α	W	90-77
F6	NC State (9/-)	Α	L	91-97
F7	NC State (9/-)	Н	W	92-70
F9	Virginia (9/11)	Н	W	77-58
F13	Wake Forest (8/-)	Н	W	85-70
F16	Maryland (8/-)	Α	W	87-75
F18	The Citadel (8/-)	Н	W	118-50
F23	Clemson (6/-)	Н	W	73-57
F28	Ga. Tech (4/-)	Α	W	91-74
М3	Duke (4/8)	Н	L	77-83
ACC	Tournament			
M8	Clemson (7/-)	CH	W	67-59
M9	Virginia (7/-)	CH	W	76-71
M10	Duke (7/6)	CH	W	96-74
	A East Regional			
M15	Northeastern (4/-)	SY	W	101-66
M17	Villanova (4/-)	SY	W	84-69
M22	E. Michigan (4/-)	ML	W	93-67
M24	Temple (4/-)	ML	W	75-72
	A Final Four			
M30	Kansas (4/12)	IN	L	73-79

Monogram Winners: Scott Cherry, Pete Chilcutt, Hubert Davis, Rick Fox, Kenny Harris, George Lynch, Eric Montross, Derrick Phelps, Brian Reese, King Rice, Henrik Rodl, Clifford Rozier, Kevin Salvadori, Pat Sullivan, Matt

1991-92

Record: 23-10; H: 13-2 A: 5-5 N: 5-3 ACC 9-7, 3rd Place; NCAA Final 16 Coach: Dean Smith

N24	The Citadel (8/-)	Н	W	97-58
N27	Houston (6/-)	Α	W	68-65
N30	Towson State (6/-)	Н	W	98-88
D1	Cornell (6/-)	Н	W	109-66
ACC-	BIG EAST Challeng	е		
D4	Seton Hall (5/6)	ML	W	83-54
D7	Central Fla. (5/-)	Н	W	101-72
D15	Florida State (5/-)	Н	L	74-86
D17	Jacksonville (9/-)	Α	W	98-87
J2	Purdue (8/-)	Н	W	78-50
J4	Colorado (8/-)	Н	W	85-64
J9	Clemson (8/-)	Н	W	103-69
J11	Notre Dame (8/-)	MSG	L	76-88
J13	Maryland (8/-)	Н	W	96-76
J16	Wake Forest (14/-)	Α	W	90-79
J19	Villanova (14/-)	Н	W	76-64
J22	NC State (10/-)	Α	L	88-99
J25	Virginia (10/-)	Н	W	77-56
F2	Ga. Tech (11/20)	Α	W	86-76
F5	Duke (9/1)	Н	W	75-73
F8	Wake Forest (9/-)	Н	W	80-78
F15	Clemson (6/-)	Α	W	80-72
F19	Virginia (4/-)	Α	L	73-86
F22	NC State (4/-)	Н	L	94-99
F27	Florida St. (10/22)	Α	L	96-110
M1	Maryland (10/-)	Α	L	80-82
M4	Ga. Tech (16/-)	Н	W	79-75
M8	Duke (16/1)	Α	L	77-89
ACC	Tournament			
M13	Wake Forest (20/-)	CH	W	80-65
M14	Florida St. (20/18)	CH	W	80-76
M15	Duke (20/1)	CH	L	74-94
NCA	A Southeast Region	al		

CI

CI W 68-63

M19 Miami (Ohio) (18/-)

M21 Alabama (18/13)

M27 Ohio State (18/3) RA I 73-80

Monogram Winners: Jason Burgess, Scott Cherry, Hubert Davis, George Lynch, Eric Montross, Derrick Phelps, Brian Reese, Henrik Rodl, Kevin Salvadori, Larry Smith, Travis Stephenson, Pat Sullivan, Matt Wenstrom, Donald Williams.

1992-93

Record: 34-4; H: 12-0 A: 10-2 N: 12-2 ACC 14-2, Regular-Season Champion; NCAA CHAMPION Coach: Dean Smith

. . .

Old Daniel - (7/)

D1	Old Dominion (7/-)	Н	W	119-82
	Pepsi Tournament C		mpic	ns
D4	S. Carolina (7/-)	CH	W	108-67
D5	Texas (7/-)	CH	W	104-68
D9	Virginia Tech (5/-)	RN	W	78-62
D13	Houston (5/-)	Н	W	84-76
D20	Butler (5/-)	Α	W	103-56
D22	Ohio State (5/-)	Α	W	84-64
	oow Classic			
D28	SW Louisiana (5/-)	HON		80-59
D29	Michigan (5/6)	HON	L	78-79
D30	Hawaii (5/-)	Α	W	101-84
J4	Cornell (5/-)	Н	W	98-60
J7	NC State (6/-)	Α	W	100-67
J9	Maryland (6/-)	Н	W	101-73
J13	Ga. Tech (5/8)	Н	W	80-67
J16	Clemson (5/-)	Α	W	82-72
J20	Virginia (3/17)	Н	W	80-58
J24	Seton Hall (3/10)	Α	W	70-66
J27	Florida St. (3/19)	Н	W	82-77
J30	Wake Forest (3/-)	Α	L	62-88
F3	Duke (6/5)	Α	L	67-81
F6	NC State (6/-)	Н	W	104-58
F9	Maryland (6/-)	Α	W	77-63
F14	Ga. Tech (6/-)	Α	W	77-66
F17	Clemson (3/-)	Н	W	80-67
F21	Virginia (3/23)	Α	W	78-58
F23	Notre Dame (3/-)	Н	W	85-56
F27	Florida St. (3/6)	Α	W	86-76
M3	Wake Forest (1/14)	Н	W	83-65
M7	Duke (1/6)	Н	W	83-69
	Tournament			
M12	Maryland (1/-)	CH	W	102-66
M13	Virginia (1/-)	CH	W	74-56
M14	Ga. Tech (1/-)	CH	L	75-77
	A East Regional			
M18	E. Carolina (4/-)	LJ	W	85-65
M20	Rhode Island (4/-)	LJ	W	112-67
M26	Arkansas (4/12)	ML	W	80-74
M28	Cincinnati (4/7)	ML	W*	75-68
	NCAA Final Four			
A3	Kansas (4/9)	NO	W	78-68
A5	Michigan (4/3)	NO	W	77-71

Monogram Winners: Dante Calabria, Scott Cherry, Larry Davis, Ed Geth, George Lynch, Eric Montross, Derrick Phelps, Brian Reese, Henrik Rodl, Kevin Salvadori, Travis Stephenson, Pat Sullivan, Matt Wenstrom, Donald

1993-94 Record: 28-7; H: 14-1 A: 6-4 N: 8-2 ACC 11-5, 2nd Place, Tournament Champion; NCAA 2nd Round Coach: Dean Smith

Preseason NIT

Preseason NII					
N17	W. Kentucky (1/-)	Н	W	101-87	
N19	Cincinnati (1/22)	Н	W	90-63	
N24	Massachusetts (1/18)	MSG	L*	86-91	
N26	Minnesota (1/9)	MSG	W	90-76	
D1	Hawaii (4/-)	Н	W	92-77	
Diet F	Pepsi Tournament C	f Cha	mpio	ns	
D3	Geo. Washington (4/22)	CH	W	87-62	
D4	BYU (4/-)	CH	W	97-65	
D9	Colorado St. (2/-)	Н	W	89-66	
D18	Ohio State (2/-)	Н	W	81-68	
D20	Pittsburgh (2/-)	Α	W	106-93	
J2	Marshall (2/-)	Н	W	116-62	
J5	NC State (2/-)	Н	W	88-58	
J8	Maryland (2/-)	Α	W	75-70	
J12	Ga. Tech (1/17)	Α	L	69-89	
J15	Clemson (1/-)	Н	W	106-62	
J19	Virginia (4/-)	Α	L	77-81	
J22	Louisiana St. (4/-)	NO	W	88-65	
J24	Butler (4/-)	Н	W	104-64	
J26	Florida State (4/-)	Α	W	90-77	
J30	Wake Forest (4/-)	Н	W	85-61	
F3	Duke (2/1)	Н	W	89-78	















Donald Williams led Carolina to the NCAA title in 1993.

F5	NC State (2/-)	Α	W	77-64	
F10	Maryland (1/-)	Н	W	95-89	
F12	Ga. Tech (1/-)	Н	L	89-96	
F17	Clemson (2/-)	Α	L	69-77	
F19	Virginia (2/-)	Н	W	69-56	
F23	Notre Dame (4/-)	Α	W	80-71	
F26	Florida State (4/-)	Н	W	78-75	
M2	Wake Forest (5/-)	Α	L	61-68	
M5	Duke (5/2)	Α	W	87-77	
ACC	Tournament				
M11	Florida State (4/-)	CH	W	83-69	
M12	Wake Forest (4/-)	CH	W*	86-84	
M13	Virginia (4/-)	CH	W	73-66	
NCAA East Regional					
M18	Liberty (1/-)	CC	W	71-51	
M20	Boston Coll. (1/-)	CC	L	72-75	
1					

Monogram Winners: Dante Calabria, Larry Davis, Pearce Landry, Jeff McInnis, Eric Montross, Derrick Phelps, Brian Reese, Kevin Salvadori, Jerry Stackhouse, Rasheed Wallace, Donald Williams, Serge Zwikker.

Record: 28-6; H: 12-1 A: 7-3 N: 8-2 ACC 12-4, Tied 1st Place, Tournament Finalist; **NCAA Final Four** Coach: Dean Smith

N26	Texas (2/-)	Н	W	96-92
N29	Pittsburgh (2/-)	Н	W	90-67
Diet I	Pepsi Tournament (Of Cha	mpio	ns
D2	S. Carolina (2/-)	CH	W	95-58
D3	Cincinnati (2/10)	CH	W	86-76
D8	Villanova (1/24)	Н	W	75-66
D17	VMI (1/-)	Н	W	129-89
D22	Hawaii (1/-)	Α	W	88-76
D29	Old Dominion (1/-)	Α	W	98-79
D31	UNC Asheville (1/-)	Н	W	95-77
J4	NC State (1/-)	Α	L	70-80
J7	Maryland (1/7)	Н	W	100-90
J11	Ga. Tech (4/22)	Н	W	86-75
J14	Clemson (4/18)	Α	W	83-66
J18	Virginia (3/18)	Н	W	79-76
J21	Virginia Tech (3/-)	GR	W	87-76
J25	Florida State (3/-)	Н	W	100-70
J28	Wake Forest (3/16)	Α	W	62-61
F2	Duke (2/-)	Α	W**	102-100
F4	NC State (2/-)	Н	W	82-63
F7	Maryland (1/8)	Α	L	73-86
F12	Ga. Tech (1/18)	Α	W	85-81
F16	Clemson (2/-)	Н	W	66-39
F19	Virginia (2/16)	Α	L	71-73
F25	Florida State (3/-)	Α	W	80-78
F28	Wake Forest (2/9)	Н	L	70-79

W

ACC Tournament

MITU	Clemson (4/-)	GR	VV	78-62		
M11	Maryland (4/10)	GR	W*	97-92		
M12	Wake Forest (4/7)	GR	L *	80-82		
NCAA Southeast Regional						
M17	Murray State (4/-)	TL	W	80-70		
M19	Iowa State (4/24)	TL	W	73-51		
M23	Georgetown (4/22)	BIR	W	74-64		
M25	Kentucky (4/2)	BIR	W	74-61		
NCAA Final Four						
A1	Arkansas (4/6)	SE	L	68-75		

Monogram Winners: Octavus Barnes, Dante Calabria, Ed Geth, Pearce Landry, Clyde Lynn, Jeff McInnis, Charles McNairy, David Neal, Jerry Stackhouse, Patrick Sullivan, Rasheed Wallace, Donald Williams, Shammond Williams, Serge Zwikker.

Record: 21-11; H: 9-3, A: 7-5 N: 5-3 ACC 10-6, 3rd Place; NCAA 2nd Round Coach: Dean Smith

	Classic			
N20	Vanderbilt (20/-)	LH	W	71-63
N21	Michigan St. (20/-)	LH	W	92-70
N22	Villanova (20/3)	LH	L	75-77
N28	Richmond (17/-)	Н	W	83-76
	Pepsi Tournament C			
D1	Tulane (17/-)	CH	W	89-71
D2	Stanford (17/16)	CH	W	87-63
D7	Georgia (13/-)	Н	W	85-74
D16	Dartmouth (10/-)	Н	W	96-66
D20	Pittsburgh (11/-)	Α	W	66-49
D28	UNC Asheville (11/-)	Α	W	66-49
D30	Texas (11/-)	Α	L	72-74
J4	NC State (16/-)	Н	W	96-72
J6	Maryland (16/-)	Α	W*	88-86
J10	Ga. Tech (10/-)	Α	L	77-80
J14	Clemson (10/16)	Н	W	86-53
J17	Virginia (10/-)	Α	W	67-53
J20	Villanova (10/7)	Α	L	56-76
J24	Florida St. (11/-)	Α	W	82-71
J27	Wake Forest (11/9)	Н	W	65-59
J31	Duke (8/-)	Н	W	73-72
F3	NC State (8/-)	Α	L	75-78
F6	Maryland (12/-)	Н	L	78-84
F10	Ga. Tech (12/-)	Н	L*	83-92
F14	Clemson (17/-)	Α	W	53-48
F17	Virginia (17/-)	Н	W	71-66
F22	VMI (17/-)	Н	W	99-76
F24	Florida St. (17/-)	Н	L	80-84
F27	Wake Forest (19/13)	Α	L	60-84
M3	Duke (19/-)	Α	W	84-78
	Tournament			
M8	Clemson (20/-)	GR	L	73-75
	A East Regional			
M15	New Orleans (25/-)	RICH		83-62
M17	Texas Tech (25/8)	RICH	ł L	73-92

Monogram Winners: Dante Calabria, Vince Carter, Ed Geth, Antawn Jamison, Clyde Lynn, Jeff McInnis, Charlie McNairy, David Neal, Ademola Okulaja, Ryan Sullivan, Webb Tyndall, Shammond Williams, Serge Zwikker.

1996-97

Record: 28-7; H: 11-1 A: 6-4 N: 11-2 ACC 11-5, Tied 2nd Place, Tournament Champion; NCAA Final Four Coach: Dean Smith

Hall	Of Fame	Tip-Off	Classi
NI22	Arizona	(7/10)	Q1

N22	Arizona (7/19)	SF	L	72-83
N25	Richmond (7/-)	Н	W	86-75
N29	Pittsburgh (14/-)	Н	W	82-61
D2	BethCookman (14/-)	Н	W	106-62
Harri	s Teeter Pepsi Chall			
D6	S. California (14/-)	CH	W	99-84
D7	S. Carolina (14/-)	CH	W	86-75
D15	VMI (11/-)	Α	W	105-61
D18	Louisiana St. (12/-)	GR	W	67-48
	y V Classic			
D20	Massachusetts (12/-)	ML	W	83-69
D22	Princeton (12/-)	Α	W	69-60
J4	Wake Forest (11/2)	Α	L	57-81
J8	Maryland (13/19)	Н	L	75-85
J11	Virginia (13/-)	Α	L	63-75
J15	NC State (22/-)	Н	W	59-56
J18	Ga. Tech (22/-)	Н	W	73-50
J22	Florida St. (19/-)	Α	L	71-84
J26	Clemson (19/2)	Н	W	61-48
J29	Duke (19/12)	Α	L	73-80
F1	Mid. Tenn. St. (19/-)	Н	W	99-49
F6	Florida St. (20/-)	Н	W	90-62
F8	Virginia (20/-)	Н	W	81-57
F12	NC State (16/-)	Α	W	45-44
F15	Ga. Tech (16/-)	Α	W	72-68
F19	Wake Forest (12/4)	Н	W	74-60
F22	Maryland (12/14)	Α	W	93-81
F26	Clemson (8/12)	Α	W	76-69
M2	Duke (8/7)	Н	W	91-85
	Tournament			
M7	Virginia (5/-)	GR	W	78-68
M8	Wake Forest (5/8)	GR	W	86-73
M9	NC State (5/-)	GR	W	64-54
	A East Regional			
M13	Fairfield (4/-)	LJ	W	82-74
M15	Colorado (4/24)	LJ	W	73-56
M21	California (4/-)	SY	W	63-57
M23	Louisville (4/25)	SY	W	97-74
	A Final Four			
M29	Arizona (4/15)	IN	L	58-66

Monogram Winners: Vince Carter, Ed Cota, Vasco Evtimov, Brad Frederick, Antawn Jamison, Charlie McNairy, Makhtar Ndiaye, Terrence Newby, Ademola Okulaja, Ryan Sullivan, Webb Tyndall, Shammond Williams, Serge Zwikker

Hugh Morton

Future NBA standouts Jerry Stackhouse, Rasheed Wallace and Jeff McInnis were freshmen at Carolina together in 1993-94.

1997-98

Record: 34-4; H: 12-1 A: 9-2 N: 13-1 ACC 13-3, 2nd Place, Tournament Champion; NCAA Final Four Coach: Bill Guthridge

N14	Mid. Tenn. St. (4/-)	Н	W	84-56
N19	Richmond (4/-)	Α	W	84-65
N22	California (4/-)	Н	W	71-47
Carrs	Great Alaska Shoo	tout		
N27	UCLA (4/7)	AN	W	109-68
N28	Seton Hall (4/-)	AN	W	95-65
N29	Purdue (4/6)	AN	W	73-69
	TV Great Eight Clas			
D3	Louisville (3/-)	UC	W	81-72
Harri	s Teeter Pepsi Chall	enge		
D5	Chattanooga (3/-)	CH	W	68-38
D6	Virginia Tech (3/-)	CH	W	78-57
D13	Princeton (2/22)	Н	W	50-42
D16	Hampton (1/-)	Н	W	92-69
D20	Florida St. (1/17)	Α	W	81-73
D27	Georgia (1/-)	Α	W*	82-80
D29	Bethune-Cookman (1/-)	Α	W	97-46
J3	Clemson (1/21)	Α	W	73-70
J8	Ga. Tech (1/-)	Н	W	96-75
J10	Virginia (1/-)	Н	W	81-73
J14	Maryland (1/-)	Α	L*	83-89
J17	Appalachian St. (1/-)	Н	W	96-63
J21	NC State (2/-)	Α	W	74-60
J24	Florida St. (2/20)	Н	W	103-55
J28	Clemson (2/-)	Н	W	88-79
J31	Wake Forest (2/-)	Α	W	79-73
F5	Duke (2/1)	Н	W	97-73
F8	Ga. Tech (2/-)	Α	W**	107-100
F11	Virginia (1/-)	Α	W	60-45
F14	Maryland (1/24)	Н	W	85-67
F21	NC State (1/-)	Н	L	72-86
F24	Wake Forest (3/-)	Н	W	72-53
F28	Duke (3/1)	Α	L	75-77
ACC	Tournament			
M6	NC State (4/-)	GR	W	73-46
M7	Maryland (4/20)	GR	W*	83-73
M8	Duke (4/1)	GR	W	83-68
NCA	A East Regional			
M12	Navy (1/-)	HTF	W	88-52
M14	UNC Charlotte (1/-)	HTF	W*	93-83
M19	Michigan St. (1/16)	GR	W	73-58
M21	Connecticut (1/6)	GR	W	75-64
NCA	A Final Four			
M28	Utah (1/7)	SA	L	59-65
	` '			

Monogram Winners: Brian Bersticker, Michael Brooker, Vince Carter, Ed Cota, Brad Frederick, Brendan Haywood, Antawn Jamison, Makhtar Ndiaye, Terrence Newby, Ademola Okulaja, Max Owens, Scott Williams, Shammond Williams.

1998-99 Record: 24-10; H: 12-2; A: 7-5; N: 5-3 ACC 10-6, 3rd Place, Tournament Finalist; NCAA West 1st Round Coach: Bill Guthridge


N13	Appalachian St. (11/-)	Н	W	87-64
Prese	ason NIT			
N16	Fla. Internat'l (10/-)	Н	W	65-44
N18	Georgia (10/-)	Н	W	65-58
N23	Hampton (9/-)	Α	W	86-75
Prese	ason NIT			
N25	Purdue (9/14)	MSG	W	54-47
N27	Stanford (9/3)	MSG		57-49
N30	Mid. Tenn. St. (3/-)	Α	W	75-54
Food				
D4	Old Dominion (3/-)	CH	W	63-61
D5	Coll. Charleston (3/-)	CH	L	64-66
D8	Buffalo (7/-)	Н	W	98-49
D12	UNC Charlotte (7/-)	Н	W*	75-73
D17	Louisville (7/-)	Н	W	77-72
D19	Dartmouth (7/-)	Α	W	82-68
D22	Ga. Tech (7/-)	Α	L	64-66
D29	California (9/-)	Α	L	71-78
J2	Clemson (9/14)	Н	W	69-53
J6	Florida St. (11/-)	Α	W	72-54
J13	Maryland (9/5)	Н	L	76-89
J16	NC State (9/-)	Α	W	59-56
J21	Virginia (10/-)	Н	W	71-47
J23	Wake Forest (10/-)	Α	W	52-40
J27	Duke (10/2)	Α	L	77-89
J31	Ga. Tech (10/-)	Н	W	75-66
F4	Clemson (12/-)	Α	L	63-78
F7	Florida St. (12/-)	Н	W	98-64
F13	Maryland (12/7)	Α	L	64-81
F17	NC State (14/-)	Н	W	62-53
F20	Virginia (14/-)	Α	W	67-66



Duke (2/-)







Antawn Jamison was the unanimous National Player of the Year in 1997-98 before becoming an NBA All-Star.

	Wake Forest (14/-)	H H	W*	68-65 61-81	
F27	Duke (14/1) Tournament	н	L	61-81	
M5		СН	W	78-49	
	Ga. Tech (15/-)				
M6	Maryland (15/5)	CH	W	86-79	
M7	Duke (15/1)	CH	L	73-96	
NCAA West Regional					
M11	Weber St. (13/-)	SK	L	74-76	

Monogram Winners: Brian Bersticker, Michael Brooker, Jason Capel, Ed Cota, Ronald Curry, Vasco Evtimov, Brad Frederick, Brendan Haywood, Kris Lang, Orlando Melendez, Terrence Newby, Ademola Okulaja, Max Owens, Scott Williams,

1999-2000 Record: 22-14; H: 7-5; A: 6-5; N: 9-4 ACC 9-7, Tied 3rd Place; **NCAA Final Four** Coach: Bill Guthridge

Coach: Bill Guthridge				
Maui	Invitational			
N22	S. California (5/-)	LH	W	82-65
N23	Georgetown (4/-)	LH	W	85-79
N24	Purdue (4/24)	LH	W	90-75
	Big Ten Challenge		•••	00 10
D1	Michigan St. (2/8)	Н	L	76-86
	Lion MVP Classic		_	
D3	Coll. of Charleston (2/-)	СН	W	72-54
D4	UNLV (2/-)	СН	W	102-78
D7	Buffalo (7/-)	A	W	91-67
Great	8 Basketball Challe	nge		
D8	Cincinnati (7/1)	UC	L	68-77
D12	Tenn. Tech (7/-)	Н	W	85-59
Orang	ge Bowl Classic			
D18	Miami (7/-)	SUN	W	78-68
Jimm	y V Classic			
D21	Indiana (6/20)	ER	L	73-82
D23	Louisville (6/-)	Α	L	80-97
J2	Howard (13/-)	Н	W	86-53
J6	Clemson (14/-)	Н	W	65-45
J8	NC State (14/-)	Н	W	83-75
J12	Wake Forest (13/-)	Α	L	57-66
J15	UCLA (13/-)	Н	L	68-71
J18	Virginia (20/-)	Α	L	85-87
J22	Florida St. (21/-)	Н	L	71-76
J27	Maryland (-/22)	Н	W	75-63
J29	Georgia Tech	Α	W	70-53
F3	Duke (-/3)	Н	L*	86-90
F6	Clemson	Α	W	73-60
F9	NC State	Α	W	70-62
F12	Wake Forest	Н	W	87-64
F20	Virginia	Н	L	76-90
F23	Florida State	Α	W	70-67
F26	Maryland (-/19)	Α	L	73-81
M1	Georgia Tech	Н	W*	74-72
M4	Duke (-/4)	Α	L	76-90
	Tournament			
M10	Wake Forest	CH	L	52-58
	A South Regional			
M17	Missouri	BIR	W	84-70
M19	Stanford (-/3)	BIR	W	60-53
M24	Tennessee (-/11)	AU	W	74-69
M26	Tulsa (-/18)	AU	W	59-55

NCAA Final Four

NARC Classic

Florida (-/13) 59-71 L

Monogram Winners: Michael Brooker, Jason Capel, Ed Cota, Jim Everett, Joseph Forte, Brendan Haywood, Jonathan Holmes, Will Johnson, Matt Laczkowski, Kris Lang, Orlando Melendez, Terrence Newby, Max Owens, Julius Peppers, Kenny White.

2000-01 Record: 26-7; H: 12-2; A: 8-3; N: 6-2 ACC 13-3, Tied 1st Place, Tournament Finalist; NCAA 2nd Round Coach: Matt Doherty

NAB	C Classic			
N10	Winthrop (6/-)	Н	W	66-61
N11	Tulsa (6/-)	Н	W	91-81
N17	Appalachian St. (7/-)	Α	W	99-69
	Big Ten Challenge			
N29	Michigan St. (6/3)	Α	L	64-77
D2	Kentucky (6/-)	Н	L	76-93
D4	Miami (14/-)	Н	W	67-45
D9	Texas A&M (14/-)		W	82-60
D17	Buffalo (15/-)	Н	W	95-74
D23	UCLA (15/-)	Α	W	80-70
	Lion MVP Classic			
D29	Massachusetts (14/-)	CH	W	91-60
D30	Coll. of Charleston (14/-)	CH	W	64-60
J2	Ga. Tech (13/-)	Α	W	70-69
J6	Wake Forest (13/4)	Н	W	70-69
J10	Maryland (9/6)	Α	W	86-83
J13	Marquette (9/-)	Н	W	84-54
J17	Clemson (6/-)	Н	W	92-65
J20	Florida State (6/-)	Α	W	80-70
J24	Virginia (5/13)	Н	W	88-81
J28	NC State (5/-)	Α	W	60-52
F1	Duke (4/2)	Α	W	85-83
F3	Ga. Tech (4/-)	Н	W	82-69
F6	Wake Forest (1/19)	Α	W	80-74
F10	Maryland (1/13)	Н	W	96-82
F18	Clemson (1/-)	Α	L	65-75
F22	Florida State (2/-)	Н	W	95-67
F25	Virginia (2/9)	Α	L	66-86
F28	NC State (4/-)	Н	W	76-63
M4	Duke (4/2)	Н	L	81-95
ACC	Tournament			
M9	Clemson (6/-)	GD	W	99-81
M10	Ga. Tech (6/-)	GD	W	70-63
M11	Duke (6/3)	GD	L	53-79
NCA	A South Regional			
M16	Princeton (6/-)	NO	W	70-48
M18	Penn State (6/-)	NO	L	74-82

Monogram Winners: Brian Bersticker, Adam Boone, Michael Brooker, Jason Capel, Ronald Curry, Jim Everett, Joseph Forte, Brendan Haywood, Jonathan Holmes, Will Johnson, Kris Lang, Orlando Melendez, Brian Morrison, Max Owens, Julius Peppers.





Future NFL All-Pro Julius Peppers played on the hardwood at Carolina in 1999-2000 and 2000-01.

2001-02 Record: 8-20; H: 6-9; A: 1-9; N: 1-2 ACC 4-12, Tied 7th Place Coach: Matt Doherty

N16	Hampton	Н	L	69-77
N20	Davidson	Н	Ĺ	54-58
	Big Ten Challenge	11	_	34-30
N28	Indiana (-/24))	Н	L	76-86
D2	Georgia Tech	H	W	83-77
D8	Kentucky (-/11)	Α	Ĺ	59-79
D16	Binghamton	Ĥ	W	61-60
	nament of Champio		•••	01 00
D21	Coll. of Charleston	CH	L	60-66
D22	St. Joseph's (-/15)	CH	w	92-76
D27	NC A&T	Н	W	104-66
D30	Texas A&M	Н	W	92-62
J5	Wake Forest (-/23)	Н	L	62-84
J9	Maryland (-/4)	Α	L	79-112
J12	Virginia (-/7)	Н	L	67-71
J16	Florida State	Α	L	71-81
J19	Connecticut	Α	L	54-86
J23	NC State	Н	L	59-77
J27	Clemson	Α	W	87-69
J31	Duke (-/1)	Н	L	58-87
F2	Georgia Tech	Α	L	74-86
F6	Wake Forest (-/19)	Α	L	66-90
F10	Maryland (-/3)	Н	L	77-92
F12	Virginia (-/10)	Α	L	63-73
F17	Florida State	Н	W	95-85
F20	Ohio	Н	L	78-86
F24	NC State	Α	L	76-98
F27	Clemson	Н	W	96-78
M3	Duke (-/3)	Α	L	68-93
	Tournament			
M8	Duke (-/3)	CH	L	48-60

Monogram Winners: Brian Bersticker, Adam Boone, Jason Capel, Joe Everett, Jonathan Holmes, Will Johnson, Kris Lang, Jackie Manuel, Phillip McLamb, Orlando Melendez, Brian Morrison, Damien Price, Melvin Scott, Jawad Williams.

2002-03 Record: 19-16; H: 13-5; A: 3-9; N: 3-2 ACC 6-10, Tied 6th Place Coach: Matt Doherty

Preseason NIT

N18	Penn State	Н	W	85-5
N20	Rutgers	Н	W	71-6
N24	Old Dominion	Δ	W	67-5

Pres	eason NIT			
N27	Kansas (-/2)	MSG	W	67-56
N29	Stanford	MSG	W	74-57
ACC-	Big Ten Challenge			
D3	Illinois (12/25)	Α	L	65-92
D7	Kentucky (12/18)	Н	L	81-98
D19	Vermont (23/-)	Н	W	80-54
D22	Florida State (23/-)	Α	W	69-48
ECA(C Holiday Classic			
D27	Iona (22/-)	MSG		56-65
D28	St. John's (22/-)	Α	W	63-59
J4	Miami	Α	L*	61-64
J8	Davidson	Н	W	79-64
J11	Virginia	Α	L	72-79
J14	Clemson	Н	W	68-66
J18	Connecticut (-/6)	Н	W	68-65
J22	Maryland (-/12)	Н	L	66-81
J26	NC State	Α	L	77-86
J29	Georgia Tech	Α	L	68-88
F2	Wake Forest (-/17)	Н	L	75-79
F5	Duke (-/9)	Α	L	74-83
F8	Florida State	Н	W	61-60
F12	Virginia	Н	W	81-67
F15	Clemson	Α	L	77-80
F18	NC A&T	Н	W	93-57
F22	Maryland (-/13)	Α	L	56-96
F25	NC State	Н	L*	67-75
M1	Georgia Tech	Н	W	67-66
M5	Wake Forest (-/9)	Α	L	60-75
M9	Duke (-/10)	Н	W	82-79
	Tournament			
M14	Maryland (-/14)	GR	W	84-72
M15	Duke (-/12)	GR	L	63-75
	nal Invitation Tourn			
M18	DePaul	Н	W	83-72
M24	Wyoming	Н	W	90-74
M26	Georgetown	Н	L	74-79

Monogram Winners: Raymond Felton, Damion Grant, Jonathan Holmes, Will Johnson, Jackie Manuel, Sean May, Rashad Mc-Cants, Phillip McLamb, Jonathan Miller, David Noel, Damien Price, Byron Sanders, Melvin Scott, Jawad Williams

2003-04

Record: 19-11; H: 12-2; A: 4-7; N: 3-2 ACC 8-8, 5th Place; NCAA 2nd Round Coach: Roy Williams

N22	Old Dominion (9/-)	Н	W	90-64
N24	at Davidson (9/-)	CH	W	91-68
N29	at Cleveland St. (9/-)	Α	W	82-76
ACC-	Big Ten Challenge			
D2	Illinois (10/11)	GR	W	88-81
D7	George Mason (10/-)	Н	W	115-81
D14	Akron (7/-)	Н	W	64-53
D20	Wake Forest (4/14)	Н	L***	114-119
D28	UNC Wilmington (9/-)	MB	W	71-54
D30	Coastal Carolina (9/-)	Н	W	105-72
J3	at Kentucky (9/8)	Α	L	56-61
J7	Miami (12/-)	Н	W	89-64
J11	Georgia Tech (12/8)	Н	W	103-88
J14	at Maryland (9/-)	Α	L	84-90
J17	Connecticut (9/1)	Н	W	86-83
J22	at Florida State (7/-)	Α	L*	81-90
J24	Virginia (7/-)	Н	W	96-77
J28	NC State (12/-)	Н	W	68-66
J31	at Clemson (12/-)	Α	L	72-81
F5	Duke (17/1)	Н	L*	81-83
F7	at Wake Forest (17/16)		W	79-73
F10	at Georgia Tech (14/15)	Α	L	77-88
F15	Maryland (14/-)	Н	W	97-86
F21	Florida State (16/-)	Н	W	78-71
F24	at Virginia (12/-)	Α	L	72-74
F29	at NC State (12/14)	Α	W	71-64
M2	Clemson (14/-)	Н	W	69-53
M6	at Duke (14/3)	Α	L	65-70
ACC .	Tournament			
M12	Georgia Tech (16/14)	GR	L	82-83
	Atlanta Regional			
M18	Air Force (18/-)	DEN		63-52
M20	Texas (18/12)	DEN	L	75-78

Monogram Winners: Justin Bohlander, Raymond Felton, Damion Grant, Jesse Holley, C.J. Hooker, Jackie Manuel, Sean May, Rashad McCants, Phillip McLamb, Jonathan Miller, David Noel, Damien Price, Byron Sanders, Melvin Scott, Reyshawn Terry, Jawad Williams







Record: 33-4; H: 15-0 A: 8-2 N: 10-2 ACC 14-2, Regular-Season Champion; NCAA CHAMPION Coach: Roy Williams

NIAO	0 (4/)	0 4 1/		00.77
N19	Santa Clara (4/-)	OAK	L	66-77
N22	BYU (11/-)	LH	W	86-50
N23	Tennessee (11/-)	LH	W	94-81
N24	lowa (11/-)	LH	W	106-92
N28	S. California (11/-)	Н	W	97-65
	Big Ten Challenge	П	vv	97-05
D1	Indiana (9/-)	Α	W	70-63
D4	Kentucky (9/8)	H	W	91-78
D12	Loyola (8/-)	H	w	109-60
D19	Virginia Tech (5/-)	Α	w	85-51
D21	Vermont (4/-)	H	W	93-65
D28	UNC Wilmington (9/-)	H	w	96-75
D30	Cleveland State (4/-)	Н	W	107-64
J2	Wm. & Mary (4/-)	Н	W	105-66
J8	Maryland (3/22)	Н	W	109-75
J12	Georgia Tech (3/8)	Н	W	91-69
J15	Wake Forest (3/4)	Α	L	82-95
J19	Clemson (6/-)	Α	W	77-58
J22	Miami (6/-)	Н	W	87-67
J29	Virginia (3/-)	Α	W	110-76
F3	NC State (2/-)	Н	W	95-71
F6	Florida State (2/-)	Α	W	81-60
F9	Duke (2/7)	Α	L	70-71
F13	Connecticut (2/19)	HTF	W	77-70
F16	Virginia (4/-)	Н	W	85-61
F19	Clemson (4/-)	Н	W	88-56
F22	NC State (2/-)	Α	W	81-71
F27	Maryland (2/-)	Α	W	85-83
М3	Florida State (2/-)	Н	W	91-76
M6	Duke (2/6)	Н	W	75-73
	Tournament			
M11	Clemson (2/-)	MCI	W	88-81
M12	Georgia Tech (2/-)	MCI	L	75-78
	A Syracuse Regiona			
M18	Oakland (2/-)	СН	W	96-68
M20	Iowa State (2/-)	CH	W	92-65
M25	Villanova (2/19)	SY	W	67-66
M27	Wisconsin (2/20)	SY	W	88-82
	A Final Four			07.74
A2	Michigan St. (2/15)	EJ	W	87-71
A4	Illinois (2/1)	EJ	W	75-70

Monogram Winners: Charlie Everett, Raymond Felton, Brooks Foster, Damion Grant, Jesse Holley, C.J. Hooker, Jackie Manuel, Sean May, Rashad McCants, Wes Miller, David Noel, Byron Sanders, Melvin Scott, Reyshawn Terry, Quentin Thomas, Jawad Williams, Marvin Williams

Record: 23-8; H: 13-4; A: 8-2; N: 2-2 ACC 12-4, 2nd Place; NCAA 2nd Round Coach: Roy Williams

N19	Gardner-Webb (-/-)	Н	W	83-80				
N22	Cleveland State (-/-)	Н	W	112-55				
N25	UC Santa Barbara (-/-)	Н	W	83-66				
ACC-	Big Ten Challenge							
N29	Illinois (-/13)	Н	L	64-68				
D3	at Kentucky (-/10)	Α	W	83-79				
D7	Saint Louis (23/-)	Н	W	75-63				
D17	Santa Clara (17/-)	Н	W	75-58				
D21	at S. California (17/-)	Α	L	59-74				
D28	UNC Asheville (23/-)	Н	W	89-47				
J3	Davidson (25/-)	Н	W	82-58				
J7	NC State (25/13)	Н	W	82-69				
J10	Virginia Tech (20/-)	Α	W	64-61				
J14	Miami (20/-)	Н	L	70-81				
J19	Virginia (24/-)	Α	L	68-72				
J22	Florida State (24/-)	Α	W	81-80				
J25	Boston Coll. (-/20)	Н	L	74-81				
J28	Arizona (-/-)	Н	W	86-69				
F2	Maryland (-/-)	Α	W	77-62				
F4	Clemson (-/-)	Н	W	76-61				
F7	Duke (23/2)	Н	L	83-87				
F12	Miami (23/-)	Α	W	80-70				
F15	Georgia Tech (23/-)	Н	W	82-75				
F19	Wake Forest (23/-)	Α	W	83-72				
F22	NC State (21/15)	Α	W	95-71				
F26	Maryland (21/-)	Н	W	81-57				
M1	Virginia (13/-)	Н	W	99-54				
M4	Duke (13/1)	Α	W	83-76				
ACC .	Tournament							
M10	Virginia (10/-)	GR	W	79-67				
M11	Boston Coll. (10/11)	GR	L	82-85				
NCAA Washington, D.C. Regional								

M17 Murray State (10/-) DAY W

69-65

M19 George Mason (10-) DAY L 60-65

Monogram Winners: Dewey Burke, Mike Copeland, Bobby Frasor, Marcus Ginyard, Danny Green, Tyler Hansbrough, Wes Miller, David Noel, Will Robinson, Byron Sanders, Reyshawn Terry, Quentin Thomas, Thomas Wilkins, Surry Wood.

2006-07

Record: 31-7; H: 16-1 A: 6-4 N: 9-2 ACC 11-5, Tied 1st Place & Tournament Champion; NCAA Final Eight Coach: Roy Williams

Prese	eason NIT Tipoff			
N14	Sacred Heart (2/-)	СН	W	103-81
N15	Winthrop 2/-)	CH	W	73-66
N19	Gardner-Webb 2/-)	Н	W	103-50
	eason NIT Tipoff		••	.00 00
N22	Gonzaga (2/-)	MSG	L	74-82
N24	Tennessee (2-22)	MSG	W	101-87
ACC-	Big Ten Challenge			
N29	Ohio State (7/3)	Н	W	98-89
D2	Kentucky (7/-)	Н	W	75-63
D9	High Point (3/-)	Н	W	94-69
D16	UNC Asheville (3/-)	Н	W	93-62
D19	Florida Atlantic (2/-)	Н	W	105-52
D22	Saint Louis (2/-)	Α	W	69-48
D28	Rutgers (2/-)	Н	W	87-48
D31	Dayton (2/-)	Н	W	81-51
J2	Penn (2/-)	Н	W	102-64
J7	Florida State (2/-)	Н	W	84-58
J10	Virginia (1/-)	Н	W	79-69
J13	Virginia Tech (1/-)	Α	L	88-94
J17	Clemson (4/19)	Α	W	77-55
J20	Georgia Tech (4/-)	Н	W	77-61
J24	Wake Forest (4/-)	Α	W	88-60
J27	Arizona (4/17)	Α	W	92-64
J31	Miami (3/-)	Н	W	105-64
F2	NC State (3/-)	Α	L	79-83
F7	Duke (5/16)	Α	W	79-73
F10	Wake Forest (5/-)	Н	W	104-67
F13	Virginia Tech (4/-)	Н	L*	80-81
F17	Boston College (4/-)	Α	W	77-72
F21	NC State (5/-)	Н	W	83-64
F25	Maryland (5/-)	Α	L	87-89
M1	Georgia Tech (8/-)	Α	L	77-84
M4	Duke (8/14)	Н	W	86-72
	Tournament			
M9	Florida State (8/-)	SPF	W	73-58
M10	Boston College (8/-)	SPF	W	71-56
M11	NC State (8/-)	SPF	W	89-80
	A East Regional			
M15	E. Kentucky (4/-)	LJ	W	86-65
M17	Michigan State (4/-)	LJ	W	81-67
M23	Southern Cal (4/23)	ML	W	74-64
M25	Georgetown (4/8)	ML	L*	84-96

Monogram Winners: Dewey Burke, Mike Copeland, Wayne Ellington, Bobby Frasor, Marcus Ginyard, Danny Green, Tyler Hansbrough, Ty Lawson, Wes Miller, Alex Stepheson, Reyshawn Terry, Quentin Thomas, Deon Thompson, Surry Wood, Brandan Wright.



Freshmen Brandan Wright, Ty **Lawson and Wayne Ellington** made an immediate impact at Carolina in 2006-07.

LEGEND FOR NEUTRAL SITES

The following abbreviations are used in the year-by-year results and series records sections of this media guide.

AN=Sullivan Center, Anchorage, Alaska

ASH=Asheville, N.C.

ATL=Atlanta, Ga.

AU=Erwin Center, Austin, Texas BG=Boston Garden, Boston

BIR=Birmingham (Ala.) Jefferson

Civic Center

BL=Blacksburg, Va.

CC/MD=Capital Centre/US Air

Arena, Landover, Md.

CH=Charlotte, N.C.

CI=Riverfront Coliseum, Cincinnati

CP=Cole Field House, College Park,

CS=Chicago Stadium, Chicago

DAL=Reunion Arena, Dallas

DAN=Danville, Va.

DAY=Dayton (Ohio) Arena

DEN=Denver, Colo, Pepsi Center

DN=Denton, Texas

DU=Duke University, Durham, N.C.

EJ=Edward Jones Dome, St. Louis, Mο

EL=Elkin, N.C.

EP=Special Events Center, El Paso, Texas

GD=Georgia Dome, Atlanta

GR=Greensboro Coliseum

HON=Blaisdell Center, Honolulu HOU=Houston Summit/Compac

HTF=Hartford (Conn.) Civic Center HP=Hershev Park, Pa.

IN=RCA (Hoosier) Dome, Indi-

KC=Kemper Arena, Kansas City,

KCM=Memorial Auditorium, Kansas

City, Mo.

LA=Sports Arena, Los Angeles LF=Camelia Bowl, Lafayette, La. LH=Lahaina Civic Center, Maui

LV=Freedom Hall, Louisville, Ky.

LEX=Memorial Coliseum, Lexington,

LJ=Lawrence Joel Coliseum, Winston-Salem

LY=Lynchburg, Va.

MA=Madison, Wis.

MCI=MCI Center, Washington, D.C. MI=Knight Center, Miami

ML=Meadowlands, East Rutherford, N.J.

MB=Myrtle Beach, S.C.

MSG=Madison Square Garden, New York, N.Y.

MO=Morgantown, W.Va.

ND=Joyce Center, South Bend, Ind.

NO=Louisiana Superdome, New Or-

NOM=Municipal Auditorium, New Orleans

NOR=Norfolk, Va.

OG=Dee Events Center, Ogden,

OM=Omni, Atlanta, Ga.

OAK=The Arena, Oakland, Calif.

OC=Orlando (Fla.) CC

OR=Orlando (Fla.) Arena

OS=Osakajo Hall, Osaka, Japan PB=Pine Bluff (Ark.) Convention

PH=Palestra, Philadelphia

PK=Pikeville, Ky.

PO=Portland, Ore.

PR=Providence (R.I.) CC

PS=Philadelphia Spectrum

RA=Rupp Arena, Lexington, Ky.

RAL=Reynolds Coliseum, Raleigh,

RI=Robins Center, Richmond

RICH=Richmond, Va.

RM=Memorial Auditorium Raleigh

RN=Roanoke, Va.

RO=Rochester (N.Y.) War Memorial Coliseum

SA=Alamodome, San Antonio

SC=Toso Pavilion Santa Clara

SE=Kingdome, Seattle

SF= Hall of Fame Game, Springfield Mass

SK=Kev Arena. Seattle

SL=Checkerdome, St. Louis, Mo.

SLC=Hunstsman Center, Salt Lake

SP=Bayfront Arena, St. Petersburg,

SPF=St. Pete Times Forum, Tampa,

ST=Maples Pavilion, Stanford, Calif. STA=Statesville, N.C.

SUN=National Car Rental Center, Sunrise, Fla.

SY=Carrier Dome, Syracuse, N.Y. TAM=Tampa, Fla.

TEM=University Activity Center, Tempe, Ariz.

TL=Leon County CC, Tallahassee,

TOK=Aoyoma Gaukin Hall, Tokyo,

TUL=Mabee Center, Tulsa, Okla.

UC=United Center, Chicago

WS=Winston-Salem, N.C.

WV=Morgantown, W. Va.









2007-08 Opponents 200

(rankings are listed as UNC/opponent in AP poll)

BOSTON COLLEGE							
Tar Heels	Won 4	Lost 3					
Date	W-L	NC	BC	site	rank		
3-18-67	W	96	80	(cp-NCAAe)	4/9		
3-22-75	W	110	90	(pr-NCAAe)	6/-		
3-20-94	L	72	75	(md-NCAAe)	1/-		
1-25-06	L	74	81	(h)	-/20		
3-11-06	L	82	85	(g-ACC)	10/11		
2-17-07	W	77	72	(a)	4/21		
3-10-07	W	71	56	(tam-ACC)	8/-		

<u>UNC-Boston College Series Notes</u> UNC at Smith Center: 0-1 UNC at Conte Forum: 1-0 UNC at home: 0-1 UNC on the road: 1-0 UNC at neutral sites: 3-2

Dean Smith vs. Boston College: 2-1 Roy Williams vs. Boston College: 2-2 **UNC By Decades**:

60s: 1-0 **90s**: 0-1 **70s**: 1-0 **00s**: 2-2 UNC in Overtime: 0-0

UNC Biggest Win: 20 (110-90, 1974-75) **UNC Biggest Loss:** 7 (74-81, 2005-06) **UNC Most Points:** 110 (1974-75)

BRIGHAM YOUNG

Won 4	Lost 0			
W-L	NC	BYU	site	rank
W	113	93	(h)	11/-
W	94	81	(hon)	2/-
W	97	65	(c-DP)	4/-
W	86	50	(LH-maui)	11/-
	W-L W W	W 113 W 94 W 97	W–L NC BYU W 113 93 W 94 81 W 97 65	W-L NC BYU site W 113 93 (h) W 94 81 (hon) W 97 65 (c-DP)

UC SANTA BARBARA

Tar Heels	Won 1	Lost 0			
Year	W-L	NC	BYU	site	rank
11-25-05	W	83	66	(h)	_

CLEMSON

Tar Heels	Won 118		<u>.е.и.э.</u> t 19	JN .	
Date	W-L	NC	CU	site	rank
1-15-26	W	50	20	(h)	Iank
2-26-26	W	52	21	(atl-SCT)	
1-3-34	W	38	26	(h)	_
1-3-34	W	24	23	(h)	_
2-24-36	W (ot)	35	34	(ii) (a)	
2-1-38	W	44	34	(h)	
3-1-39	L	43	44	(r-SCTm)	
2-3-40	W	39	31	(a)	_
2-19-40	W	47	30	(h)	_
2-29-40	W	50	41	(r-SCTm)	_
2-10-41	W	76	53	(h)	
1-16-42	W	54	34	(a)	
2-2-43	W	52	32	(h)	_
1-5-52	W	65	59	(h)	_
2-16-52	Ĺ	69	77	(a)	_
12-10-52	W	82	55	(h)	_
1-31-53	W	91	80	(a)	_
12-19-53	W	85	48	(h)	_
2-13-53	W	72	56	(a)	-/14
12-4-54	W	99	66	(h)	
1-15-55	W	95	87	(a)	_
12-3-55	W	73	58	(h)	_
1-14-56	W	103	99	(a)	9/-
12-8-56	W	94	75	(c)	_
1-11-57	W	86	54	(h)	2/-
3-7-57	W	81	61	(r-ACC)	1/-
12-7-57	W	79	55	(h)	
1-18-58	W	90	81	(a)	6/-
3-6-58	W	62	51	(r-ACC)	13/-
12-3-58	W	83	67	(h)	_
1-30-59	W	60	46	(c-NS)	2/-
3-5-59	W	93	69	(r-ACC)	5/-
2-8-60	W	73	54	(a)	17/-
2-19-60	W	85	80	(c-NS)	19/-
1-31-61	W	77	46	(h)	4/-
2-18-61	W	61	55	(c-NS)	7/-
12-5-61	W	54	52	(a)	_
2-16-62	W	69	59	(c-NS)	_
12-5-62	W	64	48	(h)	_
2-16-63	W	79	63	(c-NS)	_
12-3-63	L (2ot)	64	66	(a)	_
2-14-64	L (2ot)	90	97	(c-NS)	_

12-1-64	W	77	59	(h)	13/-
2-20-65	W	86	84	(c-NS)	_
12-1-65	L	74	84	, ,	
				(a)	_
2-18-66	W	70	66	(c-NS)	_
12-1-66	W	76	65	(h)	9/-
2-18-67	L	88	92	(c-NS)	4/-
				, ,	
1-13-68	W	115	83	(a)	3/-
2-16-68	W	96	74	(c-NS)	3/-
12-16-68	W	90	69		2/-
				(h)	
2-15-69	W	107	81	(c-NS)	2/-
3-6-69	W	94	70	(c-ACC)	4/-
1-15-70	W	96	91	, ,	7/-
				(a)	
2-13-70	W	110	66	(c-NS)	10/-
1-14-71	W	92	72	(h)	15/-
	W		48		
2-13-71		86		(c-NS)	11/-
3-11-71	W	76	41	(g-ACC)	13/-
1-12-72	W	81	61	(a)	3/-
2-11-72	W				3/-
		73	50	(c-NS)	
1-10-73	W	92	58	(h)	7/-
2-10-73	W	84	69	(c-NS)	6/-
	W				5/-
1-9-74		102	90	(a)	
2-2-74	W	61	60	(h)	4/-
1-9-75	W	74	72	(h)	15/-
2-1-75	Ľ	72	80	1 1	10/-
				(a)	
3-7-75	W (ot)	76	71	(g-ACC)	12/14
1-7-76	W	83	64	(a)	6/-
1-31-76	W	79	64	(h)	4/-
3-5-76	W	82	74	(cc-ACC)	4/-
1-5-77	W	91	63	(g)	6/16
1-29-77	L	73	93	(a)	4/19
1-4-78	W (ot)	79	77	(a)	2/-
1-28-78	W	98	64	(h)	3/-
1-3-79	W	90	68	(g)	5/-
1-27-79	L	61	66	(a)	2/-
1-2-80	L	76	93	(a)	6/-
1-26-80	W	73	70	(h)	13/12
	W				
1-28-81		61	47	(a)	12/-
2-21-81	W	75	61	(h)	13/-
1-27-82	W	77	72	(h)	2/-
2-20-82	W	55	49		2/-
				(a)	
2-2-83	W	84	81	(a)	1/-
2-27-83	W	93	80	(h)	11/-
3-11-83	W	105	79	(om-ACC)	5/-
2-1-84	W	97	75	(g)	1/-
2-26-84	W	82	71	(a)	1/-
3-9-84	W	78	66	(g-ACC)	1/-
1-30-85	L	50	52	(a)	11/-
2-23-85	W	84	50	(h)	13/-
2-1-86	W	85	67	(h)	1/-
	W				
2-12-86		79	64	(a)	1/-
1-28-87	W	108	99	(a)	1/14
2-21-87	W	96	80	(h)	3/10
	W				
2-4-88		88	64	(a)	8/-
2-28-88	W	88	52	(h)	9/-
2-1-89	L	82	85	(a)	3/-
2-25-89	W	100	86	(h)	5/-
					<i>31</i> -
1-27-90	W	83	60	(h)	_
2-24-90	L	61	69	(a)	-/23
1-31-91	W	90	77	(a)	9/-
2-23-91	W	73	57	(h)	6/-
3-8-91	W	67	59	(c-ACC)	7/-
1-9-92	W	103	69	(h)	8/-
2-15-92	W	80	72	(a)	6/-
	W				
1-16-93		82	72	(a)	5/-
2-17-93	W	80	67	(h)	3/-
1-15-94	W	106	62	(h)	1/-
2-17-94			77		2/-
	L	69		(a)	
1-14-95	W	83	66	(a)	4/18
2-16-95	W	66	39	(h)	2/-
3-10-95	W	78	62	(g-ACC)	4/-
1-14-96	W	86	53	(h)	10/16
2-14-96	W	53	48	(a)	17/-
3-8-96	L	73	75	(g-ACC)	20/-
1-26-97	W	61	48	(h)	19/2
2-26-97	W	76	69	(a)	8/12
1-3-98	W	73	70	(a)	1/21
1-28-98	W	88	79	(h)	2/-
1-2-99	W	69	53	(h)	9/14
2-4-99	L	63	78	(a)	12/-
1-6-00	W	65	45		11/-
				(h)	11/-
2-6-00	W	73	60	(a)	_
1-17-01	W	92	65	(h)	6/-
2-18-01	Ĺ	65	75	(a)	1/-
3-9-01	W	99	81	(GD-ACC)	6/-
1-27-02	W	87	69	(a)	_
2-27-02	W	96	78	(h)	_
1-14-03	W	68	66	(h)	

1-14-03

68 66 (h)

UNC at Smith Center: 21-0 UNC at Littlejohn Coliseum: 23-12 UNC at home: 52-0 UNC on the road: 34-15 UNC at neutral sites: 31-4 Dean Smith vs. Clemson: 68-13

Bill Guthridge vs. Clemson: 5-1 Matt Doherty vs. Clemson: 5-2 Roy Williams vs. Clemson: 6-1 UNC By Decades:

20s: 2-0 **70s**: 20-3 **30s**: 4-1 **80s**: 19-3 **40s**: 6-0 **90s**: 19-4 **50s**: 18-1 **00s**: 13-3 **60s**: 17-4

UNC in Overtime: 3-2

UNC Biggest Win: 44 (110-66, 1969-70; 106-62, 1993-94)

UNC Biggest Loss: 20 (73-93, 1976-77) UNC Most Points: 115 (1967-68)

DAVIDSON Tar Heels Won 60 Lost 11

Tar Heels	Won 60	60 Lost 11			
Year	W-L	NC	DC	site	rank
2-7-11	W	27	25	(h)	_
2-3-13	W	42	8	(h)	_
2-16-16	W	20	14	(sta)	_
2-26-16	W	31	21	(h)	
2-2-17	L	31	36	(h)	
2-27-18	W	28	22	(h)	_
3-2-19	W	40	12	(a)	_
1-16-20	Ĺ	20	31	(a)	_ _ _
1-29-20	W	23	22	(h)	_
2-18-21	W	37	20	(h)	_
1-19-24	W	37	27	(n) (a)	_
1-17-25	W	44	13	(h)	_
2-23-26	W	53	18	(h)	_
1-13-29	W	34	21	(a)	_
2-22-29	W	45	7	(h)	_ _ _ _
1-11-30	L	20	22	(ii) (a)	_
2-24-30	W	19	10	(h)	_
1-10-31	L	17	18	(ii) (a)	_
2-12-31	L	28	30	(a) (h)	_
1-9-31	W	45	29		_
2-11-32	W	32	28	(a)	_
1-7-33	W	56	20 18	(h)	
2-16-33	W	39	26	(a)	_
	W			(h)	_
1-6-34		38	23	(a)	_
2-13-34	W	39	25	(h)	_
1-5-35	W	36	26	(a)	_
2-13-35	W	38	26	(h)	_
1-4-36	W	45	27	(a)	
2-12-36	W	31	16	(h)	_
1-9-37	L	33	35	(a)	_
2-2-37	W	34	20	(h)	
1-8-38	W	37	35	(a)	_
2-9-38	W	41	30	(h)	_
1-7-39	L	39	46	(a)	_
2-7-39	W	35	28	(h)	_
1-6-40	W	55	47	(ch)	_
2-7-40	W	41	28	(h)	_
2-4-41	W	38	30	(h)	_
2-22-41	W	39	30	(ws)	_
12-13-41	W	37	22	(ch)	_
2-3-42	W	45	38	(h)	_
2-1-43	L	41	57	(a)	_
2-12-43	W	50	27	(h)	_
1-8-44	W	43	37	(ch)	_
2-8-44	W	43	40	(h)	_
1-10-45	W	47	32	(ch)	_
2-7-45	W	89	20	(h)	_
12-15-45	W	63	31	(h)	_
1-15-46	W	58	30	(a)	
2-8-47	W	55	46	(h)	_
2-18-47	W	45	38	(ch)	
1-30-48	W	50	42	(h)	_
2-24-48	W	52	45	(ch)	_
1-28-49	L	37	47	(h)	_





2007 | 08 Series vs. 2007-08 Opponents







1-28-50 W 67 54 (h)	67 (a) 71 (h) 75 (g-ACC) 76 (g-BF) 65 (h) 66 (a) 63 (a) 66 (h) 82 (h) 81 (a) 73 (a) 83 (h) 77 (g-ACC) 93 (h) 68 (a)
1-13-51 W 56 53 (h)	75 (g-ACC) 76 (g-BF) 65 (h) 66 (a) 63 (a) 66 (h) 82 (h) 81 (a) 73 (a) 83 (h) 77 (g-ACC) 93 (h)
1-14-52 W 78 77 (h) 2-24-50 W 63 46 (a) 12-5-80 W 78 78 71 76 (a) 12-29-50 L 63 71 (rd) 1-17-81 W 80 12-3-53 W 71 60 (h) 2-2-51 W 71 68 (h) 2-28-81 L (ot) 65 1-30-53 W 73 52 (a) 2-23-51 L 72 84 (a) 1-16-82 W 73 1-11-54 W 70 54 (a) 12-5-51 L 59 77 (a) 2-27-82 W 84 2-16-54 W 89 69 (h) 2-2-52 L 66 73 (h) 1-22-83 W 103 3-16-68 W 70 66 (r-NCAAe) 4/8 2-29-52 L 64 94 (a) 3-5-83 W 105 3-15-69 W 87 85 (cfh-NCAAe) 4/5 2-6-53 L 89 95 (h) 1-21-84 W 78 11-20-01 L 54 58 (h) 2-27-53 L 58 83 (a) 3-3-84 W (2ot) 96 1-8-03 W 79 64 (h) 2-4-54 L 47 63 (a) -/8 3-10-84 L 75 11-24-03 W 91 68 (ch) 9/- 2-20-54 L 63 67 (h) -/14 1-19-85 L 77 1-24-20 W 36 25 (a) 77 1-24-20 W 36 25 (a) 77 1-24-20 W 36 25 (a) (a) (b) 77 1-24-56 W 73 65 (h) 9/11 1-21-88 L 69 1-24-56 W 73 65 (h) 9/11 1-21-88 L 69 1-21-80 M 1-21-88 L 69 1-24-20 W 36 25 (a)	65 (h) 66 (a) 63 (a) 66 (h) 82 (h) 81 (a) 73 (a) 83 (h) 77 (g-ACC) 93 (h)
1-13-53 W 71 60 (h) 2-2-51 W 71 68 (h) 2-28-81 L (ot) 65 1-30-53 W 73 52 (a) 2-23-51 L 72 84 (a) 1-16-82 W 73 1-11-54 W 70 54 (a) 12-5-51 L 59 77 (a) 2-27-82 W 84 2-16-54 W 89 69 (h) 2-2-52 L 66 73 (h) 1-22-83 W 103 3-16-68 W 70 66 (r_NCAAe) 4/8 2-29-52 L 64 94 (a) 3-5-83 W 105 3-15-69 W 87 85 (cfh_NCAAe) 4/5 2-6-53 L 89 95 (h) 1-21-84 W 78 11-20-01 L 54 58 (h) 2-27-53 L 58 83 (a) 3-3-84 W (2ot) 96 1-8-03 W 79 64 (h) 2-27-53 L 58 83 (a) 3-3-84 W (2ot) 96 1-8-03 W 79 64 (h) 2-24-54 L 47 63 (a) 78 11-24-03 W 91 68 (ch) 9/- 12-20-54 L 63 67 (h) 1/14 1-19-85 L 77 1-3-06 W 82 58 (h) 25/- 12-29-54 W 65 52 (rd) 1/18 3-2-85 W 78	66 (a) 63 (a) 66 (h) 82 (h) 81 (a) 73 (a) 83 (h) 77 (g-ACC) 93 (h)
1-30-53	63 (a) 66 (h) 82 (h) 81 (a) 73 (a) 83 (h) 77 (g-ACC) 93 (h)
2-16-54 W 89 69 (h)	82 (h) 81 (a) 73 (a) 83 (h) 77 (g-ACC) 93 (h)
3-16-68 W 70 66 (r-NCAAe) 4/8	81 (a) 73 (a) 83 (h) 77 (g-ACC) 93 (h)
11-20-01	83 (h) 77 (g-ACC) 93 (h)
1-8-03 W 79 64 (h)	77 (g-ACC) 93 (h)
11-24-03 W 91 68 (ch) 9/- 2-20-54 L 63 67 (h) -/14 1-19-85 L 77 1-3-06 W 82 58 (h) 25/- 12-29-54 W 65 52 (rd) -/18 3-2-85 W 78	93 (h)
2-4-55	
DUKE 2-25-55 L 74 96 (a) — 3-2-86 L 74 Tar Heels Won 127 Lost 96 Lost 96 W 74 64 (rd) 4/8 1-10-87 W 85 Date W-L NC DU site rank 2-4-56 L 59 64 (a) 9/10 2-26-87 W 77 1-24-20 W 36 25 (a) — 2-24-56 W 73 65 (h) 9/11 1-21-88 L 69	68 (a) 92 (h)
Date W-L NC DU site rank 2-4-56 L 59 64 (a) 9/10 2-26-87 W 77 1-24-20 W 36 25 (a) — 2-24-56 W 73 65 (h) 9/11 1-21-88 L 69	82 (a)
1-24-20 W 36 25 (a)	77 (a) 71 (h)
3-1-20 L 18 19 (h) — 12-28-56 W 87 71 (rd) 2/9 3-6-88 L 81	70 (h)
1-26-21 L 22 25 (a) — 2-9-57 W 75 73 (h) 1/- 3-13-88 L 61	96 (a) 65 (g-ACC)
1-26-21 L 22 25 (a) — 2-9-57 W 75 73 (ft) 1/- 3-13-68 L 61 2-23-21 W 41 19 (h) — 3-1-57 W 86 72 (a) 1/- 1-18-89 W 91	71 (a)
3-5-21 W 55 18 (h) — 12-27-57 W 76 62 (rd) 4/- 3-5-89 L 86 2-4-22 W 38 22 (h) — 2-8-58 L 75 91 (h) 7/13 3-12-89 W 77	88 (h)
2-4-22 W 38 22 (h) — 2-8-58 L 75 91 (h) 7/13 3-12-89 W 77 3-7-22 W 29 23 (a) — 2-28-58 L 46 59 (a) 9/6 1-17-90 W 79	74 (om-ACC
2-3-23 W 20 19 (a) — 2-6-59 W 89 80 (a) 2/- 3-4-90 W 87	75 (a)
2-17-23 W 36 22 (h) — 2-28-59 W 72 62 (h) 3/- 1-19-91 L 60 1-31-24 W 31 20 (h) — 3-6-59 W 74 71 (r-ACC) 5/- 3-3-91 L 77	74 (a) 83 (h)
2-19-24 W 23 20 (a) — 12-29-59 W 75 53 (rd) -/18 3-10-91 W 96	74 (c-ACC)
1-24-25 W 25 21 (a) — 2-13-60 W 84 57 (h) 13/- 2-5-92 W 75 2-14-25 W 34 18 (h) — 2-27-60 W 75 50 (a) — 3-8-92 L 77	73 (h) 89 (a)
1-13-26 W 38 20 (h) — 3-4-60 L 69 71 (r-ACC) 16/- 3-15-92 L 74	94 (c-ACC)
2-20-26 W 44 21 (a) — 12-31-60 W 76 71 (rd) 11/6 2-3-93 L 67 1-31-27 W 40 33 (a) — 2-4-61 L 77 81 (a) 5/4 3-7-93 W 83	81 (a) 69 (h)
1-31-27 W	69 (h) 78 (h)
2-4-28 W 27 23 (h) — 2-3-62 L 57 79 (a) -/6 3-5-94 W 87	77 (a)
2-11-28 W 32 23 (a) — 2-24-62 L 74 82 (h) -/8 2-2-95 W (2ot) 102 2-2-29 L 20 36 (a) — 2-2-63 L 69 77 (h) -/3 3-4-95 W 99	100 (a) 86 (h)
2-16-29 W 27 24 (h) — 2-23-63 L 93 106 (a) -/2 1-31-96 W 73	72 (h)
3-2-29 L 17 34 (atl-SCT) — 1-11-64 L 64 84 (a) -/9 3-3-96 W 84 2-1-30 L 14 36 (h) — 2-29-64 L 69 104 (h) -/4 1-29-97 L 73	78 (a) 80 (a)
2-1-30 L 14 36 (n) — 2-29-64 L 69 104 (n) -/4 1-29-97 L 73 2-15-30 L 36 37 (a) — 3-6-64 L 49 65 (r-ACC) -/4 3-2-97 W 91	80 (a) 85 (h)
1-31-31 L	73 (h)
2-14-31	77 (a) 68 (g-ACC)
2-13-32 L 18 24 (a) — 2-26-66 L 63 77 (a) -/2 1-27-99 L 77	89 (a)
1-31-33	81 (h) 96 (c-ACC)
2-3-34 W 25 21 (h) — 3-4-67 W 92 79 (h) 3/- 2-3-00 L (ot) 86	90 (h)
2-16-34 W 30 25 (a) — 3-11-67 W 82 73 (g-ACC) 4/- 3-4-00 L 76 3-2-34 L 18 22 (r-SCTm) — 1-6-68 W 75 72 (h) 3/- 2-1-01 W 85	90 (a)
3-2-34 L 18 22 (r-SCTm) — 1-6-68 W 75 72 (h) 3/- 2-1-01 W 85 2-5-35 L 27 33 (a) — 3-2-68 L (3ot) 86 87 (a) 3/10 3-4-01 L 81	83 (a) 95 (h)
2-16-35 W 24 20 (h) — 1-4-69 W 94 70 (h) 4/- 3-11-01 L 53	79 (gd-ACC
2-6-36 L (ot) 34 36 (h) — 3-1-69 L 81 87 (a) 2/- 1-31-02 L 58 2-21-36 W 30 28 (a) — 3-8-69 W 85 74 (c-ACC) 4/- 3-3-02 L 68	87 (h) 93 (a)
2-12-37 W 41 35 (a) — 1-10-70 W 86 78 (h) 4/19 3-8-02 L 48	60 (c-ACC)
2-25-37 W 37 32 (h) — 2-28-70 L 83 91 (a) 19/- 2-5-03 L 74 3-4-37 W 34 30 (r-SCTm) — 12-19-70 W 83 81 (g-BF) 20/- 3-9-03 W 82	83 (a) 79 (h)
2-12-38 W 34 24 (h) — 1-9-71 W 79 74 (h) 20/- 3-15-03 L 63	75 (g-ACC)
2-25-38 L 33 39 (a) — 3-6-71 L 83 92 (a) 12/- 2-5-04 L (ot) 81	83 (h)
2-10-39 W 37 32 (h) — 3-25-71 W 73 67 (msg-NIT) 13/- 3-6-04 L 65 2-24-39 L 38 41 (a) — 1-22-72 L 74 76 (a) 3/- 2-9-05 L 70	70 (a) 71 (a)
2-10-40 L 44 50 (h) — 3-4-72 W 93 69 (h) 3/- 3-6-05 W 75	73 (h)
2-23-40 W 31 27 (a) — 3-10-72 W 63 48 (g-ACC) 3/- 2-7-06 L 83 3-2-40 W 39 23 (r-SCTm) — 12-15-72 W 91 86 (g-BF) 11/- 3-4-06 W 83	87 (h) 76 (a)
2-7-41 W 51 33 (h) — 1-20-73 W 82 71 (h) 4/- 2-7-07 W 79	73 (a)
2-20-41 L 33 35 (a) — 3-3-73 W 72 70 (a) 7/- 3-3-07 W 86 2-27-41 L 37 38 (r-SCTm) — 1-5-74 W 84 75 (q-BF) 4/-	72 (h)
	Series Notes
2-27-42 L 40 41 (a) — 3-2-74 W (ot) 96 92 (h) 4/- UNC at Smith Center: 13-8)
2-6-43 L 39 51 (h) — 1-3-75 L (ot) 96 99 (g-BF) 8/- UNC at Cameron Indoor S 2-26-43 L 24 43 (a) — 2-12-75 W 78 70 (h) 11/- UNC at home: 58-30	tadium: 32-38
1-18-44 W 37 33 (a) — 3-1-75 W 74 70 (a) 14/- UNC on the road: 44-47	
2-5-44 L 40 41 (h) — 1-3-76 W 77 74 (g-BF) 3/- UNC at neutral sites: 25-1	
2-10-44 W 39 30 (a) — 1-17-76 W 89 87 (a) 7/- Dean Smith vs. Duke: 59-3 2-26-44 L 27 43 (r-SCTm) — 2-28-76 W 91 71 (h) 4/- Bill Guthridge vs. Duke: 2	
1-20-45 L 41 50 (h) — 1-15-77 W 77 68 (h) 5/- Matt Doherty vs. Duke: 2-1	7
2-15-45 W 50 38 (a) — 2-26-77 W 84 71 (a) 9/- Roy Williams vs. Duke: 4-2-24-45 W 49 38 (r-SCTm) — 12-2-77 W 79 66 (g-BF) 2/- UNC By Decades:	4
1-9-46 L (ot) 46 51 (h) — 1-14-78 L 84 92 (a) 2/- 20s: 18-4 70s: 2	
2-16-46 W 54 44 (a) — 2-25-78 W 87 83 (h) 8/13 30s : 10-12 80s : 1 2-211-47 W 49 28 (h) — 12-2-78 L 68 78 (g-BF) 14/1 40s : 14-12 90s : 1	
2-11-47 W 49 28 (h) — 12-2-78 L 68 78 (g-BF) 14/1 40s: 14-12 90s: 1 2-28-47 W 57 47 (a) — 1-13-79 W 74 68 (h) 3/7 50s: 14-14 00s: 6	
2-7-48 W 48 42 (h) — 2-24-79 L 40 47 (a) 4/6 60s : 12-14	



190

11/-







2007-08 Opponents 200

2-15-78

W

UNC in Overtime: 4-7

UNC Biggest Win: 37 (55-18, 1920-21) UNC Biggest Loss: 35 (69-104, 1963-64) UNC Most Points: 105 (1982-83)

Tar Heels	FLORIDA STATE						
12-16-65 W 115 80 (h) — 12-20-66 W 81 54 (ta-TIT) 6/- 2-1-68 W 86 80 (h) 3/- 2-8-69 W 100 82 (g) 2/- 12-13-69 W 86 75 (g) 5/- 2-22-71 W 70 61 (h) 8/- 3-23-72 L 75 79 (LA-FF) 2/10 2-16-74 W 104 85 (g) 4/- 15-85 W 78 69 (mi) 9/- 12-31-85 W 109 64 (c) 1/- 12-15-91 L 74 86 (h) 5/- 2-27-92 L 96 110 (a) 10/22 3-14-92 W 80 76 (c-ACC) 20/18 1-27-93 W 82 77 (h) 3/19 2-27-93 W 82 77 (h) 3/19 2-27-93 W 86 76 (a) 3/6 1-26-94 W 90 77 (a) 4/- 2-26-94 W 78 75 (h) 4/- 3-11-94 W 83 69 (c-ACC) 4/- 1-25-95 W 100 70 (h) 3/- 2-25-95 W 80 78 (a) 3/- 1-24-96 L 80 84 (h) 17/- 1-22-97 L 71 84 (a) 19/- 2-6-97 W 90 62 (h) 20/- 12-20-97 W 81 73 (a) 11/- 1-24-98 W 103 55 (h) 2/- 1-22-99 W 72 54 (a) 11/- 1-24-98 W 103 55 (h) 2/- 1-22-00 L 71 76 (h) 21/- 2-23-00 W 70 67 (a) 6/- 2-22-01 W 80 70 (a) 6/- 2-22-01 W 80 70 (a) 6/- 2-22-01 W 95 85 (h) — 1-22-02 W 69 48 (a) 23/- 2-8-03 W 61 60 (h) — 1-22-104 W 78 71 (h) 16/- 2-21-04 W 78 71 (h) 16/- 2-21-04 W 78 71 (h) 16/- 2-21-04 W 78 71 (h) 16/- 2-22-04 L (ct) 81 90 (a) 7/- 2-22-04 W 78 71 (h) 16/- 2-21-04 W 78 71 (h) 16/- 2-2-0-05 W 81 60 (a) 2/-	Tar Heels						
12-20-66 W 81 54 (ta-TIT) 6/- 2-1-68 W 86 80 (h) 3/- 2-8-69 W 100 82 (g) 2/- 12-13-69 W 86 75 (g) 5/- 2-22-71 W 70 61 (h) 8/- 3-23-72 L 75 79 (LA-FF) 2/10 2-17-73 W 91 79 (msg) 6/- 2-16-74 W 104 85 (g) 4/- 15-85 W 78 69 (mi) 9/- 12-31-85 W 109 64 (c) 1/- 12-15-91 L 74 86 (h) 5/- 2-27-92 L 96 110 (a) 10/22 3-14-92 W 80 76 (c-ACC) 20/18 1-27-93 W 82 77 (h) 3/19 2-27-93 W 86 76 (a) 3/6 1-26-94 W 90 77 (a) 4/- 2-26-94 W 90 77 (a) 4/- 3-11-94 W 83 69 (c-ACC) 4/- 1-25-95 W 100 70 (h) 3/- 2-25-95 W 80 78 (a) 3/- 1-24-96 L 80 84 (h) 17/- 1-22-97 L 71 84 (a) 19/- 2-24-96 L 80 84 (h) 17/- 1-22-97 W 90 62 (h) 20/- 1-22-99 W 72 54 (a) 11/- 2-23-00 W 70 67 (a) — 1-22-00 L 71 76 (h) 21/- 2-23-00 W 70 67 (a) — 1-22-00 L 71 76 (h) 2/- 1-20-01 W 80 70 (a) 6/- 2-22-02 W 69 48 (a) 23/- 2-8-03 W 61 60 (h) — 1-22-00 L 71 81 (a) — 1-22-00 L 71 81 (a) — 1-22-00 W 95 85 (h) — 1-22-00 W 78 77 (h) 2/- 1-22-00 W 95 85 (h) — 1-22-00 W 78 71 (h) 16/- 2-21-04 W 78 71 (h) 16/- 2-2-05 W 81 60 (a) 2/-	Date	W-L	NC	FSU	site	rank	
2-1-68 W 86 80 (h) 3/- 2-8-69 W 100 82 (g) 2/- 12-13-69 W 86 75 (g) 5/- 2-22-71 W 70 61 (h) 8/- 3-23-72 L 75 79 (LA-FF) 2/10 2-16-74 W 104 85 (g) 4/- 1-5-85 W 78 69 (mi) 9/- 12-31-85 W 109 64 (c) 1/- 12-15-91 L 74 86 (h) 5/- 2-27-92 L 96 110 a) 10/22 3-14-92 W 80 76 (c-ACC) 20/18 1-27-93 W 82 77 (h) 3/19 2-27-93 W 86 76 (a) 3/6 1-26-94 W 90 77 (a) 4/- 1-25-95 W 100 70 (h) 3/- 1-24-96 W 82 71 (a) 3/- 1-24-96 W 82 71 (a) 11/- 1-22-97<	12-16-65	W	115	80	(h)	_	
2-8-69 W 100 82 (g) 2/- 12-13-69 W 86 75 (g) 5/- 2-22-71 W 70 61 (h) 8/- 3-23-72 L 75 79 (LA-FF) 2/10 2-17-73 W 91 79 (msg) 6/- 2-16-74 W 104 85 (g) 4/- 1-5-85 W 78 69 (mi) 9/- 12-31-85 W 109 64 (c) 1/- 12-15-91 L 74 86 (h) 5/- 2-27-92 L 96 110 (a) 10/22 3-14-92 W 80 76 (c-ACC) 20/18 1-27-93 W 82 77 (h) 3/19 2-27-93 W 82 77 (h) 3/19 2-27-93 W 86 76 (a) 3/6 1-26-94 W 90 77 (a) 4/- 2-25-95 W 80 78 (a) 3/- 1-24-96 W 82 71 (a) 11/- 2-24-96 L 80 84 (h) 17/- 1-22-97 L 71 84 (a) 19/- 2-6-97 W 90 62 (h) 20/- 1-22-09 W 72 54 (a) 11/- 1-24-98 W 103 55 (h) 2/20 1-2-20-01 W 80 70 (a) 6/- 2-22-01 W 95 67 (h) 2/- 1-20-01 W 80 70 (a) 6/- 2-22-01 W 95 67 (h) 2/- 1-20-01 W 80 70 (a) 6/- 2-22-02 W 69 48 (a) 23/- 2-8-03 W 61 60 (h) — 1-2-22-02 W 69 48 (a) 23/- 2-2-00 U 71 81 (a) — 1-2-2-02 W 69 48 (a) 23/- 2-2-03 W 61 60 (h) — 1-2-2-04 W 78 71 (h) 16/- 2-2-1-04 W 78 71 (h) 16/- 2-2-1-04 W 78 71 (h) 16/- 2-2-05 W 81 60 (a) 2/-	12-20-66	W	81	54	(ta-TIT)	6/-	
12-13-69 W 86 75 (g) 5/- 2-22-71 W 70 61 (h) 8/- 3-23-72 L 75 79 (LA-FF) 2/10 2-16-74 W 104 85 (g) 4/- 1-5-85 W 78 69 (mi) 9/- 12-31-85 W 109 64 (c) 1/- 12-15-91 L 74 86 (h) 5/- 2-27-92 L 96 110 (a) 10/22 3-14-92 W 80 76 (c-ACC) 20/18 1-27-93 W 82 77 (h) 3/19 2-27-93 W 82 77 (h) 3/19 2-27-93 W 86 76 (a) 3/6 1-26-94 W 90 77 (a) 4/- 2-26-94 W 78 75 (h) 4/- 3-11-94 W 83 69 (c-ACC) 4/- 1-25-95 W 100 70 (h) 3/- 2-25-95 W 80 78 (a) 3/- 1-24-96 L 80 84 (h) 17/- 1-22-97 L 71 84 (a) 19/- 2-6-97 W 90 62 (h) 20/- 12-20-97 W 81 73 (a) 11/- 1-24-98 W 103 55 (h) 20/- 12-20-01 W 80 70 (a) 6/- 2-22-01 W 95 85 (h) 2/- 2-1-00 W 70 67 (a) 6/- 2-22-01 W 95 85 (h) — 1-2-2-02 W 69 48 (a) 23/- 2-8-03 W 61 60 (h) — 1-2-2-02 W 69 48 (a) 23/- 2-8-03 W 61 60 (h) — 1-2-2-04 W 78 71 (h) 16/- 2-2-1-04 W 78 71 (h) 16/-	2-1-68	W	86	80	(h)	3/-	
2-22-71 W 70 61 (h) 8/- 3-23-72 L 75 79 (LA-FF) 2/10 2-17-73 W 91 79 (msg) 6/- 2-16-74 W 104 85 (g) 4/- 1-5-85 W 109 64 (c) 1/- 12-31-85 W 109 64 (c) 1/- 12-15-91 L 74 86 (h) 5/- 2-27-92 L 96 110 (a) 10/22 3-14-92 W 80 76 (c-ACC) 20/18 1-27-93 W 82 77 (h) 3/19 2-27-93 W 86 76 (a) 3/6 1-26-94 W 90 77 (a) 4/- 2-26-94 W 78 75 (h) 4/- 2-25-95 W 80 78 (a) 3/-	2-8-69	W	100	82	(g)	2/-	
3-23-72 L 75 79 (LA-FF) 2/10 2-17-73 W 91 79 (msg) 6/- 2-16-74 W 104 85 (g) 4/- 15-85 W 78 69 (mi) 9/- 12-31-85 W 109 64 (c) 1/- 12-15-91 L 74 86 (h) 5/- 2-27-92 L 96 110 (a) 10/22 3-14-92 W 80 76 (c-ACC) 20/18 1-27-93 W 82 77 (h) 3/19 2-27-93 W 86 76 (a) 3/6 1-26-94 W 90 77 (a) 4/- 2-26-94 W 78 75 (h) 4/- 1-25-95 W 100 70 (h) 3/- 1-24-96 W 82 71 (a) 11/-	12-13-69	W	86	75	(g)	5/-	
2-17-73 W 91 79 (msg) 6/- 2-16-74 W 104 85 (g) 4/- 1-5-85 W 78 69 (mi) 9/- 12-31-85 W 109 64 (c) 1/- 12-31-85 W 109 64 (c) 1/- 12-15-91 L 74 86 (h) 5/- 227-92 L 96 110 (a) 10/22 3-14-92 W 80 76 (c-ACC) 20/18 1-27-93 W 82 77 (h) 3/19 2-27-93 W 86 76 (a) 3/6 1-26-94 W 90 77 (a) 4/- 3-3-11-94 W 83 69 (c-ACC) 4/- 4/- 3-3-11-94 W 83 69 (c-ACC) 4/- 4/- 3-25-95 W 80 78 (a) 3/- 1-24-96 W 82 71 (a) 11/- 1-22-97 L 71 84 (a) 19/- 2-24-96 W 80 84 (h)	2-22-71	W	70	61	(h)	8/-	
2-16-74 W 104 85 (g) 4/- 1-5-85 W 78 69 (mi) 9/- 12-31-85 W 109 64 (c) 1/- 12-31-85 W 109 64 (c) 1/- 12-15-91 L 74 86 (h) 5/- 2-27-92 L 96 110 (a) 10/22 3-14-92 W 80 76 (c-ACC) 20/18 1-27-93 W 86 76 (a) 3/6 1-26-94 W 90 77 (a) 4/- 2-26-94 W 78 75 (h) 4/- 2-25-95 W 80 78 (a) 3/- 2-25-95 W 80 78 (a) 3/- 2-24-96 L 80 84 (h) 17/- 2-24-96 L 80 84 (h) 17/- <td>3-23-72</td> <td>L</td> <td>75</td> <td>79</td> <td>(LA-FF)</td> <td>2/10</td>	3-23-72	L	75	79	(LA-FF)	2/10	
1-5-85 W 78 69 (mi) 9/- 12-31-85 W 109 64 (c) 1/- 12-15-91 L 74 86 (h) 5/- 2-27-92 L 96 110 (a) 10/22 3-14-92 W 80 76 (c-ACC) 20/18 1-27-93 W 82 77 (h) 3/19 2-27-93 W 86 76 (a) 3/6 1-26-94 W 90 77 (a) 4/- 2-26-94 W 78 75 (h) 4/- 3-11-94 W 83 69 (c-ACC) 4/- 1-25-95 W 100 70 (h) 3/- 2-25-95 W 80 78 (a) 3/- 1-24-96 W 82 71 (a) 11/- 1-22-97 L 71 84 (a) 11/- 1-22-97 W 81 73 (a) 1/17 1-22-97 W 81 73 (a) 1/17 1-24-98 W 103 55 (h) 20/- 12-20-99 W 72 54 (a) 11/- 2-23-00 W 70 67 (a) 1/- 2-23-00 U 71 76 (h) 21/- 2-23-00 W 70 67 (a) — 1-20-01 W 80 70 (a) 6/- 2-22-02 W 69 48 (a) 23/- 2-8-03 W 61 60 (h) — 1-22-00 U 71 81 (a) — 1-22-02 W 69 48 (a) 23/- 2-8-03 W 61 60 (h) — 1-22-04 L (ct) 81 90 (a) 7/- 2-22-05 W 81 60 (a) 2/-	2-17-73	W	91	79	(msg)	6/-	
12-31-85 W 109 64 (c) 1/- 12-15-91 L 74 86 (h) 5/- 2-27-92 L 96 110 (a) 10/22 3-14-92 W 80 76 (c-ACC) 20/18 1-27-93 W 82 77 (h) 3/19 2-27-93 W 86 76 (a) 3/6 1-26-94 W 90 77 (a) 4/- 2-26-94 W 78 75 (h) 4/- 3-11-94 W 83 69 (c-ACC) 4/- 1-25-95 W 100 70 (h) 3/- 1-24-96 W 82 71 (a) 11/- 1-22-97 L 71 84 (a) 19/- 12-20-97 W 90 62 (h) 20/- 12-20-97 W 81 73 (a) 11/17 1-24-98 W	2-16-74	W	104	85	(g)	4/-	
12-15-91 L 74 86 (h) 5/- 2-27-92 L 96 110 (a) 10/22 3-14-92 W 80 76 (c-ACC) 20/18 1-27-93 W 86 76 (a) 3/6 1-26-94 W 90 77 (a) 4/- 2-26-94 W 78 75 (h) 4/- 3-11-94 W 83 69 (c-ACC) 4/- 1-25-95 W 100 70 (h) 3/- 2-25-95 W 80 78 (a) 3/- 1-24-96 W 82 71 (a) 11/- 2-24-96 L 80 84 (h) 17/- 1-22-97 L 71 84 (a) 19/- 2-6-97 W 90 62 (h) 20/- 12-20-97 W 81 73 (a) 11/17	1-5-85	W	78	69	(mi)	9/-	
2-27-92 L 96 110 (a) 10/22 3-14-92 W 80 76 (c-ACC) 20/18 1-27-93 W 82 77 (h) 3/19 2-27-93 W 86 76 (a) 3/6 1-26-94 W 90 77 (a) 4/- 2-26-94 W 78 75 (h) 4/- 2-26-95 W 80 78 (a) 3/- 1-24-96 W 82 71 (a) 11/- 2-24-96 L 80 84 (h) 17/- 2-24-96 L 80 84 (h) 17/- 1-22-97 U 81 73 (a) 11/- 2-6-97 W 90 62 (h) 20/- 12-24-98 W 103 55 (h) 2/2 1-6-99 W 72 54 (a) 11/- <td>12-31-85</td> <td>W</td> <td>109</td> <td>64</td> <td>(c)</td> <td>1/-</td>	12-31-85	W	109	64	(c)	1/-	
3-14-92 W 80 76 (c-ACC) 20/18 1-27-93 W 82 77 (h) 3/19 2-27-93 W 86 76 (a) 3/6 1-26-94 W 90 77 (a) 4/- 3-11-94 W 83 69 (c-ACC) 4/- 1-25-95 W 100 70 (h) 3/- 2-25-95 W 80 78 (a) 3/- 1-24-96 U 82 71 (a) 11/- 2-24-96 U 82 71 (a) 11/- 1-22-97 U 71 84 (a) 19/- 2-6-97 W 90 62 (h) 20/- 12-20-97 W 81 73 (a) 1/17 1-24-98 W 103 55 (h) 2/20 1-6-99 W 72 54 (a) 11/- 2-27-99 W 98 64 (h) 12/- 1-22-00 U 71 76 (h) 21/- 2-23-00 W 70 67 (a) — 1-20-01 W 80 70 (a) 6/- 2-22-01 W 95 67 (h) 2/- 1-16-02 U 71 81 (a) 2/- 1-22-02 W 69 48 (a) 23/- 2-8-03 W 61 60 (h) — 1-2-20-04 U 78 71 (h) 16/- 2-21-04 W 78 71 (h) 16/- 2-2-05 W 81 60 (a) 2/-	12-15-91	L	74	86	(h)	5/-	
1-27-93 W 82 77 (h) 3/19 2-27-93 W 86 76 (a) 3/6 1-26-94 W 90 77 (a) 4/- 2-26-94 W 78 75 (h) 4/- 3-11-94 W 83 69 (c-ACC) 4/- 1-25-95 W 100 70 (h) 3/- 1-24-96 W 82 71 (a) 11/- 1-22-97 L 71 84 (a) 19/- 1-22-97 W 90 62 (h) 20/- 1-22-97 W 90 62 (h) 20/- 1-24-98 W 103 55 (h) 2/20 1-6-99 W 72 54 (a) 11/- 1-24-98 W 103 55 (h) 2/20 1-6-99 W 72 54 (a) 11/- 2-7-99 W 98 64 (h) 12/- 1-22-00 L 71 76 (h) 21/- 2-23-00 W 70 67 (a) —— 1-20-01 W 80 70 (a) 6/- 2-22-01 W 95 67 (h) 2/- 1-16-02 L 71 81 (a) —— 1-2-20-02 W 69 48 (a) 23/- 2-8-03 W 61 60 (h) —— 1-22-04 L (ct) 81 90 (a) 7/- 2-21-04 W 78 71 (h) 16/- 2-2-05 W 81 60 (a) 2/-	2-27-92	L	96	110	(a)	10/22	
2-27-93 W 86 76 (a) 3/6 1-26-94 W 90 77 (a) 4/- 2-26-94 W 78 75 (h) 4/- 3-11-94 W 83 69 (c-ACC) 4/- 1-25-95 W 100 70 (h) 3/- 2-25-95 W 80 78 (a) 3/- 1-24-96 W 82 71 (a) 11/- 2-2-297 L 71 84 (a) 19/- 2-6-97 W 90 62 (h) 20/- 12-20-97 W 81 73 (a) 11/17 1-24-98 W 103 55 (h) 2/20 1-6-99 W 72 54 (a) 11/- 2-23-00 L 71 76 (h) 21/- 2-23-00 W 70 67 (a) —	3-14-92	W	80	76	(c-ACC)	20/18	
1-26-94 W 90 77 (a) 4/- 2-26-94 W 78 75 (h) 4/- 3-11-94 W 83 69 (c-ACC) 4/- 1-25-95 W 100 70 (h) 3/- 2-25-95 W 80 78 (a) 3/- 1-24-96 W 82 71 (a) 11/- 2-24-96 L 80 84 (h) 17/- 1-22-97 L 71 84 (a) 19/- 2-6-97 W 90 62 (h) 20/- 12-20-97 W 81 73 (a) 1/17 1-24-98 W 103 55 (h) 2/20 1-6-99 W 72 54 (a) 11/- 2-7-99 W 98 64 (h) 12/- 2-23-00 L 71 76 (h) 21/- 2-23-00 W 70 67 (a) - - 2-22-01 W 95 67 (h) 2/- 1-1-60-02 L 71 81 (a) - -	1-27-93	W	82	77	(h)	3/19	
2-26-94 W 78 75 (h) 4/- 3-11-94 W 83 69 (c-ACC) 4/- 1-25-95 W 100 70 (h) 3/- 2-25-95 W 80 78 (a) 3/- 1-24-96 U 82 71 (a) 11/- 2-24-96 L 80 84 (h) 17/- 1-22-97 U 90 62 (h) 20/- 12-20-97 W 81 73 (a) 1/17 1-24-98 W 103 55 (h) 2/20 1-6-99 W 72 54 (a) 11/- 2-7-99 W 98 64 (h) 12/- 1-22-00 L 71 76 (h) 21/- 2-23-00 W 70 67 (a) — 1-20-01 W 80 70 (a) 6/- 2-22-01 W 95 67 (h) 2/- 1-6-02 U 71 81 (a) — 1-2-20-02 W 95 85 (h) — 12-22-02 W 69 48 (a) 23/- 2-8-03 W 61 60 (h) — 1-22-04 L (ct) 81 90 (a) 7/- 2-22-04 W 78 71 (h) 16/- 2-2-05 W 81 60 (a) 2/-	2-27-93	W	86	76	(a)	3/6	
3-11-94 W 83 69 (c-ACC) 4/- 1-25-95 W 100 70 (h) 3/- 2-25-95 W 80 78 (a) 3/- 1-24-96 W 82 71 (a) 11/- 1-22-97 L 71 84 (a) 19/- 1-22-97 W 90 62 (h) 20/- 1-22-97 W 81 73 (a) 1/17 1-24-98 W 103 55 (h) 2/20 1-6-99 W 72 54 (a) 11/- 2-7-99 W 98 64 (h) 12/- 1-22-00 L 71 76 (h) 21/- 2-23-00 W 70 67 (a) — 1-20-01 W 80 70 (a) 6/- 2-22-01 W 95 67 (h) 2/- 1-16-02 L 71 81 (a) — 1-2-20-02 W 95 85 (h) — 1-2-20-04 W 95 85 (h) — 1-2-20-04 U 95 85 (h) — 1-2-20-04 U 95 85 (h) — 1-2-20-04 U 95 85 (h) — 1-2-2-04 U 97 881 90 (a) 7/- 1-2-2-05 W 81 90 (a) 7/- 2-2-10-05 W 81 60 (a) 2/-	1-26-94	W	90	77	(a)	4/-	
1-25-95 W 100 70 (h) 3/- 2-25-95 W 80 78 (a) 3/- 1-24-96 W 82 71 (a) 11/- 2-24-96 L 80 84 (h) 17/- 1-22-97 L 71 84 (a) 19/- 2-6-97 W 90 62 (h) 20/- 12-20-97 W 81 73 (a) 1/17 1-24-98 W 103 55 (h) 2/20 1-6-99 W 72 54 (a) 11/- 2-7-99 W 98 64 (h) 12/- 1-22-00 L 71 76 (h) 21/- 2-23-00 W 70 67 (a) 6/- 2-22-01 W 80 70 (a) 6/- 2-22-01 W 95 67 (h) 2/- 1-16-02 L 71 81 (a) — 1-2-16-02 W 95 85 (h) — 12-22-02 W 69 48 (a) 23/- 2-8-03 W 61 60 (h) — 1-22-04 L (ot) 81 90 (a) 7/- 2-22-04 W 78 71 (h) 16/- 2-22-05 W 81 60 (a) 2/-	2-26-94	W	78	75	(h)	4/-	
2-25-95 W 80 78 (a) 3/- 1-24-96 W 82 71 (a) 11/- 2-24-96 L 80 84 (h) 17/- 1-22-97 L 71 84 (a) 19/- 2-6-97 W 90 62 (h) 20/- 12-20-97 W 81 73 (a) 1/17 1-24-98 W 103 55 (h) 2/20 1-6-99 W 72 54 (a) 11/- 2-7-99 W 98 64 (h) 12/- 1-22-00 L 71 76 (h) 21/- 2-23-00 W 70 67 (a) — 1-20-01 W 80 70 (a) 6/- 2-22-01 W 95 67 (h) 2/- 1-16-02 L 71 81 (a) —	3-11-94	W	83	69	(c-ACC)	4/-	
1-24-96 W 82 71 (a) 11/- 2-24-96 L 80 84 (h) 17/- 1-22-97 L 71 84 (a) 19/- 2-6-97 W 90 62 (h) 20/- 12-20-97 W 81 73 (a) 1/17 1-24-98 W 103 55 (h) 2/20 1-6-99 W 72 54 (a) 11/- 2-7-99 W 98 64 (h) 12/- 1-22-00 L 71 76 (h) 21/- 2-23-00 W 70 67 (a) — 1-20-01 W 80 70 (a) 6/- 2-22-01 W 95 67 (h) 2/- 1-16-02 L 71 81 (a) — 1-16-02 L 71 81 (a) — 1-2-20-02 W 95 85 (h) — 12-22-02 W 69 48 (a) 23/- 2-8-03 W 61 60 (h) — 1-22-04 L (ot) 81 90 (a) 7/- 2-21-04 W 78 71 (h) 16/- 2-6-05 W 81 60 (a) 2/-	1-25-95	W	100	70	(h)	3/-	
2-24-96 L 80 84 (h) 17/- 1-22-97 L 71 84 (a) 19/- 2-6-97 W 90 62 (h) 20/- 1-24-98 W 103 55 (h) 2/20 1-6-99 W 72 54 (a) 11/- 2-7-99 W 98 64 (h) 12/- 1-22-00 L 71 76 (h) 21/- 2-23-00 W 70 67 (a) 1-20-01 W 80 70 (a) 6/- 2-22-01 W 95 67 (h) 2/- 1-16-02 L 71 81 (a) 1-16-02 L 71 81 (a) 1-2-20-02 W 95 85 (h) 12-22-02 W 69 48 (a) 23/- 2-8-03 W 61 60 (h) 1-22-04 L (ot) 81 90 (a) 7/- 2-21-04 W 78 71 (h) 16/- 2-6-05 W 81 60 (a) 2/-	2-25-95	W	80	78	(a)	3/-	
1-22-97 L 71 84 (a) 19/- 26-97 W 90 62 (h) 20/- 12-20-97 W 81 73 (a) 1/17 1-24-98 W 103 55 (h) 2/20 1-6-99 W 72 54 (a) 11/- 27-99 W 98 64 (h) 12/- 2-23-00 L 71 76 (h) 21/- 2-23-00 W 70 67 (a) — — 1-20-01 W 80 70 (a) 6/- 2-22-01 W 95 67 (h) 2/- 1-16-02 L 71 81 (a) — 2-17-02 W 95 85 (h) — — 1-2-22-02 W 69 48 (a) 23/- 28-03 W 61 60 (h) — 1-2-20-04 L (ot) 81 90 (a) 7/- 2-21-04 W 78 71 (h) 16/- 2-6	1-24-96	W	82	71	(a)	11/-	
2-6-97 W 90 62 (h) 20/- 12-20-97 W 81 73 (a) 1/17 1-24-98 W 103 55 (h) 2/20 1-6-99 W 72 54 (a) 11/- 2-7-99 W 98 64 (h) 12/- 1-22-00 L 71 76 (h) 21/- 2-23-00 W 70 67 (a) — 1-20-01 W 80 70 (a) 6/- 2-22-01 W 95 67 (h) 2/- 1-16-02 L 71 81 (a) — 2-17-02 W 95 85 (h) — 12-22-02 W 69 48 (a) 23/- 2-8-03 W 61 60 (h) — 1-22-04 L (ot) 81 90 (a) 7/-	2-24-96	L	80	84	(h)	17/-	
12-20-97 W 81 73 (a) 1/17 1-24-98 W 103 55 (h) 2/20 1-6-99 W 72 54 (a) 11/- 2-7-99 W 98 64 (h) 12/- 1-22-00 L 71 76 (h) 21/- 2-23-00 W 70 67 (a) — 1-20-01 W 80 70 (a) 6/- 2-22-01 W 95 67 (h) 2/- 1-16-02 L 71 81 (a) — 1-2-17-02 W 95 85 (h) — 12-22-02 W 69 48 (a) 23/- 2-8-03 W 61 60 (h) — 1-22-04 L (ot) 81 90 (a) 7/- 2-2-10-04 W 78 71 (h) 16/-	1-22-97	L	71	84	(a)	19/-	
1-24-98 W 103 55 (h) 2/20 1-6-99 W 72 54 (a) 11/- 2-7-99 W 98 64 (h) 12/- 1-22-00 L 71 76 (h) 21/- 2-23-00 W 70 67 (a) — 1-20-01 W 80 70 (a) 6/- 2-22-01 W 95 67 (h) 2/- 1-16-02 L 71 81 (a) — 2-17-02 W 95 85 (h) — 12-22-02 W 69 48 (a) 23/- 2-8-03 W 61 60 (h) — 1-22-04 L (ot) 81 90 (a) 7/- 2-2-104 W 78 71 (h) 16/-	2-6-97	W	90	62	(h)	20/-	
1-6-99 W 72 54 (a) 11/- 2-7-99 W 98 64 (h) 12/- 1-22-00 L 71 76 (h) 21/- 2-23-00 W 70 67 (a) 6/- 2-22-01 W 80 70 (a) 6/- 2-22-01 W 95 67 (h) 2/- 1-16-02 L 71 81 (a) — 2-17-02 W 95 85 (h) — 12-22-02 W 69 48 (a) 23/- 2-8-03 W 61 60 (h) — 1-22-04 L (ot) 81 90 (a) 7/- 2-21-04 W 78 71 (h) 16/- 2-6-05 W 81 60 (a) 2/-	12-20-97	W	81	73	(a)	1/17	
2-7-99 W 98 64 (h) 12/- 1-22-00 L 71 76 (h) 21/- 2-23-00 W 70 67 (a) — 1-20-01 W 80 70 (a) 6/- 2-22-01 W 95 67 (h) 2/- 1-16-02 L 71 81 (a) — 2-17-02 W 95 85 (h) — 12-22-02 W 69 48 (a) 23/- 2-8-03 W 61 60 (h) — 1-22-04 L (ot) 81 90 (a) 7/- 2-21-04 W 78 71 (h) 16/- 2-6-05 W 81 60 (a) 2/-	1-24-98	W	103	55	(h)	2/20	
1-22-00 L 71 76 (h) 21/- 2-23-00 W 70 67 (a) — 1-20-01 W 80 70 (a) 6/- 2-22-01 W 95 67 (h) 2/- 1-16-02 L 71 81 (a) — 2-17-02 W 95 85 (h) — 12-22-02 W 69 48 (a) 23/- 2-8-03 W 61 60 (h) — 1-22-04 L (ot) 81 90 (a) 7/- 2-21-04 W 78 71 (h) 16/- 2-6-05 W 81 60 (a) 2/-	1-6-99	W	72	54	(a)		
2-23-00 W 70 67 (a) — 1-20-01 W 80 70 (a) 6/- 2-22-01 W 95 67 (h) 2/- 1-16-02 L 71 81 (a) — 2-17-02 W 95 85 (h) — 12-22-02 W 69 48 (a) 23/- 2-8-03 W 61 60 (h) — 1-22-04 L (ot) 81 90 (a) 7/- 2-21-04 W 78 71 (h) 16/- 2-6-05 W 81 60 (a) 2/-	2-7-99	W	98	64	(h)	12/-	
1-20-01 W 80 70 (a) 6/- 2-22-01 W 95 67 (h) 2/- 1-16-02 L 71 81 (a) — 2-27-02 W 95 85 (h) — 12-22-02 W 69 48 (a) 23/- 2-8-03 W 61 60 (h) — 1-22-04 L (ot) 81 90 (a) 7/- 2-21-04 W 78 71 (h) 16/- 2-6-05 W 81 60 (a) 2/-	1-22-00	L	71	76	(h)	21/-	
2-22-01 W 95 67 (h) 2/- 1-16-02 L 71 81 (a) — 2-17-02 W 95 85 (h) — 12-22-02 W 69 48 (a) 23/- 2-8-03 W 61 60 (h) — 1-22-04 L (ot) 81 90 (a) 7/- 2-21-04 W 78 71 (h) 16/- 2-6-05 W 81 60 (a) 2/-	2-23-00		70	67	(a)		
1-16-02 L 71 81 (a) — 2-17-02 W 95 85 (h) — 12-22-02 W 69 48 (a) 23/- 2-8-03 W 61 60 (h) — 1-22-04 L (ot) 81 90 (a) 7/- 2-21-04 W 78 71 (h) 16/- 2-6-05 W 81 60 (a) 2/-	1-20-01	W	80	70	(a)		
2-17-02 W 95 85 (h) — 12-22-02 W 69 48 (a) 23/- 2-8-03 W 61 60 (h) — 1-22-04 L (ot) 81 90 (a) 7/- 2-21-04 W 78 71 (h) 16/- 2-6-05 W 81 60 (a) 2/-	2-22-01	W	95	67	(h)	2/-	
12-22-02 W 69 48 (a) 23/- 2-8-03 W 61 60 (h) — 1-22-04 L (ot) 81 90 (a) 7/- 2-21-04 W 78 71 (h) 16/- 2-6-05 W 81 60 (a) 2/-	1-16-02	L	71	81	(a)	_	
2-8-03 W 61 60 (h) — 1-22-04 L (ot) 81 90 (a) 7/- 2-21-04 W 78 71 (h) 16/- 2-6-05 W 81 60 (a) 2/-	2-17-02		95	85	(h)	_	
1-22-04 L (ot) 81 90 (a) 7/- 2-21-04 W 78 71 (h) 16/- 2-6-05 W 81 60 (a) 2/-	12-22-02	W	69	48	(a)	23/-	
2-21-04 W 78 71 (h) 16/- 2-6-05 W 81 60 (a) 2/-	2-8-03	W	61	60	(h)	_	
2-6-05 W 81 60 (a) 2/-					(a)		
(-)			78		(h)		
3-3-05 W 91 76 (h) 2/-	2-6-05	W	81	60	(a)	2/-	
	3-3-05	W	91	76	(h)	2/-	
1-22-06 W 81 80 (a) 24/-			81	80	(a)		
1-7-07 W 84 58 (h) 2/-	1-7-07			58		2/-	
3-9-07 W 73 58 (tam-ACC) 8/-	3-9-07	W	73	58	(tam-ACC)	8/-	

UNC-Florida State Series Notes

UNC at Smith Center: 12-3

UNC at Tallahassee-Leon Co. Civic Center: 11-4

UNC at home: 15-3

UNC on the road: 11-4 UNC at neutral sites: 10-1

Dean Smith vs. Florida State: 20-5 Bill Guthridge vs. Florida State: 5-1 Matt Doherty vs. Florida State: 5-1 Roy Williams vs. Florida State: 6-1

UNC By Decades:

90s: 14-4 **60s**: 4-0 **70s**: 4-1 **00s**: 12-3

80s: 2-0

UNC Biggest Win: 48 (103-55, 1997-98) UNC Biggest Loss: 14 (96-110, 1991-92) UNC Most Points: 109 (1985-86)

GEORGIA TECH

OZOMOJA IZOM							
Tar Heels	Won 57	Lost	19				
Date	W-L	NC	GT	site	rank		
2-28-25	W	34	26	(atl-SCT)	_		
2-14-47	W	58	48	(h)	_		
12-9-55	W	88	76	(c)	_		
2-11-67	L	80	82	(a)	2/-		
1-27-68	W	82	54	(c)	3/-		
1-14-69	W	101	70	(a)	2/-		
2-14-70	L	95	104	(c-NS)	10/-		
2-12-71	W	87	58	(c-NS)	11/-		
3-27-71	W	84	66	(msg-NIT)	13/-		
2-12-72	W	118	73	(c-NS)	13/-		
2-23-72	W	87	66	(h)	5/-		
2-9-73	W	107	72	(c-NS)	6/-		
2-9-74	W	112	70	(c-NS)	4/-		

2-8-75	W	111	81	(c-NS)	12/-
2-6-76	W	79	74	(c-NS)	4/-
2-4-77	W	98	74	(c-NS)	12/-
1-14-80	W	54	53	(g)	4/-
2-11-80	W	60	50	(a)	13/-
1-24-81	W	100	60	(h)	17/-
2-25-81	W	76	51	(ii) (a)	11/-
1-23-82	W	66	54	(a)	1/-
2-24-82	W	77	54	(h)	2/-
3-5-82	W	55	39	(g-ACC)	1/-
1-24-83	W	72	65	(g-ACC) (g)	1/-
1-29-83	W	85	73	(a)	3/-
1-28-84	W	73	61	(h)	1/-
2-29-84	W	69	56	(ii) (a)	1/-
1-27-85	L	62	66	(h)	8/16
2-27-85	Ĺ	62	67	(ii) (a)	8/10
3-10-85	Ĺ	54	57	(om-ACC)	6/9
1-25-86	W	85	77	(h)	1/4
2-4-86	W (ot)	78	77	(ii) (a)	1/2
1-24-87	W (OL)	92	55	(a) (h)	2/-
3-1-87	W	92	76		2/-
1-30-88	W	73	71	(a) (h)	3/-
3-2-88	W	97	80	. ,	6/13
1-28-89	W	92	85	(a) (h)	7/-
3-1-89	L	74	76	. ,	5/-
3-1-69	W	74 77	62	(a) (om-ACC)	9/-
2-1-90	L	75	102		25/13
2-1-90	W	81	79	(a) (h)	-/11
1-27-91	L	86	88	(h)	-/ I I 7/-
2-28-91	W	91	00 74	` '	7/- 4/-
2-20-91	W	86	76	(a)	11/20
3-4-92	W	79	75	(a) (h)	16/-
1-13-93	W	80	67	. ,	5/8
2-14-93	W	77	66	(h)	6/-
2-14-93 3-14-93	L	77 75	77	(a)	1/-
3-14-93 1-12-94	L	69	89	(c-ACC)	1/17
2-12-94	Ĺ	89	96	(a)	1/-1/
1-11-95	W	86	75	(h) (h)	4/22
2-12-95	W	85	81	. ,	1/18
1-10-96		77	80	(a)	10/-
2-10-96	L L (at)	83	92	(a)	12/-
1-18-97	L (ot) W	73	50	(h)	22/-
2-15-97	W	72	68	(h) (a)	16/-
1-8-98	W	96	75	(a) (h)	1/-
2-8-98	W (2 ot)	107	100	. ,	2/-
12-22-98	VV (2 01) L	64	66	(a) (a)	2/- 7/-
1-31-99	W	75	66	(a) (h)	10/-
3-5-99	W	78	49	(c-ACC)	15/-
1-29-00	W	70	53	(a)	-
3-1-00	W (ot)	74	72	(h)	
1-2-01	W	84	70	(ii) (a)	13/-
2-3-01	W	82	69	(h)	4/-
3-10-01	W	70	63	(gd-ACC)	6/-
12-2-01	W	83	77	(gu-A00) (h)	- O/-
2-2-02	L	74	86	(a)	
1-29-03	Ĺ	68	88	(a)	_
3-1-03	W	67	66	(h)	
1-11-04	W	103	88	(h)	12/8
2-10-04	Ĺ	77	88	(ii) (a)	14/15
3-12-04	Ĺ	82	83	(g-ACC)	16/14
1-12-05	W	91	69	(g-ACC) (h)	13/8
3-12-05	L	75	78	(mci-ACC)	2/-
2-15-06	W	82	75	(h)	23/-
1-20-07	W	77	61	(h)	4/-
3-1-07	Ĺ	77	84	(a)	8/-
-			-	` '	

<u>UNC-Georgia Tech Series Notes</u> UNC at Smith Center: 19-3

UNC at Alexander Memorial Coliseum: 11-10

UNC at home: 24-4

UNC on the road: 17-11 UNC at neutral sites: 17-5

Dean Smith vs. Georgia Tech: 40-13 Bill Guthridge vs. Georgia Tech: 6-1 Matt Doherty vs. Georgia Tech: 5-2 Roy Williams vs. Georgia Tech: 4-4

UNC by Decades: **20s**: 1-0

70s: 9-1 **40s**: 1-0 **80s**: 19-4 **50s:** 1-0 **90s:** 14-8 **60s**: 2-1 **00s:** 11-6

UNC in Overtime: 3-1

UNC Biggest Win: 45 (118-73, 1971-72)
UNC Biggest Loss: 27 (75-102, 1989-90) **UNC Most Points:** 118 (1971-72)

IONA							
Tar Heels	Won 2	Lost 1					
Date	W-L	NC	IC	site	rank		
12-27-83	W	74	61	(msg)	1/-		
11-26-85	W	110	67	(h)	2/-		
12-27-02	L	56	65	(msg)	22/-		
KENT STATE							
Tar Heels	Won 2	Lost 0					
Year	W-L	NC	KSU	site	rank		
12-6-67	W	107	83	(h)	5/-		

59 (h)

		KE	NTUC	KY	
Tar Heels	Won 19	Lost	10		
Date	W-L	NC	UK	site	rank
2-29-24	W	41	20	(atl-SCT	_
1-4-29	W	26	15	(a)	_
2-27-32	W	43	42	(r-SCTm)	_
1-9-50	L	44	86	(a)	_
12-18-59	L	70	76	(a-lex)	-/13
12-19-60	L	65	70	(g)	5/20
12-17-62	W	68	66	(a)	_
12-9-63	L	80	100	(a)	-/9
12-7-64	W	82	67	(c)	13/11
12-13-66	W	64	55	(a)	8/4
12-12-67	W	84	77	(g)	5/4
12-7-68	W	87	77	(a)	2/3
12-8-69	L	87	94	(c)	7/2
12-11-72	W	78	70	(lv)	13/8
12-10-73	W	101	84	(g)	5/10
12-9-74	L	78	90	(lv)	9/15
12-8-75	W	90	77	(c)	4/7
3-19-77	W	79	72	(cfh-NCAAe)	5/13
12-26-81	W	82	69	(bba)	1/2
12-27-89	W	121	110	(lv)	24/-
12-10-90	W	84	81	(h)	10/25
3-25-95	W	74	61	(bir-NCAAse)	4/2
12-2-00	L	76	93	(h)	6/-
12-8-01	L	59	79	(a)	-/11
12-7-02	L	81	98	(h)	12/18
1-3-04	L	56	61	(a)	9/8
12-4-04	W	91	78	(h)	9/8
12-3-05	W	83	79	(a)	-/10
12-2-06	W	75	63	(h)	7/-

Tar Heels	Won 7	Lost 3			
Year	W-L	NC	UL	site	rank
1-23-29	L	19	27	(a)	_
3-25-72	W	105	91	(LA-FF)	2/4
12-30-72	W	89	86	(hon)	11/-
2-27-77	W	96	89	(c)	9/10
12-29-80	W	86	64	(LA)	6/-
3-20-86	L	79	94	(s-NCAAw)	8/7
3-23-97	W	97	74	(cd-NCAAe)	4/25
12-3-97	W	81	72	(UC, Great 8)	3/-
12-17-98	W	77	72	(h)	7/-
12-23-99	L	80	97	(a)	6/-

			RYLA	ND	
Tar Heels	Won 11	3 Lost	54		
Date	W-L	NC	UM	site	rank
2-5-24	W	26	20	(a)	_
1-31-25	W	21	16	(a)	_
2-9-26	L	22	23	(a)	_
2-7-27	L	20	28	(a)	_
2-8-27	W	32	23	(a)	_
2-19-27	L	19	23	(h)	_
2-8-29	W	28	22	(a)	_
2-8-30	L	33	36	(a)	_
2-19-30	L	22	29	(h)	_
2-10-31	L	31	33	(a)	_
2-28-31	L	18	19	(atl-SCT)	_
2-6-32	L	25	26	(a)	_
2-19-32	W	32	26	(h)	_
2-3-33	L	29	42	(a)	_
1-30-34	W	28	24	(a)	_
1-18-35	W	39	31	(a)	_
1-25-36	W	44	32	(a)	_
1-29-37	W	41	24	(h)	_
2-6-37	W	44	35	(a)	_
1-28-38	W	43	24	(h)	_
1-20-39	L	32	34	(a)	_
2-3-39	L	41	66	(h)	_
1-24-41	W	55	36	(a)	_
2-3-41	W	44	29	(h)	





8 Series vs. 2007-08 Opponents







2 20 42	W	34	20	(0)	
2-20-42			30	(a)	_
1-1-43	L	40	47	(a)	_
2-16-43	L	31	40	(h)	_
1-5-45	W	53	28	(h)	_
1-7-46	W	64	28	(h)	_
2-8-46	W	33	31	(a)	_
2-28-46	W	54	27	(r-SCTm)	_
1-4-47	W	58	42	(h)	_
1-24-47	L	57	61	(a)	_
1-3-48	W	70	46	(h)	_
2-13-48	W	51	47	(a)	
1-3-49	W	55	47	(h)	_
2-11-49	W	66	52	(a)	_
3-3-49	W	79	61	(d-SCT)	_
1-2-50	W	55	53	(h)	_ _ _
2-3-50	W	69	56	(a)	_
1-2-51	L	59	67	(h)	_
1-20-51	L	55	56	(a)	_
1-3-52	W	51	47	(h)	_
1-18-52	L	51	71	(a)	
1-3-53	W	59	49	(h)	_
1-17-53	L	66	68	(a)	_
12-18-54	L	60	70	(h)	_
2-12-55	L	61	63	(a)	-/11
12-17-55	W	68	62	(a)	16/-
1-16-56	W	64	55	(h)	9/-
12-17-56	W	70	61	(h)	6/-
2-5-57	W (2ot)	65	61	(a)	1/-
1-11-58	L `´	61	74	(a)	3/11
2-22-58	W	66	59	(h)	16/14
3-8-58	L	74	86	(r-ACC)	13/17
2-4-59	W	64	57	(h)	2/-
2-21-59	L	51	69	(a)	1/-
2-3-60	W	75	66	(a)	17/-
2-23-60	W	81	64	(h)	_
12-29-60	W	81	57	(rd)	11/-
1-16-61	W	58	52	(a)	7/-
2-2-61	W	63	56	(h)	5/-
2-6-62	L	62	79	(a)	_
2-19-62	W	70	67	(h)	_
1-14-63	W	78	56	(a)	10/-
2-7-63	W	82	68	(h)	_
1-13-64	W	97	88	(h)	_
2-18-64	L	64	74	(a)	_
1-4-65	L	68	76	(a)	_ _ _
1-30-65	L	81	90	(h)	_
1-3-66	W	67	52	(h)	_
2-5-66	Ĺ	66	77	(a)	_
3-3-66	W	77	70	(r-ACC)	_
2-4-67	W	85	77	(h)	2/-
2-22-67	W	79	78	(a)	5/-
2-3-68	W	73	67	(a)	3/-
2-21-68	W	83	60	(h)	3/-
2-1-69	W	107	87	(h)	2/-
2-19-69	W	88	86	(a)	3/-
1-31-70	W	77	69	(a)	9/-
2-18-70	W	90	83	(h)	13/-
1-30-71	W	105	79	(h)	20/-
2-17-71	W	100	76	(a)	8/-
1-29-72	W	92	72	(h)	3/18
2-16-72	L (ot)	77	79	(a)	3/19
3-11-72	W	73	64	(g-ACC)	3/13
1-27-73	Ĺ	88	94	(a)	3/4
2-14-73	W	95	85	(h)	6/10
1-26-74	W	82	73	(h)	4/5
2-13-74	L	80	91	(a)	4/6
3-8-74	Ĺ	85	105	(g-ACC)	6/4
1-25-75	W	69	66	(a)	14/2
2-15-75	Ľ	74	96	(h)	11/3
1-25-76	W (ot)	95	93	(h)	5/2
2-11-76	W	81	69	(a)	3/4
1-22-77	W	71	68	(a)	4/13
2-9-77	W	97	70	(h)	14/-
1-21-78	W	85	71	(h)	5/-
2-8-78	W	66	64	(a)	7/-
1-20-79	W	54	53	(a)	2/19
2-7-79	W	76	67	(h)	6/-
3-2-79	W	102	79	(g-ACC)	7/-
1-20-80	Ĺ	86	92	(h)	9/16
2-7-80	L	69	70	(a)	11/7
1-7-81	W	75	66	(h)	16/8
2-15-81	W	76	63	(a)	10/19
3-7-81	W	61	60	(cc-ACC)	12/20
1-6-82	W	66	50	(a)	1/-
2-11-82	W	59	56	(h)	2/-
1-12-83	W	72	71	(h)	11/-
2-16-83	1	0/	106	(11)	2/

106 (a)

			-		
1-12-84	W	74	62	(a)	1/5
2-19-84	W	78	63	(h)	1/-
1-9-85	W	75	74	(h)	5/-
2-13-85	W	60	54	(a)	13/20
1-14-86	W	71	67	(a)	1/-
2-20-86	L (ot)	72	77	(h)	1/-
3-7-86	L	75	85	(g-ACC)	4/-
1-8-87	W	98	65	(h)	3/-
2-14-87	W	93	86	(a)	3/-
3-6-87	W	82	63	(cc-ACC)	2/-
1-14-88	W	71	65	(a)	2/-
2-20-88	W	74	73	(h)	5/-
3-12-88	W	74	64	(g-ACC)	9/-
1-11-89	W	88	72	(h)	8/-
2-19-89	W	86	75	(a)	8/-
3-11-89	W	88	58	(om-ACC)	9/-
1-10-90	L	88	98	(a)	_
2-17-90	L	76	80	(h)	_
1-9-91	W	105	73	(h)	5/-
2-16-91	W	87	75	(a)	8/-
1-13-92	W	96	76	(h)	8/-
3-1-92	L	80	82	(a)	10/-
1-9-93	W	101	73	(h)	6/-
2-9-93	W	77	63	(a)	6/-
3-12-93	W	102	66	(c-ACC)	1/-
1-8-94	W	75	70	(a)	2/-
2-10-94	W	95	89	(h)	1/-
1-7-95	W	100	90	(h)	1/7
2-7-95	L	73	86	(a)	1/8
3-11-95	W (ot)	97	92	(g-ACC)	4/10
1-6-96	W (ot)	88	86	(a)	16/-
2-6-96	L	78	84	(h)	12/-
1-8-97	L	75	85	(h)	13/19
2-22-97	W	93	81	(a)	12/14
1-14-98	L (ot)	83	89	(a)	1/-
2-14-98	W	85	67	(h)	1/24
3-7-98	W (ot)	83	73	(g-ACC)	4/20
1-13-99	L	76	89	(h)	9/5 12/7
2-13-99 3-6-99	L W	64 86	81 79	(a)	15/5
3-6-99 1-27-00	W	75	63	(c-ACC)	-/22
2-26-00	L	73	81	(h)	-/22 -/19
1-10-01	W	73 86	83	(a)	-/ 19 9/6
2-10-01	W	96	82	(a) (h)	1/13
1-9-02	L	79	112	1 1	-/4
2-10-02	Ĺ	77	92	(a)	-/ 4 -/3
1-22-03	Ĺ	66	81	(h) (h)	-/3 -/12
2-22-03	Ĺ	56	96	(ii) (a)	-/12 -/13
3-14-03	W	84	72	(g-ACC)-	-/13 -/14
1-14-04	L	84	90	(a)	9/-
2-15-04	W	97	86	(h)	14/-
1-8-05	W	109	75	(h)	3/22
2-27-05	W	85	83	(ii) (a)	2/-
2-27-03	W	77	62	(a)	<u></u>
2-26-06	W	81	57	(h)	21/-
2-25-07	Ľ	87	89	(a)	5/-
				V- /	
	UNC	-Marvl	and Se	eries Notes	
UNC at Si					

UNC at Smith Center: 14-7 UNC at Cole Field House: 29-19 UNC at ComCast Center: 2-3 UNC at home: 53-16 UNC on the road: 45-34 UNC at neutral sites: 15-4 Dean Smith vs. Maryland: 62-21 Bill Guthridge vs. Maryland: 4-4 Matt Doherty vs. Maryland: 3-4 Roy Williams vs. Maryland: 5-2 **UNC By Decades**:

20s: 4-3 **70s**: 18-5 **30s**: 7-8 **80s**: 20-5 **40s**: 13-3 **90s**: 15-9 **50s**: 10-9 **00s**: 9-7 **60s**: 17-5 UNC in Overtime: 5-3

UNC Biggest Win: 36 (64-28, 1945-46; 102-66, 1992-93) UNC Biggest Loss: 40 (56-96, 2002-03) UNC Most Points: 109 (2004-05)

	IVI	II.	•	4	IV	II.
Lost	2					

rank
_
_
1/-
25/-
7/-

	12-4-00 1-4-03 1-7-04 1-22-05 1-14-06 2-12-06 1-31-07	W L (ot) W W L W	67 61 89 87 70 80 105	45 64 64 67 81 70 64	(h) (a) (h) (h) (h) (a) (h)	14/- 12/- 6/- 20/- 23/- 3/-
--	---	---------------------------------	---	--	-----------------------------	--

UNC-Miami Series Notes

UNC at Smith Center: 6-1
UNC at Convocation Center: 1-1
UNC at home: 6-1

UNC on the road: 3-1 UNC at neutral sites: 1-0 Roy Williams vs. Miami: 4-1

UNC By Decades: 50s: 2-0 80s: 1-0 90s: 2-0 **00s**: 5-2 UNC in Overtime: 0-1

UNC Biggest Win: 55 (122-77, 1986-87) UNC Biggest Loss: 11 (70-81, 2005-06) **UNC Most Points: 122 (1986-87)**

NEVADA

Tar Heels	Won 2	Lost 0			
Year	W-L	NC	UN	site	rank
12-30-87	W	115	91	(a)	4/-
2-21-89	W	109	86	(h)	8/-

NICHOLLS STATE

(first meeting)

		UNC A	SHE	VILLE	
Tar Heels	Won 3	Lost 0			
Date	W-L	NC	Α	site	rank
12-31-94	W	95	77	(h)	1/-
12-28-95	W	66	49	(a)	11/-
12-28-05	W	89	47	(h)	23/-
12-16-06	\//	93	62	(h)	3/_

				,	
			STAT	E	
Tar Heels	Won 136				
Year	W-L	NC	NCS	site	rank
2-22-13	L	18	26	(a)	_
3-16-19	L	29 32	39 12	(a)	_
2-17-20	W	32 21	32	(h)	
3-6-20 2-19-21	L W	62	32 10	(a)	_
3-2-21	L VV	31	32	(h) (a)	_
1-13-22	W	30	17	(a)	_
2-6-22	W	49	19	(h)	
2-19-23	W	39	9	(a)	
2-21-23	W	45	26	(h)	
2-18-24	W	44	9	(h)	_
2-23-24	W	41	24	(a)	_
2-10-25	W	27	17	(a)	_
2-19-25	W	27	10	(h)	_
2-2-26	W	31	21	(h)	_
2-18-26	L	8	17	(a)	_
1-19-27	W	40	20	(h)	_
2-12-27	W	19	13	(a)	_
2-1-28	W	31	21	(a)	_
2-17-28	W	31	21	(h)	_
1-22-29	W	41	32	(h)	_
2-13-29	W	35	34	(a)	_
1-28-30	W	27	25	(a)	_
2-11-30	L	26	28	(h)	_
1-27-31	W	22	18	(h)	_
2-3-31	L	20	23	(a)	_
1-26-32	L	18	19	(a)	_
2-23-32	L	17	36	(h)	_
1-18-33	W	32	23	(h)	_
2-20-33	W	35	28	(a)	_
1-24-34	L	30	34	(a)	_
2-10-34 1-30-35	W	45 33	24 27	(h)	_
2-19-35	W	33 37	35	(h)	_
3-1-35	W	30	28	(a) (r-SCTm)	_
1-18-36	W	37	35	(h)	_
2-14-36	W	31	29	(ii) (a)	_
3-6-36	W	31	28	(r-SCTm)	
1-19-37	W	41	35	(a)	
2-1-37	W	34	31	(h)	_
1-25-38	W	39	31	(h)	
2-22-38	W	41	32	(a)	_
1-22-39	Ĺ	22	35	(a)	
0.47.00	-	40	05	(S)	

40 25

2-17-39





2-16-83



1-22-74

2-26-74

L

80 83 (h)

72 83 (a)





Series vs. 2007-08 Opponents 2007 | 08

1-13-40	W	52	41	(h)	_	1-4-75	L	67	82	(g-BF)	8/1
2-16-40	W	60	36	(a)	_	1-18-75	L (ot)	85	88	(a)	14/4
1-21-41	W	47	26	(a)	_	2-25-75	W	76	74	(h)	13/7
2-12-41	W	60	30	(h)	_ _ _	3-8-75	W	70	66	(g-ACC)	12/8
1-20-42	W	41	28	(h)	_	1-18-76	L	67	68	(h)	7/13
2-12-42	L	30	32	(a)		2-24-76	W	91	79	(a)	3/15
1-20-43	L	36	47	(a)		11-26-76	W	78	66	(g-BF)	3/15
2-9-43	W	45 52	36	(h)	_	1-19-77	L W	73	75 72	(a)	4/- 9/-
1-15-44	W		24	(h)	_	2-23-77	W	90 70	73 56	(h)	
1-26-44		42	27	(a)	_	3-4-77			56	(g-ACC)	6/-
1-26-45 2-12-45	W	61 43	46	(h)	_	12-3-77	W W	87	82	(g-BF)	2/- 5/-
	W	43 55	35	(a)	_	1-18-78		69 67	64 72	(h)	5/- 8/-
2-22-45 1-23-46	W	71	28 34	(r-SCTm)	_	2-23-78 1-17-79	L W	67 70	69	(a) (a)	o/- 2/14
2-11-46	W	55	44	(h) (a)	_	2-22-79	W	71	56	(a) (h)	4/-
2-11-40	L (ot)	46	48	(h)	_	11-30-79	W	97	84	(g-BF)	6/-
3-8-47	L (01)	48	50	(II) (d-SCT)	_	1-16-80	W	67	64	(g-BF) (h)	9/16
2-3-48	L	42	81	(a)	_	2-20-80	L	50	63	(ii) (a)	8/-
2-21-48	Ĺ	45	69	(h)		1-14-81	W	73	70	(h)	17/-
3-5-48	Ĺ	50	55	(d-SCT)		1-31-81	W	57	54	(a)	12/-
1-22-49	Ĺ	36	67	(a)		3-5-81	W	69	54	(cc-ACC)	12/-
2-19-49	Ĺ	39	79	(h)		1-13-82	W	61	41	(a)	1/12
3-4-49	Ĺ	40	43	(d-SCT)		1-30-82	W	58	44	(h)	2/17
1-21-50	Ĺ	57	61	(h)	_	3-6-82	W	58	46	(g-ACC)	1/-
2-21-50	L	44	70	(a)	_	1-19-83	W	99	81	(h)	3/-
1-27-51	Ĺ	58	71	(a)	_	2-19-83	Ĺ	63	70	(a)	3/-
2-17-51	Ĺ	53	68	(h)	_	3-12-83	L (ot)	84	91	(om-ACC)	5/-
12-28-51	L	51	58	(rd)	_	1-7-84	W	81	60	(a)	1/12
1-26-52	L	53	58	(h)	_	2-18-84	W	95	71	(h)	1/-
2-23-52	L	52	71	(a)	_	1-16-85	W	86	76	(h)	6/-
1-24-53	W	70	69	(a)	_	2-16-85	L	76	85	(a)	13/-
2-21-53	L	66	87	(h)	_	3-9-85	W	57	51	(om-ACC)	6/18
3-5-53	L	54	86	(r-SCTr)	_	1-4-86	W	90	79	(h)	1/-
1-19-54	L	77	84	(h)		2-23-86	L	65	76	(a)	1/20
2-24-54	L	48	57	(a)	_	1-18-87	W	96	78	(h)	3/-
3-4-54	L	51	52	(r-ACC)	-/18	2-5-87	W	96	79	(a)	3/-
12-28-54	L	44	47	(rd)	-/2	3-8-87	L	67	68	(cc-ACC)	2/-
1-18-55	W	84	80	(a)	-/2	1-24-88	W	77	73	(a)	2/20
2-22-55	L	75	79	(h)	-/6	2-11-88	W (ot)	75	73	(h)	6/16
12-31-55	L	60	82	(rd)	4/3	1-21-89	W	84	81	(h)	13/15
1-18-56	W	73	69	(h)	9/3	2-9-89	L	88	98	(a)	6/17
2-21-56	L	73	79	(a)	10/6	1-20-90	W	91	81	(a)	-/19
1-15-57	W	83	57	(a)	6/-	2-7-90	L	77	88	(h)	_
2-19-57	W	86	57	(h)	1/-	2-6-91	L	91	97	(a)	9/-
12-28-57	W	39	30	(rd)	4/13	2-7-91	W	92	70	(h)	9/-
1-15-58	L W	57 81	58	(h)	6/20	1-22-92 2-22-92	L	88 94	99 99	(a)	10/- 4/-
2-18-58 3-7-58	W	64	69 58	(a) (r-ACC)	11/9 13/14	1-7-93	L W	100	99 67	(h)	4/- 6/-
3-7-36 1-14-59	W	72	68	(a)	3/1	2-6-93	W	104	58	(a) (h)	6/-
2-18-59	W	74	67	(h)	1/6	1-5-94	W	88	58	(h)	2/-
3-7-59	Ĺ	56	80	(r-ACC)	5/10	2-5-94	W	77	64	(a)	2/-
1-13-60	W	62	51	(h)	16/-	1-4-95	Ĺ	70	80	(a)	1/-
2-17-60	W	66	62	(a)	19/-	2-4-95	W	82	63	(h)	2/-
1-18-61	W	97	66	(a)	6/-	1-4-96	W	96	72	(h)	16/-
2-15-61	W	62	56	(h)	7/-	2-3-96	Ĺ	75	78	(a)	8/-
1-17-62	W	66	56	(h)		1-15-97	W	59	56	(h)	22/-
2-14-62	Ĺ	57	85	(a)	_	2-12-97	W	45	44	(a)	16/-
1-16-63	W (ot)	67	65	(h)	_	3-9-97	W	64	54	(g-ACC)	5/-
2-12-63	w`´	68	63	(a)	_	1-21-98	W	74	60	(a)	2/-
1-15-64	W	79	71	(h)	_	2-21-98	L	72	86	(h)	1/-
2-22-64	L	49	51	(a)	_	3-6-98	W	73	46	(g-ACC)	4/-
1-13-65	L	62	65	(h)	_ _ _	1-16-99	W	59	56	(a)	9/-
2-17-65	W	69	68	(a)	_	2-17-99	W	62	53	(h)	14/-
1-13-66	W	83	75	(h)	_	1-8-00	W	83	75	(h)	14/-
2-15-66	L	77	87	(a)		2-9-00	W	70	62	(a)	_
1-11-67	W	79	78	(h)	5/-	1-28-01	W	60	52	(a)	5/-
2-14-67	W	77	60	(a)	2/-	2-28-01	W	76	63	(h)	4/-
3-9-67	W	56	53	(g-ACC)	4/-	1-23-02	L	59	77	(h)	_
1-10-68	W	68	66	(a)	3/-	2-24-02	L	76	98	(a)	_
2-12-68	W	96	84	(h)	3/-	1-26-03	L	78	86	(a)	_
3-9-68	W	87 83	50 63	(c-ACC)	5/- 2/-	2-25-03	L (ot) W	67 68	75 66	(h)	 12/-
1-8-69				(h)		1-28-04			66	(h)	
2-10-69 1-7-70	W	85 78	62 69	(a) (a)	2/- 4/10	2-29-04 2-3-05	W W	71 95	64 71	(a) (h)	12/14 2/-
2-9-70	W	76 88	86	(a) (h)	7/5	2-3-05	W	95 81	71	(ii) (a)	2/-
12-18-70	L	70	82	(II) (g-BF)	20/-	1-7-06	W	82	69	(h)	25/13
2-8-71	W	65	63	(g-BF) (a)	16/-	2-22-06	W	95	71	(a)	21/15
3-3-71	W	97	81	(h)	12/-	2-3-07	L	79	83	(a)	3/-
12-18-71	W	99	68	(II) (g-BF)	4/-	2-21-07	W	83	64	(h)	5/-
2-7-72	W	101	78	(g <i>D</i>) /	4/-	3-11-07	W	89	80	(tam-ACC)	8/-
2-29-72	Ĺ	84	85	(a)	5/-	-				/	
12-16-72	L	61	68	(g-BF)	11/6		UNC-	NC St	ate Se	ries Notes	
2-5-73	L	73	76	(a)	8/2	UNC at Sn					
2-27-73	L	78	82	(h)	6/2	UNC at Re			m : 29-	29	
1-4-74	L	77	78	(g-BF)	4/2	UNC at RE					
1-22-74	L	80	83	(h)	5/3	UNC at ho	me: 66-22	2			

5/3

6/1

UNC at RBC Center: 5-3 UNC at home: 66-22 UNC on the road: 53-44

UNC at neutral sites: 17-9 Dean Smith vs. NC State: 60-30 Bill Guthridge vs. NC State: 6-1
Matt Doherty vs. NC State: 2-4
Roy Williams vs. NC State: 8-1
UNC By Decades: **60s**: 18-4

10s: 0-2 **20s**: 17-3 **70s**: 17-13 **30s**: 16-6 **80s**: 20-8 40s: 13-10 90s: 15-7 **50s**: 10-18 **00s:** 12-5 UNC in Overtime: 2-4

UNC Biggest Win: 52 (62-10, 1920-21) UNC Biggest Loss: 40 (39-79, 1948-49) **UNC Most Points:** 104 (1992-93)

		ОНІ	O STA	ATE	
Tar Heels	Won 8	Lost 2			
Date	W-L	NC	osu	site	rank
1-2-29	L	30	43	(a)	_
3-23-46	W	60	57	(msg-NCAAe)	_
12-6-65	W	82	72	(a)	_
12-30-66	W	105	82	(c)	3/-
3-22-68	W	80	66	(la-FF)	4/-
3-25-83	W	64	51	(sy-NCAAe)	8/-
3-27-92	L	73	80	(ra-NCAAse)	18/3
12-22-92	W	84	64	(a)	5/-
12-18-93	W	81	68	(h)	2/-
11-29-06	W	98	89	(h)	7/3

		OLD L	оми	NON	
Tar Heels	Won 7	Lost 0			
Year	W-L	NC	ODU	site	rank
2-14-88	W	87	77	(a)	6/-
1-3-90	W	90	78	(h)	_
12-1-92	W	119	82	(h)	7/-
12-29-94	W	98	79	(a)	1/-
12-4-98	W	63	61	(c-FL)	3/-
11-24-02	W	67	59	(a)	_
11-22-03	W	90	64	(h)	9/-

		PENN	SIL	ANIA	
Tar Heels	Won 4	Lost 2			
Date	W-L	NC	UP	site	rank
1-24-48	W	52	46	(a)	_
12-31-52	L	62	70	(ral)	_
3-18-72	W	73	59	(mo-NCAAe)	2/3
3-11-79	L	71	72	(ral-NCAAe)	3/-
3-12-87	W	113	82	(c-NCAAe)	2/-
1-3-07	W	102	64	(h)	2/0
				. ,	

DENNSVI VANIA

Tar Heels	Won 8	Lost 1			
Date	W-L	NC	RU	site	rank
2-7-21	L	22	25	(a)	_
2-11-78	W	74	57	(msg)	7/-
2-14-80	W	73	70	(msg)	11/-
12-22-80	W	71	64	(c)	8/-
12-19-81	W	59	36	(msg)	1/-
1-5-83	W	86	69	(g)	18/-
12-7-85	W	114	71	(g)	1/-
11-20-02	W	71	67	(h)	_
12-28-06	W	87	48	(h)	2/-

SOUTH CAROLINA STATE

(first meeting)

VALPARAISO

(first meeting)

		VI	RGIN	IIA	
Tar Heels	Won 12	1 Los	t 48		
Date	W-L	NC	Va	site	rank
2-24-11	L	15	18	(h)	_
3-1-11	L	16	24	(a)	
2-10-13	L	19	30	(rnc)	_
2-9-14	L	27	67	(rnc)	_
3-4-14	L	23	56	(a)	_
2-8-15	L	29	30	(rnc)	_
2-18-15	L	26	43	(a)	_
2-7-16	L	25	29	(rch)	_
2-24-17	W	35	24	(lyn)	_
2-19-18	L	35	45	(a)	_
2-15-19	L	29	40	(a)	_
2-27-19	L	21	31	(rnc)	
2-8-20	L	26	39	(a)	_
2-27-20	L	31	37	(rnc)	_





History & Record Book Series vs. 2007-08 Opponents







rank

19/-3/-13/-4/-11/-4/-12/-

6/-4/-5/-3/-3/-5/-

20/-1/-4/-

2-1-	-21 W	28	26	(a)	_	1-7-78	W	76	61	(a)	2/13	UNC Bigg	est Loss	: 40 (2	7-67, 1	913-14)
2-26	6-21 W	43	12	(h)	_	2-18-78	W	71	54	(h)	11/-	UNC Most	Points:	110 (20	004-05)
2-20		29	31		_	1-6-79	W (2ot)	86	74	` '	3/-			(=-	,	,
1				(a)	_		, ,			(h)						
2-24	4-23 W	39	16	(h)	_	2-17-79	W	66	57	(a)	4/-			VIRG	INIA '	TECH
2-9-	-24 W	33	20	(a)	_	1-5-80	L	82	88	(a)	6/13	Tar Heels	Won 55	Lost 1	2	
2-21	1-25 W	26	15	(h)	_	2-16-80	W	68	51	(h)	11/-	Date	W-L	NC	VT	site
1				. ,						` '						
2-4-		47	16	(a)	_	1-10-81	L	57	63	(a)	16/10	2-16-12	L	28	37	(h)
2-27	7-26 W	25	23	(atl-SCT)	_	2-3-81	L (ot)	79	80	(h)	12/1	2-25-13	W	29	9	(h)
2-4-	-27 W	42	13	(h)	_	3-28-81	w` ´	78	65	(ph-FF)	6/5	2-8-16	L	27	44	(a)
													W			
1-23		37	21	(h)	_	1-9-82	W	65	60	(h)	1/2	2-13-17		31	23	(h)
2-6-	-28 W	26	22	(a)	_	2-3-82	L	58	74	(a)	2/3	2-28-17	L	22	30	(a)
1-29	9-29 W	28	20	(h)	_	3-7-82	W	47	45	(g-ACC)	1/3	2-19-19	L	14	37	(a)
1		40	25	. ,	_	1-15-83	W	101	95	,	11/2	2-20-19	L	22	28	
2-7-				(a)						(a)						(a)
2-7-	-30 W	40	37	(a)	_	2-10-83	W	64	63	(h)	1/3	2-26-25	W	23	13	(atl-SCT)
2-7-	-31 W	28	24	(a)	_	1-18-84	W	69	66	(h)	1/-	2-3-27	W	36	22	(h)
2-8-	-32 W (ot)	26	24	(a)	_	2-9-84	W	85	72	(a)	1/-	1-31-29	W	33	27	(h)
1	` '															` '
1-19		44	35	(h)	_	1-12-85	W	65	61	(a)	5/-	2-5-30	W	30	21	(a)
1-29	9-34 W	24	23	(a)	_	2-7-85	W	82	73	(h)	15/-	2-21-30	W	41	23	(h)
3-1-	-34 W	27	18	(r-SCTm)	_	1-30-86	L	73	86	(a)	1/-	1-23-31	L	28	31	(h)
1-15		36	20	(h)	_	2-26-86	W	85	79	(h)	3/-	2-5-31	W	30	24	(a)
1-13	3-36 W	38	25	(h)	_	1-14-87	W	95	80	(a)	3/-	1-15-32	W	38	26	(h)
1-24	4-36 L (ot)	30	33	(a)	_	2-8-87	W (ot)	74	73	(h)	3/-	2-5-32	W	31	20	(a)
1	` '						` '			` '						
3-5-		39	21	(r-SCTm)	_	3-7-87	W (2ot)	84	82	(cc-ACC)	2/-	1-13-33	W	58	26	(h)
1-26		33	15	(h)	_	1-16-88	W	87	62	(h)	2/-	2-24-33	W	32	27	(rm-SCT)
2-5-	-37 W	45	22	(a)	_	2-14-88	W	64	58	(a)	6/-	1-11-34	W	31	14	(a)
1-12		29	37	(a)	_	1-15-89	Ĺ	83	106	(a)	8/-	1-26-34	W	42	21	(h)
										` '						` '
2-13		48	37	(h)	_	2-12-89	W	85	67	(h)	6/-	1-12-35	W	29	9	(a)
2-5-	-40 L	25	44	(dan)	_	1-13-90	W	92	70	(h)	_	1-28-35	W	29	13	(h)
1-2-		45	50	(lyn)	_	2-14-90	Ľ	80	81	(a)	_	1-10-36	W	40	21	(a)
1-5-		36	39	(a)	_	3-9-90	L (ot)	85	92	(c-ACC)	_	1-28-36	W	34	26	(h)
1-13	3-45 W	42	35	(lyn)	_	1-12-91	W (2ot)	89	86	(a)	5/13	1-12-37	W	38	26	(a)
1-11		44	32	(a)	_	2-9-91	W	77	58	(h)	9/11	2-16-37	W	41	25	(h)
1										` '						
1-21		63	38	(h)	_	3-9-91	W	76	71	(c-ACC)	7/-	1-13-38	W	38	32	(a)
1-16	6-54 W	78	66	(h)	_	1-25-92	W	77	56	(h)	10/-	1-18-39	L	35	36	(h)
2-8-	-54 L	69	83	(a)	_	2-19-92	L	73	86	(a)	4/-	1-11-40	W	46	25	(ws)
		96	87				W	80	58				W	60	35	
1-11				(h)	_	1-20-93				(h)	3/17	1-31-41				(h)
2-11	1-55 L	73	98	(g)	_	2-21-93	W	78	58	(a)	3/23	1-15-43	W	38	35	(a)
1-10	0-56 W	101	65	(h)	5/-	3-13-93	W	74	56	(c-ACC)	1/-	1-22-44	W	42	29	(h)
2-11		83	72	(a)	12/-	1-19-94	Ĺ	77	81	(a)	4/-	2-25-44	W	39	24	(rm-SCT)
3-1-	-56 W	81	77	(r-ACC)	8/-	2-19-94	W	69	56	(h)	2/-	1-18-45	W	55	30	(a)
1-12	2-57 W	102	90	(h)	2/-	3-13-94	W	73	66	(c-ACC)	4/-	1-24-45	W	60	28	(h)
2-11	1-57 W	68	59	(a)	1/-	1-18-95	W	79	76	(h)	3/18	1-12-46	W	48	40	(a)
										` '						
1-9-		82	66	(h)	3/-	2-19-95	L	71	73	(a)	2/16	2-15-46	W	63	42	(h)
2-11	1-58 W	73	66	(a)	7/-	1-17-96	W	67	53	(a)	10/-	2-7-47	W	57	51	(h)
12-8	8-58 W	83	61	(h)	_	2-17-96	W	71	66	(h)	17/-	1-9-48	W	39	31	(a)
				. ,				63	75	` '			W		35	
2-25		68	69	(a)	3/-	1-11-97	L			(a)	13/-	1-26-48		68		(h)
1-16	6-60 W	78	57	(g)	16/-	2-8-97	W	81	57	(h)	20/-	3-4-48	W	61	40	(du-SCT)
2-25	5-60 W	97	58	(h)	_	3-7-97	W	78	68	(g-ACC)	5/-	1-8-49	W	56	48	(a)
1		84					W	81				1-24-49	W	78		
3-3-			63	(r-ACC)	16/-	1-10-98			73	(h)	1/-				59	(h)
12-6	6-60 W	81	47	(h)	_	2-11-98	W	60	45	(a)	1/-	12-5-49	L	48	62	(a)
1-14	4-61 W	92	70	(a)	7/-	1-21-99	W	71	47	(h)	10/-	1-27-50	W	66	53	(h)
12-2		80	46	(h)	_	2-20-99	W	67	66	(a)	14/-	1-18-64	L (2ot)	88	90	(h)
1				. ,						, ,						
1-13	3-62 W	100	71	(g)	_	1-18-00	L	85	87	(a)	20/-	2-12-66	L	75	81	(h)
1-19	9-63 W	86	81	(a)		2-20-00			90	(h)					78	(h)
	0-63 W	85	73			2-20-00	L	76	90	(11)	_	2-25-67	W	110		
				(n)	_											(h)
2-3-				(h)		1-24-01	W	88	81	(h)	5/13	12-2-67	W	89	76	(h)
2-24		89	76	(h)	_	1-24-01 2-25-01	W L	88 66	81 86	(h) (a)	5/13 2/9	12-2-67 2-10-68	W W	89 80	76 70	(a)
1-16	4-64 L	89 64		i. (1-24-01	W	88	81	(h)	5/13	12-2-67	W	89	76	1 (
			76	(h) (a)	_	1-24-01 2-25-01	W L	88 66	81 86	(h) (a) (h)	5/13 2/9	12-2-67 2-10-68 1-11-69	W W	89 80	76 70	(a) (h)
	6-65 W	64 87	76 79 80	(h) (a) (a)	_ _ _ _	1-24-01 2-25-01 1-12-02 2-12-02	W L L L	88 66 67 63	81 86 71 73	(h) (a) (h) (a)	5/13 2/9 -/7 -/10	12-2-67 2-10-68 1-11-69 2-25-70	W W W	89 80 99 98	76 70 77 70	(a) (h) (h)
2-23	6-65 W 3-65 W (2ot)	64 87 105	76 79 80 101	(h) (a) (a) (h)	_ _ _ _	1-24-01 2-25-01 1-12-02 2-12-02 1-11-03	W L L L	88 66 67 63 72	81 86 71 73 79	(h) (a) (h) (a) (a)	5/13 2/9 -/7 -/10	12-2-67 2-10-68 1-11-69 2-25-70 12-11-71	W W W W	89 80 99 98 93	76 70 77 70 60	(a) (h) (h) (h)
2-23 1-15	6-65 W 3-65 W (2ot) 5-66 L	64 87 105 69	76 79 80 101 70	(h) (a) (a) (h) (a)	- - - -	1-24-01 2-25-01 1-12-02 2-12-02 1-11-03 2-12-03	W L L L W	88 66 67 63 72 81	81 86 71 73 79 67	(h) (a) (h) (a) (a) (a) (h)	5/13 2/9 -/7 -/10 —	12-2-67 2-10-68 1-11-69 2-25-70 12-11-71 12-9-72	W W W W W	89 80 99 98 93 96	76 70 77 70 60 82	(a) (h) (h) (h) (ch)
2-23 1-15	6-65 W 3-65 W (2ot)	64 87 105	76 79 80 101	(h) (a) (a) (h)	_ _ _ _	1-24-01 2-25-01 1-12-02 2-12-02 1-11-03	W L L L	88 66 67 63 72	81 86 71 73 79	(h) (a) (h) (a) (a)	5/13 2/9 -/7 -/10	12-2-67 2-10-68 1-11-69 2-25-70 12-11-71	W W W W	89 80 99 98 93	76 70 77 70 60	(a) (h) (h) (h)
2-23 1-15 2-22	6-65 W 3-65 W (2ot) 5-66 L	64 87 105 69 81	76 79 80 101 70 79	(h) (a) (a) (h) (a) (h)	_ _ _ _ _	1-24-01 2-25-01 1-12-02 2-12-02 1-11-03 2-12-03 1-26-04	W L L L W W	88 66 67 63 72 81 96	81 86 71 73 79 67	(h) (a) (h) (a) (a) (h) (h)	5/13 2/9 -/7 -/10 7/-	12-2-67 2-10-68 1-11-69 2-25-70 12-11-71 12-9-72	W W W W W	89 80 99 98 93 96 83	76 70 77 70 60 82 78	(a) (h) (h) (h) (ch) (ch)
2-23 1-15 2-22 1-28	6-65 W 3-65 W (2ot) 5-66 L 2-66 W 8-67 W	64 87 105 69 81 103	76 79 80 101 70 79 76	(h) (a) (a) (h) (a) (h) (h) (h)	 2/-	1-24-01 2-25-01 1-12-02 2-12-02 1-11-03 2-12-03 1-26-04 2-24-04	W L L L W W	88 66 67 63 72 81 96 72	81 86 71 73 79 67 77	(h) (a) (h) (a) (a) (h) (h) (h) (h) (a)	5/13 2/9 -/7 -/10 7/- 12/-	12-2-67 2-10-68 1-11-69 2-25-70 12-11-71 12-9-72 12-20-73 2-17-75	W W W W W W	89 80 99 98 93 96 83 87	76 70 77 70 60 82 78 75	(a) (h) (h) (h) (ch) (ch) (a)
2-23 1-15 2-22 1-28 2-7-	6-65 W 3-65 W (2ot) 5-66 L 2-66 W 8-67 W	64 87 105 69 81 103 79	76 79 80 101 70 79 76 75	(h) (a) (a) (h) (a) (h) (h) (h) (h) (a)		1-24-01 2-25-01 1-12-02 2-12-02 1-11-03 2-12-03 1-26-04 2-24-04 1-29-05	W L L L W W L	88 66 67 63 72 81 96 72 110	81 86 71 73 79 67 77 74 76	(h) (a) (h) (a) (a) (h) (h) (h) (a) (a)	5/13 2/9 -/7 -/10 — — 7/- 12/- 3/-	12-2-67 2-10-68 1-11-69 2-25-70 12-11-71 12-9-72 12-20-73 2-17-75 12-6-75	W W W W W W W	89 80 99 98 93 96 83 87 88	76 70 77 70 60 82 78 75	(a) (h) (h) (h) (ch) (ch) (a) (h)
2-23 1-15 2-22 1-28 2-7-1 2-6-1	6-65 W 3-65 W (20t) 5-66 L 2-66 W 8-67 W -68 W	64 87 105 69 81 103 79 108	76 79 80 101 70 79 76 75 64	(h) (a) (a) (h) (a) (h) (h) (h) (h) (h)		1-24-01 2-25-01 1-12-02 2-12-02 1-11-03 2-12-03 1-26-04 2-24-04 1-29-05 2-16-05	W L L L W W L W	88 66 67 63 72 81 96 72 110 85	81 86 71 73 79 67 77 74 76 61	(h) (a) (h) (a) (a) (h) (h) (h) (a) (a) (h)	5/13 2/9 -/7 -/10 7/- 12/- 3/- 4/-	12-2-67 2-10-68 1-11-69 2-25-70 12-11-71 12-9-72 12-20-73 2-17-75 12-6-75 12-11-76	W W W W W W W W	89 80 99 98 93 96 83 87 88	76 70 77 70 60 82 78 75 75	(a) (h) (h) (ch) (ch) (a) (h) (m)
2-23 1-15 2-22 1-28 2-7-1 2-6-1	6-65 W 3-65 W (2ot) 5-66 L 2-66 W 8-67 W	64 87 105 69 81 103 79	76 79 80 101 70 79 76 75	(h) (a) (a) (h) (a) (h) (h) (h) (h) (a)		1-24-01 2-25-01 1-12-02 2-12-02 1-11-03 2-12-03 1-26-04 2-24-04 1-29-05	W L L L W W L	88 66 67 63 72 81 96 72 110	81 86 71 73 79 67 77 74 76	(h) (a) (h) (a) (a) (h) (h) (h) (a) (a)	5/13 2/9 -/7 -/10 — — 7/- 12/- 3/-	12-2-67 2-10-68 1-11-69 2-25-70 12-11-71 12-9-72 12-20-73 2-17-75 12-6-75	W W W W W W W	89 80 99 98 93 96 83 87 88	76 70 77 70 60 82 78 75	(a) (h) (h) (h) (ch) (ch) (a) (h)
2-23 1-15 2-22 1-28 2-7-1 2-6-1 2-24	6-65 W 3-65 W (20t) 5-66 L 2-66 W 8-67 W 6-68 W 4-68 W	64 87 105 69 81 103 79 108 92	76 79 80 101 70 79 76 75 64 74	(h) (a) (a) (h) (a) (h) (h) (h) (h) (a) (h) (a)		1-24-01 2-25-01 1-12-02 2-12-02 1-11-03 2-12-03 1-26-04 2-24-04 1-29-05 2-16-05 1-19-06	W L L L W W L W	88 66 67 63 72 81 96 72 110 85 68	81 86 71 73 79 67 77 74 76 61 72	(h) (a) (h) (a) (a) (h) (h) (h) (h) (a) (a)	5/13 2/9 -/7 -/10 7/- 12/- 3/- 4/- 24/-	12-2-67 2-10-68 1-11-69 2-25-70 12-11-71 12-9-72 12-20-73 2-17-75 12-6-75 12-11-76 2-4-78	W W W W W W W W W W W W W W W W W W W	89 80 99 98 93 96 83 87 88 81	76 70 77 70 60 82 78 75 75 77 88	(a) (h) (h) (ch) (ch) (a) (h) (m) (ch)
2-23 1-15 2-22 1-28 2-7-1 2-6-1 2-24 12-1	6-65 W 3-65 W (20t) 5-66 L 2-66 W 8-67 W 6-68 W 4-68 W 17-68 W	64 87 105 69 81 103 79 108 92 94	76 79 80 101 70 79 76 75 64 74 67	(h) (a) (a) (b) (a) (h) (a) (h) (a) (h) (a) (h) (a) (h)		1-24-01 2-25-01 1-12-02 2-12-02 1-11-03 2-12-03 1-26-04 2-24-04 1-29-05 2-16-05 1-19-06 3-1-06	W L L L W W L W W L	88 66 67 63 72 81 96 72 110 85 68 99	81 86 71 73 79 67 77 74 76 61 72 54	(h) (a) (h) (a) (a) (h) (h) (h) (a) (a) (h) (a) (h) (h)	5/13 2/9 -/7 -/10 7/- 12/- 3/- 4/- 24/- 13/-	12-2-67 2-10-68 1-11-69 2-25-70 12-11-71 12-9-72 12-20-73 2-17-75 12-6-75 12-11-76 2-4-78 2-3-79	W W W W W W W W W W W W W W W W W W W	89 80 99 98 93 96 83 87 88 81 101 92	76 70 77 70 60 82 78 75 75 77 88 80	(a) (h) (h) (ch) (ch) (a) (h) (m) (ch) (ch)
2-23 1-15 2-22 1-28 2-7- 2-6- 2-24 12-1 2-4-	6-65 W 3-65 W (20t) 5-66 L 2-66 W 8-67 W 6-67 W 4-68 W 417-68 W 4-69 W	64 87 105 69 81 103 79 108 92 94 99	76 79 80 101 70 79 76 75 64 74 67	(h) (a) (a) (h) (a) (h) (h) (a) (h) (a) (h) (a) (h) (a)		1-24-01 2-25-01 1-12-02 2-12-02 1-11-03 2-12-03 1-26-04 2-24-04 1-29-05 2-16-05 1-19-06 3-10-06	W L L L W W L W W L W	88 66 67 63 72 81 96 72 110 85 68 99 79	81 86 71 73 79 67 77 74 76 61 72 54 67	(h) (a) (b) (a) (a) (b) (b) (a) (a) (b) (a) (a) (b) (a) (b) (g-ACC)	5/13 2/9 -/7 -/10 7/- 12/- 3/- 4/- 24/- 13/- 10/-	12-2-67 2-10-68 1-11-69 2-25-70 12-11-71 12-9-72 12-20-73 2-17-75 12-6-75 12-11-76 2-4-78 2-3-79 12-9-92	W W W W W W W W W W W (ot)	89 80 99 98 93 96 83 87 88 81 101 92 78	76 70 77 70 60 82 78 75 75 77 88 80 62	(a) (h) (h) (ch) (ch) (a) (h) (m) (ch) (ch) (m)
2-23 1-15 2-22 1-28 2-7- 2-6- 2-24 12-1 2-4-	6-65 W 3-65 W (20t) 5-66 L 2-66 W 8-67 W 6-68 W 4-68 W 17-68 W	64 87 105 69 81 103 79 108 92 94	76 79 80 101 70 79 76 75 64 74 67	(h) (a) (a) (b) (a) (h) (a) (h) (a) (h) (a) (h) (a) (h)		1-24-01 2-25-01 1-12-02 2-12-02 1-11-03 2-12-03 1-26-04 2-24-04 1-29-05 2-16-05 1-19-06 3-1-06	W L L L W W L W W L	88 66 67 63 72 81 96 72 110 85 68 99	81 86 71 73 79 67 77 74 76 61 72 54	(h) (a) (h) (a) (a) (h) (h) (h) (a) (a) (h) (a) (h) (h)	5/13 2/9 -/7 -/10 7/- 12/- 3/- 4/- 24/- 13/-	12-2-67 2-10-68 1-11-69 2-25-70 12-11-71 12-9-72 12-20-73 2-17-75 12-6-75 12-11-76 2-4-78 2-3-79	W W W W W W W W W W W W W W W W W W W	89 80 99 98 93 96 83 87 88 81 101 92	76 70 77 70 60 82 78 75 75 77 88 80	(a) (h) (h) (ch) (ch) (a) (h) (m) (ch) (ch) (m)
2-23 1-15 2-22 1-28 2-7-1 2-6-1 2-24 12-1 2-4-1	6-65 W 3-65 W (20t) 5-66 L 2-66 W 8-67 W -67 W -68 W 4-68 W 17-68 W 669 W	64 87 105 69 81 103 79 108 92 94 99 80	76 79 80 101 70 79 76 75 64 74 67 76 76	(h) (a) (a) (h) (a) (h) (a) (h) (a) (h) (a) (h) (a) (a) (a)		1-24-01 2-25-01 1-12-02 2-12-02 1-11-03 2-12-03 1-26-04 2-24-04 1-29-05 2-16-05 1-19-06 3-10-06	W L L L W W L W W L W	88 66 67 63 72 81 96 72 110 85 68 99 79	81 86 71 73 79 67 77 74 76 61 72 54 67	(h) (a) (b) (a) (a) (b) (b) (a) (a) (b) (a) (a) (b) (a) (b) (g-ACC)	5/13 2/9 -/7 -/10 7/- 12/- 3/- 4/- 24/- 13/- 10/-	12-2-67 2-10-68 1-11-69 2-25-70 12-11-71 12-9-72 12-20-73 2-17-75 12-6-75 12-11-76 2-4-78 2-3-79 12-9-92 1-21-95	W W W W W W W W W W W W W W W W	89 80 99 98 93 96 83 87 88 81 101 92 78 87	76 70 77 70 60 82 78 75 75 77 88 80 62 76	(a) (h) (h) (ch) (ch) (a) (h) (m) (ch) (ch) (m) (ch) (gr)
2-23 1-15 2-22 1-28 2-7-1 2-6-1 2-24 12-1 2-4-1 2-3-	6-65 W 3-65 W (20t) 5-66 L 2-66 W 8-67 W 6-67 W 4-68 W 4-68 W 17-68 W 69 W 16-69 W	64 87 105 69 81 103 79 108 92 94 99 80 87	76 79 80 101 70 76 75 64 74 67 76 76 76 76	(h) (a) (a) (h) (a) (h) (h) (h) (a) (h) (a) (h) (a) (h) (a) (h) (a) (h)		1-24-01 2-25-01 1-12-02 2-12-02 1-11-03 2-12-03 1-26-04 2-24-04 1-29-05 2-16-05 1-19-06 3-10-06	W L L L W W L W W L W	88 66 67 63 72 81 96 72 110 85 68 99 79	81 86 71 73 79 67 77 74 76 61 72 54 67 69	(h) (a) (h) (a) (a) (h) (h) (a) (a) (h) (a) (a) (h) (g-ACC) (h)	5/13 2/9 -/7 -/10 7/- 12/- 3/- 4/- 24/- 13/- 10/-	12-2-67 2-10-68 1-11-69 2-25-70 12-11-71 12-9-72 12-20-73 2-17-75 12-6-75 12-11-76 2-4-78 2-3-79 12-9-92 1-21-95 12-6-97	W W W W W W W W W W W W W W W W W W W	89 80 99 98 93 96 83 87 88 81 101 92 78 87	76 70 77 70 60 82 78 75 77 88 80 62 76 57	(a) (h) (h) (ch) (ch) (a) (h) (m) (ch) (ch) (ch) (ch) (ch) (ch) (m) (ch)
2-23 1-15 2-22 1-28 2-7- 2-6- 2-24 12-1 2-4- 12-3 3-5-	6-65 W 3-65 W (2ot) 5-66 L 2-66 W 8-67 W 6-67 W 6-68 W 4-68 W 17-68 W 16-69 W 16-69 W 70 W -70 L	64 87 105 69 81 103 79 108 92 94 99 80 87 93	76 79 80 101 70 76 75 64 74 67 76 76 72 95	(h) (a) (a) (h) (a) (h) (h) (a) (h) (a) (h) (a) (h) (a) (h) (c-ACC)		1-24-01 2-25-01 1-12-02 2-12-02 1-11-03 2-12-03 1-26-04 2-24-04 1-29-05 2-16-05 1-19-06 3-1-06 3-10-06	W L L W W W L W W U W U W W U W W W W	88 66 67 63 72 81 96 72 110 85 68 99 79 79	81 86 71 73 79 67 77 74 76 61 72 54 67 69	(h) (a) (b) (a) (a) (b) (b) (a) (a) (b) (a) (a) (b) (a) (b) (g-ACC)	5/13 2/9 -/7 -/10 7/- 12/- 3/- 4/- 24/- 13/- 10/-	12-2-67 2-10-68 1-11-69 2-25-70 12-11-71 12-9-72 12-20-73 2-17-75 12-6-75 12-11-76 2-4-78 2-3-79 12-9-92 1-21-95 12-6-97 12-19-04	W W W W W W W W W W W W W W W W W W W	89 80 99 98 93 96 83 87 88 81 101 92 78 87 78 85	76 70 77 70 60 82 78 75 77 88 80 62 76 57 51	(a) (h) (h) (ch) (ch) (ch) (a) (h) (ch) (ch) (ch) (ch) (ch) (ch) (gr) (ch) (a)
2-23 1-15 2-22 1-28 2-7- 2-6- 2-24 12-1 2-4- 12-1 2-3- 3-5-	6-65 W 3-65 W (20t) 5-66 L 2-66 W 8-67 W 6-67 W 4-68 W 4-68 W 17-68 W 69 W 16-69 W	64 87 105 69 81 103 79 108 92 94 99 80 87	76 79 80 101 70 76 75 64 74 67 76 76 76 76	(h) (a) (a) (h) (a) (h) (h) (h) (a) (h) (a) (h) (a) (h) (a) (h) (a) (h)		1-24-01 2-25-01 1-12-02 2-12-02 1-11-03 2-12-03 1-26-04 2-24-04 1-29-05 2-16-05 1-19-06 3-10-06	W L L W W L W W U W U W U W W U W W W W	88 66 67 63 72 81 96 72 110 85 68 99 79 79	81 86 71 73 79 67 77 74 76 61 72 54 67 69	(h) (a) (h) (a) (a) (h) (h) (a) (a) (h) (a) (a) (h) (a) (h) (g-ACC) (h)	5/13 2/9 -/7 -/10 7/- 12/- 3/- 4/- 24/- 13/- 10/-	12-2-67 2-10-68 1-11-69 2-25-70 12-11-71 12-9-72 12-20-73 2-17-75 12-6-75 12-11-76 2-4-78 2-3-79 12-9-92 1-21-95 12-6-97	W W W W W W W W W W W W W W W W W W W	89 80 99 98 93 96 83 87 88 81 101 92 78 87	76 70 77 70 60 82 78 75 77 88 80 62 76 57	(a) (h) (h) (ch) (ch) (a) (h) (m) (ch) (ch) (ch) (ch) (ch) (ch) (m) (ch)
2-23 1-15 2-222 1-28 2-7- 2-6- 2-24 12-1 2-4- 12-1 2-3- 3-5- 12-1	6-65 W 3-65 W (20t) 3-65 W (20t) 2-66 W 8-67 W 6-67 W 4-68 W 4-68 W 417-68 W 6-69 W 16-69 W 7-70 W 7-70 L	64 87 105 69 81 103 79 108 92 94 99 80 87 93 80	76 79 80 101 70 79 76 75 64 74 67 76 76 72 95 75	(h) (a) (a) (h) (a) (h) (h) (a) (h) (a) (h) (a) (h) (a) (h) (c-ACC) (h)		1-24-01 2-25-01 1-12-02 2-12-02 1-11-03 2-12-03 1-26-04 2-24-04 1-29-05 2-16-05 1-19-06 3-10-06 1-10-07	W L L L W W L W W L W W L W U U W W U U M W W W W W W W W W W W W	88 66 67 63 72 81 96 72 110 85 68 99 79 79 -Virgi	81 86 71 73 79 67 77 74 76 61 72 54 67 69	(h) (a) (h) (a) (a) (h) (h) (a) (a) (h) (a) (a) (h) (a) (h) (g-ACC) (h)	5/13 2/9 -/7 -/10 7/- 12/- 3/- 4/- 24/- 13/- 10/-	12-2-67 2-10-68 1-11-69 2-25-70 12-11-71 12-9-72 12-20-73 2-17-75 12-6-75 12-11-76 2-4-78 2-3-79 12-9-92 1-21-95 12-6-97 12-19-04 1-10-06	W W W W W W W W W W W W W W W W W W W	89 80 99 98 93 96 83 87 88 81 101 92 78 87 78 85 64	76 70 77 70 60 82 78 75 75 77 88 80 62 76 57 51 61	(a) (h) (h) (ch) (ch) (a) (h) (m) (ch) (ch) (ch) (ch) (ch) (a) (a)
2-23 1-15 2-22 1-28 2-7- 2-6- 2-24 12-1 2-4- 12-1 2-3- 3-5- 12-1 2-27	6-65 W 3-65 W (20t) 3-65 W (20t) 5-66 L 2-66 W 8-67 W 6-67 W 4-68 W 4-68 W 4-69 W 16-69 W 16-69 W 7-70 L 15-70 W 7-71 W	64 87 105 69 81 103 79 108 92 94 99 80 87 93 80 75	76 79 80 101 70 79 76 75 64 74 67 76 76 72 95 75 74	(h) (a) (a) (h) (a) (h) (a) (h) (a) (h) (a) (h) (a) (b) (c-ACC) (h) (a)		1-24-01 2-25-01 1-12-02 2-12-02 1-11-03 2-12-03 1-26-04 2-24-04 1-29-05 2-16-05 1-19-06 3-10-06 1-10-07	W L L L W W W L W W W U U W W W N W W W W W W W W W W W	88 66 67 63 72 81 96 72 110 85 68 99 79 79 -Virgi	81 86 71 73 79 67 77 74 76 61 72 54 67 69	(h) (a) (h) (a) (a) (h) (h) (a) (a) (h) (a) (a) (h) (a) (h) (g-ACC) (h)	5/13 2/9 -/7 -/10 7/- 12/- 3/- 4/- 24/- 13/- 10/-	12-2-67 2-10-68 1-11-69 2-25-70 12-11-71 12-9-72 12-20-73 2-17-75 12-6-75 12-11-76 2-4-78 2-3-79 12-9-92 1-21-95 12-6-97 12-19-04 1-10-06 1-13-07	W W W W W W W W W W W W W W W W W W W	89 80 99 98 93 96 83 87 88 81 101 92 78 87 78 85 64 88	76 70 77 70 60 82 78 75 75 77 88 80 62 76 57 51 61 94	(a) (h) (h) (ch) (ch) (a) (h) (m) (ch) (ch) (gr) (ch) (gr) (ch) (a) (a) (a)
2-23 1-15 2-22 1-28 2-7- 2-6- 2-24 12-1 2-3- 3-5- 12-1 2-27 3-12	6-65 W 3-65 W (20t) 5-66 L 2-66 W 8-67 W 6-67 W 6-68 W 4-68 W 4-68 W 16-69 W 16-69 W 7-70 L 15-70 W 7-71 W 2-71 W	64 87 105 69 81 103 79 108 92 94 99 80 87 93 80 75 78	76 79 80 101 70 79 76 75 64 74 67 76 76 72 95 75 74 68	(h) (a) (a) (h) (a) (h) (a) (h) (a) (h) (a) (h) (a) (h) (c-ACC) (h) (a) (g-ACC)		1-24-01 2-25-01 1-12-02 2-12-02 1-11-03 2-12-03 1-26-04 2-24-04 1-29-05 2-16-05 1-19-06 3-10-06 3-10-07 UNC at ST UNC at UI UNC at ho	W L L L W W W L W W U C M W W D M M W W W W W W W W W W W W W W	88 66 67 63 72 81 96 72 110 85 68 99 79 79 79 	81 86 71 73 79 67 77 74 76 61 72 54 67 69	(h) (a) (h) (a) (a) (h) (h) (a) (a) (h) (a) (a) (h) (a) (h) (g-ACC) (h)	5/13 2/9 -/7 -/10 7/- 12/- 3/- 4/- 24/- 13/- 10/-	12-2-67 2-10-68 1-11-69 2-25-70 12-11-71 12-9-72 12-20-73 2-17-75 12-6-75 12-11-76 2-4-78 2-3-79 12-9-92 1-21-95 12-6-97 12-19-04 1-10-06	W W W W W W W W W W W W W W W W W W W	89 80 99 98 93 96 83 87 88 81 101 92 78 87 78 85 64	76 70 77 70 60 82 78 75 75 77 88 80 62 76 57 51 61	(a) (h) (h) (ch) (ch) (a) (h) (m) (ch) (ch) (ch) (ch) (ch) (a) (a)
2-23 1-15 2-22 1-28 2-7- 2-6- 2-24 12-1 2-3- 3-5- 12-1 2-27 3-12	6-65 W 3-65 W (20t) 3-65 W (20t) 5-66 L 2-66 W 8-67 W 6-67 W 4-68 W 4-68 W 4-69 W 16-69 W 16-69 W 7-70 L 15-70 W 7-71 W	64 87 105 69 81 103 79 108 92 94 99 80 87 93 80 75	76 79 80 101 70 79 76 75 64 74 67 76 76 72 95 75 74	(h) (a) (a) (h) (a) (h) (a) (h) (a) (h) (a) (h) (a) (b) (c-ACC) (h) (a)		1-24-01 2-25-01 1-12-02 2-12-02 1-11-03 2-12-03 1-26-04 2-24-04 1-29-05 2-16-05 1-19-06 3-10-06 1-10-07	W L L L W W W L W W U C M W W D M M W W W W W W W W W W W W W W	88 66 67 63 72 81 96 72 110 85 68 99 79 79 79 	81 86 71 73 79 67 77 74 76 61 72 54 67 69	(h) (a) (h) (a) (a) (h) (h) (a) (a) (h) (a) (a) (h) (a) (h) (g-ACC) (h)	5/13 2/9 -/7 -/10 7/- 12/- 3/- 4/- 24/- 13/- 10/-	12-2-67 2-10-68 1-11-69 2-25-70 12-11-71 12-9-72 12-20-73 2-17-75 12-6-75 12-11-76 2-4-78 2-3-79 12-9-92 1-21-95 12-6-97 12-19-04 1-10-06 1-13-07	W W W W W W W W W W W W W W W W W W W	89 80 99 98 93 96 83 87 88 81 101 92 78 87 78 85 64 88	76 70 77 70 60 82 78 75 75 77 88 80 62 76 57 51 61 94	(a) (h) (h) (ch) (ch) (a) (h) (m) (ch) (ch) (gr) (ch) (gr) (ch) (a) (a) (a)
2-23 1-15 2-22 1-28 2-7-1 2-6-1 2-24 12-1 2-3-3 3-5-1 12-1 2-27 3-12	6-65 W 3-65 W (2ot) 3-65 W (2ot) 5-66 L 2-66 W 8-67 W 6-67 W 6-68 W 4-68 W 17-68 W 17-69 W 16-69 W 16-69 W 17-70 L 15-70 W 7-71 W 2-71 W 5-72 W	64 87 105 69 81 103 79 108 92 94 99 80 87 93 80 75 78	76 79 80 101 70 79 76 75 64 74 67 76 76 72 95 75 74 68	(h) (a) (a) (h) (a) (h) (h) (a) (h) (a) (h) (a) (h) (a) (b) (c-ACC) (h) (a) (g-ACC) (a)		1-24-01 2-25-01 1-12-02 2-12-02 1-11-03 2-12-03 1-26-04 2-24-04 1-29-05 2-16-05 1-19-06 3-10-06 3-10-07 UNC at ST UNC at UI UNC at ho	W L L L W W W L W W W W T M W W W W W W W W W W W W W W	88 66 67 63 72 81 96 72 110 85 68 99 79 79 	81 86 71 73 79 67 77 74 76 61 72 54 67 69 nia Se	(h) (a) (h) (a) (a) (h) (h) (a) (a) (h) (a) (a) (h) (a) (h) (g-ACC) (h)	5/13 2/9 -/7 -/10 7/- 12/- 3/- 4/- 24/- 13/- 10/-	12-2-67 2-10-68 1-11-69 2-25-70 12-11-71 12-9-72 12-20-73 2-17-75 12-6-75 12-11-76 2-4-78 2-3-79 12-9-92 1-21-95 12-6-97 12-19-04 1-10-06 1-13-07	W W W W W W W (ot) W W W L L (ot)	89 80 99 98 93 96 83 87 88 81 101 92 78 87 78 85 64 88 80	76 70 77 70 60 82 78 75 75 77 88 80 62 76 57 61 94 81	(a) (h) (h) (ch) (ch) (a) (h) (ch) (ch) (ch) (ch) (ch) (ch) (gr) (ch) (a) (a) (a) (h)
2-23 1-15 2-22 1-28 2-7-1 2-6-1 12-1 2-4-1 12-1 2-3-3 3-5-1 12-1 2-27 3-15 2-26	6-65 W 3-65 W (20t) 3-65 W (20t) 2-66 W 8-67 W 6-67 W 4-68 W 4-68 W 417-68 W 4-69 W 16-69 W 7-70 U 15-70 W 7-71 W 2-71 W 6-72 W 6-72 W	64 87 105 69 81 103 79 108 92 94 99 80 87 93 80 75 78 85 91	76 79 80 101 70 79 76 75 64 74 67 76 72 95 75 74 68 79 78	(h) (a) (a) (h) (a) (h) (h) (a) (h) (a) (h) (a) (h) (a) (b) (c-ACC) (h) (a) (g-ACC) (a) (h)		1-24-01 2-25-01 1-12-02 2-12-03 1-11-03 2-12-03 1-26-04 2-24-04 1-29-05 2-16-05 1-19-06 3-10-06 1-10-07 UNC at UI UNC at UI UNC on the UNC of the	W L L L W W L W W W W U M W W W W W W W W W W W W W W	88 66 67 63 72 81 96 72 110 85 68 99 79 79 	81 86 71 73 79 67 77 74 76 61 72 54 67 69 mia Se 2 3-18	(h) (a) (h) (a) (a) (h) (h) (a) (a) (h) (a) (a) (h) (a) (h) (g-ACC) (h)	5/13 2/9 -/7 -/10 7/- 12/- 3/- 4/- 24/- 13/- 10/-	12-2-67 2-10-68 1-11-69 2-25-70 12-11-71 12-9-72 12-20-73 2-17-75 12-6-75 12-11-76 2-4-78 2-3-79 12-9-92 1-21-95 12-6-97 12-19-04 1-10-06 1-13-07 2-13-07	W W W W W W W W W W W W W W W W W W W	89 80 99 98 93 96 83 87 88 81 101 92 78 87 78 85 64 88 80	76 70 77 70 60 82 78 75 77 88 80 62 76 57 51 61 94 81	(a) (h) (h) (ch) (ch) (a) (h) (m) (ch) (ch) (gr) (ch) (gr) (ch) (a) (a) (a)
2-23 1-15 2-22 1-28 2-7- 2-6- 2-24 12-1 2-3- 3-5- 12-1 2-27 3-12 1-15 2-26 1-15	6-65 W 3-65 W (20t) 3-65 W (20t) 5-66 L 2-66 W 8-67 W 6-67 W 4-68 W 417-68 W 4-69 W 16-69 W 16-69 W 7-70 L 15-70 W 7-71 W 2-71 W 5-72 W 6-72 W	64 87 105 69 81 103 79 108 92 94 99 80 87 75 78 85 91 78	76 79 80 101 70 76 75 64 74 67 76 75 75 75 74 68 79 78 84	(h) (a) (a) (h) (a) (h) (a) (h) (a) (h) (a) (a) (h) (c-ACC) (h) (a) (g-ACC) (a) (h) (h)		1-24-01 2-25-01 1-12-02 2-12-02 1-11-03 2-12-03 1-26-04 2-24-04 1-29-05 2-16-05 1-19-06 3-10-06 1-10-07 UNC at SI UNC at hu UNC at he UNC at ne Dean Smi	W L L L W W L W W W W U M W W W W W W W W W W W W W W	88 66 67 63 72 81 96 72 110 85 68 99 79 79 	81 86 71 73 79 67 77 74 76 61 72 54 67 69 mia Se 2 3-18	(h) (a) (h) (a) (a) (h) (h) (a) (a) (h) (a) (a) (h) (a) (h) (g-ACC) (h)	5/13 2/9 -/7 -/10 7/- 12/- 3/- 4/- 24/- 13/- 10/-	12-2-67 2-10-68 1-11-69 2-25-70 12-11-71 12-9-72 12-20-73 2-17-75 12-6-75 12-11-76 2-4-78 2-3-79 12-9-92 1-21-95 12-6-97 12-19-04 1-10-06 1-13-07 2-13-07	W W W W W W W W W W W W W W W W W W W	89 80 99 98 93 96 83 87 88 81 101 92 78 87 78 85 64 88 80	76 70 77 70 60 82 78 75 77 88 80 62 76 51 61 94 81	(a) (h) (h) (ch) (ch) (a) (h) (ch) (ch) (ch) (ch) (ch) (ch) (gr) (ch) (a) (a) (a) (h)
2-23 1-15 2-22 1-28 2-7-1 2-6-1 2-4-1 12-1 2-3-3 3-5-1 12-1 2-27 3-12 1-15 2-26 1-25 2-26	6-65 W 3-65 W (20t) 3-65 W (20t) 5-66 L 2-66 W 8-67 W 6-67 W 4-68 W 4-68 W 4-69 W 16-69 W 16-69 W 7-70 L 15-70 U 15-70 W 7-71 W 2-71 W 2-71 W 5-72 W 6-72 W 5-73 L 4-73 W	64 87 105 69 81 103 79 108 92 94 99 80 87 93 80 75 78 85 91 78 76	76 79 80 101 70 76 75 64 74 67 76 76 72 95 75 74 68 84 68	(h) (a) (a) (h) (a) (h) (a) (h) (a) (h) (a) (h) (c-ACC) (h) (a) (g-ACC) (a) (h) (h) (h) (a)		1-24-01 2-25-01 1-12-02 2-12-03 1-26-04 2-24-04 1-29-05 2-16-05 1-19-06 3-10-06 1-10-07 UNC at Sr UNC at UI UNC at he UNC on th UNC at me Dean Smi Bill Guthr	W L L L W W W L W W W U M W W U M W W W W W W W W W W W	88 66 67 63 72 81 96 72 110 85 68 99 79 79 79 1-Virgi er: 20-31 s: 19 jinia:	81 86 71 73 79 67 77 74 76 61 72 54 67 69 mia Se 2 3-18	(h) (a) (h) (a) (a) (h) (h) (a) (a) (h) (a) (a) (h) (a) (h) (g-ACC) (h)	5/13 2/9 -/7 -/10 7/- 12/- 3/- 4/- 24/- 13/- 10/-	12-2-67 2-10-68 1-11-69 2-25-70 12-11-71 12-9-72 12-20-73 2-17-75 12-6-75 12-11-76 2-4-78 2-3-79 12-9-92 1-21-9-04 1-10-06 1-13-07 2-13-07 UNC at Sr UNC at Ca	W W W W W W W W W W W W W W W W W W W	89 80 99 98 93 96 83 87 88 81 101 92 78 85 64 88 80 'iriginia ter: 0-1	76 70 77 70 60 82 78 75 77 88 80 62 76 51 61 94 81	(a) (h) (h) (ch) (ch) (a) (h) (ch) (ch) (ch) (ch) (ch) (ch) (gr) (ch) (a) (a) (a) (h)
2-23 1-15 2-22 1-28 2-7-1 2-6-1 2-4-1 12-1 2-3-3 3-5-1 12-1 2-27 3-12 1-15 2-26 1-25 2-26	6-65 W 3-65 W (20t) 3-65 W (20t) 5-66 L 2-66 W 8-67 W 6-67 W 4-68 W 417-68 W 4-69 W 16-69 W 16-69 W 7-70 L 15-70 W 7-71 W 2-71 W 5-72 W 6-72 W	64 87 105 69 81 103 79 108 92 94 99 80 87 75 78 85 91 78	76 79 80 101 70 76 75 64 74 67 76 75 75 75 74 68 79 78 84	(h) (a) (a) (h) (a) (h) (a) (h) (a) (h) (a) (h) (c-ACC) (h) (a) (g-ACC) (a) (h) (h) (h) (a)		1-24-01 2-25-01 1-12-02 2-12-02 1-11-03 2-12-03 1-26-04 2-24-04 1-29-05 2-16-05 1-19-06 3-10-06 1-10-07 UNC at SI UNC at hu UNC at he UNC at ne Dean Smi	W L L L W W W L W W W U M W W U M W W W W W W W W W W W	88 66 67 63 72 81 96 72 110 85 68 99 79 79 79 1-Virgi er: 20-31 s: 19 jinia:	81 86 71 73 79 67 77 74 76 61 72 54 67 69 mia Se 2 3-18	(h) (a) (h) (a) (a) (h) (h) (a) (a) (h) (a) (a) (h) (a) (h) (g-ACC) (h)	5/13 2/9 -/7 -/10 7/- 12/- 3/- 4/- 24/- 13/- 10/-	12-2-67 2-10-68 1-11-69 2-25-70 12-11-71 12-9-72 12-20-73 2-17-75 12-6-75 12-11-76 2-4-78 2-3-79 12-9-92 1-21-95 12-6-97 12-19-04 1-10-06 1-13-07 2-13-07	W W W W W W W W W W W W W W W W W W W	89 80 99 98 93 96 83 87 88 81 101 92 78 85 64 88 80 'iriginia ter: 0-1	76 70 77 70 60 82 78 75 77 88 80 62 76 51 61 94 81	(a) (h) (h) (ch) (ch) (a) (h) (m) (ch) (ch) (ch) (ch) (ch) (gr) (ch) (a) (a) (a) (h)
2-23 1-15 2-22 1-28 2-7- 2-6- 2-24 12-1 2-4- 12-1 2-3- 3-5- 12-1 2-27 3-12 1-15 2-26 1-25 2-26	6-65 W 3-65 W (20t) 3-65 W (20t) 5-66 L 2-66 W 8-67 W 6-67 W 6-68 W 4-68 W 17-68 W 17-69 W 16-69 W 16-69 W 15-70 L 15-70 W 7-71 W 2-71 W 5-72 W 6-72 W 6-72 W 6-72 W 6-72 W 6-73 L 4-73 W 2-74 W	64 87 105 69 81 103 79 108 92 94 99 80 87 93 80 75 78 85 91 78 76 87	76 79 80 101 70 75 64 74 67 76 76 72 95 75 74 68 79 84 68 75	(h) (a) (a) (h) (a) (h) (a) (h) (a) (h) (a) (h) (a) (a) (h) (c-ACC) (h) (a) (g-ACC) (a) (h) (h) (a) (a) (a) (b) (code)	— — — — — — — — — — — — — — — — — — —	1-24-01 2-25-01 1-12-02 2-12-03 1-11-03 2-12-03 1-26-04 2-24-04 1-29-05 2-16-05 1-19-06 3-10-06 1-10-07 UNC at Si UNC at UNC at UNC at UNC at UNC at Inc.	W L L L W W L W W W UNC mith Cent niversity I ome: 62-5 te road: 4 utral site th vs. Vir didge vs. V	88 66 67 63 72 81 96 72 110 85 68 99 79 79 	81 86 71 73 79 67 77 74 76 61 72 54 67 69 nnia Se 2 3-18	(h) (a) (h) (a) (a) (h) (h) (a) (a) (h) (a) (a) (h) (g-ACC) (h)	5/13 2/9 -/7 -/10 7/- 12/- 3/- 4/- 24/- 13/- 10/-	12-2-67 2-10-68 1-11-69 2-25-70 12-11-71 12-9-72 12-20-73 2-17-75 12-6-75 12-11-76 2-4-78 2-3-79 12-9-92 1-21-95 12-6-97 12-19-04 1-10-06 1-13-07 UNC at Sr UNC at Ca	W W W W W W W W W W W W W Cot) W W W U DINC-V Inith Cent	89 80 99 98 93 96 83 87 78 85 64 88 80 ''irginia eleiseum'	76 70 77 70 60 82 78 75 77 88 80 62 76 51 61 94 81	(a) (h) (h) (ch) (ch) (a) (h) (m) (ch) (ch) (ch) (ch) (ch) (gr) (ch) (a) (a) (a) (h)
2-23 1-15 2-22 1-28 2-7-1 2-6-1 2-24-1 12-1 2-3-3 3-5-1 2-27 3-12 1-15 2-26 1-25 2-24 1-12 2-24-1 1-12 2-27 3-12 1-15 2-26 1-25 2-24 1-12 2-26 1-25 2-26 2-26 1-25 2-26 2-26 2-26 2-26 2-26 2-26 2-26 2	6-65 W 3-65 W (20t) 3-65 W (20t) 2-66 W 8-67 W 6-67 W 6-70 W 16-69 W 17-68 W 17-70 L 15-70 W 7-71 W 2-71 W 3-74 W	64 87 105 69 81 103 79 108 92 94 99 80 87 93 85 91 78 85 91 78 87 94	76 79 80 101 70 76 75 64 74 76 76 77 75 75 75 75 74 68 79 78 84 68 75 66 67 75 68 75 68 75 75 68 75 75 75 75 75 75 75 75 75 75 75 75 75	(h) (a) (a) (h) (a) (h) (a) (h) (a) (h) (a) (a) (h) (c-ACC) (h) (a) (g-ACC) (a) (h) (h) (a) (h) (a) (b) (c-ACC) (h) (a) (b) (c-ACC) (h) (c-ACC) (d) (h) (d) (d) (d) (d) (d) (d) (d) (d) (d) (d		1-24-01 2-25-01 1-12-02 2-12-02 1-11-03 2-12-03 1-26-04 2-24-04 1-29-05 2-16-05 1-19-06 3-10-06 1-10-07 UNC at UI UNC at UI UNC at ne Dean Smi Bill Guthr Matt Dohe Roy Willia	W L L L W W L W W W W W W W W W W W W W	88 66 67 63 72 81 96 72 110 85 68 99 79 79 	81 86 71 73 79 67 77 74 76 61 72 54 67 69 nnia Se 2 3-18	(h) (a) (h) (a) (a) (h) (h) (a) (a) (h) (a) (a) (h) (g-ACC) (h)	5/13 2/9 -/7 -/10 7/- 12/- 3/- 4/- 24/- 13/- 10/-	12-2-67 2-10-68 1-11-69 2-25-70 12-11-71 12-9-72 12-20-73 2-17-75 12-6-75 12-11-76 2-4-78 2-3-79 12-9-92 1-21-95 12-6-97 12-19-04 1-10-06 1-13-07 2-13-07 UNC at Sr UNC at Ca UNC at Ca UNC at Ca	W W W W W W W W W W W W W W U Cot) W W U L L (ot) U C U C C C C C C C C C C C C C C C C	89 80 99 98 93 96 83 87 88 81 101 92 78 85 64 88 80 'iriginia iter: 0-1	76 70 77 70 60 82 78 75 75 77 88 80 62 76 57 51 61 94 81	(a) (h) (h) (ch) (ch) (a) (h) (m) (ch) (ch) (ch) (ch) (ch) (gr) (ch) (a) (a) (a) (h)
2-23 1-15 2-22 1-28 2-7-1 2-6-1 2-24-1 12-1 2-3-3 3-5-1 12-1 2-27 3-12 1-15 2-26 1-25 2-24 1-12 2-24 1-15 2-24 1-15 2-24 1-15 2-24 1-15 2-24 1-15 2-24 1-15 2-24 1-15 2-24 1-15 2-24 1-15 2-24 1-15 2-24 1-15 2-24 1-15 2-24 1-15 2-24 1-15 2-24 1-15 2-24 1-15 2-24 1-15 2-24 1-25 1-25 1-25 1-25 1-25 1-25 1-25 1-25	6-65 W 3-65 W (20t) 3-65 W (20t) 2-66 W 8-67 W 6-68 W 4-68 W 4-68 W 4-69 W 16-69 W 7-70 L 15-70 W 7-71 W 2-71 W 5-72 W 5-73 L 4-73 W 2-74 W 3-74 W 2-74 W	64 87 105 69 81 103 79 108 89 94 99 80 75 78 85 91 78 87 67 87 87	76 79 80 101 79 76 75 76 76 76 77 76 77 78 84 68 75 78 84 61 70	(h) (a) (a) (h) (a) (h) (a) (h) (a) (h) (a) (a) (h) (c-ACC) (h) (a) (g-ACC) (a) (h) (h) (h) (h) (h) (h) (h) (h) (h) (h		1-24-01 2-25-01 1-12-02 2-12-03 1-11-03 2-12-03 1-26-04 1-29-05 2-16-05 1-19-06 3-10-06 1-10-07 UNC at SI UNC at LI UNC at he UNC at he	W L L L W W L W W W W W W W W W W W W W	88 66 67 72 81 96 72 110 85 68 99 79 79 1-Virgi er: 20-31 ss: 19- jinia: riginia rginia	81 86 71 73 79 67 77 74 76 61 72 54 66 67 69 nnia Se 2 3-18	(h) (a) (h) (a) (a) (h) (h) (a) (a) (h) (a) (a) (h) (g-ACC) (h)	5/13 2/9 -/7 -/10 7/- 12/- 3/- 4/- 24/- 13/- 10/-	12-2-67 2-10-68 1-11-69 2-25-70 12-11-71 12-9-72 12-20-73 2-17-75 12-6-75 12-11-76 2-4-78 2-3-79 12-9-92 1-21-95 12-6-97 12-19-04 1-10-06 1-13-07 2-13-07 UNC at Sr UNC at Ca UNC on the UNC of the Counce of the C	W W W W W W W W W W W W W W W U L L (ot) UNC-V nith Cent issell Co me: 25-6 ie road: 3 utral site	89 80 99 98 93 96 83 87 88 81 1001 92 78 85 64 88 80 firginia ter: 0-1 liseum 5 str: 17-5 ss: 13-1	76 70 77 70 60 82 78 75 75 77 88 80 62 76 57 51 61 94 81 81 a Tech	(a) (h) (h) (ch) (ch) (ch) (m) (ch) (ch) (m) (ch) (m) (gr) (ch) (a) (a) (a) (b) Series Notes
2-23 1-15 2-22 1-28 2-7-1 2-6-1 2-24-1 12-1 2-3-3 3-5-1 12-1 2-27 3-12 1-15 2-26 1-25 2-24 1-12 2-24 1-15 2-24 1-15 2-24 1-15 2-24 1-15 2-24 1-15 2-24 1-15 2-24 1-15 2-24 1-15 2-24 1-15 2-24 1-15 2-24 1-15 2-24 1-15 2-24 1-15 2-24 1-15 2-24 1-15 2-24 1-15 2-24 1-15 2-24 1-25 1-25 1-25 1-25 1-25 1-25 1-25 1-25	6-65 W 3-65 W (20t) 3-65 W (20t) 2-66 W 8-67 W 6-67 W 6-70 W 16-69 W 17-68 W 17-70 L 15-70 W 7-71 W 2-71 W 3-74 W	64 87 105 69 81 103 79 108 92 94 99 80 87 93 85 91 78 85 91 78 87 94	76 79 80 101 70 76 75 64 74 76 76 77 75 75 75 75 74 68 79 78 84 68 75 66 67 75 68 75 68 75 75 68 75 75 75 75 75 75 75 75 75 75 75 75 75	(h) (a) (a) (h) (a) (h) (a) (h) (a) (h) (a) (a) (h) (c-ACC) (h) (a) (g-ACC) (a) (h) (h) (a) (h) (a) (b) (c-ACC) (h) (a) (b) (c-ACC) (h) (c-ACC) (d) (h) (d) (d) (d) (d) (d) (d) (d) (d) (d) (d		1-24-01 2-25-01 1-12-02 2-12-02 1-11-03 2-12-03 1-26-04 2-24-04 1-29-05 2-16-05 1-19-06 3-10-06 1-10-07 UNC at UI UNC at UI UNC at ne Dean Smi Bill Guthr Matt Dohe Roy Willia	W L L L W W L W W W W W W W W W W W W W	88 66 67 72 81 96 72 110 85 68 99 79 79 1-Virgi er: 20-31 ss: 19- jinia: riginia rginia	81 86 71 73 79 67 77 74 76 61 72 54 67 69 nnia Se 2 3-18	(h) (a) (h) (a) (a) (h) (h) (a) (a) (h) (a) (a) (h) (g-ACC) (h)	5/13 2/9 -/7 -/10 7/- 12/- 3/- 4/- 24/- 13/- 10/-	12-2-67 2-10-68 1-11-69 2-25-70 12-11-71 12-9-72 12-20-73 2-17-75 12-6-75 12-11-76 2-4-78 2-3-79 12-9-92 1-21-95 12-6-97 12-19-04 1-10-06 1-13-07 2-13-07 UNC at Sr UNC at Ca UNC at Ca UNC at Ca	W W W W W W W W W W W W W W W U L L (ot) UNC-V nith Cent issell Co me: 25-6 ie road: 3 utral site	89 80 99 98 93 96 83 87 88 81 1001 92 78 85 64 88 80 firginia ter: 0-1 liseum 5 str: 17-5 ss: 13-1	76 70 77 70 60 82 78 75 75 77 88 80 62 76 57 51 61 94 81 81 a Tech	(a) (h) (h) (ch) (ch) (ch) (m) (ch) (ch) (m) (ch) (m) (gr) (ch) (a) (a) (a) (b) Series Notes
2-23 1-15 2-22 1-28 2-7- 2-6- 2-24 12-1 2-4- 12-1 2-3- 3-5- 12-1 2-27 3-12 1-15 2-26 1-25 2-24 1-12 2-23 1-25 2-24	6-65 W 3-65 W (20t) 3-65 W (20t) 5-66 L 2-66 W 8-67 W 6-68 W 4-68 W 4-68 W 4-69 W 17-68 W 7-70 L 15-70 W 7-70 L 15-70 W 2-71 W 2-71 W 2-71 W 2-71 W 2-72 W 3-74 W 3-74 W 2-75 L	64 87 105 69 81 103 79 108 89 94 99 80 75 78 85 91 78 87 67 87 87	76 79 80 101 79 76 75 76 76 76 77 76 77 78 84 68 75 78 84 61 70	(h) (a) (a) (h) (a) (h) (a) (h) (a) (h) (a) (a) (h) (c-ACC) (h) (a) (g-ACC) (a) (h) (h) (h) (h) (h) (a) (a)		1-24-01 2-25-01 1-12-02 2-12-03 1-16-04 2-24-04 1-29-05 2-16-05 1-19-06 3-1-06 3-10-06 1-10-07 UNC at Sir UNC at UI UNC at he UNC on the UNC at he Dean Smi Bill Guthr Matt Dohe Roy Willia UNC By E 10s: 1-11	W L L L W W L W W W W W W W W W W W W W	88 66 67 63 72 81 96 72 110 85 68 99 79 79 79 1-Virgi er: 20-4all: 2 0-31 s: 19-5 jinia: firgini rginia rginia	81 86 71 73 79 67 77 74 661 72 54 67 69 nia Se 2 3-18	(h) (a) (h) (a) (a) (h) (h) (a) (a) (h) (a) (a) (h) (g-ACC) (h)	5/13 2/9 -/7 -/10 7/- 12/- 3/- 4/- 24/- 13/- 10/-	12-2-67 2-10-68 1-11-69 2-25-70 12-11-71 12-9-72 12-20-73 2-17-75 12-6-75 12-11-76 2-4-78 2-3-79 12-9-92 1-21-9-04 1-10-06 1-13-07 2-13-07 UNC at Sr UNC at ho UNC at ho UNC at ho CON Willia	W W W W W W W W W W W W W W W W U L L (ot) UNC-V nith Cent assell Co ome: 25-6 e road: 1	89 80 99 98 93 96 83 87 88 81 1001 92 78 85 64 88 80 firginia ter: 0-1 liseum 5 str: 17-5 ss: 13-1	76 70 77 70 60 82 78 75 75 77 88 80 62 76 57 51 61 94 81 81 a Tech	(a) (h) (h) (ch) (ch) (ch) (m) (ch) (ch) (m) (ch) (m) (gr) (ch) (a) (a) (a) (b) Series Notes
2-23 1-15 2-22 1-28 2-7-1 2-6-1 2-4-1 12-1 2-3-5-12-1 2-27 3-15-2-26 1-25 2-24 1-15 2-23 1-15	6-65 W 3-65 W (20t) 3-65 W (20t) 5-66 L 2-66 W 8-67 W 6-67 W 6-68 W 4-68 W 17-68 W 6-69 W 16-69 W 15-70 W 7-70 L 15-70 W 2-71 W 2-71 W 2-71 W 2-71 W 2-74 W 3-74 W 2-75 W	64 87 105 69 81 103 79 108 92 94 99 80 87 93 80 87 75 77 85 91 87 94 85 95 85	76 79 80 101 79 76 64 74 67 76 72 95 75 74 68 79 78 84 68 75 61 70 65 82	(h) (a) (a) (h) (a) (h) (a) (h) (a) (h) (a) (h) (c-ACC) (h) (a) (g-ACC) (a) (h) (h) (a) (a) (h) (b) (a) (a) (a) (b) (a) (a) (a) (b) (a) (a) (a)	— — — — — — — — — — — — — — — — — — —	1-24-01 2-25-01 1-12-02 2-12-03 1-16-03 2-12-03 1-26-04 2-24-04 1-29-05 2-16-05 1-19-06 3-10-06 3-10-07 UNC at Un UNC at Un UNC at Un UNC at In UNC By ID	W L L L W W L W W W W W W W W W W W W W	88 66 67 72 81 96 72 110 85 68 99 79 79 79 14all: 2 0-31 Figinia: Figinia: Figinia: Figinia: Figinia:	81 86 71 73 79 67 77 74 66 61 72 54 67 69 mia Se 2 3-18 12 66-18 8: 4-2 2: 2-4 1: 6-2 20-2	(h) (a) (h) (a) (a) (h) (h) (a) (a) (h) (a) (a) (h) (g-ACC) (h)	5/13 2/9 -/7 -/10 7/- 12/- 3/- 4/- 24/- 13/- 10/-	12-2-67 2-10-68 1-11-69 2-25-70 12-11-71 12-9-72 12-20-73 2-17-75 12-6-75 12-11-76 2-4-78 2-3-79 12-9-92 1-21-95 12-6-97 12-19-04 1-10-06 1-13-07 2-13-07 UNC at Sr UNC at ho UNC on th UNC at ho UNC by D	W W W W W W W W W W W W W W W W U L L (ot) UNC-V nith Cent assell Co ome: 25-6 e road: 1	89 80 99 98 93 96 83 87 88 81 101 92 78 87 78 88 80 (irginia irginia	76 70 77 70 60 82 78 75 75 77 88 80 62 76 51 61 94 81 1: 2-1	(a) (h) (h) (ch) (ch) (ch) (m) (ch) (ch) (m) (ch) (m) (gr) (ch) (a) (a) (a) (b) Series Notes
2-23 1-15 2-22 1-28 2-7-1 2-6-1 2-4-1 12-1 2-3-3 3-5-5 12-1 2-27 3-12 2-26 1-25 2-24 1-15 2-23 1-22 2-23 1-22 2-22 1-10 2-21	6-65 W 3-65 W (20t) 3-65 W (20t) 5-66 L 2-66 W 8-67 W 6-67 W 6-70 W 6-69 W 6-69 W 6-69 W 7-70 L 15-70 W 7-71 W 2-71 W 5-72 W 6-72 W 6-72 W 6-72 W 6-72 W 6-72 W 6-74 W 3-74 W 2-75 W 0-76 W	64 87 105 69 81 103 79 108 92 94 99 80 75 78 85 91 78 85 91 78 85 91 76 62 85 73	76 79 80 101 79 76 64 74 67 76 76 72 95 75 74 68 87 79 78 84 87 61 70 65 65 82 71	(h) (a) (a) (h) (a) (h) (a) (h) (a) (h) (a) (a) (h) (c-ACC) (h) (a) (g-ACC) (a) (h) (h) (a) (a) (h) (a) (a) (h) (b) (a) (a) (h) (h) (a) (a) (b)		1-24-01 2-25-01 1-12-02 2-12-03 1-16-03 2-12-03 1-26-04 2-24-04 1-29-05 2-16-05 1-19-06 3-10-06 1-10-07 UNC at UI UNC at UI UNC at ne Dean Smi Bill Guthr Matt Dohe Roy Willia UNC By E 10s: 1-11 20s: 12-3 30s: 12-2	W L L L W W L W W W W W W W W W W W W W	88 66 67 63 72 81 99 72 110 85 68 99 79 79 8-Virgi er: 20-31 s: 19- jinia: rginia rginia rginia rginia 80s: 80s: 80s:	81 86 71 73 79 67 77 74 76 61 72 54 67 69 mia Se 2 3-18	(h) (a) (h) (a) (a) (h) (h) (a) (a) (h) (a) (a) (h) (g-ACC) (h)	5/13 2/9 -/7 -/10 7/- 12/- 3/- 4/- 24/- 13/- 10/-	12-2-67 2-10-68 1-11-69 2-25-70 12-11-71 12-9-72 12-20-73 2-17-75 12-6-75 12-11-76 2-4-78 2-3-79 12-9-92 1-21-95 12-6-97 12-19-04 1-10-06 1-13-07 2-13-07 UNC at Sr UNC at Ca UNC at he UNC on th UNC at ne Roy Willia UNC By D 10s: 2-5	W W W W W W W W W W W W W W W W U L L (ot) UNC-V nith Cent assell Co ome: 25-6 e road: 1	89 80 99 98 93 96 83 87 88 81 101 92 78 85 64 88 80 'irginia' irginia'	76 70 77 70 60 82 78 75 75 77 88 80 62 76 57 51 61 94 81 1: 2-1	(a) (h) (h) (ch) (ch) (ch) (m) (ch) (ch) (m) (ch) (m) (gr) (ch) (a) (a) (a) (b) Series Notes
2-23 1-15 2-22 1-28 2-7-1 2-6-1 2-4-1 12-1 2-3- 3-5- 12-1 2-27 3-12 1-15 2-26 1-25 2-24 1-11 2-22 1-15 2-22 1-10 3-6-1	6-65 W 3-65 W (20t) 3-65 W (20t) 5-66 L 2-66 W 8-67 W 6-67 W 4-68 W 4-68 W 4-68 W 4-69 W 6-69 W 7-70 L 15-70 W 7-71 W 2-71 W 5-72 W 6-72 W 5-73 L 4-73 W 2-74 W 2-75 W 2-75 W 6-76 W 1-76 W	64 87 105 69 81 103 79 94 98 80 87 93 88 75 78 85 62 85 62 85 62 85	76 79 80 101 70 79 76 64 74 67 76 76 72 95 74 68 79 78 84 68 75 61 70 65 82 71 67	(h) (a) (a) (h) (a) (h) (a) (h) (a) (h) (a) (a) (h) (c-ACC) (h) (a) (g-ACC) (a) (h) (h) (a) (a) (b) (h) (c-ACC) (a) (b) (c-ACC) (a) (c-ACC) (a) (c-ACC)		1-24-01 2-25-01 1-12-02 2-12-03 1-11-03 2-12-03 1-26-04 2-24-04 1-29-05 2-16-05 1-19-06 3-1-06 3-1-06 3-10-06 1-10-07 UNC at SI UNC at UI UNC at ne UNC at n	W L L L W W L W W W W W W W W W W W W W	88 66 67 63 72 81 96 72 110 85 68 99 79 79 	81 86 71 73 79 67 77 74 76 61 72 54 66 67 69 nnia Se 2 3-18	(h) (a) (h) (a) (a) (h) (h) (a) (a) (h) (a) (a) (h) (g-ACC) (h)	5/13 2/9 -/7 -/10 7/- 12/- 3/- 4/- 24/- 13/- 10/-	12-2-67 2-10-68 1-11-69 2-25-70 12-11-71 12-9-72 12-20-73 2-17-75 12-6-75 12-11-76 2-4-78 2-3-79 12-9-92 1-21-95 12-6-97 12-19-04 1-10-06 1-13-07 2-13-07 UNC at Sr UNC at Ca UNC on the UNC on the UNC on the UNC at nee Roy Willia UNC By D 10s: 2-5 20s: 3-0	W W W W W W W W W W W W W W W W U L L (ot) UNC-V nith Cent assell Co ome: 25-6 e road: 1	89 80 99 98 93 96 83 87 78 88 81 100 17 78 85 64 88 80 21 81 81 81 81 81 81 81 81 81 81 81 81 81	76 70 77 70 60 82 78 75 75 77 88 80 62 76 57 51 61 94 81 81 2-1 1: 2-1	(a) (h) (h) (ch) (ch) (ch) (m) (ch) (ch) (m) (ch) (m) (gr) (ch) (a) (a) (a) (b) Series Notes
2-23 1-15 2-22 1-28 2-7-1 2-6-1 2-4-1 12-1 2-3-3 3-5-5 12-1 2-27 3-12 2-26 1-25 2-24 1-15 2-23 1-22 2-23 1-22 2-22 1-10 2-21	6-65 W 3-65 W (20t) 3-65 W (20t) 5-66 L 2-66 W 8-67 W 6-67 W 4-68 W 4-68 W 4-68 W 4-69 W 6-69 W 7-70 L 15-70 W 7-71 W 2-71 W 5-72 W 6-72 W 5-73 L 4-73 W 2-74 W 2-75 W 2-75 W 6-76 W 1-76 W	64 87 105 69 81 103 79 108 92 94 99 80 75 78 85 91 78 85 91 78 85 91 76 62 85 73	76 79 80 101 79 76 64 74 67 76 76 72 95 75 74 68 87 79 78 84 87 61 70 65 65 82 71	(h) (a) (a) (h) (a) (h) (a) (h) (a) (h) (a) (a) (h) (c-ACC) (h) (a) (g-ACC) (a) (h) (h) (a) (a) (h) (a) (a) (h) (b) (a) (a) (h) (h) (a) (a) (b)		1-24-01 2-25-01 1-12-02 2-12-03 1-16-03 2-12-03 1-26-04 2-24-04 1-29-05 2-16-05 1-19-06 3-10-06 1-10-07 UNC at UI UNC at UI UNC at ne Dean Smi Bill Guthr Matt Dohe Roy Willia UNC By E 10s: 1-11 20s: 12-3 30s: 12-2	W L L L W W L W W W W W W W W W W W W W	88 66 67 63 72 81 99 72 110 85 68 99 79 79 8-Virgi er: 20-31 s: 19- jinia: rginia rginia rginia rginia 80s: 80s: 80s:	81 86 71 73 79 67 77 74 76 61 72 54 66 67 69 nnia Se 2 3-18	(h) (a) (h) (a) (a) (h) (h) (a) (a) (h) (a) (a) (h) (g-ACC) (h)	5/13 2/9 -/7 -/10 7/- 12/- 3/- 4/- 24/- 13/- 10/-	12-2-67 2-10-68 1-11-69 2-25-70 12-11-71 12-9-72 12-20-73 2-17-75 12-6-75 12-11-76 2-4-78 2-3-79 12-9-92 1-21-95 12-6-97 12-19-04 1-10-06 1-13-07 2-13-07 UNC at Sr UNC at Ca UNC at he UNC on th UNC at ne Roy Willia UNC By D 10s: 2-5	W W W W W W W W W W W W W W W W U L L (ot) UNC-V nith Cent assell Co ome: 25-6 e road: 1	89 80 99 98 93 96 83 87 88 81 101 92 78 85 64 88 80 'irginia' irginia'	76 70 77 70 60 82 78 75 75 77 88 80 62 76 57 51 61 94 81 81 2-1 1: 2-1	(a) (h) (h) (ch) (ch) (ch) (m) (ch) (ch) (m) (ch) (m) (gr) (ch) (a) (a) (a) (b) Series Notes
2-23 1-15 2-22 1-28 2-7-1 2-6-1 2-4-1 12-1 2-3-3 3-5-1 12-1 2-27 3-12 2-26 1-25 2-24 1-10 2-22 1-10 2-21 3-6-1 1-25	6-65 W 3-65 W (20t) 3-65 W (20t) 5-66 L 2-66 W 8-67 W 6-68 W 4-68 W 4-68 W 4-69 W 17-68 W 7-70 L 15-70 W 7-70 L 15-70 W 2-71 W 2-71 W 2-71 W 2-71 W 2-74 W 3-74 W 2-75 L 0-76 W 1-76 W 1-76 W 1-76 W	64 87 105 69 81 103 79 108 92 94 99 80 87 93 80 87 75 78 85 91 76 87 94 85 62 85 73 62 85 91	76 79 80 101 70 79 76 64 74 67 76 76 76 77 75 74 68 79 84 68 75 61 70 65 82 71 67 67	(h) (a) (a) (h) (a) (h) (a) (h) (a) (h) (a) (a) (h) (c-ACC) (h) (a) (g-ACC) (a) (h) (h) (h) (h) (a) (a) (h) (co-ACC) (h) (a) (a) (b) (co-ACC) (co-ACC) (h) (co-ACC) (h) (co-ACC) (h)		1-24-01 2-25-01 1-12-02 2-12-03 1-26-04 2-24-04 1-29-05 2-16-05 1-19-06 3-10-06 1-10-07 UNC at Sr UNC at UNC at the UNC	W L L L W W L W W W W W W W W W W W W W	88 66 67 63 72 81 96 72 110 85 68 99 79 79 79 inia: firginia rginia: fos: 70s: 80s: 90s: 00s:	81 86 71 73 79 67 77 74 76 61 72 54 66 67 69 nnia Se 2 3-18	(h) (a) (h) (a) (a) (h) (h) (a) (a) (h) (a) (a) (h) (g-ACC) (h)	5/13 2/9 -/7 -/10 7/- 12/- 3/- 4/- 24/- 13/- 10/-	12-2-67 2-10-68 1-11-69 2-25-70 12-11-71 12-9-72 12-20-73 2-17-75 12-6-75 12-11-76 2-4-78 2-3-79 12-9-92 1-21-9-04 1-10-06 1-13-07 2-13-07 UNC at Sr UNC at Ca UNC at ho UNC on th UNC on th UNC on th UNC at ne Roy Willia UNC By D 10s: 2-5 20s: 3-0 30s: 16-2	W W W W W W W W W W W W W W W W U L L (ot) UNC-V nith Cent assell Co ome: 25-6 e road: 1	89 80 99 98 93 96 83 87 88 81 100 92 78 85 64 88 80 'iriginia' iriginia' iriginia' 60s: 70s:	76 70 77 70 60 82 78 75 77 88 80 62 76 57 51 61 94 81 81 1: 2-1	(a) (h) (h) (ch) (ch) (ch) (m) (ch) (ch) (m) (ch) (m) (gr) (ch) (a) (a) (a) (b) Series Notes
2-23 1-15 2-22 1-28 2-7-1 2-6-1 2-4-1 12-1 2-3-5- 12-1 2-27 3-15- 2-26 1-25 2-24 1-15 2-23 1-15 2-23 1-22 2-23 1-22 2-23 1-28	6-65 W 3-65 W (20t) 3-65 W (20t) 5-66 L 2-66 W 8-67 W 6-67 W 6-68 W 4-68 W 17-68 W 6-69 W 16-69 W 16-69 W 7-70 L 15-70 W 7-71 W 2-71 W 5-72 W 6-72 W 5-72 W 6-72 W 5-72 W 6-72 W 6-75 L 0-76 W 1-76 W 1-76 W 1-76 W 1-77 W	64 87 105 69 81 103 79 92 94 99 80 87 93 80 87 75 77 88 85 91 85 62 85 73 62 85 73 62 85 73 66 86 87 87 88 87 88 88 88 88 88 88 88 88 88	76 79 80 101 79 76 64 74 67 76 72 95 75 74 68 79 78 84 68 75 61 70 65 82 71 67 67 64	(h) (a) (a) (h) (a) (h) (a) (h) (a) (h) (a) (h) (c-ACC) (h) (a) (g-ACC) (a) (h) (h) (a) (a) (h) (co-ACC) (a) (h) (h) (a) (a) (h) (b) (a) (a) (h) (co-ACC) (h) (a)		1-24-01 2-25-01 1-12-02 2-12-03 1-16-03 1-26-04 2-24-04 1-29-05 2-16-05 1-19-06 3-10-06 3-10-06 1-10-07 UNC at Sr UNC at Un UNC at he Dean Smi Bill Guthr Matt Dohe Roy Willia UNC By L 10s: 1-11 20s: 12-3 30s: 12-2 40s: 3-3 50s: 10-3 UNC in O	W L L L W W L W W W W W W W W W W W W W	88 66 67 63 72 81 96 72 110 85 68 99 79 79 2-Virgi er: 20-4all: 2 0-31 s: 19-jiniai figinia rginia rginia 60s: 70s: 80s: 90s: -	81 86 71 73 79 67 77 74 76 61 72 54 67 69 mia Se 2 3-18	(h) (a) (b) (a) (a) (a) (b) (a) (a) (b) (a) (a) (b) (c) (c) (d) (d) (d) (d) (d) (d) (d) (d) (d) (d	5/13 2/9 -/7 -/10 7/- 12/- 3/- 4/- 24/- 13/- 10/-	12-2-67 2-10-68 1-11-69 2-25-70 12-11-71 12-9-72 12-20-73 2-17-75 12-6-75 12-11-76 2-4-78 2-3-79 12-9-92 1-21-95 12-6-97 12-19-04 1-10-06 1-13-07 UNC at Sr UNC at Ca UNC at ho UNC on th UNC on th UNC at ne Roy Willia UNC By D 10s: 2-5 20s: 3-0 30s: 16-2 40s: 15-1	W W W W W W W W W W W W W W W W U L L (ot) UNC-V nith Cent assell Co ome: 25-6 e road: 1	89 80 99 98 93 96 83 87 78 88 81 100 17 78 85 64 88 80 21 81 81 81 81 81 81 81 81 81 81 81 81 81	76 70 77 70 60 82 78 75 77 88 80 62 76 57 51 61 94 81 81 1: 2-1	(a) (h) (h) (ch) (ch) (ch) (m) (ch) (ch) (m) (ch) (m) (gr) (ch) (a) (a) (a) (b) Series Notes
2-23 1-15 2-22 1-28 2-7-1 2-6-1 2-4-1 12-1 2-3-3 3-5-1 12-1 2-27 3-12 2-26 1-25 2-24 1-10 2-22 1-10 2-21 3-6-1 1-25	6-65 W 3-65 W (20t) 3-65 W (20t) 5-66 L 2-66 W 8-67 W 6-67 W 6-68 W 4-68 W 17-68 W 6-69 W 16-69 W 16-69 W 7-70 L 15-70 W 7-71 W 2-71 W 5-72 W 6-72 W 5-72 W 6-72 W 5-72 W 6-72 W 6-75 L 0-76 W 1-76 W 1-76 W 1-76 W 1-77 W	64 87 105 69 81 103 79 108 92 94 99 80 87 93 80 87 75 78 85 91 76 87 94 85 62 85 73 62 85 91	76 79 80 101 70 79 76 64 74 67 76 76 76 77 75 74 68 79 84 68 75 61 70 65 82 71 67 67	(h) (a) (a) (h) (a) (h) (a) (h) (a) (h) (a) (a) (h) (c-ACC) (h) (a) (g-ACC) (a) (h) (h) (h) (h) (a) (a) (h) (co-ACC) (h) (a) (a) (b) (co-ACC) (co-ACC) (h) (co-ACC) (h) (co-ACC) (h)		1-24-01 2-25-01 1-12-02 2-12-03 1-26-04 2-24-04 1-29-05 2-16-05 1-19-06 3-10-06 1-10-07 UNC at Sr UNC at UNC at the UNC	W L L L W W L W W W W W W W W W W W W W	88 66 67 63 72 81 96 72 110 85 68 99 79 79 2-Virgi er: 20-4all: 2 0-31 s: 19-jiniai figinia rginia rginia 60s: 70s: 80s: 90s: -	81 86 71 73 79 67 77 74 76 61 72 54 67 69 mia Se 2 3-18	(h) (a) (b) (a) (a) (a) (b) (a) (a) (b) (a) (a) (b) (c) (c) (d) (d) (d) (d) (d) (d) (d) (d) (d) (d	5/13 2/9 -/7 -/10 7/- 12/- 3/- 4/- 24/- 13/- 10/-	12-2-67 2-10-68 1-11-69 2-25-70 12-11-71 12-9-72 12-20-73 2-17-75 12-6-75 12-11-76 2-4-78 2-3-79 12-9-92 1-21-9-04 1-10-06 1-13-07 2-13-07 UNC at Sr UNC at Ca UNC at ho UNC on th UNC on th UNC on th UNC at ne Roy Willia UNC By D 10s: 2-5 20s: 3-0 30s: 16-2	W W W W W W W W W W W W W W W W U L L (ot) UNC-V nith Cent assell Co ome: 25-6 e road: 1	89 80 99 98 93 96 83 87 88 81 100 92 78 85 64 88 80 'iriginia' iriginia' iriginia' 60s: 70s:	76 70 77 70 60 82 78 75 77 88 80 62 76 57 51 61 94 81 81 1: 2-1	(a) (h) (h) (ch) (ch) (ch) (m) (ch) (ch) (m) (ch) (m) (gr) (ch) (a) (a) (a) (b) Series Notes



NCAA CHAMPS 194









UNC in Overtime: 1-1 UNC Biggest Win: 33 (68-35, 1947-48; 93-60, 1971-72) UNC Biggest Loss: 23 (14-37, 1918-19) UNC Most Points: 110 (1966-67)

|--|

		WAK	E FOI	REST	
Tar Heels	Won 15			_	
Year	W-L	NC	WF	site	rank
2-3-11 2-18-11	W L	31 16	28 38	(h)	_
2-16-11	W	18	36 15	(a) (rnc)	_ _ _
2-15-13	L (ot)	21	22	(a)	_
3-4-13	W	19	15	(h)	
2-6-14	W	28	24	(h)	_
2-13-14	L	30	39	(a)	_
2-23-14	L	29	32	(rnc)	_
1-16-15	W	32	20	(rnc)	_
2-2-15 2-11-15	L L	23 25	26 30	(h)	_
1-15-16	L	22	27	(a) (rnc)	_
2-26-19	W	36	17	(a)	_
1-19-22	W	32	28	(a)	_
2-14-22	W	42	27	(h)	_
1-19-23	W	38	26	(h)	_
2-5-23	W	25	23	(a)	_
1-26-24	W	32	16	(a)	_
2-21-24	W	33	12	(h)	_
1-22-25 2-17-25	W	22 43	18 24	(a)	_
1-20-26	L	28	29	(h) (a)	_
2-16-26	W	32	22	(h)	_
1-27-27	L	23	30	(h)	_
2-15-27	W	32	26	(rnc)	_
1-21-28	W	38	22	(rnc)	_
2-20-28	W	29	17	(h)	_
1-19-29	W	42	19	(rnc)	_
2-11-29	W	34	10	(h)	_
1-25-30	W	49 37	18	(h)	_
2-18-30 1-20-31	W	30	15 13	(rnc) (h)	_
2-17-31	W	45	25	(rnc)	_
1-23-32	W	32	17	(a)	_
2-3-32	W	34	24	(h)	_
1-12-33	W	36	33	(h)	_
1-21-33	W	38	26	(a)	_
1-16-34	W	41	21	(rnc)	_
2-6-34	W	41	24	(h)	_
1-8-35 2-2-35	W	31 32	11 21	(h) (a)	_
1-7-36	W	26	19	(h)	_
2-4-36	W	32	23	(a)	_
1-7-37	L	23	24	(h)	_
1-21-37	W	31	30	(a)	_
3-5-37	W	37	35	(r-SCTm)	_
1-11-38	W	31	26	(h)	_
1-18-38	L	34 37	44 57	(a)	_
1-17-39 1-31-39	L W	56	57 54	(h) (a)	_
1-15-40	W	54	51	(h)	_
1-30-40	L	36	42	(a)	_
3-1-40	W	43	35	(r-SCTm)	_
1-14-41	W	61	45	(h)	_
1-28-41	W	43	40	(a)	_
1-13-42	W	51	30	(h)	_
1-27-42	L L	20	36	(a)	_
3-6-42 1-9-43	W	26 49	32 37	(r-SCTm) (h)	_
1-30-43	W	32	31	(du)	_
1-3-45	W	65	29	(h)	_
1-22-45	W	65	40	(a)	_
1-28-46	W	70	47	(a)	_
2-2-46	W	61	32	(h)	_
3-1-46	L	29	31	(r-SCTm)	_
1-30-47	W	70	49	(h)	_
2-20-47	W	54 56	46	(a)	_
1-12-48 2-16-48	W L	56 47	35 53	(h) (a)	
1-12-49	W	55	50	(a) (a)	_
2-15-49	W	69	54	(h)	_
1-16-50	W	54	50	(a)	_
2-7-50	L	54	57	(h)	_
1-11-51	W	65	56	(a)	_
1-30-51	W	82	70	(h)	_ _ _
1-10-52	L	53	55	(a)	_
1-29-52 1-20-53	L W	46 72	55 68	(h)	_
7-17-53	V V	63	80	(h)	_

2-17-53 L

63 89

(a)

1-9-54	W	66	65	(a)	_
2-11-54	L	62	76	(h)	_
1-8-55	W	95	78	(h)	_
2-16-55	W	83	79	(a)	_
3-3-55	L	82	95	(r-ACC)	_
1-7-56	L	71	76	(a)	5/-
2-15-56	W	77	73	(h)	10/-
3-2-56	L	56	77	(r-ACC)	8/20
12-29-56	W	63	55	(rd)	—
2-13-57	W	72	69		1/11
				(h)	
2-26-57	W	69	64	(a)	1/13
3-8-57	W	61	59	(r-ACC)	1/20
1-4-58	W	71	45	(h)	4/-
2-13-58	W	60	57	(a)	11/-
1-8-59	W	44	34	(h)	3/-
2-12-59	W	75	66	(a)	2/-
12-30-59	L	50	53	(rd)	-/19
1-9-60	W	62	59	(g)	19/8
2-11-60	L	69	80	(h)	13/-
1-10-61	W	83	74	(h)	6/-
2-11-61	W	93	78	(a)	6/-
1-10-62	Ĺ	72	91	(a)	
2-10-62	Ĺ	80	87	(h)	_
1-9-63	Ĺ	71	80	(11) (a)	10/-
2-9-63	L	71			10/-
			72	(h)	_
3-1-63	L	55	56	(r-ACC)	_
1-9-64	L	71	80	(a)	_
2-8-64	W	81	73	(h)	_
1-6-65	L	85	107	(a)	_
2-9-65	W	107	91	(h)	_
3-4-65	L	76	92	(r-ACC)	_
1-5-66	W	99	83	(a)	_ _ _
2-3-66	W	115	87	(h)	_
1-4-67	W	76	74	(a)	3/-
2-9-67	W	75	73	(h)	2/-
3-10-67	W	89	79	(g-ACC)	4/-
1-3-68	W	74	62		3/-
	W			(h)	
2-8-68		80	60	(a)	3/-
3-7-68	W	83	70	(c-ACC)	5/-
1-18-69	W	94	89	(a)	2/-
2-6-69	W	84	76	(h)	2/-
3-7-69	W	80	72	(c-ACC)	4/-
1-17-70	L	90	91	(h)	7/-
2-5-70	L	85	88	(a)	7/-
1-16-71	L	84	96	(a)	15/-
2-4-71	W	93	75	(h)	16/-
12-17-71	W	99	76	(g-BF)	4/-
1-19-72	W	92	77	(h)	3/-
2-3-72	W	71	59	(a)	4/-
1-17-73	W	99	80	(a)	4/-
1-31-73	W	69	51	(h)	8/-
3-8-73	L (ot)	52	54	(g-ACC)	8/-
1-16-74	W				5/-
		95	78	(h)	
1-30-74	W	77 70	67	(a)	4/-
3-7-74		76	62	(g-ACC)	6/-
1-15-75	W	80	78	(a)	14/-
1-29-75	W	101	91	(h)	10/-
3-6-75	W (ot)	101	100	(g-ACC)	12/-
1-2-76	L	88	95	(g-BF)	3/-
1-14-76	W	99	75	(h)	7/5
1-28-76	W (ot)	88	85	(a)	4/-
11-27-76	L (ot)	96	97	(g-BF)	3/-
1-13-77	W	77	75	(a)	5/7
1-26-77	L	66	67	(h)	4/10
1-15-78	W	71	69	(h)	2/-
1-26-78	L	62	71	(a)	3/-
3-2-78	L	77	82	(g-ACC)	10/-
12-1-78	W	73	55	(g-BF)	14/-
1-10-79	Ĺ	56	59	(a)	3/-
1-25-79	W	76	69	(h)	2/-
1-9-80	W	72	68		15/-
1-23-80	W	73		(h)	13/-
			61	(a)	
2-28-80	W	75 74	62	(g-ACC)	10/-
12-6-80	L M	71	82	(g-BF)	10/-
1-22-81	W	74	60	(a)	17/3
2-11-81	L	68	84	(h)	10/7
3-6-81	W	58	57	(cc-ACC)	12/11
1-21-82	L	48	55	(h)	1/-
2-17-82	W	69	51	(a)	2/14
1-27-83	W	80	78	(a)	3/19
2-24-83	W	100	85	(h)	11/-
1-14-84	W	70	62	(a)	1/12
1-25-84	W	100	63	(h)	1/17
12-15-84	W	79	73	(a)	13/-
2-20-85	W	69	59	(h)	13/-
3-8-85	W (ot)	72	61	(om-ACC)	6/-
1-11-86	W	89	65	(a)	1/-

1-11-86

W

89

65 (a)

1/-

2-8-86	W	91	62	(h)	1/-
1-22-87	W	79	53	(a)	2/-
2-11-87	W	94	85	(h)	3/-
1-28-88	L	80	83	(a)	3/-
2-17-88	W	80	62	(h)	5/-
3-11-88	W	83	62	(g-ACC)	9/-
1-25-89	W	88	74	(a)	7/-
2-16-89	W	99	76	(h)	8/-
1-22-90	W	73	61	(h)	_
2-11-90	W	72	67	(a)	_
1-23-91	W	91	81	(a)	7/-
2-13-91	W	85	70	(h)	8/-
1-16-92	W	90	79	(a)	14/-
2-8-92	W	80	78	(h)	9/-
3-13-92	W	80	65	(c-ACC)	20/-
1-30-93	L	62	88	(a)	3/-
3-3-93	W	83	65	(h)	1/14
1-30-94	W	85	61	(h)	4/-
3-2-94	L	61	68	(a)	5/-
3-12-94	W (ot)	86	84	(c-ACC)	4/-
1-28-95	W	62	61	(a)	3/16
2-28-95	L	70	79	(h)	2/9
3-12-95	L (ot)	80	82	(g-ACC)	4/7
1-27-96	W	65	59	(h)	11/9
2-27-96	L	60	84	(a)	19/13
1-4-97	L	57	81	(a)	11/2
2-19-97	W	74	60	(h)	12/4
3-8-97	W	86	73	(g-ACC)	5/8
1-31-98	W	79	73	(a)	2/-
2-24-98	W	72	53	(h)	3/-
1-23-99	W	52	40	(a)	10/-
2-23-99	W (ot)	68	65	(h)	14/-
1-12-00	L	57	66	(a)	13/-
2-12-00	W	87	64	(h)	_
3-10-00	L	52	58	(c-ACC)	-
1-6-01	W	70	69	(h)	13/4
2-6-01	W	80	74	(a)	1/19
1-5-02	L	62	84	(h)	-/23
2-6-02	L	66	90	(a)	-/19
2-2-03	L	75	79	(h)	-/17
3-5-03	L	60	75	(a)	-/9
12-20-03	L (3ot)	114	119	(h)	4/14
2-7-04	W	79	73	(a)	17/16
1-15-05	L	82	95	(a)	3/4
2-19-06	W	83	72	(a)	23/-
1-24-07	W	88	60	(a)	5/-
2-10-07	W	104	67	(h)	5/-

<u>UNC-Wake Forest Series Notes</u> UNC at Smith Center: 16-4 **UNC at Joel Veterans Memorial Coliseum: 10-8**

UNC at home: 69-18 UNC on the road: 54-29 UNC at neutral sites: 27-16 Dean Smith vs. Wake Forest: 66-28 Bill Guthridge vs. Wake Forest: 5-2 Matt Doherty vs. Wake Forest: 2-4 Roy Williams vs. Wake Forest: 4-2

UNC By Decades: **10s**: 6-7 **60s**: 16-9 **20s**: 14-2 **70s**: 18-10 **30s:** 18-3 **80s**: 21-4 **40s**: 16-5 **90s:** 18-6 **50s**: 16-9 **00s**: 7-8

UNC in Overtime: 4-4

UNC Biggest Win: 37 (100-63, 1983-84; 104-67, 2006-07)
UNC Biggest Loss: 26 (63-89, 1952-53; 62-88, 1992-93)
UNC Most Points: 115 (1965-66)

(rankings are listed as UNC/opponent in AP poll)









CAROLINA WEEK-BY-WEEK IN THE ASSOCIATED PRESS POLL

Year	Preseason		2	3	4	5	6	7	8	9	10	11	12	13	14	15	16	17	18	Poll Dates
1948-49	-Not Ranked																			1/20-3/8
1949-50	-Not Ranked																			1/5-3/7
1950-51	-Not Ranked																			12/19-3/7
1951-52	-Not Ranked	d																		12/11-3/4
1952-53		-	-	-	-	-	-	18	12	-	-	-	-	-						12/16-3/10
1953-54	-Not Ranked																			12/8-3/23
1954-55	-Not Ranked	d																		12/7-3/8
1955-56		-	16	6	4	5	9	9	8	9	12	10	9	8	15					12/6-3/6
1956-57		6	3	2	2	2	2	1	1	1	1	1	1	1	1					12/11-3/12
1957-58		1	1	4	4	3	6	8	7	7	11	16	9	13	13					12/10-3/11
1958-59		13	10	3	4	3	3	2	2	2	2	1	3	5	9					12/9-3/9
1959-60		-	-	19	16	12	12	17	13	19	-	16	-							12/22-3/8
1960-61		5	10	11	6	7	6	4	5	6	7	7	5	5						12/13-3/7
1961-62	-Not Ranked	d-																		12/19-3/13
1962-63	-	-	-	-	-	-	10	-	-	-	-	-	-	-	-	-				12/4-3/12
1963-64	-Not Ranked	d-																		12/10-3/10
1964-65	13	-	-	-	-	-	-	-	-	-	-	-	-	-	-					12/8-3/9
1965-66	-Not Ranked	d-																		12/7-3/8
1966-67	9	8	6	3	3	3	5	4	2	2	2	4	5	3	4					12/6-3/7
1967-68	4	5	7	4	5	3	3	3	3	3	3	3	3	3	5	4				12/5-3/12
1968-69	2	2	2	2	2	4	2	2	2	2	2	2	3	2	4					12/3-3/4
1969-70	7	5	7	4	4	4	7	9	9	7	10	13	19	-	-					12/9-3/10
1970-71	-	-	20	17	-	20	15	20	20	16	11	8	13	12	13	13				12/8-3/16
1971-72	2	3	4	4	4	3	3	3	3	4	3	3	5	3	3	2				12/7-3/14
1972-73	-	13	11	13	11	9	7	4	3	8	6	6	6	7	8	11				12/5-3/13
1973-74	5	5	5	4	4	4	5	5	4	4	4	4	6	4	6	8	10	12		12/4-3/27
1974-75	11	9	8	10	8	8	15	14	14	10	12	11	13	14	12	7	6	9	9	12/3-4/2
1975-76	5	4	4	4	3	3	6	7	5	4	4	3	3	4	4	5	8			12/2-3/16
1976-77	3	9	12	11	10	9	6	5	4	4	13	14	13	9	6	4	5			11/30-3/15
1977-78	1	2	2	5	3	2	2	2	5	3	6	7	11	8	10	11	16			11/29-3/13
1978-79	16	14	14	13	6	5	3	3	2	2	4	6	4	4	7	3	9			11/28-3/13
1979-80	6	8	8	8	6	6	15	9	13	11	11	11	8	10	15					12/4-3/4
1980-81	13	10	10	8	6	6	16	17	17	12	11	10	13	11	12	6				12/2-3/10
1981-82	1	1	1	1	1	1	1	1	1	2	2	2	2	2	1	1				12/1-3/9
1982-83	3	15	17	17	-	-	18	11	3	3	1	1	3	11	8	5	8			11/30-3/15
1983-84	1	2	1	1	1	1	1	1	1	1	1	1	1	1	1	1	1			11/29-3/13
1984-85	-	19	16	13	10	7	9	5	6	8	11	15	13	13	8	6	7			11/27-3/12
1985-86	2	1	1	1	1	1	1	1	1	1	1	1	1	1	3	4	8			11/26-3/11
1986-87	1	1	5	4	4	4	3	3	2	1	3	3	3	2	2	2				12/2-3/10
1987-88	3	1	5	4	4	4	4	2	2	3	8	6	5	9	6	9	7			12/1-3/15
1988-89	6	5	10	8	8	8	7	6	8	13	7	3	6	8	5	5	9	5		11/22-3/14
1989-90	7	12	17	-	-	24	-	-	-	-	25	-	-	-	-	-	-			11/27-3/13
1990-91	5	4	10	9	8	7	7	5	5	7	9	9	8	6	4	7	4			11/27-3/12
1991-92	8	6	5	5	9	8	8	8a	14	10	11	9	6	4	10	16	20	18		11/25-3/16
1992-93	7	8	7	5	5	5	5	6	5	3	3	6	6	3	3	1	1	4		11/23-3/15
1993-94	1	1	4	2	2	2	2	2	1	4	4	2	1	2	4	5	4	1		11/22-3/14
1994-95	2	2	2	1	1	1	1	1	4	3	3	2	1	2	3	2	4	4		11/21-3/13
1995-96	20	20	17	13	10	11	11	16	10	10	11	8	12	17	17	19	20	25		11/20-3/11
1996-97	8	7	14	14	11	12	11	11	13	22	19	19	20	16	12	8	5	4		11/19-3/10
1997-98	4	4	4	3	2	1	1	1	1	1	2	2	2	1	1	3	4	1		11/16-3/8
1998-99	11	10	9	3	7	7	7	9	11	9	10	10	12	12	14	14	15	13		11/15-3/8
1999-00	6	5	5	2	7	7	6	13	14	13	21	-	-	-	-	-	-	-	-	11/15-3/13
2000-01	6	7	7	6	14	15	15	14	13	9	6	5	4	1	1	2	4	6	6	11/13-3/12
2001-02	19	_	_		_	_	-	-	-	-				<u> </u>		-	<u> </u>		-	11/12-3/11
2002-03	-	_	12	22	23	22	_	_	_	_	_	_	_	_		_	_	_	_	11/25-3/17
2003-04	9	9	9	10	7	4	9	9	12	9	7	12	17	14	16	12	14	16	18	11/17-3/15
2004-05	4	11	9	8	5	4	4	3	3	6	3	2	2	4	2	2	2	2		11/22-3/15
2005-06	-		-	-	23	19	17	23	25	20	24		-	23	23		13	10		11/14-3/13
2006-07	2	2	2	7	3	3	2	2	2	1	4	4	3	5	4	5	8	8	4	11/14-3/12
	-	_	_	-	-	-	_	_	_	-	-	•	_	-	•	-	-	-	-	







	AAAA	
Name	Years Lettered	Hometown (if available)
Aitken, Stewart "Snooks"	1933-1935	
Alexander, Tom	1930-32	Raleigh, N.C.
Allen, Bill	1945	Tulsa, Okla.
Altemose, Bob	1943-44	Stroudsburg, Pa.
Alvarez, Manny	1945	Clarksburg, W.Va.
Anderson, Don	1944-46	Ottawa, III.
Andrews, Ezra	1914-16	
Austin, John	1971	Charlotte, N.C.

Barber, Howard 1925 Barlow, Jeb 1981-82 Fuquay Varina, N.C. Barnes, Octavus 1995 Wilson, N.C. Barnett, Jon 1971-72 St. Louis, Mo. Beale, William 1933-34 Goldsboro, N.C. Bennett, Benton 1949-50 Norwood, N.C. Bennett, Bob 1964-66 Mt. Lebanon, Pa. Bersticker, Brian 1998-99, 2001-02 Virginia Beach, Va. Black, Jimmy 1979-82 The Bronx, N.Y. Blood, Ernest 1934-35 Burlington, Vt. Bohlander, Justin 2004 Winston-Salem, N.C. Boone, Adam 2001-02 Minneapolis, Minn. Boone, Pete 1938 Wellesley Hills, Mass. Bowtick, Jim 1967 Atlanta, Ga. Bowrers, Bruce 1962 Wellesley Hills, Mass. Bowman, Dave 1940 Palm Harbor, Fla. Box, Boyce 1944 Palm Harbor, Fla. Braddock, Jim 1980-83 Chattanooga, Tenn. Bradley, Dudley 1976-79 Edgewood, Md.		BBBB	
Barnes, Octavus 1995 Wilson, N.C. Barrett, Jon 1971-72 St. Louis, Mo. Beale, William 1933-34 Bell, Mickey 1973-75 Goldsboro, N.C. Bennett, Benton 1949-50 Norwood, N.C. Norwood, N.C. Norwood, N.C. Bennett, Bob 1964-66 Mt. Lebanon, Pa. Bersticker, Brian 1998-99, 2001-02 Virginia Beach, Va. Black, Jimmy 1979-82 The Bronx, N.Y. Blodod, Ernest 1934-35 Burlington, Vt. Bohlander, Justin 2004 Winston-Salem, N.C. Minneapolis, Minn. Boone, Adam 2001-02 Minneapolis, Minn. Minneapolis, Minn. Boone, Pete 1938 Atlanta, Ga. Wellesley Hills, Mass. Bowers, Bruce 1962 Wellesley Hills, Mass. New leaster, Fia. Box, Boyce 1944 Palm Harbor, Fia. Hardock, Jim 1980-83 Chattanooga, Tenn. Edgewood, Md. Bradley, Dudley 1976-79 Edgewood, Md. Hardock, Mc. Sandersville, Ga. Branson, Les 1939 Raleigh, N.C. Brena	Barber, Howard	1925	
Barrett, Jon 1971-72 St. Louis, Mo. Beale, William 1933-34 Bell, Mickey 1973-75 Goldsboro, N.C. Bennett, Benton 1949-50 Norwood, N.C. Bennett, Bob 1964-66 Mt. Lebanon, Pa. Bershak, Andy 1936-38 Bersticker, Brian 1998-99, 2001-02 Virginia Beach, Va. Black, Jimmy 1979-82 The Bronx, N.Y. Blod, The Bronx, N.Y. Bolander, Va. Bohlander, Justin 2004 Winston-Salem, N.C. Minneapolis, Minn. Boone, Adam 2001-02 Minneapolis, Minn. Minneapolis, Minn. Boone, Pete 1938 Atlanta, Ga. Wellesley Hills, Mass. Bostick, Jim 1967 Atlanta, Ga. Wellesley Hills, Mass. Bowran, Dave 1940 Palm Harbor, Fla. Palm Harbor, Fla. Box, Boyce 1944 Palm Harbor, Fla. Palm Harbor, Fla. Brander, Dudley 1976-79 Edgewood, Md. Edgewood, Md. Branson, Les 1939 Raleigh, N.C. Brooklyn, N.Y. Brooker, Michael 1998-01			
Beale, William 1933-34 Bell, Mickey 1973-75 Goldsboro, N.C. Bennett, Benton 1949-50 Norwood, N.C. Bennett, Bob 1964-66 Mt. Lebanon, Pa. Bershak, Andy 1936-38 Wirginia Beach, Va. Bersticker, Brian 1998-99, 2001-02 Virginia Beach, Va. Black, Jimmy 1979-82 The Bronx, N.Y. Blodod, Ernest 1934-35 Burlington, Vt. Bohlander, Justin 2004 Winston-Salem, N.C. Boone, Adam 2001-02 Minneapolis, Minn. Boone, Pete 1938 Burlington, Vt. Boone, Pete 1938 Willesley Hills, Mass. Bowers, Bruce 1962 Wellesley Hills, Mass. Bowers, Bruce 1962 Wellesley Hills, Mass. Bowman, Dave 1940 Palm Harbor, Fla. Box, Boyce 1944 Palm Harbor, Fla. Bradley, Dudley 1976-79 Edgewood, Md. Bradley, Dudley 1976-79 Edgewood, Md. Branson, Les 1939 Raleigh, N.C. <			Wilson, N.C.
Bell, Mickey 1973-75 Goldsboro, N.C. Bennett, Benton 1949-50 Norwood, N.C. Bennett, Bob 1964-66 Mt. Lebanon, Pa. Bershak, Andy 1936-38 Wirginia Beach, Va. Black, Jimmy 1979-82 The Bronx, N.Y. Blood, Ernest 1934-35 Burlington, Vt. Bohlander, Justin 2004 Winston-Salem, N.C. Boone, Adam 2001-02 Minneapolis, Minn. Boone, Pete 1938 Atlanta, Ga. Bostick, Jim 1967 Atlanta, Ga. Bowers, Bruce 1962 Wellesley Hills, Mass. Bowran, Dave 1940 Palm Harbor, Fla. Box, Boyce 1944 Palm Harbor, Fla. Bradley, Dudley 1976-79 Edgewood, Md. Brandt, George 1932-33 Charlotte, N.C. Branson, Les 1939 Raleigh, N.C. Brennan, Pete 1956-58 Brooklyn, N.Y. Brooker, Michael 1998-01 Sandersville, Ga. Brown, Bill 1963-65 Charlotte, N.C.			St. Louis, Mo.
Bennett, Benton 1949-50 Norwood, N.C. Bennett, Bob 1964-66 Mt. Lebanon, Pa. Bershak, Andy 1936-38 Wirginia Beach, Va. Bersticker, Brian 1998-99, 2001-02 Virginia Beach, Va. Black, Jimmy 1979-82 The Bronx, N.Y. Blood, Ernest 1934-35 Burlington, Vt. Bohlander, Justin 2004 Winston-Salem, N.C. Boone, Adam 2001-02 Minneapolis, Minn. Boone, Pete 1938 Atlanta, Ga. Bowers, Bruce 1962 Wellesley Hills, Mass. Bowrs, Bruce 1962 Wellesley Hills, Mass. Bowrs, Bruce 1940 Palm Harbor, Fla. Box, Boyce 1944 Edgewood, Md. Braddey, Dudley 1976-79 Edgewood, Md. Bradley, Dudley 1976-79 Edgewood, Md. Branson, Les 1939 Raleigh, N.C. Brennan, Pete 1956-58 Brooklyn, N.Y. Brooker, Michael 1998-01 Sandersville, Ga. Brown, Bill 1963-65 Charlotte, N			
Bennett, Bob 1964-66 Mt. Lebanon, Pa. Bershak, Andy 1936-38 Hesticker, Brian 1998-99, 2001-02 Virginia Beach, Va. Black, Jimmy 1979-82 The Bronx, N.Y. Blod, Ernest Burlington, Vt. Bohlander, Justin 2004 Winston-Salem, N.C. Boone, Adam 2001-02 Minneapolis, Minn. Boone, Adam 2001-02 Minneapolis, Minn. Minneapolis, Minn. Boone, Pete 1938 Bostick, Jim 1967 Atlanta, Ga. Atlanta, Ga. Bowers, Bruce 1962 Wellesley Hills, Mass. Bowman, Dave 1940 Palm Harbor, Fla. Box, Boyce 1944 Palm Harbor, Fla. Braddock, Jim 1980-83 Chattanooga, Tenn. Bradley, Dudley 1976-79 Edgewood, Md. Branson, Les 1939 Raleigh, N.C. Branson, Les 1939 Raleigh, N.C. Brennan, Pete 1956-58 Brooklyn, N.Y. Brooker, Michael 1998-01 Sandersville, Ga. Brown, Joe 1967-69 Valdese, N.C. <td>Bell, Mickey</td> <td></td> <td>Goldsboro, N.C.</td>	Bell, Mickey		Goldsboro, N.C.
Bershak, Andy 1936-38 Bersticker, Brian 1998-99, 2001-02 Virginia Beach, Va. Black, Jimmy 1979-82 The Bronx, N.Y. Blood, Ernest 1934-35 Burlington, Vt. Bohlander, Justin 2004 Winston-Salem, N.C. Boone, Adam 2001-02 Minneapolis, Minn. Boone, Pete 1938 Minneapolis, Minn. Boone, Pete 1938 Wellesley Hills, Mass. Bowers, Bruce 1962 Wellesley Hills, Mass. Bowers, Bruce 1962 Wellesley Hills, Mass. Bowman, Dave 1940 Palm Harbor, Fla. Box, Boyce 1944 Palm Harbor, Fla. Braddock, Jim 1980-83 Chattanooga, Tenn. Braddock, Jim 1980-83 Charlotte, N.C. Brandt, George 1932-33 Charlotte, N.C. Branson, Les 1939 Raleigh, N.C. Branson, Les 1939 Raleigh, N.C. Browle, Michael 1998-01 Sandersville, Ga. Brown, Bill 1963-65 Charlotte, N.C. <tr< td=""><td>Bennett, Benton</td><td></td><td></td></tr<>	Bennett, Benton		
Bersticker, Brian 1998-99, 2001-02 Virginia Beach, Va. Black, Jimmy 1979-82 The Bronx, N.Y. Blood, Ernest 1934-35 Burlington, Vt. Bohlander, Justin 2004 Winston-Salem, N.C. Boone, Adam 2001-02 Minneapolis, Minn. Boone, Pete 1938 Atlanta, Ga. Bostick, Jim 1967 Atlanta, Ga. Bowers, Bruce 1962 Wellesley Hills, Mass. Bowman, Dave 1940 Palm Harbor, Fla. Box, Boyce 1944 Palm Harbor, Fla. Bradley, Dudley 1980-83 Chattanooga, Tenn. Bradley, Dudley 1976-79 Edgewood, Md. Brandt, George 1932-33 Charlotte, N.C. Branson, Les 1939 Raleigh, N.C. Bronan, Pete 1956-58 Brooklyn, N.Y. Brooker, Michael 1998-01 Sandersville, Ga. Brown, Bill 1963-65 Charlotte, N.C. Brown, Lou 1959-60 Valdese, N.C. Brown, Lou 1959-60 Jersey City, N.J.			Mt. Lebanon, Pa.
Black, Jimmy 1979-82 The Bronx, N.Y. Blood, Ernest 1934-35 Burlington, Vt. Bohlander, Justin 2004 Winston-Salem, N.C. Boone, Adam 2001-02 Minneapolis, Minn. Boone, Pete 1938 Atlanta, Ga. Bowers, Bruce 1962 Wellesley Hills, Mass. Bowran, Dave 1940 Palm Harbor, Fla. Box, Boyce 1944 Chattanooga, Tenn. Braddey, Dudley 1976-79 Edgewood, Md. Brandt, George 1932-33 Charlotte, N.C. Branson, Les 1939 Raleigh, N.C. Brennan, Pete 1956-58 Brooklyn, N.Y. Brooker, Michael 1998-01 Sandersville, Ga. Brown, Bill 1963-65 Charlotte, N.C. Brown, Joe 1967-69 Valdese, N.C. Brown, Larry 1961-63 Long Beach, N.Y. Brown, Lou 1959-60 Jersey City, N.J. Brown, William 1929-30 Brown, William 1929-30 Brown, Error Babylon, N.Y.			
Blood, Ernest 1934-35 Burlington, Vt. Bohlander, Justin 2004 Winston-Salem, N.C. Boone, Adam 2001-02 Minneapolis, Minn. Boone, Pete 1938 Minneapolis, Minn. Bostick, Jim 1967 Atlanta, Ga. Bowers, Bruce 1962 Wellesley Hills, Mass. Bowman, Dave 1940 Palm Harbor, Fla. Box, Boyce 1944 Palm Harbor, Fla. Brack, Boyce 1944 Palm Harbor, Fla. Braddock, Jim 1980-83 Chattanooga, Tenn. Braddock, Jim 1980-83 Chattanooga, Tenn. Braddock, Jim 1980-83 Charlotte, N.C. Braddock, Jim 1980-83 Charlotte, N.C. Branson, Les 1939 Raleigh, N.C. Brennan, Pete 1956-58 Brooklyn, N.Y. Brooker, Michael 1998-01 Sandersville, Ga. Brown, Bill 1963-65 Charlotte, N.C. Brown, Larry 1967-69 Valdese, N.C. Brown, Lou 1959-60 Jersey City, N.J.			
Bohlander, Justin 2004 Winston-Salem, N.C. Boone, Adam 2001-02 Minneapolis, Minn. Boone, Pete 1938 Minneapolis, Minn. Bostick, Jim 1967 Atlanta, Ga. Bowers, Bruce 1962 Wellesley Hills, Mass. Bowman, Dave 1940 Palm Harbor, Fla. Box, Boyce 1944 Palm Harbor, Fla. Braddock, Jim 1980-83 Chattanooga, Tenn. Braddock, Jim 1980-83 Charlotte, N.C. Braddock, Jim 1976-79 Edgewood, Md. Braddock, Jim 1976-79 Edgewood, Md. Bradley, Dudley 1976-79 Edgewood, Md. Brandt, George 1932-33 Charlotte, N.C. Branson, Les 1939 Raleigh, N.C. Brooklyn, N.C. Brooklyn, N.Y. Brooker, Michael 1998-01 Sandersville, Ga. Brown, Bill 1963-65 Charlotte, N.C. Brown, Lou 1959-60 Valdese, N.C. Brown, Lou 1959-60 Jersey City, N.J. Brown, Wil			
Boone, Adam 2001-02 Minneapolis, Minn. Boone, Pete 1938 Bostick, Jim 1967 Atlanta, Ga. Bowers, Bruce 1962 Wellesley Hills, Mass. Bowman, Dave 1940 Palm Harbor, Fla. Box, Boyce 1944 Palm Harbor, Fla. Bradley, Dudley 1976-79 Edgewood, Md. Bradley, Dudley 1976-79 Edgewood, Md. Brandt, George 1932-33 Charlotte, N.C. Branson, Les 1939 Raleigh, N.C. Brennan, Pete 1956-58 Brooklyn, N.Y. Brooker, Michael 1998-01 Sandersville, Ga. Brown, Bill 1963-65 Charlotte, N.C. Brown, Joe 1967-69 Valdese, N.C. Brown, Lou 1959-60 Jersey City, N.J. Brown, Lou 1959-60 Jersey City, N.J. Brownlee, John 1982-83 Fort Worth, Texas Brust, Chris 1979-82 Babylon, N.Y. Buckley, Bruce 1974-77 Bladensburg, Md. Buckley, Bruce			
Boone, Pete 1938 Bostick, Jim 1967 Atlanta, Ga. Bowers, Bruce 1962 Wellesley Hills, Mass. Bowman, Dave 1940 Palm Harbor, Fla. Box, Boyce 1944 Chattanooga, Tenn. Braddeck, Jim 1980-83 Chattanooga, Tenn. Bradley, Dudley 1976-79 Edgewood, Md. Brandt, George 1932-33 Charlotte, N.C. Branson, Les 1939 Raleigh, N.C. Brennan, Pete 1956-58 Brooklyn, N.Y. Brooker, Michael 1998-01 Sandersville, Ga. Brown, Bill 1963-65 Charlotte, N.C. Brown, Joe 1967-69 Valdese, N.C. Brown, Larry 1961-63 Long Beach, N.Y. Brown, Lou 1959-60 Jersey City, N.J. Brown, William 1929-30 Brownlee, John 1982-83 Fort Worth, Texas Brust, Chris 1979-82 Babylon, N.Y. Buckley, Bruce 1974-77 Bladensburg, Md. Bucknall, Steve 1986-89			
Bostick, Jim 1967 Atlanta, Ga. Bowers, Bruce 1962 Wellesley Hills, Mass. Bowman, Dave 1940 Palm Harbor, Fla. Box, Boyce 1944 Palm Harbor, Fla. Braddock, Jim 1980-83 Chattanooga, Tenn. Bradley, Dudley 1976-79 Edgewood, Md. Branson, Les 1932-33 Charlotte, N.C. Brennan, Pete 1956-58 Brooklyn, N.C. Brennan, Pete 1956-58 Brooklyn, N.Y. Browker, Michael 1998-01 Sandersville, Ga. Brown, Bill 1963-65 Charlotte, N.C. Brown, Joe 1967-69 Valdese, N.C. Brown, Larry 1961-63 Long Beach, N.Y. Brown, Lou 1959-60 Jersey City, N.J. Brown, William 1929-30 Brown, William 1929-30 Brown, E, John 1982-83 Brort Worth, Texas Brust, Chris 1979-82 Babylon, N.Y. Buckley, Bruce 1974-77 Bladensburg, Md. Buckley, Bruce 1978-81			Minneapolis, Minn.
Bowers, Bruce 1962 Wellesley Hills, Mass. Bowman, Dave 1940 Palm Harbor, Fla. Box, Boyce 1944 Palm Harbor, Fla. Braddock, Jim 1980-83 Chattanooga, Tenn. Bradley, Dudley 1976-79 Edgewood, Md. Brandt, George 1932-33 Charlotte, N.C. Branson, Les 1939 Raleigh, N.C. Brennan, Pete 1956-58 Brooklyn, N.Y. Brooker, Michael 1998-01 Sandersville, Ga. Brown, Bill 1963-65 Charlotte, N.C. Brown, Joe 1967-69 Valdese, N.C. Brown, Lour 1959-60 Jersey City, N.J. Brown, Lou 1959-60 Jersey City, N.J. Brown, William 1929-30 Brown, William 1929-30 Brown, Eyohn 1982-83 Fort Worth, Texas Brust, Chris 1979-82 Babylon, N.Y. Buckley, Bruce 1974-77 Bladensburg, Md. Buckley, Bruce 1978-81 Lutherville, Md. Bunting, Bill 1967-69 <td></td> <td></td> <td></td>			
Bowman, Dave 1940 Palm Harbor, Fla. Box, Boyce 1944 Braddock, Jim 1980-83 Chattanooga, Tenn. Bradley, Dudley 1976-79 Edgewood, Md. Brandt, George 1932-33 Charlotte, N.C. Branson, Les 1939 Raleigh, N.C. Brennan, Pete 1956-58 Brooklyn, N.Y. Brooker, Michael 1998-01 Sandersville, Ga. Brown, Bill 1963-65 Charlotte, N.C. Brown, Joe 1967-69 Valdese, N.C. Brown, Larry 1961-63 Long Beach, N.Y. Brown, Lou 1959-60 Jersey City, N.J. Brown, William 1929-30 Brownlee, John 1982-83 Fort Worth, Texas Brust, Chris 1979-82 Babylon, N.Y. Buckley, Bruce 1974-77 Bladensburg, Md. Bucknall, Steve 1986-89 London, England Budko, Pete 1978-81 Lutherville, Md. Burtie, Dial 1967-69 New Bern, N.C. Burges, Jason 1992			
Box, Boyce 1944 Braddock, Jim 1980-83 Chattanooga, Tenn. Bradley, Dudley 1976-79 Edgewood, Md. Brandt, George 1932-33 Charlotte, N.C. Branson, Les 1939 Raleigh, N.C. Brennan, Pete 1956-58 Brooklyn, N.Y. Brooker, Michael 1998-01 Sandersville, Ga. Brown, Bill 1963-65 Charlotte, N.C. Brown, Joe 1967-69 Valdese, N.C. Brown, Larry 1961-63 Long Beach, N.Y. Brown, Lou 1959-60 Jersey City, N.J. Brown, William 1929-30 Brownlee, John 1982-83 Fort Worth, Texas Brust, Chris 1979-82 Babylon, N.Y. Buckley, Bruce 1974-77 Bladensburg, Md. Bucknall, Steve 1986-89 London, England Budko, Pete 1978-81 Lutherville, Md. Bunting, Bill 1967-69 New Bern, N.C. Burgess, Jason 1992 Charlotte, N.C. Burke, Dewey 2006-07			
Braddock, Jim 1980-83 Chattanooga, Tenn. Bradley, Dudley 1976-79 Edgewood, Md. Brandt, George 1932-33 Charlotte, N.C. Branson, Les 1939 Raleigh, N.C. Brennan, Pete 1956-58 Brooklyn, N.Y. Brooker, Michael 1998-01 Sandersville, Ga. Brown, Bill 1963-65 Charlotte, N.C. Brown, Joe 1967-69 Valdese, N.C. Brown, Larry 1961-63 Long Beach, N.Y. Brown, Lou 1959-60 Jersey City, N.J. Brown, William 1929-30 Brownlee, John 1982-83 Fort Worth, Texas Brust, Chris 1979-82 Babylon, N.Y. Buckley, Bruce 1974-77 Bladensburg, Md. Bucknall, Steve 1986-89 London, England Budko, Pete 1978-81 Lutherville, Md. Bunting, Bill 1967-69 New Bern, N.C. Burgess, Jason 1992 Charlotte, N.C. Burke, Dewey 2006-07 Philadelphia, Pa.			Palm Harbor, Fla.
Bradley, Dudley 1976-79 Edgewood, Md. Brandt, George 1932-33 Charlotte, N.C. Branson, Les 1939 Raleigh, N.C. Brennan, Pete 1956-58 Brooklyn, N.Y. Brooker, Michael 1998-01 Sandersville, Ga. Brown, Bill 1963-65 Charlotte, N.C. Brown, Joe 1967-69 Valdese, N.C. Brown, Larry 1961-63 Long Beach, N.Y. Brown, Lou 1959-60 Jersey City, N.J. Brown, William 1929-30 Brownlee, John 1982-83 Fort Worth, Texas Brust, Chris 1979-82 Babylon, N.Y. Buckley, Bruce 1974-77 Bladensburg, Md. Bucknall, Steve 1986-89 London, England Budko, Pete 1978-81 Lutherville, Md. Bunting, Bill 1967-69 New Bern, N.C. Burges, Jason 1992 Charlotte, N.C. Burke, Dewey 2006-07 Philadelphia, Pa.			
Brandt, George 1932-33 Charlotte, N.C. Branson, Les 1939 Raleigh, N.C. Brennan, Pete 1956-58 Brooklyn, N.Y. Brooker, Michael 1998-01 Sandersville, Ga. Brown, Bill 1963-65 Charlotte, N.C. Brown, Joe 1967-69 Valdese, N.C. Brown, Larry 1961-63 Long Beach, N.Y. Brown, Lou 1959-60 Jersey City, N.J. Brown, William 1929-30 Brownlee, John 1982-83 Fort Worth, Texas Brust, Chris 1979-82 Babylon, N.Y. Buckley, Bruce 1974-77 Bladensburg, Md. Bucknall, Steve 1986-89 London, England Budko, Pete 1978-81 Lutherville, Md. Burlie, Bill 1967-69 New Bern, N.C. Burgess, Jason 1992 Charlotte, N.C. Burke, Dewey 2006-07 Philadelphia, Pa.			
Branson, Les 1939 Raleigh, N.C. Brennan, Pete 1956-58 Brooklyn, N.Y. Brooker, Michael 1998-01 Sandersville, Ga. Brown, Bill 1963-65 Charlotte, N.C. Brown, Joe 1967-69 Valdese, N.C. Brown, Larry 1961-63 Long Beach, N.Y. Brown, Lou 1959-60 Jersey City, N.J. Brown, William 1929-30 Brownlee, John 1982-83 Browlee, John 1982-83 Fort Worth, Texas Brust, Chris 1979-82 Babylon, N.Y. Buckley, Bruce 1974-77 Bladensburg, Md. Bucknall, Steve 1986-89 London, England Budko, Pete 1978-81 Lutherville, Md. Bunting, Bill 1967-69 New Bern, N.C. Burgess, Jason 1992 Charlotte, N.C. Burke, Dewey 2006-07 Philadelphia, Pa.			
Brennan, Pete 1956-58 Brooklyn, N.Y. Brooker, Michael 1998-01 Sandersville, Ga. Brown, Bill 1963-65 Charlotte, N.C. Brown, Joe 1967-69 Valdese, N.C. Brown, Larry 1961-63 Long Beach, N.Y. Brown, Lou 1959-60 Jersey City, N.J. Brown, William 1929-30 Brownlee, John 1982-83 Fort Worth, Texas Brust, Chris 1979-82 Babylon, N.Y. Buckley, Bruce 1974-77 Bladensburg, Md. Bucknall, Steve 1986-89 London, England Budko, Pete 1978-81 Lutherville, Md. Bunting, Bill 1967-69 New Bern, N.C. Burgess, Jason 1992 Charlotte, N.C. Burke, Dewey 2006-07 Philadelphia, Pa.			
Brooker, Michael 1998-01 Sandersville, Ga. Brown, Bill 1963-65 Charlotte, N.C. Brown, Joe 1967-69 Valdese, N.C. Brown, Larry 1961-63 Long Beach, N.Y. Brown, Lou 1959-60 Jersey City, N.J. Brown, William 1929-30 Brownlee, John 1982-83 Fort Worth, Texas Brust, Chris 1979-82 Babylon, N.Y. Buckley, Bruce 1974-77 Bladensburg, Md. Bucknall, Steve 1986-89 London, England Budko, Pete 1978-81 Lutherville, Md. Bunting, Bill 1967-69 New Bern, N.C. Burges, Jason 1992 Charlotte, N.C. Burke, Dewey 2006-07 Philadelphia, Pa.			
Brown, Bill 1963-65 Charlotte, N.C. Brown, Joe 1967-69 Valdese, N.C. Brown, Larry 1961-63 Long Beach, N.Y. Brown, Lou 1959-60 Jersey City, N.J. Brown, William 1929-30 Fort Worth, Texas Brust, Chris 1978-82 Babylon, N.Y. Buckley, Bruce 1974-77 Bladensburg, Md. Bucknall, Steve 1986-89 London, England Budko, Pete 1978-81 Lutherville, Md. Burling, Bill 1967-69 New Bern, N.C. Burgess, Jason 1992 Charlotte, N.C. Burke, Dewey 2006-07 Philadelphia, Pa.	,		
Brown, Joe 1967-69 Valdese, N.C. Brown, Larry 1961-63 Long Beach, N.Y. Brown, Lou 1959-60 Jersey City, N.J. Brown, William 1929-30 Brownlee, John 1982-83 Fort Worth, Texas Brust, Chris 1979-82 Babylon, N.Y. Buckley, Bruce 1974-77 Bladensburg, Md. Bucknall, Steve 1986-89 London, England Budko, Pete 1978-81 Lutherville, Md. Bunting, Bill 1967-69 New Bern, N.C. Burgess, Jason 1992 Charlotte, N.C. Burke, Dewey 2006-07 Philadelphia, Pa.	,		
Brown, Larry 1961-63 Long Beach, N.Y. Brown, Lou 1959-60 Jersey City, N.J. Brown, William 1929-30 Brownlee, John 1982-83 Fort Worth, Texas Brust, Chris 1979-82 Babylon, N.Y. Buckley, Bruce 1974-77 Bladensburg, Md. Bucknall, Steve 1986-89 London, England Budko, Pete 1978-81 Lutherville, Md. Bunting, Bill 1967-69 New Bern, N.C. Burgess, Jason 1992 Charlotte, N.C. Burke, Dewey 2006-07 Philadelphia, Pa.			
Brown, Lou 1959-60 Jersey City, N.J. Brown, William 1929-30 Brownlee, John 1982-83 Fort Worth, Texas Brust, Chris 1979-82 Babylon, N.Y. Buckley, Bruce 1974-77 Bladensburg, Md. Bucknall, Steve 1986-89 London, England Budko, Pete 1978-81 Lutherville, Md. Bunting, Bill 1967-69 New Bern, N.C. Burgess, Jason 1992 Charlotte, N.C. Burke, Dewey 2006-07 Philadelphia, Pa.			
Brown, William 1929-30 Brownlee, John 1982-83 Fort Worth, Texas Brust, Chris 1979-82 Babylon, N.Y. Buckley, Bruce 1974-77 Bladensburg, Md. Bucknall, Steve 1986-89 London, England Budko, Pete 1978-81 Lutherville, Md. Bunting, Bill 1967-69 New Bern, N.C. Burgess, Jason 1992 Charlotte, N.C. Burke, Dewey 2006-07 Philadelphia, Pa.			
Brownlee, John 1982-83 Fort Worth, Texas Brust, Chris 1979-82 Babylon, N.Y. Buckley, Bruce 1974-77 Bladensburg, Md. Bucknall, Steve 1986-89 London, England Budko, Pete 1978-81 Lutherville, Md. Bunting, Bill 1967-69 New Bern, N.C. Burgess, Jason 1992 Charlotte, N.C. Burke, Dewey 2006-07 Philadelphia, Pa.			Jersey City, N.J.
Brust, Chris 1979-82 Babylon, N.Y. Buckley, Bruce 1974-77 Bladensburg, Md. Bucknall, Steve 1986-89 London, England Budko, Pete 1978-81 Lutherville, Md. Bunting, Bill 1967-69 New Bern, N.C. Burgess, Jason 1992 Charlotte, N.C. Burke, Dewey 2006-07 Philadelphia, Pa.			
Buckley, Bruce 1974-77 Bladensburg, Md. Bucknall, Steve 1986-89 London, England Budko, Pete 1978-81 Lutherville, Md. Bunting, Bill 1967-69 New Bern, N.C. Burgess, Jason 1992 Charlotte, N.C. Burke, Dewey 2006-07 Philadelphia, Pa.			
Bucknáll, Steve 1986-89 London, England Budko, Pete 1978-81 Lutherville, Md. Bunting, Bill 1967-69 New Bern, N.C. Burgess, Jason 1992 Charlotte, N.C. Burke, Dewey 2006-07 Philadelphia, Pa.			
Budko, Pete 1978-81 Lutherville, Md. Bunting, Bill 1967-69 New Bern, N.C. Burgess, Jason 1992 Charlotte, N.C. Burke, Dewey 2006-07 Philadelphia, Pa.			
Bunting, Bill 1967-69 New Bern, N.C. Burgess, Jason 1992 Charlotte, N.C. Burke, Dewey 2006-07 Philadelphia, Pa.			
Burgess, Jason 1992 Charlotte, N.C. Burke, Dewey 2006-07 Philadelphia, Pa.			
Burke, Dewey 2006-07 Philadelphia, Pa.			, ,
Burns, Charlie 1962-63 Wadesboro, N.C.			
	Burns, Charlie	1962-63	Wadesboro, N.C.

cccc

	CCCC	
Calabria, Dante	1993-96	Beaver Falls, Pa.
Callahan, Peppy	1962-63	Smithtown, N.Y.
Campbell, Greg	1966	Bayonne, N.J.
Capel, Jason	1999-02	Fayetteville, N.C.
Carmichael, Billy	1920-22	
Carmichael, Cartwright	1922-24	
Carrington, George	1911-13	
Carson, Coy	1948-49	Asheville, N.C.
Carter, Jippy	1951, 1953	Charlotte, N.C.
Carter, Vince	1996-98	Daytona Beach, Fla.
Cathey, George	1928-29	Candler, N.C.
Chadwick, Dave	1969-71	Orlando, Fla.
Chamberlain, Bill	1970-72	New York, N.Y.
Chambers, Bill B.	1973-76	Greensboro, N.C.
Chambers, Bill L.	1970-72	Durham, N.C.
Chambers, Lenoir	1912-14	
Chandler, Stuart	1931-33	
Cherry, Scott	1990-93	Ballston Spa, N.Y.
Chilcutt, Pete	1988-91	Eutaw, Ala.
Choate, Page	1930-31	
Clark, Buddy	1955	Louisville, Ky.
Clark, Franklin "Rusty"	1967-69	Fayetteville, N.C.
Cleland, Thomas	1930-31	•
Cobb, Jack	1924-26	
Cole, Mervin	1948	
Colescott, Dave	1977-80	Marion, Ind.
Coley, Woody	1975-77	Lumberton, N.C.
Conlon, Martin	1961	
Cooke, Mike	1962-64	Mount Airy, N.C.
Copeland, Mike	2006-07	Winston-Salem, N.C.
Corson, Craig	1970-72	Contoocook, N.H.
Cota, Ed	1997-00	Brooklyn, N.Y.
Cox, John	1971	Sanford, N.C.
Creticos, Soc	1944	Philadelphia, Pa.
		•

Crompton, Geff	1974, 1978	Burlington, N.C.
Crotty, John	1958-60	Bayonne, N.J.
Cuneo, Frank	1940	
Cunningham, Billy	1963-65	Brooklyn, N.Y.
Cunningham, Bob	1956-58	New York, N.Y.
Curry, Ronald	1999, 2001	Hampton, Va.
Cuthbertson, Reynolds	1917-19	

DDDD

Dameron, Emerson	1930-31	Marion, N.C.
Daugherty, Brad	1983-86	Black Mountain, N.C.
Davis, Hubert	1989-92	Burke, Va.
Davis, Larry	1993-94	Denmark, S.C.
Davis, Robert	1914-16	
Davis, Walter	1974-77	Pineville, N.C.
Daye, James	1985-86	Burlington, N.C.
Deasy, Howard	1949-52	The Bronx, N.Y.
Dedmon, Lee	1969-71	Baltimore, Md.
Delany, Jim	1968-70	South Orange, N.J.
Denny, Jeff	1987-90	Rural Hall, N.C.
Devin, Billy	1924-25	
Dewell, John	1944	
Dillon, John "Hook"	1945-48	Savannah, Ga.
Dilworth, Ben	1938-40	
Dodderer, Bill	1924-26	Atlanta, Ga.
Doherty, Matt	1981-84	East Meadow, N.J.
Donnan, Dick	1944	
Donohue, Hugh	1959-60, 1962	Yonkers, N.Y.
Donohue, Jim	1960-62	Yonkers, N.Y.
Doughton, Ged	1976-79	Winston-Salem, N.C.
Dowd, William	1914, 1919	
Duls, Ferdinand	1911	

EEEE

	LLLL	
Earey, Mike	1970	Chapel Hill, N.C.
Edwards, Ben	1913-14	•
Edwards, Jesse	1930-32	
Eggleston, Don	1969-71	Charlotte, N.C.
Ellington, Wayne	2007	Wynnewood, Pa.
Elston, Darrell	1972-74	Tipton, Ind.
Elstun, Doug	1988	Overland Park, Kan.
Erwin, Roy	1912	
Erwin, Jesse	1920	Durham, N.C.
Everett, Charlie	2005	Charlotte, N.C.
Everett, Jim	2000-01	Charlotte, N.C.
Everett, Joe	2002	Charlotte, N.C.
Evtimov, Vasco	1997, 1999	Sofia, Bulgaria
Exum, Cecil	1981-84	Dudley, N.C.

FFFF

	FFFF	
Ferraro, Hal	1949-51	Arcadia, Kan.
Felton, Raymond	2003-05	Latta, S.C.
Fitch, Jack	1944	Etna, Pa.
Fletcher, Ralph	1966-68	Arlington, Va.
Floyd, John	1911	
Fogler, Eddie	1968-70	Flushing, N.Y.
Ford, Phil	1975-78	Rocky Mount, N.C.
Forte, Joseph	2000-01	Greenbelt, Md.
Foster, Brooks	2005	Boiling Springs, S.C.
Fox, Rick	1988-91	Nassau, The Bahamas
Frasor, Bobby	2006-07	Blue Island, III.
Frederick, Brad	1997-99	Lawrence, Kan.
Freedman, Ellis	1943	Harrisburg, Pa.
Frye, Jim	1966-68	Homewood, III.
Fuller, Walter	1915	

GGGG

Galantai, Bill	1963-64	Brooklyn, N.Y.
Garvin, Dick	1945	
Gauntlett, Tom	1965-67	Dallas, Pa.
Gersten, Bobby	1940-42	Long Beach, N.Y.
Geth, Ed	1993, 1995-96	Norfolk, Va.
Ginyard, Marcus	2006-07	Alexandria, Va.
Gipple, Dale	1969-71	Burlington, N.C.
Glace, Ivan "Jack"	1933-35	_
Glamack, George	1939-41	Johnston, Pa.
Glancy, Gene	1953	Belleville, N.J.
Goodwin, Frank	1955	Belleville, N.J.
Graham, Tom	1923	
Grandin, Elliott	1916	
Grant, Damion	2003-05	Kingston, Jamaica
Green, Danny	2006-07	North Babylon, N.Y.
Green, John	1930	Seattle, Wash.
Green, Winton	1922-23	
Greene, Hilliard	1955-56	Zebulon, N.C.
Greene, John	1989-90	Raleigh, N.C.
Gribble, Dickson	1966	Raleigh, N.C.
		•













Griffith, James	1919-20		Liipfert, Benjamin	1918-21	
Grimaldi, Vince	1951-53	Philadelphia, Pa.	Lobin, Ben	1955	
Grubar, Dick	1967-69	Schenectady, N.Y.	Long, Albert	1955	Durham, N.C.
	1937-38	Durham, N.C.		1911-14	Durnam, N.C.
Grubb, Foy	1937-30	Dumam, N.C.	Long, Henry Long, Meb	1913-14	
	нннн		Long, Morris	1933-34	
Hackney, Bunn	1925-27	High Point, N.C.	Lotz. Danny	1955-54	Northport N.V
		nigh Point, N.C.			Northport, N.Y.
Hackney, Rufus	1927-29	In also Olda	Lougee, Edgar	1943	Al O-l-
Hale, Steve	1983-86	Jenks, Okla.	Lutz, Loren	1976	Alamosa, Colo.
Hamilton, Jim	1947	Weir, Kansas	Lynch, George	1990-93	Roanoke, Va.
Hanby, Howard	1921	0.1.1.01.	Lynch, Percy	1918-19	0 1 110
Hanners, Dave	1974-76	Columbus, Ohio	Lynn, Clyde	1995-96	Greensboro, N.C.
Hansbrough, Tyler	2006-07	Poplar Bluff, Mo.			
Harper, Puny	1929-30	5		MMMM	
Harris, Kenny	1990-91	Petersburg, Va.	Madden, Kevin	1986, 1988-90	Staunton, Va.
Harris, William	1935		Maddie, Bud	1951, 1953-54	The Bronx, N.Y.
Harrison, Ray	1973-74	Greensboro, N.C.	Mahler, Carl	1922-23	
Harrison, William	1935	5	Makkonen, Timo	1981-84	Lahti, Finland
Harrison, William Jr.	1964	Durham, N.C.	Manuel, Jackie	2002-05	West Palm Beach, Fla.
Harry, Eric	1975-76	Durham, N.C.	Markham, William	1932	Greensboro, N.C.
Hartley, Dick	1943, 1947	High Point, N.C.	Markin, Walter	1945	Hartford City, Ind.
Harvel, William	1926		Marks, Don	1943	Chapel Hill, N.C.
Hassell, Pud	1964-65	Beaufort, N.C.	Marpet, Artie	1929-31	
Hassell, Ray	1964-66	Beaufort, N.C.	Martin, Warren	1982-83, 1985-86	Axton, Va.
Haywood, Brendan	1998-01	Greensboro, N.C.	Mathes, Albert	1940	Tampa, Fla.
Hayworth, Jim	1946-47	High Point, N.C.	May, David	1988-89	Greensboro, N.C.
Hayworth, Lewis	1942-44	High Point, N.C.	May, Sean	2003-05	Bloomington, Ind.
Henderson, Willis	1955	Charlotte, N.C.	McAdoo, Robert	1972	Greensboro, N.C.
Henry, David	1932-33		McCabe, Gerry	1954-56	The Bronx, N.Y.
Hensley, Marty	1987, 1989-90	Marion, Ind.	McCachren, Dave	1932-34	Knoxville, Tenn.
Hines, Wilmer	1931-33		McCachren, George	1943	Charlotte, N.C.
Hite, Ray	1972-74	Hyattsville, Md.	McCachren, Jim	1934-36	
Hoffman, Brad	1973-75	Columbus, Ohio	McCachren, William	1937, 1939	Raleigh, N.C.
Holland, Gehrmann	1957, 1959	Beaufort, N.C.	McCants, Rashad	2003-05	Asheville, N.C.
Holley, Jesse	2004-05	Roselle, N.J.	McComb, Ken	1961	White Plains, N.Y.
Holmes, Jonathan	2000-03	Bloomington, Ind.	McDonald, Monk	1921-24	
Homewood, Roy	1913-15		McDonald, Sam	1923-26	
Hooker, C.J.	2004-05	Palmer, Alaska	McDuffie, Lewis	1917	
Howard, Jimmy	1939-41	Norfolk, Va.	McInnis, Jeff	1994-96	Charlotte, N.C.
Huband, Kim	1970-72	Wilmington, N.C.	McKinney, Bones	1946	Durham, N.C.
Hudock, Jim	1960-62	Tunkhannock, Pa.	McKnight, Roy	1911-12	Chapel Hill, N.C.
Hughes, Red	1946	Atlanta, Ga.	McLamb, Phillip	2002-04	Charlotte, N.C.
Hunter, Curtis	1983, 1985-87	Durham, N.C.	McNairy, Charlie	1995-97	Kinston, N.C.
Hutchinson, Joel	1930		McSweeney, Bryan	1962-64	Hewlett, N.Y.
Hyatt, Rodney	1987-88	Wadesboro, N.C.	Melendez, Orlando	1999-02	Juana Diaz, Puerto Rico
			Meroney, David	1937	
	JJJJ		Miller, Jonathan	2003-04	Burlington, N.C.
Jamison, Antawn	1996-98	Charlotte, N.C.	Miller, Larry	1966-68	Catasauqua, Pa.
Jamison, Roger	1972		Miller, Wes	2005-07	Charlotte, N.C.
Jenkins, Joe	1988	Elizabeth City, N.C.	Minor, William	1935	Charlotte, N.C.
Johnson, John	1916		Mirken, Mark	1965-67	Brooklyn, N.Y.
Johnson, Will	2000-03	Hickory, N.C.	Mock, Bernie	1944	Waynesville, N.C.
Johnston, Donn	1971-73	Jamestown, N.Y.	Moe, Doug	1959-61	Brooklyn, N.Y.
Jones, Bobby	1972-74	Charlotte, N.C.	Moe, Donnie	1966-67	Brooklyn, N.Y.
Jones, Charles	1932		Montross, Eric	1991-94	Indianapolis, Ind.
Jones, Harry	1961-62	Charlotte, N.C.	Moore, James	1931	Trenton, N.C.
Jordan, Jim	1945-46	Chester, Pa.	Moore, Jim	1966	Wilmington, N.C.
Jordan, Michael	1982-84	Wilmington, N.C.	Morris, Billy	1926-28	D 1
			Morris, Cliff	1984-85	Durham, N.C.
<u></u>	KKKK	D 11 111	Morris, John	1919-21	B 1
Kappler, Hugo	1949-51	Brooklyn, N.Y.	Morrison, Brian	2001-02	Redmond, Wash.
Karl, George	1971-73	Penn Hills, Pa.	Morrison, Ian	1965	St. Petersburg, Fla.
Katz, Art	1962-64	Williston Park, N.Y.	Mullis, Pete	1936-38	
Kaveny, Paul	1935-36	Montclair, N.J.		AIAIAIAI	
Kearns, Tommy	1956-58	Bergenfield, N.J.	None Fritz	NNNN	Curchaga F-II- Obi-
Kenny, Eric	1979-81	Asheville, N.C.	Nagy, Fritz	1943	Cuyahoga Falls, Ohio
Kepley, Dick	1958-59, 1961	Roanoke, Va.	Nathan, Mark	1948	Dakes C
Kocornik, Dick	1954	West Orange, N.J.	Ndiaye, Makhtar	1997-98	Dakar, Senegal
Kohler, Norm	1947-48	New York, N.Y.	Neal, David	1995-96	Raleigh, N.C.
Koonce, Donald	1924	011 511 111	Nearman, Sherman "Nemo"	1947-50	Charleston, W.Va.
Krafcisin, Steve	1977	Chicago Ridge, III.	Neiman, Abe	1922	Halland C.
Krause, Dieter	1961-63	Norfolk, Va.	Neiman, David	1930	Hallandale, Fa.
Kuester, John	1974-77	Richmond, Va.	Nelson, Melvin	1934-36	Cil Cit- N C
Kupchak, Mitch	1973-76	Brentwood, N.Y.	Newby, Terrence	1997-00	Siler City, N.C.
			Newcombe, Arthur	1926	Decide and ALC
	LLLL	10/	Noel, David	2003-06	Durham, N.C.
Laczkowski, Matt	2000	Westminster, Md.	Norfolk, Ira	1945	Baltimore, Md.
LaGarde, Tommy	1974-77	Detroit, Mich.	Norwood, Michael	1986-87	Henderson, N.C.
Landry, Pearce	1994-95	Greensboro, N.C.	Nyimicz, Dan	1948-49	Rahway, N.J.
Lang, Kris	1999-02	Gastonia, N.C.		0000	
Larese, York	1959-61	New York, N.Y.	0/0	0000	New Year NIX
Lawson, Ty	2007	Clinton, Md.	O'Donnell, John	1972-74	New York, N.Y.
Lebo, Jeff	1986-89	Carlisle, Pa.	O'Koren, Mike	1977-80	Jersey City, N.J.
Lewis, Bob	1965-67	Washington, D.C.	Okulaja, Ademola	1996-99	Berlin, Germany
Lifson, Al	1952-55	Elizabeth, N.J.	Owens, Max	1998-01	Macon, Ga.
Likins, Paul Lineberger, Henry	1952-55 1924, 1926	Elkhart, Ind.			

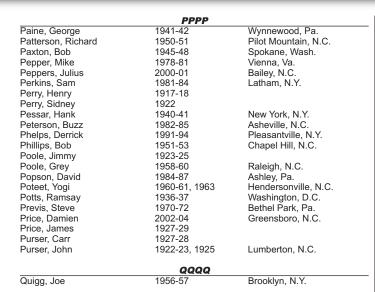












1930-37	DIOOKIYII, IN. I.
RRRR	
1953-57	Hoboken, N.J.
1913	
1952	Asheboro, N.C.
1913	
1991-94	The Bronx, N.Y.
1987-89	Virginia Beach, Va.
1963-65	Pantego, N.C.
1988-91	Binghamton, N.Y.
1911	
1939-40	
1982	Mt. Olive, N.C.
2006	Chapel Hill, N.C.
1990-93	Heusenstamm, Germany
1985	Andrews, N.C.
1940-42	Smithfield, N.C.
1956-57	Hillsborough, N.C.
1955-57	The Bronx, N.Y.
1920	
1991	Bradenton, Fla.
1936-38	Salisbury, N.C.
1949	Trenton, N.J.
	1953-57 1913 1952 1913 1991-94 1987-89 1963-65 1988-91 1911 1939-40 1982 2006 1990-93 1985 1940-42 1956-57 1955-57 1920 1991

	SSSS	
Salvadori, Kevin	1991-94	Pittsburgh, Pa.
Salz, Harvey	1958-60	Brooklyn, N.Y.
Sanders, Byron	2003-06	Gulfport, Miss.
Satterfield, Henry	1928-29	Chattanooga, Tenn.
Scholbe, Roger	1946-48	Milwaukee, Wisc.
Schwartz, Ernie	1951-53	Philadelphia, Pa.
Scott, Charles	1968-70	New York, N.Y.
Scott, Melvin	2002-05	Baltimore, Md.
Scruggs, Boyce	1916	
Searcy, Roy	1956-58	Draper, N.C.
Severin, Paul	1939-41	Tarentum, Pa.
Shaffer, Charlie	1962-64	Chapel Hill, N.C.
Shaffer, Dean	1981-82	Durham, N.C.
Shaffer, Lee	1958-60	Pittsburgh, Pa.
Shaver, Tony	1974	High Point, N.C.
Shepard, Carlyle	1917, 1920-21	,
Shytle, Ed	1941-42	Hendersonville, N.C.
Sides, Robert	1927	
Smith, James	1974	Lantana, Fla.
Smith, Julian	1941-42	Farmville, N.C.
Smith, Junius	1911-13	
Smith, Kenny	1984-87	Queens, N.Y.
Smith, Larry	1992	Smithfield, N.C.
Smith, Mike	1966	Indianapolis, Ind.
Smith, Ranzino	1985-88	Chapel Hill, N.C.
Smith, Winslow	1931	
Smithwick, Jim	1965-66	
Stackhouse, Jerry	1994-95	Kinston, N.C.
Stahl, Ed	1973-75	Columbus, Ohio
Stanley, Ray	1958-60	Brookyn, N.Y.
Stephenson, Travis	1992-93	Angier, N.C.
Stepheson, Alex	2007	Los Angeles, Calif.
Stevenson, Buster	1944	
Strong, George	1913	
Suggs, Reid	1941-42	Thomasville, N.C.
Sullivan, Pat	1991-93, 1995	Bogota, N.J.

0	1000.07	5
Sullivan, Ryan	1996-97	Bogota, N.J.
Sutton, Ed	1955	Cullowhee, N.C.
Swartzberg, Fred	1948	High Point, N.C.
	TTTT	
Tandy, George	1914, 1916	
Taylor, Cooper	1952, 1954	Raleigh, N.C.
Tennent, Charles	1914-15	3 /
Tennent, George	1916-18	
Terrell, Simon	1950	Warrenton, N.C.
Terry, Reyshawn	2004-07	Winston-Salem, N.C.
Thomas, Quentin	2005-07	Oakland, Calif.
Thompson, Clive	1945	Washington, D.C.
Thompson, Deon	2007	Torrance, Calif.
Thorne, Charlie	1949-51	Camp Hill, Pa.
Thorne, Taylor	1946-48	Rocky Mount, N.C.
Tillett, William	1911-13	
Tsantes, John	1949-50	Wilmington, N.C.
Turk, Irving	1950	Rocky Mount, N.C.
Tuttle, Gerald	1967-69	London, Ky.
Tuttle, Richard	1969-71	London, Ky.
Tyndall, Webb	1996-97	Kinston, N.C.
	VVVV	
Valentine, Keith	1976	Richmond, Va.
Vanstory, William	1927-28	
Vayda, Jerry	1953-56	Bayonnne, N.J.
Vinroot, Richard	1962	Charlotte, N.C.
Virgil, John	1977-80	Elm City, N.C.
viigii, ooiiii	1377 00	Eiiii Oity, N.O.
	wwww	
Waddell, Charles	1973-74	Southern Pines, N.C.
,		Southern Filles, N.C.
Wakeley, William	1911	EII: 14/1/
Wallace, Jack	1951-53	Elkins, W.Va.
Wallace, Rasheed	1994-95	Philadelphia, Pa.
Walsh, Donnie	1960-62	Riverdale, N.Y.
Washington, Donald	1973	Washington, D.C.
Watson, Bill	1939	
Weathers, Virgil	1932-34	Shelby, N.C.
Webb, Ricky	1968-69	Greenville, N.C.
Webster, Bernie	1935-36	Greensboro, N.C.
Wells, Darius	1950-51	Roseboro, N.C.
Wenstrom, Matt	1990-93	Katy, Texas
White, Jim	1943, 1946-47	Kannapolis, N.C.
White, Kenny	2000	Chatanooga, Tenn.
White, William	1949-51	Brooklyn, N.Y.
Whitehead, Gra	1968	Scotland Neck, N.C.
Wiel, Randy	1976-79	Curacao, N.A.
Wiley, John	1930	
Wilkins, Thomas	2006	Cary, N.C.
Williams, Donald	1992-95	Garner, N.C.
Williams, Jawad	2002-05	Cleveland, Ohio
•	2005	Bremerton, Wash.
Williams, Marvin		
Williams, Scott Christopher	1987-90	Hacienda Heights, Calif.
Williams, Scott Carmichael	1998-99	Lawrence, Kan.
Williams, Shammond	1995-98	Greenville, S.C.
Wilson, Don	1942	Northbrook, III.
Winstead, Skippy	1953-54	Roxboro, N.C.
Wolf, Jeff	1977-80	Kohler, Wisc.
Wolf, Joe	1984-87	Kohler, Wisc.
Wood, Al	1978-81	Gray, Ga.
Wood, Surry	2006-07	Raleigh, N.C.
Woodall, Junius	1921	ranoign, mor
Worley, Dick	1938-39	
Worthy, James		Castonia N.C
	1980-82	Gastonia, N.C.
Wright, Brandan	2007	Nashville, Tenn.
Wright, Henry	1937	Andrews, S.C.
Wright, Robert	1913	
Wuycik, Dennis	1970-72	Ambridge, Pa.
<u></u>	YYYY	
Yokley, John	1964-66	Mount Airy, N.C.
Yonakor, Rich	1977-80	Euclid, Ohio
Young, Bob	1955-57	New York, N.Y.
5 ,		•
	ZZZZ	
Zaliagiris, Tom	1975-78	Livonia, Mich.
Zwikker, Serge	1994-97	Maassluis, The Netherlands

Current team members in bold.

Hometown information compiled from rosters in UNC Basketball media guides and is not available for all players. Please send corrections or additions to mattbowers@unc.edu.





History & Record Book Statistics for 1,000-Point Scorers







Year	Name	G	FG	FGA	PCT	3PT	3PA	PCT FT	FTA	PCT	OR	TR AVG AST	то	PF	STL	BLK	PTS	AVG
74-78	Ford, Phil	123	865	1640	52.7	0	0	0.0 560	693	80.8	0	261 2.1 753	0	228	163	5	2290	18.6
80-84	Perkins, Sam	135	786	1364	57.6	12	28	42.9 561	705		0	1167 8.6 160	185	350	125	245	2145	15.9
54-57	Rosenbluth, Lennie	76	721	1571	45.9	0	0	0.0 603	815		0	790 10.4 0	0	210	0	0	2045	26.9
77-81	Wood, Al	126	825	1474	56.0	0	0	0.0 365	478	76.4	0	624 5.0 171	0	328	126	64	2015	16.0
67-70	Scott, Charles	91	805	1678	48.0	0	0	0.0 397	547	72.6	0	649 7.1 193	0	217	0	0	2007	22.1
65-68	Miller, Larry	91	765	1498	51.1	0	0	0.0 452	661	68.4	0	834 9.2 0	0	224	0	0	1982	21.8
95-98	Jamison, Antawn	104	787	1364	57.7	8	27	29.6 392	635	61.7	376	1027 9.9 93	183	256	93	85	1974	19.0
82-86	Daugherty, Brad	135	760	1226	62.0	0	1	0.0 392	560	70.0	0	1003 7.4 214	295	402	92	146	1912	14.2
73-77	Davis, Walter	119	754	1420	53.1	0	0	0.0 355	459	77.3	0	670 5.6 409	0	247	149	38	1863	15.7
64-67	Lewis, Bob	83	662	1352	49.0	0	0	0.0 512	660	77.6	0	510 6.1 0	0	194	0	0	1836	22.1
81-84	Jordan, Michael	101	720	1333	54.0	34	76	44.7 314	420	74.8	0	509 5.0 181	200	271	169	71	1788	17.7
76-80	O'Koren, Mike	117	643	1124	57.2	0	0	0.0 479	660	72.6	0	815 7.0 348	0	327	183	37	1765	15.1
89-93	Lynch, George	140	711	1369	51.9	11	32	34.4 314	482	65.1	431	1097 7.8 233	318	386	241	60	1747	12.5
02-05	McCants, Rashad	98	614	1263	48.6	221	553	41.5 272	377	72.1	147	397 4.1 204	221	237	145	61	1721	17.6
62-65	Cunningham, Billy	69	656	1387	47.3	0	0	0.0 397	633	62.7	0	1062 15.4 0	0	262	0	0	1709	24.8
87-91	Fox, Rick	140	633	1221	51.8	153	394	38.8 284	375	75.7	0	594 4.2 323	339	405	197	44	1703	12.2
83-87	Smith, Kenny	127	628	1226	51.2	87	213	40.8 293	356	82.3	0	283 2.2 768	373	185	195	6	1636	12.9
90-94	Montross, Eric	139	626	1070	58.5	0	0	0.0 375	601	62.4	381	941 6.8 86	211	408	63	169	1627	11.7
01-05	Williams, Jawad	128	591	1214	48.7	124	355	34.9 320	442	72.4	231	615 4.8 192	288	225	90	86	1626	12.7
88-92	Davis, Hubert	137	557	1118	49.8	197	453	43.5 304	371	81.9	98	248 1.8 179	135	129	108	23	1615	11.8
72-76	Kupchak, Mitch	119	651	1110	58.6	0	0	0.0 309	465	66.5	0	1006 8.5 160	0	214	15	32	1611	13.5
85-89	Lebo, Jeff	133	524	1095	47.9	211	493	42.8 308	367	83.9	0	327 2.5 580	263	284	159	7	1567	11.8
86-89	Reid, J.R.	96	584	972	60.1	0	0	0.0 384	575	66.8	0	731 7.6 159	292	304	109	86	1552	16.2
86-90	Williams, Scott	138	595	1080	55.1	4	17	23.5 314	496	63.3	0	861 6.2 124	266	443	140	161	1508	10.9
91-95	Williams, Donald	126	516	1192	43.3	221	572	38.6 239	321	74.5	62	252 2.0 202	132	130	93	6	1492	11.8
69-72	Wuycik, Dennis	87	519	880	59.0	0	0	0.0 431	517	83.4	0	556 6.4 193	0	266	0	0	1469	16.9
98-02	Capel, Jason	120	453	1022	44.3	164	437	37.5 377	458	82.3	214	807 6.7 329	257	302	123	23	1447	12.1
94-98	Williams, Shammond	134	460	1012	45.5	233	578	40.3 292	344	84.9	55	332 2.5 399	271	164	92	2	1445	10.8
97-01	Haywood, Brendan	141	541	849	63.7	0	0	0.0 329	554	59.2	323	839 6.0 118	223	345	47	304	1411	10.0
98-02	Lang, Kris	128	576	1078	53.4	0	1	0.0 240	387	62.0	219	678 5.3 74	155	216	81	81	1392	10.9
66-69	Clark, Rusty	91	513	1003	51.1	0	0	0.0 313	448	69.9	0	929 10.2 35	0	282	0	0	1339	14.7
55-58	Brennan, Pete	81	413	991	41.7	0	0	0.0 506	715	70.8	0	854 10.5 0	0		0	0	1332	16.4
51-55	Lifson, Al	90	477	1211	39.4	0	0	0.0 368	581	63.3	0	154 3.9 0	0	0	0	0	1322	14.7
85-90	Madden, Kevin	134	519	893	58.1	29	84	34.5 229	346	66.2	0	475 3.5 217	210		100	35	1296	9.7
70-73	Karl, George	94	494	964	51.2	0	0	0.0 305	391	78.0	0	279 3.0 394	0	278	0	0	1293	13.8
99-01	Forte, Joseph	69	479	1055	45.4	111	302	36.8 221	273		99	399 5.8 210	169		121	12	1290	18.7
58-61	Larese, York	72	468	1057	44.3	0	0	0.0 351	441	79.6	0	407 5.7 73	0		0	0	1287	17.9
05-07	Hansbrough, Tyler	69	427	783	54.5	0	0	0.0 429	568		228	544 7.9 85	151	178		40	1286	18.6
95-98	Carter, Vince	103	481	880	54.7	99		36.8 206				466 4.5 197	123	190		80	1267	12.3
71-74	Jones, Bobby	92	522	859	60.8	0	0	0.0 220	343		0	817 8.9 285	0	239	0	0	1264	13.7
96-00	Cota, Ed	138	438	969	45.2	93	250	37.2 292	398	73.4	106	517 3.7 1030	470	176		25	1261	9.1
02-05	Felton, Raymond	101	414	978	42.3		464		353		69	417 4.1 698	233	233	192	27	1260	12.5
95-99	Okulaja, Ademola	139	424 511	967	43.8		382	37.4 263 57.5 186	387		310	890 6.4 327	256	273		33	1254	9.0
83-87	Wolf, Joe	128	511	928	55.1	23	40	57.5 186		76.5		707 5.5 243	207	279		39	1231	9.6
79-82	Worthy, James	84 77	485	896	54.1	0	11	0.0 249		65.2 71.7		620 7.4 208	94	211	117	94	1219	14.5
02-05 53-56	May, Sean Vayda, Jerry	77 92	442 398	862 981	51.3 40.6	0	11 0	0.0 329 0.0 391	459 584		267 0	771 10.0 113 508 7.8 64	183 81	188 185	100	94	1213 1187	15.8 12.9
				876				40.8 309		76.1				230				
80-84 87-91	Doherty, Matt Chilcutt, Pete	129 140	418 483	904	47.7 53.4	20 20	49 58	34.5 164	231		0		197 226			30 83	1165 1150	9.0
93-96	McInnis, Jeff	100	403	878	45.9	138	348	39.7 184	256		63	766 5.5 188 277 2.8 435	200	155 177	108	0	1128	11.3
90-94	Reese, Brian	134	435	869	50.1			31.8 196		64.3	185	436 3.3 266	260		70	17	1113	8.3
90-94	Calabria, Dante	134	373	825	45.2	47 193	469	41.2 159		71.9	115	426 3.2 336	195		115	8	1098	8.3
93-95	Stackhouse, Jerry	69	353	712	49.6	39	110	35.5 335	465		171	456 6.6 162	198		92	<u> </u>	1080	15.7
66-69	Bunting, Bill	95	398	774	51.4	0	0	0.0 273		74.0		612 6.4 42	0	264		0	1069	11.3
57-60	Shaffer, Lee	95 75	400	901	44.4	0	0	0.0 273		76.7		606 8.1 30	0	199		0	1053	14.0
68-71	Dedmon, Lee	89	378	786	48.1	0	0	0.0 263		67.8		729 8.2 180	0	303		0	1019	11.4
44-48	Dillon, John	- 00	380	, 00	10.1	0	0	0.0 258	300	07.0		. 20 0.2 100		000			1018	11.1
50-53	Grimaldi, Vince	81	424	1261	33.6	0	0	0.0 230	310	54.8							1018	12.6
73-77	LaGarde, Tommy	102	367	630	58.3	0	0	0.0 273	358		0	545 5.3 82	0	191	44	46	1007	9.9
	dicates current players										-					-		

4-TIME

Bold indicates current players

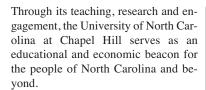
Note: Complete statistics are not available for players prior to the formation of the Atlantic Coast Conference in 1953-54.











HISTORY

- The University of North Carolina at Chapel Hill was the nation's first state university to open its doors and the only public university to award degrees in the 18th century.
- Authorized by the N.C. Constitution in 1776, the university was chartered by the N.C. General Assembly Dec. 11, 1789, the same year George Washington first was inaugurated as president.
- The cornerstone was laid for Old East, the nation's first state university building, Oct. 12, 1793. Hinton James, the first student, arrived from Wilmington, N.C., Feb. 12, 1795.

RECENT RANKINGS & RATINGS

- Several national publications regularly publish rankings that listed Carolina prominently in categories ranging from academic quality to affordability to diversity to engagement to international presence. Recent highlights include:
- 1st among the 100 best U.S. public colleges and universities that offer the best combination of top-flight academics and affordable costs as ranked by Kiplinger's Personal Finance magazine. 1st for six consecutive times since Kiplinger's began these periodic surveys in
- 5th-best public university in U.S. News & World Report's 2008 "Best Colleges" guidebook for the seventh consecutive year. 1st among public campuses for the third consecutive year. 9th overall in "Great Schools, Great Prices."
- Among 25 "New Ivy" campuses in the 2007 Kaplan/Newsweek "How to Get into College Guide." Includes schools with first-rate academic programs fueling their rise in national stature. Reports Newsweek: "If a moviemaker needs an idyllic setting for a film about college life, Chapel Hill might just take the prize."
- A "best value" among 81 schools chosen for "America's Best Value Colleges, 2006 Edition" by The Princeton Review/Random House for outstanding academics, relatively low costs and generous financial aid packages. 2nd appearance in a row for UNC.

CAROLINA ATHLETICS EXECUTIVE STAFF

Dick Baddour, Athletic Director

Larry Gallo, Senior Associate Athletic Director Martina Ballen, Senior Associate A.D./Business & Finance John Blanchard, Senior Associate A.D./Student-Athlete Services Beth Miller, Senior Associate A.D./Olympic Sports

Willie Scroggs, Senior Associate A.D./Operations & Facilities Clint Gwaltney, Associate A.D./Smith Center & Ticket Operations Steve Kirschner, Associate A.D./Athletic Communications Rick Steinbacher, Associate A.D./Marketing & Promotions Michael Beale, Assistant A.D./Director of Marketing Jeff Connors, Assistant A.D./Strength & Conditioning

Ellen Culler, Assistant A.D./Football & Olympic Sports Operations Amy Herman, Assistant A.D./Compliance & Financial Services Susan Maloy, Assistant A.D./Eligibility & Certification John Montgomery, Rams Club President

> • 1st among major U.S. universities – for the 6th time in 8 years - in the percentage of African-American students in the first-year class, according to The Journal of Blacks in Higher Education. The 470 black first-year students enrolled at UNC in fall 2006 marked a 13 percent increase from 2005. At 12.3 percent of the total class, this was the second-highest percentage reported by the Journal since its annual survey began in 1993.

DEGREE PROGRAMS

· Carolina offers bachelor's, master's, doctoral and professional degrees in academic areas critical to North Carolina's future: business, dentistry, education, law, medicine, nursing, public health and social work, among others.

UNC ADMINISTRATION



DR. JAMES MOESER

Chancellor




DICK BADDOUR

Athletic Director



DR. JACK **EVANS**

Faculty Representative





















over NC State.

In May 1980, the Department of Athletics, in conjunction with the Educational Foundation, embarked on a mission to raise millions of dollars from private donations to construct an arena. The real inspiration for the fund-raising effort came from the campaign chairman, the late Hargrove "Skipper" Bowles.

Six years, 2,362 donors and over \$34 million later, the premiere basketball arena in America became a reality. Dedicated in September 1986 as the Dean Edwards Smith Center, the 300,000-squarefoot structure stands on seven and one-half acres on the University's south campus. Over 20,000 cubic yards of rock were removed to make room for the 340-foot-wide, 380-foot-long and 140-foot-high building.

arolina basketball is competing in 2007-08 in the Dean E. Smith Center for the 23rd season. The Tar Heels have played 299 regular-season games in the Smith Center in front of a combined audience of more than 6 million fans. Carolina is 251-48 in the Smith Center, an impressive winning mark of 84.0 percent.

Carolina was once again third in the nation last year in home attendance, attracting more than 20,600 fans per game. The Tar Heels have been in the top five in the national attendance leaders in 20 of the last 21 seasons.

The first game in the Smith Center featured No. 1 Carolina defeating No. 3 Duke, 95-92, in a battle of unbeaten teams on Jan. 18, 1986. The first Tar Heel basket was scored by Carolina center Warren Martin off a pass from Kenny Smith.

Last year, the Tar Heels went 16-1 at home and have a 56-7 record at home in Roy Williams' four years as head coach. Dean Smith led the Tar Heels to a 133-17 record in the building that bears his name.

RECENT RENOVATIONS

The Smith Center has undergone a number of improvements to keep it on the cutting edge of basketball arenas.

In 2006-07, the playing floor was completely refinished and the seats in the lower lever and upper level ring were replaced. In early 2008, the Carolina Basketball Museum will open in the new Williamson Athletics Center, adjacent to the Koury Natatorium.

Four high-resolution video boards were installed for the 2005-06 season. The boards measure 17.8 feet x 23.6 feet, making them among the largest indoor boards in the country.

Three years ago, two 50-foot, high-resolution ribbon boards were added to the fascia around the upper level and a 40-foot video board was added to the front of the scorer's table.

In the early 2000s, the UNC locker room and weight room were completely renovated. A new media center was built and the Bowles Room and Rams Club offices were retrofitted to include a practice gym.

In 2000-01, a standing-roomonly section reserved for students opened on the baseline closest to the Carolina bench. The Rams Club funded a \$150,000 renovation that allowed approximately 400 students to move courtside.

As a multi-purpose facility, the Smith Center has played host to a wide range of athletic events and concerts. In 1987, U.S. Olympic Festival basketball attracted a Smith Center record crowd of 23,713 for the gold medal game. In 1988, the venue served as the site of the first and second rounds of the NCAA East Regional. In 1994, the Smith Center hosted the NCAA Division I Wrestling Championships, attracting a three-day total of over 60,000 fans.

In 1999, the Smith Center and Koury Natatorium served as the basketball and aquatic venues for the 1999 Special Olympics World Summer Games.

Kenny Rogers staged the first concert in the arena on April 12, 1986. Other entertainers to perform here include Guns n' Roses, the Grateful Dead, Garth Brooks and James Taylor.

Adjacent to the Smith Center is the Maurice J. Koury Natatorium. The natatorium features an eight-lane, 50-meter pool.

The Smith Center and Koury Natatorium also host such community activities as the commencement ceremonies for four local high schools, University Blood Drive, University Career Fairs and UNC's December and May Commencement Exercises. Thousands of school children visit the Smith Center annually.

Prior to moving into the Smith Center, Carolina played its home games at Carmichael Auditorium. The Tar Heels were 169-20 at Carmichael. UNC debuted there on Dec. 4, 1965, against William and Mary, and finished play on Jan. 4, 1986, in a win

CAROLINA IN THE SMITH CENTER

	Overall	ACC
Year	Record	Record
1985–86	6-1	5-1
1986–87	13-0	7-0
1987–88	9-2	6-1
1988–89	12-2	6-1
1989–90	11-2	5-2
1990–91	11-2	5-2
1991–92	13-2	6-2
1992–93	12-0	8-0
1993–94	14-1	7-1
1994–95	12-1	7-1
1995–96	9-3	5-3
1996–97	11-1	7-1
1997-98	12-1	7-1
1998-99	12-2	6-2
1999-00	7-5	5-3
2000-01	12-2	7-1
2001-02	6-9	3-5
2002-03	13-5	5-3
2003-04	12-2	6-2
2004-05	15-0	8-0
2005-06	13-4	5-3
2006-07	16-1	7-1
Totals	251-48	133-36
	(.840)	(.787)

√Record versus non-conference opponents is 118-12 (.908).

√All-time Smith Center attendance (entering 2006-07) is 6,021,879.

GREAT GAMES

- On Jan. 27, 1993, UNC trailed Florida State by 21 points with 11:48 to play in the game, but rallied for an 82-77 win. George Lynch's steal and dunk gave UNC the lead.
- On Feb. 3, 1994, No. 2 Carolina beat No. 1 Duke, 89-78, in the first-ever matchup between the rivals in which the teams held the top two spots in the Associated Press poll.
- UNC and Duke repeated their No. 1 vs. No. 2 battle on Feb. 5, 1998, as the second-ranked Tar Heels routed the top-rated Blue Devils, 97-73. Antawn Jamison scored 35 points that evening, one of three occasions he netted at least 35 points in the Smith Center
- On Feb. 8, 1992, UNC rallied from 22 points down to beat Wake Forest, the largest

comeback in school history.

- On March 6, 2005, Marvin Williams' threepoint play with 17 seconds to go gave Carolina a 75-73 win over Duke to clinch the ACC regularseason title. Sean May had 26 points and 24 rebounds in the win.
- On Feb. 15, 2006, Georgia Tech led by as many as 20 points, but Tyler Hansbrough scored a Smith Center record 40 points to lead the Tar Heels to an 82-75 win.

THE SMITH CENTER JERSEYS

One of the most prominent features in the Smith Center is the series of banners rewarding the accomplishments of Carolina players and teams, including national championship banners for 1923-24, 1956-57, 1981-82, 1992-93 and 2004-05. Also hanging high above the playing floor are 43 replica jerseys honoring Carolina's greatest individual standouts. To read more about the Smith Center jerseys, please see p. 126-135.







History & Record Book Smith Center Records 2007



TEAM RECORDS: SINGLE-GAME

Note: The "vs." designation means the record was established by UNC; the "by" designation means the record was established by an opposing team or a team competing in an NCAA Tournament game at the Dean E. Smith Center.

Most Points

129 vs. VMI, Dec. 17, 1994 122 vs. Miami (Fla.), Dec. 6, 1986

Most Points in a Half

77 vs. VMI, Dec. 17, 1994 (1st half) 72 vs. Miami (Fla.), Dec. 6, 1986 (1st half)

Largest Halftime Lead

47 vs. Florida Atlantic, Dec. 19, 2006 (65-18)

Largest Margin of Victory by UNC

68 vs. The Citadel, Feb. 18, 1991 (118-50) 53 vs. East Tennessee State, Feb. 18, 1987 (118-65) 53 vs. Cleveland State, Nov. 22, 2005 (112-55) 53 vs. Gardner-Webb, Nov. 19, 2006 (103-50) 53 vs. Florida Atlantic, Dec. 19, 2006 (105-52)

Most Points in a Loss by UNC

114 vs. Wake Forest, Dec. 20, 2003 (114-119) (3OT) 97 vs. Iowa, Jan. 7, 1989 (97-98)

Largest Margin of Defeat for UNC

29 vs. Duke, Jan. 31, 2002 (58-87) 22 vs. Wake Forest, Jan. 5, 2002 (62-84) 20 vs. Duke, Feb. 27, 1999 (61-81) 18 vs. NC State, Jan. 23, 2002 (59-77)

Most Opponent Points

119 by Wake Forest, Dec. 20, 2003 (3OT) 99 by NC State, Feb. 22, 1992 98 by Iowa, Jan. 7, 1989 98 by Kentucky, Dec. 7, 2002

Fewest Points by UNC

50 vs. Princeton, Dec. 13, 1997 59 vs. NC State, Jan. 15, 1997

Fewest Opponent Points

39 by Clemson, Feb. 16, 1995 42 by Central Florida, Dec. 2, 1989 42 by Princeton, Dec. 13, 1997

Most Points, Both Teams

233 vs. Wake Forest, Dec. 20, 2003 (114-119) (3OT) 218 vs. VMI, Dec. 17, 1994 (129-89) 201 vs. Old Dominion, Dec. 1, 1992 (119-82)

Fewest Points, Both Teams

92 vs. Princeton, Dec. 13, 1997 (50-42) 105 vs. Clemson, Feb. 16, 1995 (66-39)

Most Field Goals

53 vs. VMI. Dec. 17, 1994 48 vs. The Citadel, Feb. 18, 1991

Most Field Goal Attempts

91 by VMI, Dec. 17, 1995 90 vs. Wake Forest, Dec. 20, 2003 (3OT)

Highest Field Goal Percentage

.754 vs. Old Dominion, Dec. 1, 1992

Highest Field Goal Percentage in a Half

.857 vs. Old Dominion, Dec. 1, 1992 (24 of 28, 2nd

Most Free Throws Made 41 vs. Clemson, Jan. 28, 1998 37 vs. Louisville, Dec. 17, 1998 36 vs. Maryland, Feb. 15, 2004

Most Free Throw Attempts

59 vs. Clemson, Jan. 28, 1998

Most Three-Point Field Goal Attempts

42 by Clemson, Jan. 15, 1994 40 by VMI, Dec. 17, 1994 40 by Tennessee Tech, Dec. 12, 1999

Most Three-Point Field Goals Made

17 vs. Florida State, Jan. 25, 1995 16 by Georgia Tech, Feb. 10, 1996 16 vs. NC A&T, Dec. 27, 2001

Highest Three-Point Field Goal Percentage

(min. eight made)

.889 vs. Stetson, Dec. 3, 1986 (8 for 9)

Most Blocked Shots

14 vs. NC State, Jan. 5, 1994 14 vs. Virginia, Feb. 19, 1994 14 vs. VMI, Dec. 17, 1994

Most Rebounds

61 vs. Virginia, Jan. 21, 1999

60 vs. Buffalo, Dec. 8, 1998


60 vs. Middle Tennessee State, Feb. 1, 1997 60 vs. Cleveland State, Nov. 22, 2005

Most Assists

37 vs. VMI, Dec. 17, 1994 35 vs. Stetson, Dec. 3, 1986 35 vs. The Citadel, Feb. 18, 1991

Most Personal Fouls

41 by Clemson, Jan. 28, 1998 34 by Louisville, Dec. 17, 1998 34 by Cleveland State, Nov. 22, 2005




Tyler Hansbrough scored a Smith Centerrecord 40 points against Georgia Tech on Feb. 15, 2006.











TEAM RECORDS: SEASON

Highest Scoring Average

95.2 in 1986-87 (1,238 in 13 games)

95.0 in 1988-89 (1,330 in 14 games)

95.0 in 1991-92 (1,425 in 15 games)

Highest Average Victory Margin

26.6 in 2006-07 26.5 in 2004-05 23 4 in 1986-87

Highest Scoring Average Per Game Allowed

83.2 in 1989-90 (1,082 in 13 games)

Highest Field Goal Percentage

.577 in 1985-86 (237 of 411)

Highest Free Throw Percentage

.740 in 1986-87 (231 of 312)

Highest Three-Point Field Goal Percentage

.451 in 1986-87 (79 of 175)

INDIVIDUAL RECORDS

Most Points

(35 or More Points)

- 40 Tyler Hansbrough vs. Georgia Tech, Feb. 15,
- Joseph Forte vs. Tulsa, Nov. 11, 2000
- Lionel Simmons (LaSalle) vs. UNC, Jan. 9, 37
- Joseph Forte vs. Florida State, Feb. 22, 2001 36
- Antawn Jamison vs. Pittsburgh, Nov. 29, 1996 36
- 36 Antawn Jamison vs. Maryland, Feb. 14, 1998
- Derrick Chievous (Missouri) vs. Rhode Island. 35 March 17, 1988 (NCAA Tournament)
- 35 Len Bias (Maryland) vs. UNC, Feb. 20, 1986
- 35 Antawn Jamison vs. Duke, Feb. 5, 1998

Most Points by a Tar Heel

(30 or More Points)

- Tyler Hansbrough vs. Georgia Tech, Feb. 15, 2006
- Joseph Forte vs. Tulsa, Nov. 11, 2000 38
- Joseph Forte vs. Florida State, Feb. 22, 2001
- Antawn Jamison vs. Pittsburgh, Nov. 29, 1996 Antawn Jamison vs. Maryland, Feb. 14, 1998
- 35 Antawn Jamison vs. Duke, Feb. 5, 1998
- 33 Joseph Forte vs. Virginia, Jan. 24, 2001
- Antawn Jamison vs. Duke, March 2, 1997

- J.R. Reid vs. NC State, Jan. 18, 1987 31
- 31 Kevin Madden vs. UT-Chattanooga, Nov. 18, 1988
- 32 Sean May vs. Florida State, Mar. 3, 2005
- 31 Scott Williams vs. Virginia, Jan. 13, 1990
- Hubert Davis vs. Wake Forest, Feb. 8, 1992 30
- 30 Hubert Davis vs. NC State, Feb. 22, 1992
- 30 Rasheed Wallace vs. Pittsburgh, Nov. 29, 1994 Rashad McCants vs. Clemson, March 2, 2004 30
- Most Points (Season)
- Rashad McCants (2002-03)
- Tyler Hansbrough (2005-06)

Highest Scoring Average (Season)

22.2 Antawn Jamison (1997-98) (266 in 13 games)

Most Games Scoring in Double Figures

- Rashad McCants (2002-03)
- 17 Tyler Hansbrough (2005-06)
- Tyler Hansbrough (2006-07)

Consecutive Games Scoring in Double Figures

Hubert Davis, 1990-92

Most FG Made (Game)

- Antawn Jamison vs. Maryland, Feb. 14, 1998
- Derrick Chievous (Missouri) vs. Rhode Island, 16 March 17, 1988

Most FG Made (Season)

- Rashad McCants (2002-03)
- Rashad McCants (2003-04)
- Tyler Hansbrough (2005-06)

Highest FG Percentage (Game)

1.000 Scott Williams vs. Virginia, Jan. 13, 1990 (12 of 12)

Most Three-Point FG Made (Game)

- Dennis Scott (Georgia Tech), Jan. 28, 1989 Drew Barry (Georgia Tech), Feb. 10, 1996
- Chris Whitney (Clemson), Feb. 17, 1993 Fred Vinson (Georgia Tech), Feb. 12, 1994
- 8 Dante Calabria vs. Florida State, Jan. 25, 1995
- 8 Clint Harrison (NC State), Feb. 21, 1998
- 8 Tony Stockman (Clemson), Feb. 27, 2002
 - Rashad McCants vs. Clemson, March 2, 2004

Most Three-Point FG made (Season)

- Rashad McCants (2002-03)
- 44 Hubert Davis (1991-92)

Most Three-Point FG Attempts (Game)

Dennis Scott (Georgia Tech) vs. UNC, Jan. 28,

Highest Three-Point FG Percentage (Game)

(min. 5 made)

- 1.000 Geoff Brower (Florida State) vs. UNC, Feb. 24, 1996 (5 of 5)
- Clint Harrison (NC State) vs. UNC, Feb. 21, 1998 (8 of 9)
- Shammond Williams vs. Wake Forest, March 2, 1997 (6 of 7)
- Shammond Williams vs. Middle Tennessee State, Feb. 1, 1997 (5 of 6)

Most FT Made (Game)

- Tyler Hansbrough vs. Virginia Tech, Feb. 13, 2007
- 14 Tyler Hansbrough vs. Georgia Tech, Jan. 20, 2007
- Tyler Hansbrough vs. NC State, Jan. 7, 2006 14
- Tyler Hansbrough vs. Georgia Tech, Feb. 15, 14 2006
- 13 Jawad Williams vs. Maryland, Feb. 15, 2004
- Tyler Hansbrough vs. Miami, Jan. 14, 2006 13

Most FT Attempts (Game)

- Tyler Hansbrough vs. Georgia Tech, Feb. 15, 2006
- 18 Tyler Hansbrough vs. Virginia Tech, Feb. 13, 2007
- J.R. Reid vs. Virginia, Jan. 16, 1988 17

Best FT Percentage (Game)

(min. 10 made)

- 1.000 J.R. Reid vs. Marquette, Feb. 15, 1987 (11 of 11)
- 1.000 Steve Bucknall vs. Clemson, Feb. 25, 1989 (11 of 11)
- 1.000 Petey Sessoms (Old Dominion) vs. UNC, Dec. 1, 1992 (10 of 10)
- 1.000 Kenny Inge (NC State) vs. UNC, Feb. 21, 1998 (10 of 10)
- 1.000 Kris Lang vs. NC State, Jan. 8, 2000 (10 of 10)

Best FT Percentage (Season)

(min. 25 made)

21

- .905 Jeff Lebo, 1988-89 (38 of 42)
- .903 Hubert Davis, 1991-92 (65 of 72)

Most Rebounds (Game)

- Sean May vs. Duke, Mar. 6, 2005
- Sean May vs. Akron, Dec. 14, 2003 21
- Sean May vs. Duke, Feb. 5, 2004 19 Ed Horton (Iowa) vs. UNC, Jan. 7, 1989
- Sean May vs. Kentucky, Dec. 4, 2004
- 18 Alvin Jones (Georgia Tech) vs. UNC, Feb. 3, 2001

Most Assists (Game)

- Raymond Felton vs. George Mason, Dec. 7, 2003
- Jeff Lebo vs. UT-Chattanooga, Nov. 18, 1988 17
- 17 Tyrone Bogues (Wake Forest) vs. UNC, Feb. 12, 1986

Most Steals (Game)

- Derrick Phelps vs. Central Florida, Dec. 7, 1991
- Tyler Hansbrough vs. UNC Asheville, Dec. 28,

Most Blocked Shots (Game)

- Brendan Haywood vs. Miami (Fla.), Dec. 4,
- Brendan Haywood vs. Tulsa, Nov. 11, 2000









2007-08 Opponent Information

BOSTON COLLEGE

Basketball Contact: Dick Kelley E-mail: kelleyri@bc.edu Office: (617) 552-3039

Office: (617) 552-3039 Mobile: (857) 233-3272 Internet: bceagles.com



BYU

Basketball Contact: Brett Pyne E-mail: brett_pyne@byu.edu Office: (801) 422-4912 Mobile: (801) 367-1631 Internet: byucougars.com



UC SANTA BARBARA

Basketball Contact: Bill Mahoney

E-mail: bill.mahoney@ athletics.ucsb.edu Office: (805) 893-3428 Internet: UCSBgauchos.com



CLEMSON

Basketball Contact: Philip Sikes E-mail: Philips@clemson.edu Office: (864) 656-1985 Mobile: (864) 525-4889 Internet: clemsontigers.com



DAVIDSON

Basketball Contact: Joey Beeler E-mail: jobeeler@davidson.edu Office: (704) 894-2931

Mobile: (980) 297-8242 Internet: Davidson.edu/athletics



DUKE

Basketball Contact: Matt Plizga E-mail: plizga@duke.edu Office: (919) 668-1712

Mobile: (919) 812-0882 Internet: goduke.com



FLORIDA STATE

Basketball Contact: Chuck Walsh E-mail: cwalsh@mailer.fsu.edu

Office: (850) 644-1077 Mobile: (850) 694-2540 Internet: Seminoles.com



GEORGIA TECH

Basketball Contact: Mike Stamus E-mail: mstamus@athletics.gatech.edu

Office: (404) 894-5445 Mobile: (404) 218-9723 Internet: ramblinwreck.com



IONA

Basketball Contact: Brian Beyrer

E-mail: bbeyrer@iona.edu Office: (914) 633-2334 Mobile: 914-497-3136 Internet: ICgaels.com



KENT STATE

Basketball Contact: Todd Vatter E-mail: tvatter1@kent.edu Office: (330) 672-8467 Mobile: (330) 329-5248 Internet: kentstatesports.com



KENTUCKY

Basketball Contact: Scott Stricklin

E-mail: stricklin@uky.edu Office: (859) 257-3838 Internet: ukathletics.com



LOUISVILLE

Basketball Contact: Kenny Klein E-mail: Kenny.klein@louisville.edu

Office: (502) 852-6581 Mobile: (502) 599-7865 Internet: UofLSports.com



MARYLAND

Basketball Contact: Jason Yaman

E-mail: jyaman@umd.edu Office: (301) 314-8052 Mobile: (240) 517-5763 Internet: umterps.com



MIAMI

Basketball Contact: Scott Moody E-mail: smoody@miami.edu

Office: (305) 284-3236 Mobile: (305) 431-1874 Internet: hurricanesports.com



NEVADA

Basketball Contact: Rhonda Lundin E-mail: rlundin@unr.edu

Office: (775) 682-6981 Mobile: (775) 742-2548 Internet: nevadawolfpack.com



NICHOLLS STATE

Basketball Contact: Brandon Rizzuto E-mail: Brandon.rizzuto@nicholls.edu

Office: (985) 448-4281 Mobile: (985) 381-9003 Internet: geauxcolonels.com



UNC ASHEVILLE

Basketball Contact: Mike Gore E-mail: mgore@unca.edu Office: (828) 251-6923

Office: (828) 251-6923 Mobile: (828) 215-6387 Internet: unca.edu/athletics



NC STATE

Basketball Contact: Brian Reinhardt E-mail: brian_reinhardt@ncsu.edu

Office: (919) 515-8953 Mobile: (919) 819-8317 Internet: gopack.com



OHIO STATE

Basketball Contact: Dan Wallenberg E-mail: Wallenberg.1@osu.edu Office: (614) 292-4095

Mobile: (614) 266-4306 **Internet:** ohiostatebuckeyes.com



OLD DOMINION

Basketball Contact: Carol Hudson Jr.

E-mail: Chudson@odu.edu Office: 757-683-3395 Mobile: 757-613-3135 Internet: odusports.com



PENN

Basketball Contact: Mike Mahoney E-mail: mahoneyw@pobox.upenn.edu

Office: (215) 898-9232 Mobile: (267) 278-7795 Internet: pennathletics.com



RUTGERS

Basketball Contact: Kevin Lorincz E-mail: klorincz@scarletknights.com

Office: (732) 445-7812 Mobile: (732) 801-4067 Internet: scarletknights.com



SOUTH CAROLINA STATE

Basketball Contact: Romanda Noble

E-mail: rnoble1@scsu.edu Office: (803) 536-7060 Mobile: (803) 707-6189 Internet: scsu.edu



VALPARAISO

Basketball Contact: Aaron Leavitt E-mail: Aaron.leavitt@valpo.edu Office: (219) 464-5232

Mobile: (219) 404-5232 Mobile: (219) 617-2466 Internet: valpo.edu/athletics



VIRGINIA

Basketball Contact: Rich Murray E-mail: rjm4e@virginia.edu Office: (434) 982-5500

Office: (434) 982-5500 Mobile: (434) 981-4942 Internet: virginiasports.com



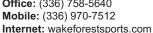
VIRGINIA TECH

Basketball Contact: Bill Dyer E-mail: wdyer@vt.edu Office: (540) 231-8852 Mobile: (540) 998-5906 Internet: hokiesports.com



WAKE FOREST

Basketball Contact: Steve Shutt E-mail: shuttsj@wfu.edu Office: (336) 758-5640





ATLANTIC COAST CONFERENCE

Basketball Contact: Brian Morrison E-mail: bmorrison@theacc.org Office: (336) 851-6062

Mobile: (336) 337-4896 Internet: theacc.com











ATHLETIC COMMUNICATIONS



Steve Kirschner Associate Athletic Director for Communications (Basketball Contact Roy Williams/Credentials)

Office: (919) 962-2123 Direct: (919) 962-7258 Home: (919) 968-1531 Mobile: (919) 475-2695 stevekirschner@unc.edu



Matt Bowers

Associate Athletic
Communications Director,
Director of Internet Services
(Basketball Contact Players)

Office: (919) 962-2123 Direct: (919) 962-7259 Home: (919) 929-7814 Mobile: (919) 619-7021

mattbowers@unc.edu

CREDENTIALS

Please send requests to Steve Kirschner. Mailing address is University of North Carolina, P.O. Box 2126, Chapel Hill, NC 27515-2126. Fax requests on letterhead stationery to (919) 962-0612 or e-mail stevekirschner@unc.edu.

Credentials will be mailed or held at media will call located in the athletic communications office, which is on the second floor of the Smith Center just inside the media entrance.

Media with season credentials still must contact Kirschner to guarantee a seat at individual games.

INTERVIEWS & PRACTICE

Contact Kirschner with interview requests for Roy Williams or to attend practice. In most weeks, Williams holds a press conference at the Smith Center that is available to out-of-town media via teleconference (see schedule on this page).

Make player interview requests to Matt Bowers. Player interviews are done before practice. Freshmen are available for interviews once they have played in a regular-season contest.

Players are not available for interviews on game day or on non-practice days. All requests must be made through the athletic communications office.

Players will not participate in radio call-in shows, but are available to tape radio interviews. Due to contractual obligations, Coach Williams is unavailable to participate in radio call-in shows.

Typically, photographers and videographers are not permitted to shoot practice.

POSTGAME PRESS CONFERENCES

Players are available in the lounge adjacent to the lockerroom for 20 minutes following each home game. Coach Williams holds his postgame press conference in the media room.

Roy Williams 2007-08 Press Conferences (all at 2 p.m. in Smith Center unless noted)

Oct. 11	UNC media day
Oct. 21	ACC media day (Greensboro, N.C.)
Nov. 13	next game: Davidson
Nov. 27	next game: Ohio State
Nov. 30	next game: Kentucky
Dec. 14	next game: Rutgers
Dec. 21	next game: UC Santa Barbara
Jan. 11	next game: NC State
Jan. 18	next game: Maryland
Jan. 30	next game: Boston College
Feb. 5	next game: Duke
Feb. 15	next game: Virginia Tech
Feb. 19	next game: NC State
Feb. 29	next game: Boston College
March 7	next game: Duke
March 11	next game: ACC Tournament

Coach Williams will also be available on the ACC weekly teleconference on Mondays at 11:40 a.m. The ACC teleconference begins on January 7, 2008.

ACC TELECONFERENCE

Roy Williams is available each Monday (beginning January 7, 2008) at 11:40 a.m. on the ACC teleconference. Please call Kirschner or Brian Morrison at the ACC at (336) 851-6062 for the number.

PHOTO COMPOUND

Photographers may transmit from the "Orange" locker room, adjacent to the visiting team's locker room. UNC's director of athletic photography Jeffrey Camarati coordinates this compound. Wireless internet, 24 ethernet lines and an analog phone line are available. Statistics are brought to the photo compound.

PHOTO SPOTS

Photographers are assigned floor shooting locations. Specific requests for special camera placements should be made ahead of time to Kirschner or Camarati. Cameras are not permitted on the blue padding on the basket supports. Floor remotes may not be attached along the baseline but are allowed only if a photographer is seated with the camera.



Robert Crawford

FILING

A dozen telephones are available in the media room. No courtside phone hookups are permitted at the Smith Center. High-speed, wireless Internet access is available in the arena and media room.

PARKING, SMITH CENTER ENTRANCE

Media park in the Bowles Lot on Skipper Bowles Drive, adjacent to the Kenan-Flagler Business School. Spaces are not reserved.

Directions: NC Hwy 15-101 to Manning Drive, turn onto Bowles Drive and the Bowles Lot will be on your right at the bottom of the hill. The media entrance to the Smith Center is located near the basketball and athletic communications offices.

All briefcases, computer bags and photo equipment are subject to search for security purposes.

TARHEELBLUE.COM

Carolina's official internet website is TarHeel-Blue.com. The media guide, statistics, game notes, roster, schedule, feature stories by Tar Heel Monthly publisher Adam Lucas, and past season archives are available there.

TAR HEEL SPORTS NETWORK

Learfield Communications is the rights-holder for game broadcasts, Coach Williams' weekly live call-in show (each Monday evening at 7 p.m.) and TV show.

Woody Durham, former Tar Heel All-America center Eric Montross and Jones Angell make up the Tar Heel Sports Network broadcast team.

Durham is in his 37th year as voice of the Tar Heels. Montross earned All-America honors at Carolina in 1993 and 1994 and was the starting center on the 1993 NCAA champions. Angell is in his seventh year with the Tar Heel Sports Network and his third with men's basketball.

Contact General Manager Gary Sobba and staff at (919) 419-8100.

See TarHeelBlue.com for more information on the Roy Williams TV show and for a list of radio stations that carry Carolina broadcasts.

VISITING RADIO

Radio network rights-holders for the visiting teams have four seats on the scorer's table adjacent to the visitors bench. A stat monitor is available and printed stats are provided at each media timeout. Two ISDN lines and two analog lines are provided at no charge.

NBA SCOUTS

There are no scouting seats on press row. Scouting scouts in the stands are available by contacting Jennifer Holbrook in the men's basketball office at (919) 962-1154 or by e-mail at jholbrook@uncaa.unc.edu.

Scouts are not permitted in the media room. Pregame notes, rosters and statistics will be provided when you pick up your ticket.

